# VICTIM INFORMATION

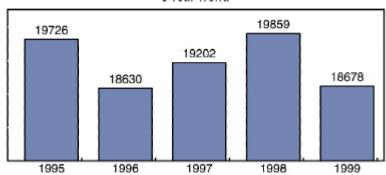
"Every victim of a personal crime is confronted with a brutal reality; the delibrate violation of one human being by another. This emotional assault can take a victim's world to its foundation"... Council on Domestic Violence

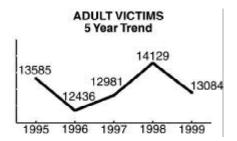
Crime In Idaho - 1999

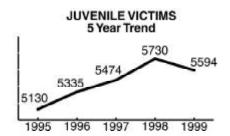
# **IDAHO VICTIMS OF CRIMES AGAINST PERSONS**

The following offenses are classified as crimes against persons: Murder, Negligent Manslaughter, Rape, Aggravated Assault, Simple Assault, Intimidation, Kidnapping, Forcible Sodomy, Sexual Assault with an Object, Forcible Fondling, Incest, and Statutory Rape. Crimes against persons are counted by the number of victims reported within a crime incident.



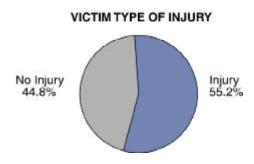






By UCR NIBRS definition, simple assault victims sustain minor or no injury. Weapons used to commit a simple assault, personal or other, do not have the potential to induce an injury more than minor.

Injury and weapon data are not collected on the offenses of intimidation, statutory rape, and incest. By definition, intimidation offenses involve no injury and no weapon. Nonforcible sex offenses, statutory rape and incest, are of a nonviolent nature, which would also involve no injury and no weapon.



204 1999 Crime In Idaho

# TYPE OF VICTIM INJURY

Up to four different types of injuries can be entered for each victim.

			Severe	Other			
Offense	Broken Bones	Internal	Lacerations	Major	Loss of Teeth	Unconscious	Minor
Forcible Rape	0	7	0	2	0	3	99
Aggravated Assault	155	100	317	157	32	58	604
Simple Assault	0	0	0	0	0	0	7671
Kidnaping/Abduction	1	3	3	2	1	2	36
Forcible Sodomy	0	1	0	0	0	0	20
Sexual Assault w/Object	0	0	0	1	0	1	9
Forcible Fondling	0	0	0	0	0	0	1
Total	156	111	320	162	33	64	8440

# TYPE OF WEAPONS USED IN COMMISSION OF CRIME

Up to four different types of injuries can be entered for each offense

		Rifle/	Other			Blunt			
Offense	Handgun	Shotgun	Firearm	Knife	Vehicle	Object	Personal	Drugs	Other
Murder	10	5	2	3	1	0	2	1	1
Negligent Manslaughter	0	1	1	0	0	0	0	0	0
Forcible Rape	4	0	0	5	0	1	334	5	1
Aggravated Assault	205	108	71	457	185	364	502	12	229
Simple Assault	0	0	0	0	0	0	10,057	0	0
Kidnaping/Abduction	8	2	2	9	0	1	78	1	6
Forcible Sodomy	0	0	0	0	0	1	41	1	0
Sexual Assault w/Object	0	0	1	1	0	2	18	1	3
Forcible Fondling	1	1	1	0	0	1	590	0	9
Total	228	117	78	475	186	370	11,622	21	249

# **IDAHO VICTIMS BY RACE/ETHNICITY**

			American					
			Indian/				Non	
Offense	White	Black	Alaskan Native	Asian	Unk	Hispanic	Hispanic	Unk
Murder	25	0	0	0	1	6	16	4
Negligent Manslaughter	2	0	0	0	0	0	2	0
Forcible Rape	408	0	3	1	13	26	369	30
Aggravated Assault	2,322	22	21	7	48	296	1,990	134
Simple Assault	12,139	78	131	50	249	1,078	10,744	825
Intimidation	1,606	10	8	7	68	100	1,463	136
Kidnaping/Abduction	185	0	1	1	11	18	163	17
Forcible Sodomy	54	0	2	0	1	2	51	4
Sexual Assault w/Object	28	0	0	0	0	1	24	3
Forcible Fondling	945	5	6	0	43	55	832	112
Incest	18	0	0	0	0	3	15	0
Statutory Rape	155	1	1	0	2	15	130	14
Total	17,887	116	173	66	436	1,600	15,799	1,279

1999 Crime In Idaho 205

## **RELATIONSHIP OF VICTIMS TO OFFENDERS**

The following data is compiled on the collection basis of the victim's relationship to the offender(s).

### **DOMESTIC VIOLENCE**

Reported	Change from
Offenses	1998
3,580	down 4.5

Data counts are restricted to those relationships as defined in Idaho Code 18-918, which states: for the purpose of this section, "household member" means a person who is a spouse, former spouse, or a person who has a child in common regardless of whether they have been married or a person with whom a person is cohabiting, whether or not they have married or have held themselves out to be husband or wife. "Commonlaw spouse" indicator is utilized to capture those persons cohabiting. Data indicator for those persons who have a child in common are not available under UCR collection.

### **VIOLENCE AGAINST CHILDREN**

Reported	Change from
Offenses	1998
1,519	up 6.5

Data counts indicate those relationships of which the offender is identified as a having a parental, guardian, or caretaker role with the victim.

### **OTHER FAMILY VIOLENCE**

1,780	down .1
Offenses	1998
Reported	Change from

Data counts indicate those relationships, not previously identified in another category, of which the victim and the offender are related by blood or marriage.

### OTHER RELATIONAL VIOLENCE

Reported	Change from
Offenses	1998
3,313	down 7.2%

Data counts indicate those relationships that cannot be classified under the other categories listed above.

DOMESTIC VIOLENCE									
Victim Type	Reported	Distribution							
Spouse	2,569	71.7%							
Commonlaw Spouse	633	17.7%							
Ex-Spouse	378	10.6%							

VIOLENCE AGAI	VIOLENCE AGAINST CHILDREN										
Victim Type	Reported	Distribution									
Child	1,065	70.1%									
Stepchild	244	16.1%									
Grandchild	70	4.6%									
Child of Boy/Girlfriend	96	6.3%									
Babysittee	44	2.9%									

OTHER FAMILY VIOLENCE								
Victim Type Reported Distribution								
Parent	555	31.2%						
Sibling	551	31.0%						
Other Family	397	22.3%						
In-Law	109	6.1%						
Stepparent	94	5.3%						
Stepsibling	47	2.6%						
Grandparent	27	1.5%						

OTHER RELATIONAL VIOLENCE										
Victim Type	Reported	Distribution								
Boy/Girlfriend	1,857	56.0%								
Friend	794	24.0%								
Neighbor	550	16.6%								
Employee/Employer	92	2.8%								
Homosexual Relation	20	.6%								

206 1999 Crime In Idaho

# **RELATIONSHIP OF VICTIM TO OFFENDERS BY OFFENSE**

Count represents the victim's relationship to single or multiple offenders within each incident.

Relationship	Murder	Neg. Man- Slaughter	Forc. Rape	Forcible Sodomy	Sex. Asslt. w/Object	Forc. Fondle	Kidnap	Agg. Assit.	Simple Asslt.	Intimi- dation	Incest	Stat. Rape
Spouse	1	0	10	2	0	0	14	230	2,228	84	0	0
Commonlaw Spouse	0	0	1	0	0	0	4	51	563	14	0	0
Parent	0	0	1	0	0	0	0	77	459	18	0	0
Sibling	0	0	10	4	0	49	3	69	385	20	11	0
Child	5	0	13	4	1	126	32	90	770	14	10	0
Grandparent	0	0	0	0	0	0	0	7	19	1	0	0
Grandchild	0	0	2	1	0	35	7	4	21	0	0	0
In-Law	0	0	1	0	0	2	0	16	68	22	0	0
Stepparent	0	0	0	0	0	5	0	11	69	9	0	0
Stepchild	0	0	4	4	0	68	2	16	138	11	0	1
Stepsibling	0	0	3	3	1	20	0	4	16	0	0	0
Other Family	0	0	11	2	4	96	6	37	219	18	1	3
Acquaintance	13	0	154	22	18	239	41	737	3,380	584	0	36
Friend	3	2	42	5	1	82	5	90	510	30	0	24
Neighbor	0	0	6	1	0	50	1	121	295	75	0	1
Babysittee	0	0	0	0	0	21	0	8	15	0	0	0
Boy/Girlfriend	2	0	38	3	1	42	24	170	1,349	144	0	84
Child of Boy/Girlfriend	1	0	2	0	0	23	1	11	57	1	0	0
Homosexual Relation	0	0	0	0	0	0	0	3	15	2	0	0
Exspouse	1	0	6	0	0	0	13	33	247	78	0	0
Employee	0	0	2	0	0	0	0	8	37	4	0	1
Employer	0	0	1	0	0	1	1	3	19	15	0	0
Otherwise Known	2	0	50	7	6	94	9	323	1,339	333	0	9
Unknown	4	0	63	4	0	103	31	480	898	221	0	12
Stranger	2	0	43	1	1	29	53	487	1,442	164	0	3
Victim is Offender	0	0	0	0	0	0	0	116	1,459	26	0	0

1999 Crime In Idaho 207

# IDAHO VICTIMS OF CRIMES AGAINST PERSONS BY AGE AND GENDER

Neg. Man- Forc. Forcible Sex. Asslt.   Forc.   Agg.   Simple   Intimi-   Stat.													
Age	Murder				Sex. Asslt. w/Object		Kidnap	Agg. Assault	Simple Assault	Intimi- dation	Incest	Stat. Rape	Total
10 & Under													
Male	3	0	0	17	3	140	25	86	519	17	1	0	811
Female	2	0	15	5	7	336	20	54	336	25	8	0	808
11/12													
Male	0	0	0	3	0	22	3	52	273	14	1	0	368
Female	0	0	18	2	4	98	6	25	154	11	2	1	321
13/14													
Male	0	0	0	1	0	16	5	75	454	27	0	2	580
Female	0	0	46	3	1	149	19	28	274	42	1	32	595
15													
Male	0	0	1	2	0	9	1	55	243	20	0	2	333
Female	0	0	43	1	1	63	13	30	171	28	1	36	387
16		-			-								
Male	0	0	0	2	0	6	3	49	219	17	0	3	299
Female	0	0	47	1	1	55	7	22	197	42	4	45	421
17	0		7,	<u>'</u>		- 55	,		137	72	-	73	421
Male	0	0	0	0	0	3	1	64	222	13	0	2	305
Female	0	0	30	0	0	30		21	208	41	0	35	
18/19	U	U	30	U	U	30	I		200	41	U	33	366
	6	0	0	1	0	2	5	121	252	27	_	0	505
Male	6	0		1	0	3			352	37	0		525
Female	0	0	42	2	3	13	10	67	529	82	0	0	748
20/24						_			750				
Male	1	0	0	1	0	5	3	230	756	76	0	0	1,072
Female	2	0	60	1	3	10	15	122	1,190	134	0	0	1,537
25/29													
Male	2	0	0	4	0	0	3	200	646	54	0	0	909
Female	1	0	41	3	1	6	16	125	856	127	0	0	1,176
30/34													
Male	0	0	0	1	0	0	5	152	568	58	0	0	784
Female	4	0	25	1	0	8	9	97	803	136	0	0	1,083
35/39													
Male	0	0	0	1	0	0	5	152	523	73	0	0	754
Female	1	0	19	1	2	5	4	122	829	136	0	0	1,119
40/44													
Male	0	0	0	1	0	0	2	85	403	41	0	0	532
Female	1	0	13	0	0	1	6	71	572	109	0	0	773
45/49													
Male	0	2	0	0	0	0	1	74	244	34	0	0	355
Female	0	0	13	1	1	1	2	58	349	67	0	0	492
50/54													.02
Male	2	0	0	0	0	0	0	38	152	31	0	0	223
Female	0	0	3	0	0	0			123	26		0	173
55/59							1	.,	.20		J		173
Male	1	0	0	0	0	0	0	18	72	30	0	0	121
Female	0	0	0	0	0		1	18	69	25			113
	U	0		0	0	0	<u> </u>	10	09	23			113
<b>60/Over</b> Male	0	0	0	2	0	0	0	29	81	24	0	0	400
				0									136
Female	0	0	3	0	1	0	2	13	90	18	0	U	127
Unk									00	4.4		_	
Male	0	0	0	0	0	6	1	38	92	44		0	181
Female	0	0	6	0	0	14	0	12	78	40	0	1	151
Total													
Male	15	2	1	36	3		63		5,819	610			8,288
Female	11	0	424	21	25	789	135	902	6,828	1,089	16	150	10,390

208 1999 Crime In Idaho