



State of Idaho Idaho State Police





# **Uniform Crime Report**

# and

Special Supplement "Idaho's Methamphetamine Initiative"

> Published Annually Idaho State Police, Meridian, Idaho

The 2000 Crime in Idaho is issued by the Idaho State Police, Bureau of Criminal Identification, Uniform Crime Reporting (UCR) unit. Robin Elson, Crime Data Reporting Analyst, directed the project. UCR staff member, Pennie Blamires, provided project support. Feel free to direct any questions and comments to Ms. Elson at the following address:

Idaho State Police Bureau of Criminal Identification Uniform Crime Reporting Unit PO Box 700 Meridian ID 83680-0700 (208) 884-7155 e-mail address: robin.elson@isp.state.id.us

Population figures are provided by the Idaho Department of Commerce, http://www.idoc.state.id.us. The population data, released by the U.S. Bureau of the Census on March 2001, is based on the April 2000 census. Idaho crime data reported in 2000 represents 98% of the total population; therefore, rates are calculated on an adjusted population base.

The Department of Purchasing, Copy Center, processed 250 copies of this publication. Costs associated with this publication are available in accordance with section 60-202, Idaho Code. Copies have been deposited with the State Library of Idaho.

"Crime In Idaho" web site http://www.isp.state.id.us/HTMLdocs/CrimeReports.html

Special supplement, "Idaho's Methamphetamine Initiative", is provided by the Idaho State Police, Planning, Grants, and Research Bureau. Questions and/or comments related to the special supplement are welcomed.

Steve Raschke, Chief Planning, Grants, and Research Bureau (208) 884-7042 e-mail address: steve.raschke@isp.state.id.us

Salvador Vazquez, Director Idaho Statistical Analysis Center (208) 884-7044 e-mail address: salvador.vazquez@isp.state.id.us

> Idaho State Police PO Box 700 Meridian ID 83680-0700

#### Foreword



I am pleased to forward to you the 2000 edition of "Crime In Idaho", which is the compilation of Uniform Crime Reporting data supplied by Idaho's law enforcement agencies at the local and state levels.

Contained in this publication is information about the nature and volume of crime in our State. The document's accuracy continues to be dependent upon the information provided by the contributors.

Statistical information depicts offenses reported to law enforcement after confirmation of a call for service or complaint clearly indicates the commission of a crime. However, it does not reflect dispositions by a coroner, prosecutor, or court.

This publication is prepared with the hope of providing a valuable tool to assist law enforcement administrators in determining their priorities in the fight


against crime. It should also prove to be a vital resource to legislators, researchers, educators, and other public and private agencies involved with criminal justice in Idaho. This edition of "Crime in Idaho" includes a special supplement describing our efforts to combat the production, sale, and distribution of methamphetamine in the state. We believe the statewide methamphetamine initiative is having a clear and measurable impact on this pervasive threat.

The success and viability of this publication is the direct result of a joint venture between the Idaho State Police and all contributors. The collection and publication of crime statistics increases awareness for all citizens and establishes a greater understanding of the problems facing law enforcement. We remain fully committed to working closely with the criminal justice community and all concerned citizens on addressing the problems associated with criminal activity in our State.

Colonel E. D. Strickfaden Director

### Dedication

In special recognition of 11 years of service managing the Idaho Uniform Crime Reporting (UCR) program, this issue of the "Crime in Idaho 2000" is dedicated to Dona Wood.



**Dona Wood** Crime Data Reporting Analyst Idaho Uniform Crime Reporting Unit 1987 - 1998

> Records Supervisor Criminal History Unit 1998 - 2000

Her contributions to the Idaho UCR program started in 1987. As a result of her vision and dedication, Dona pioneered Idaho's successful journey to implement the expanded and enhanced method of crime reporting known as the National Incident Based Reporting System (NIBRS).

Throughout the years of managing the UCR program, Dona exemplified her desire to provide accurate and uniform crime information. Her dedication contributed greatly to the improvement of the "Crime in Idaho" publication and elevated the level of customer service our department strives to achieve. She developed and conducted POST certified UCR/NIBRS training within our state. Being considered an expert in her field, she served on a variety of panels and committees established to address crime related issues facing our society. Nationally, Dona represented Idaho on all issues related to UCR/NIBRS and participated in several Association of State Uniform Crime Reporting Programs (ASUCRP) national conferences.

She is respectfully recognized locally and nationally for her leadership and willingness to assist law enforcement agencies and the criminal justice community. We extend our deepest appreciation to Dona as she retires with 14 years of faithful service to the Idaho State Police.

#### Idaho UCR Participants in 2000

Idaho State Police units of patrol, investigations, and Alcohol Beverage Control submit crime data under the Idaho Uniform Crime Reporting program. A special note of acknowledgment and gratitude is extended to the local law enforcement agencies listed below for their participation and dedication to the Idaho UCR program. Without their efforts to provide crime data this publication would not be possible.

#### Police Departments

Aberdeen American Falls **Bellevue Marshal** Blackfoot Boise **Bonners Ferry** Buhl Caldwell Cascade Chubbuck Coeur d'Alene Emmett Filer Fruitland Garden City Gooding

Grangeville Hagerman Hailey Heyburn Homedale Idaho City Idaho Falls Jerome Kamiah Marshal Kellogg Ketchum Kimberly Lewiston McCall Meridian Montpelier

Moscow Mountain Home Nampa New Plymouth Orofino Osburn Parma Payette Pinehurst Pocatello Ponderav Post Falls Preston **Priest River** Rexburg Rigby

Rupert St. Anthony St. Maries Sandpoint Shelley Smelterville Soda Springs Spirit Lake Sun Valley Twin Falls Wallace Weiser Wendell Wilder

#### Sheriff Offices

Ada	Butte	Gem	Nez Perce
Adams	Camas	Gooding	Oneida
Bannock	Canyon	Idaho	Owyhee
Bear Lake	Caribou	Jefferson	Payette
Benewah	Cassia	Jerome	Power
Bingham	Clark	Kootenai	Shoshone
Blaine	Clearwater	Latah	Teton
Boise	Custer	Lewis	Twin Falls
Bonner	Elmore	Lincoln	Valley
Bonneville	Franklin	Madison	Washington
Boundary	Fremont	Minidoka	

## **Table of Contents**

Introduction	Page
Foreward - Colonel E.D. Strickfaden, Director	iii
Special Dedication	iv
Agency Acknowledgments	v
Uniform Crime Reporting Program	8-10
Statewide Crime Profile	
Crime Facts at a Glance	12
Crime Clock	13
Group "A" Crime Totals/Trends	14-15
Crime by Location	16-17
Regional Crime	18-19
Urban/Rural Crime	20
U.S. Summary Crime Rate in 1999	21
Violent Crime	22
Crimes Against Persons	24-28
Murder	29
Forcible Sex Offenses	30-33
Aggravated Assault	34
Simple Assault	35
Intimidation	36
Kidnaping/Abduction	37
Nonforcible Sex Offenses	38
Crimes Against Property	40
Robbery	41
Burglary/Breaking and Entering	42
Larceny/Theft Offenses	43
Motor Vehicle Theft	44
Arson	45
Destruction/Damage/Vandalism of Property	46
Counterfeiting/Forgery	47
Fraud Offenses	48
Embezzlement - Extortion/Blackmail - Bribery	49
Stolen Property Offenses	50
Crimes Against Society	52
Drug/Narcotic Violations	53-55
Drug Equipment Violations - Gambling Offenses	56
Pornography/Obscene Material - Prostitution Offenses	57
Weapon Law Violations	58
Statewide Arrest Profile	
Arrest Facts at a Glance	60
Arrests Totals/Trends	61-63
Adult/Juvenile Arrests	64-68
Hate Crime In Idaho	70-72
Officers Assaulted Information	74-78
Law Enforcement Reporting Agency Information	
Agency - County Reporting Information	80 - 226
Crime Rates by County - Agency	227-228
Arrest Rates by County - Agency	229-230
Law Enforcement Employee Information	232-238
Appendix	240-241

-

# Uniform Crime Reporting Program

"An indispensable tool in the war against crime is the ability to identify with precision when and where crime takes place, what form it takes, and the characteristics of its victims and perpetrators." NIBRS Handbook

### Idaho Uniform Crime Reporting Program

Since 1974, Idaho has participated in the National Uniform Crime Reporting (UCR) Program. This program is a nationwide statistical collaboration designed to collect accurate crime data from all law enforcement agencies in a "uniform" manner. The Idaho UCR Program adopted the expanded and enhanced method of crime reporting, National Incident Based Reporting System (NIBRS), in 1991. Reporting definitions, rules, and guidelines are based on the Uniform Crime Reporting Handbook, NIBRS Edition, provided by the U.S. Department of Justice, Federal Bureau of Investigation.

**Objectives:** The program's primary objective is to provide a reliable set of criminal statistics for law enforcement purposes. Law enforcement administrators can utilize these statistics for operational use, such as determination of manpower and training needs, proper focus of enforcement efforts and deterrence programs, budgets, and grant proposals. Furthermore, these statistics can provide valuable information to assist law enforcement in identifying specific crime activity facing law enforcement, such as juvenile crime activity, domestic violence, child abuse, crime motivated by hate, property crime, and drug/alcohol related crime.

The program's secondary objective is to inform all government officials and the public as to the nature of the crime problems in Idaho, its magnitude and trends. Historically, statistics generated from UCR have proven to be a vital resource to legislators, educators, municipal planners, criminologists, media, advocate groups, and other public and private agencies involved with criminal justice throughout our country.

**Verification Procedures:** An obvious concern in the collection of crime statistics is the validity and uniformity of the data received. Uniform federal guidelines and statewide training is available to all contributors. Each incoming report is examined for mathematical accuracy and, perhaps of even more importance, for reasonableness as a possible indication of errors. Adjustments or unusual variations are brought to the attention of the submitting agency and, if necessary, corrections are made.

<u>Considerations for Interpretation</u>: Crime activity in a particular community can be deceiving unless specific factors are examined and taken into consideration before conclusions are made. Some conditions affecting the type and volume of crime are:

- \* population size, density, and degree of urbanization
- \* population variations in composition and stability
- \* economic conditions and employment availability
- \* cultural factors and educational, recreational, and religious characteristics
- \* effective strength of the police force
- \* administrative and investigative emphases of law enforcement
- \* prosecutorial, judicial, and/or correctional policies
- \* values established by family, community, and society in general
- \* citizens' attitude toward crime and police
- \* crime reporting practices of citizens

**UCR Collection Authority:** Idaho Code 67-3006 states: A law enforcement agency shall submit to the department, at the time, in the manner, and in the form prescribed by the department, data regarding crimes committed within that agency's jurisdiction. The department shall publish an annual report, available no later than July 1 of the following year, containing the statistical information gathered under this section that relates to the number and nature of criminal offenses, arrests, and clearances, and any other data the director determines to be appropriate relating to the method, frequency, cause and prevention of crime.

Idaho Code 67-2915 states: All city, county and state law enforcement units shall be required to report to the director all incidences of, complaints on, and arrests for malicious harassment crimes within their respective jurisdictions. The director shall develop a standard procedure and shall prescribe and provide a standard form for complete and uniform reporting.

Malicious harassment is defined by Idaho Code 18-7902, which states: It shall be unlawful for any person, maliciously and with the specific intent to intimidate or harass another person because of that person's race, color, religion, ancestry, or national origin, to:

- (a) cause physical injury to another person; or
- (b) damage, destroy, or deface any real or personal property of another person; or
- (c) threaten, by word or act, to do the acts prohibited if there is reasonable cause to

believe that any of the acts described in subsections (a) and (b) of this section will occur. For purposes of this section "deface" shall include, but not be limited to, cross-burnings or the placing of any word or symbol commonly associated with racial, religious, or ethnic terrorism on the property of another person without his or her permission.

**Method of Collection:** The national UCR program is administered by the Federal Bureau of Investigation (FBI). Crime reporting on the national level is accepted under two methods. Summary-based method collects the following: Part 1 offenses and arrests data, which consists of 8 specific crimes; arrest data only for Part 2 offenses. The National Incident Based Reporting System (NIBRS) method collects the following: Group A offenses and arrests data, which includes an additional 22 offenses in conjunction with the Part 1 crime; arrest data only on Group B offenses.

NIBRS is the methodology used by 100% of the Idaho UCR participating law enforcement agencies. Each agency is responsible for compiling and submitting their crime data to the UCR unit of the Idaho State Police, Bureau of Criminal Identification. State submission options available to Idaho law enforcements agencies are: on-line entry utilizing the Idaho Law Enforcement Telecommunications System (ILETS); or data file submission from a records management system which has acquired state approval for NIBRS reporting; or submit hard copy NIBRS form which is limited to agencies with less than 50 reportable incidents a month.

**Population Coverage:** Population figures are furnished by the Idaho Department of Commerce, http://www.idoc.state.id.us. The population data, released by the U.S. Bureau of the Census on March 2001, are based on the April 2000 census. Crime data, reported by 106 Idaho law enforcement agencies, represent 98% of the population of Idaho for the year 2000; therefore, statewide rates are calculated on an adjusted population base.

**Data Count:** NIBRS offenses are categorized by crimes against persons, property, and society. Crimes against persons are counted by each victim within an incident (i.e., three victims of murder committed at the same time and place calculate to three offenses of murder). Crimes against property and society are counted by each distinct incident (i.e., three victims of vandalism committed at the same time and place calculate to one offense of vandalism).

	Group "B" Offenses			
Crimes Against Crimes Against Persons Property		Crimes Against Society	(reported only when an arrest is made)	
Murder Negligent Manslaughter Forcible Rape Forcible Sodomy Sexual Assault w/Object Forcible Fondling Aggravated Assault Simple Assault Intimidation Kidnaping Incest Statutory Rape	Robbery Burglary/Breaking & Entering Larceny/Theft Offenses Motor Vehicle Theft Arson Destruction of Property Counterfeiting/Forgery Fraud Offenses Embezzlement Extortion/Blackmail Bribery Stolen Property Offenses	Drug/Narcotic Violations Drug Equipment Violations Gambling Offenses Pornography Prostitution Offenses Weapon Law Violations	Bad Checks Curfew/Loitering/Vagrancy Disorderly Conduct DUI Drunkenness Nonviolent Family Offenses Liquor Law Violations Peeping Tom Trespass of Real Property All Other Offenses Runaways - (not a crime, only reported when law enforcement apprehends juvenile)	

Consider the method of reporting when comparing Idaho crime counts with another state. NIBRS, unlike summary reporting, counts up to ten different offenses committed within a single crime incident. Summary reporting counts only one offense per incident. Due to the increase of countable offenses, the total crime counts and crime rates will be higher in a NIBRS reporting state as compared to a summary reporting state.

Arrest data represents the number of persons arrested, not on charges lodged. One set of arrest data is submitted per person per single apprehension. One arrest count can clear several offenses within the same incident and/or multiple incidents. The reporting agency determines the most serious offense and reports it as the arresting offense. Participating agencies should only report those arrests for offenses committed within their own jurisdiction. Traffic violations, except for DUI, Hit and Run (of a person), and Vehicular Manslaughter, are not collected under the UCR program.

**<u>Clearance:</u>** Under the NIBRS reporting guidelines, offenses are considered "cleared" when at least one offender is arrested for a crime or the reporting agency clears the offenses by exceptional means. An exceptional clearance can only be taken when at least one offender is positively identified (exact age, sex, and race), sufficient probable cause to support an arrest or charge exist, offenders' location is known so that an arrest could be made, and a physical arrest is not possible due to specific circumstances outside the control of law enforcement. Those specific circumstances are limited to: death of the offender, prosecution declined, victim refused to cooperate, juvenile/no custody, or extradition denied.

Crime report status of inactive or case closed does not necessarily "clear" offenses. Unfounded reports, those deemed to be false, without merit, or in fact did not occur are not counted.

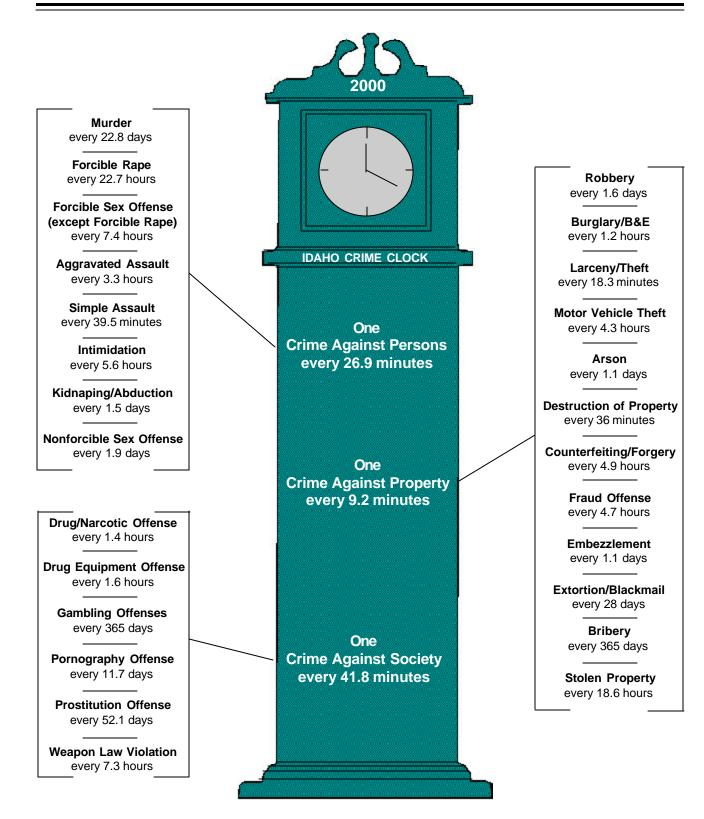
# Statewide Crime Profile

"Stripped of ethical rationalizations and philosophical pretenses, a crime is anything that a group in power chooses to prohibit" ...Freda Adler

# Crime Facts at a Glance in Idaho for 2000

Group "A" Offenses	<ul> <li>89,071 total Group "A" offenses reported.</li> <li>4.2% increase from 1999 Group "A" offenses.</li> </ul>
Crime Rate* ———	<ul> <li>6965.2 per 100,000 inhabitants based for Group "A" offenses.</li> <li>2% increase from 1999 NIBRS crime rate.</li> <li>3210.9 per 100,000 inhabitants based on summary index offenses (utilized for comparison purposes with non-NIBRS states).</li> </ul>
Violent Crime ———	<ul> <li>3,250 violent crime offenses reported.</li> <li>4.7% increase from 1999 violent crime offenses.</li> <li>8.6% increase of aggravated assaults, which accounted for 80.8% of the total violent crimes reported.</li> </ul>
Crimes Against Persons	<ul> <li>19,495 reported crimes against persons.</li> <li>4.4% increase from 1999 crimes against persons.</li> <li>5.2% increase of simple assault, which accounted for 68.2% of the total crimes againsts persons.</li> </ul>
Officers Assaulted ———	<ul> <li>No officers were killed in the line of duty.</li> <li>212 total assaults on Idaho law enforcement officers.</li> <li>8.6% decrease from 1999 reporting of officers assaulted.</li> </ul>
Hate Crime ————	<ul> <li>45 reported hate crime incidents in Idaho for 2000.</li> <li>36.4% increase from 1999 hate crimes reported.</li> <li>Ethnic motivated hate crime tripled from the 1999 reporting.</li> </ul>
Society Crime ———	<ul> <li>12,570 reported crimes against society.</li> <li>10% increase from 1999 society crime offenses.</li> <li>6% increase of drug/narcotic violations, which accounted for 46.7% of the total society crimes reported.</li> </ul>
Property Crime ————	<ul> <li>57,006 reported crimes against property.</li> <li>3% increase from 1999 total property crime offenses.</li> <li>4.9% increase of larceny/theft offenses, which accounted for 50.1% of the total crimes against property.</li> </ul>

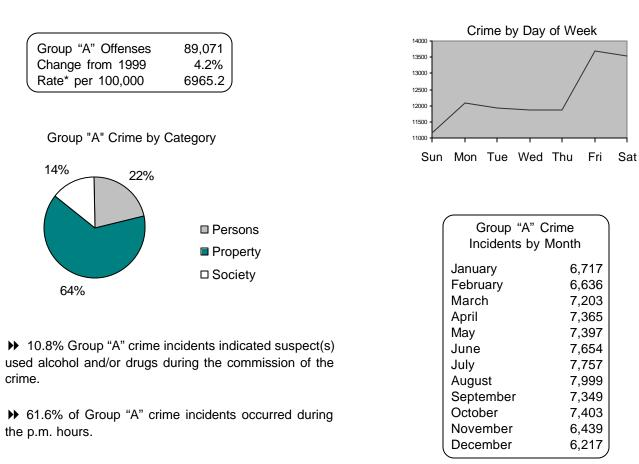
\* Adjusted population base: 1,278,799

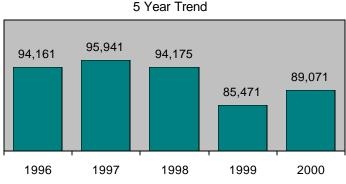


The crime clock should be viewed with care. Being the most aggregate representation of the UCR data, it is designed to convey the annual reported crime experience by showing the relative frequency of occurrence of the Group "A" Offenses. This mode of display should not be taken to imply a regularity in the commission of the offenses, rather, it represents the annual ratio of crime to fixed time intervals.

#### Group "A" Crime Reported in Idaho for 2000

The term Group "A" offenses is utilized under the National Incident Based Reporting System (NIBRS) program guidelines to identify reportable offenses committed within a crime incident. Up to ten distinct crime offenses committed at the same time and place by the same offender, or group of offenders that are aware of, and consent to, or assist in the commission of the crime(s) are reported. NIBRS crime classifications are generically defined to provide a common denominator for which crime data can be uniformly measured by local, state, and federal law enforcement agencies. The reporting of Group "A" offenses has no bearing on whether an arrest or an exceptional clearance is possible.





#### Total "Group A" Crime 5 Year Trend

\* Adjusted population base: 1,278,799

Idaho Crime Profile

	Reported	Offenses	% of Group "A"	Reported	%	Rate* per
Offense	in 2000	Cleared	Total	in 1999	Change	100,000
Crimes Against Persons:			0.000/			
Murder	16	11	0.02%	26		1.3
Negligent Manslaughter	2	2	0.002%	2	0.0%	0.2
Forcible Sex Offenses:						
Forcible Rape	386	183	0.43%	425		30.2
Forcible Sodomy	31	22	0.03%	57	-45.6%	2.4
Sexual Assault with Object	22	7	0.02%	28		1.7
Forcible Fondling	1.129	504	1.27%	999		88.3
Aggravated Assault	2,627	1.705	2.95%	2.420	8.6%	205.4
Simple Assault	13.299	9.391	14.93%	12.647	5.2%	1040.0
Intimidation	1,561	644	1.75%	1,699	-8.1%	122.1
Kidnaping/Abduction	236	117	0.26%	198	19.2%	18.5
Nonforcible Sex Offenses:						
Incest	11	7	0.01%	18	-38.9%	0.9
Statutory Rape	175	101	0.20%	159	10.1%	13.7
Crimes Against Persons Total	19,495	12,694	21.89%	18,678	4.4%	1524.5
Crimes Against Property:						
Robberv	221	87	0.25%	234	-5.6%	17.3
Burglary/Breaking & Entering	6,883	1,042	7.73%	7,356	-6.4%	538.2
Larcenv/Theft Offenses	28,581	6,349	32.09%	27,258		2235.0
Motor Vehicle Theft	2.033	532	2.28%	1.929	5.4%	159.0
Arson	315	85	0.35%	274	15.0%	24.6
Destruction of Property	14,574	2,235	16.36%	14,432	1.0%	1139.7
Counterfeit/Forgerv	1.762	534	1.98%	1.672	5.4%	137.8
Fraud Offense	1,836	544	2.06%	1,438		143.6
Embezzlement	317	173	0.36%	290		24.8
Extortion/Blackmail	13	6	0.01%	19		1.0
Briberv	1	1	0.001%	3		0.1
Stolen Property Offenses	470	335	0.53%	457	2.8%	36.8
Crimes Against Property Total	57,006	11,923	64.00%	55,362	3.0%	4457.8
Crimes Against Society:						
Drug/Narcotic Violations	5.876	5.316	6.60%	5.542		459.5
Drug Equipment Violations	5,460	5.100	6.13%	4.812		427.0
Gambling Offenses	1	0	0.001%	2	-50.0%	0.1
Pornography/Obscene Material	31	9	0.03%	17	82.4%	2.4
Prostitution	7	6	0.01%	13	-46.2%	0.5
Weapon Law Violations	1.195	908	1.34%	1.045	14.4%	93.4
Crimes Against Society Total	12,570	11,339	14.11%	11,431	10.0%	983.0
Total Crown "A" Offenses	00.074	25.050	4000/	OF 474	4.00/	COCE O
Total Group "A" Offenses	89.071	35,956	100%	85,471	4.2%	6965.2

# Group "A" Crime by Category in Idaho for 2000

\* Adjusted population base: 1,278,799

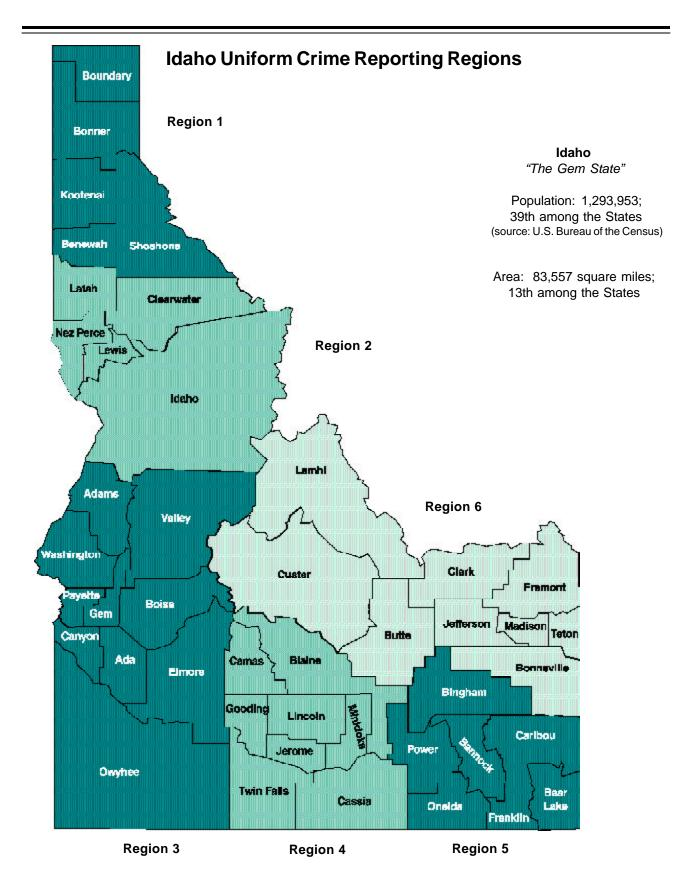
Idaho Crime Profile

# Crime by Location in Idaho for 2000

				Agg.	Simple	Intimi-		Burglary/	Vehicle		Destruct.	
Location:	Murder	Rape	Robbery	Assault	Assault	dation	Kidnap	B & E	Theft	Arson	of Prop.	Drugs
Air/Bus/Train												
Terminal	0	0	0	4	13	0	0	2	5	0	21	25
Bank/Savings	0	0	13	3	6	1	0	9	3	1	30	3
Bar/Night Club	0	1	5	111	545	14	1	77	23	3	208	87
Church/												
Svnadodue	0	0	0	5	15	5	0	66	1	2	122	4
Commercial/												
Office Building	0	4	12	14	122	43	2	487	105	13	688	71
Construction												
Site	0	0	0	3	2	2	0	160	6	5	124	5
Convenience Store	0	0	27	17	88	17	2	93	15	3	106	52
Department												
Store	0	0	3	8	62	19	0	64	11	2	85	72
Medical Facility/												
Hospital	0	3	0	5	90	7	0	29	3	1	66	35
Field/Woods	3	16	3	47	104	9	4	20	31	31	287	183
Government												
Building	0	0	0	10	115	31	0	53	5	9	203	108
Grocery Store	0	1	8	20	79	22	3	60	7	2	70	79
Highway/Street	1	18	57	457	1,239	131	34	42	275	30	1,702	6,227
Hotel/Motel	0	14	7	22	93	12	4	51	7	2	116	217
Jail/Prison	0	1	1	20	86	5	1	0	1	0	35	113
Lake/Waterway	0	4	0	6	20	2	0	6	3	3	38	23
Liquor Store	0	0	0	0	0	0	0	6	0	0	3	1
Parking Lot	0	4	10	96	348	24	4	84	234	11	1.164	375
Rental Storage	0	0	0	0	4	2	0	226	7	2	57	6
Residence	12	285	45	1,165	6,997	804	119	4,374	1,091	125	7.389	2,963
Restaurant	0	2	13	26	142	23	3	151	15	4	219	30
School/College	0	5	2	73	772	142	8	174	17	32	770	401
Service Station	0	0	8	9	37	5	2	42	9	0	70	22
Specialty Store	0	1	4	8	60	15	1	339	86	11	339	16
Other/Unknown	0	16	3	43	264	70	6	268	73	23	662	218

#### Larceny/Theft Offenses Weapons Counter-Pick Purse Coin Vehicle Shop-From From Location: Law feit/Forg Fraud Embezzle Pocket Snatch Lifting Bldg. Machine Vehicle Parts Other Air/Bus/Train Terminal Bank/Savinos Bar/Night Club Church/ Synagogue Commercial/ Office Buildina Construction Site Convenience 1,030 Store Department 1,876 Store Medical Facility/ Hospital Field/Woods Government Building Grocerv Store 1.332 Highway/Street Hotel/Motel Jail/Prison Lake/Waterwav Liquor Store 1.118 Parking Lot **Rental Storage** 4,054 Residence 1,486 4,692 Restaurant School/College Service Station Specialty Store Other/Unknown

## Crime by Location in Idaho for 2000

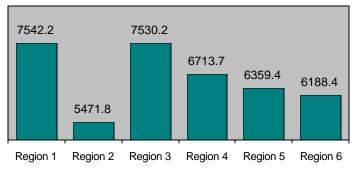


Regions have been adjusted to be consistent with the reporting jurisdictions of the Idaho State Police.

		egionale				
Offense	Region I	Region II	Region III	<b>Region IV</b>	Region V	<b>Region VI</b>
Murder	3	1	5	0	6	1
Negligent Manslaughter	1	0	1	0	0	0
Forcible Rape	66	26	170	46	24	54
Robbery	38	17	110	26	16	14
Aggravated Assault	442	82	1,257	338	295	213
Burglary/Breaking & Entering	1,121	481	3,266	925	520	570
Larceny/Theft Offenses	3,920	1,796	13,507	3,366	2,971	3,021
Motor Vehicle Theft	300	107	995	275	184	172
Arson	46	20	156	42	24	27
Simple Assault	1,998	881	5,305	1,611	1,818	1,686
Intimidation	309	44	666	264	143	135
Bribery	0	0	0	1	0	0
Counterfeiting/Forgery	190	130	964	218	110	150
Destruction of Property	1,699	999	6,383	1,866	1,703	1,924
Drug/Narcotic Violations	1,055	305	2,574	594	741	607
Drug Equipment Violations	1,085	325	2,328	468	741	513
Embezzlement	61	25	142	34	31	24
Extortion/Blackmail	3	1	6	2	0	1
Fraud Offenses	343	60	961	190	161	121
Gambling Offenses	0	0	1	0	0	0
Kidnaping/Abduction	29	2	145	34	9	17
Pornography	6	2	14	2	5	2
Prostitution Offenses	1	0	3	2	0	1
Forcible Sodomy	11	2	11	5	1	1
Sexual Assault with Object	3	0	9	5	2	3
Forcible Fondling	122	55	454	274	80	144
Incest	4	2	1	4	0	0
Statutory Rape	38	6	68	29	16	18
Stolen Property Offenses	58	13	229	78	27	65
Weapon Law Violations	135	57	605	110	166	122
Total	13,087	5,439	40,336	10,809	9,794	9,606

#### Idaho Regional Crime for 2000

# Idaho Regional Crime Rate\* in 2000 per 100,000 population



\* Rate based on only those jurisdictions reporting crime data; therefore, the population base is adjusted for regions 1, 4, and 6.

### Idaho Urban/Rural Crime in 2000

The U.S. Bureau of the Census defines urban as incorporated cities with a population of 2,500 or more. Rural is defined as cities with a population less than 2,500 and unincorporated county areas. County areas adjacent to a large city and with a population density of at least 1,000 persons per square mile may be considered urban based on percentage of urban/rural. The Idaho Department of Commerce provided data indicating the urbanized areas by reporting jurisdiction. Population figures, released March 2001 from the U.S. Bureau of the Census, are based on the April 2000 census. Data count distribution is based on the percentage of urban/rural ratio of each crime reporting jurisdiction.

Offense	Urban Total	% Urban	Rural Total	% Rural	State Total
Murder	9.6	60.0%	6.4	40.0%	16
Negligent Manslaughter	1.0	50.0%	1.0	50.0%	2
Forcible Rape	295.1	76.5%	90.9	23.5%	386
Robbery	203.8	92.2%	17.2	7.8%	221
Aggravated Assault	2.005.6	76.3%	621.4	23.7%	2.627
Burglary/Breaking & Entering	5.260.8	76.4%	1.622.2	23.6%	6.883
Larceny/Theft Offenses	24,277.8	84.9%	4,303.2	15.1%	28,581
Motor Vehicle Theft	1,545.2	76.0%	487.8	24.0%	2,033
Arson	259.4	82.3%	55.6	17.7%	315
Simple Assault	10.607.5	79.8%	2.691.5	20.2%	13.299
Intimidation	1.215.8	77.9%	345.2	22.1%	1.561
Bribery	0.0	0.0%	1.0	100.0%	1
Counterfeiting/Forgery	1.594.0	90.5%	168.0	9.5%	1.762
Destruction of Property	11.699.9	80.3%	2.874.1	19.7%	14.574
Drug/Narcotic Violations	4.356.5	74.1%	1.519.5	25.9%	5.876
Drug Equipment Violations	4,133.1	75.7%	1,326.9	24.3%	5,460
Embezzlement	292.0	92.1%	25.0	7.9%	317
Extortion/Blackmail	9.2	51.1%	8.8	48.9%	18
Fraud Offenses	1.667.0	91.0%	164.0	9.0%	1.831
Gambling Offenses	1.0	100.0%	0.0	0.0%	1
Kidnaping/Abduction	193.6	82.0%	42.4	18.0%	236
Pornography	23.9	77.1%	7.1	22.9%	31
Prostitution Offenses	6.0	85.7%	1.0	14.3%	7
Forcible Sodomy	20.9	67.4%	10.1	32.6%	31
Sexual Assault with Object	16.5	75.0%	5.5	25.0%	22
Forcible Fondling	866.7	76.8%	262.3	23.2%	1,129
Incest	3.8	34.5%	7.2	65.5%	11
Statutory Rape	127.6	72.9%	47.4	27.1%	175
Stolen Property Offenses	386.2	82.2%	83.8	17.8%	470
Weapon Law Violations	1,021.2	85.5%	173.8	14.5%	1,195
Total Group "A" Offenses	72,100.7	80.9%	16,970.3	19.1%	89,071

### U.S. Summary Crime Rate per 100,000 Population in 1999

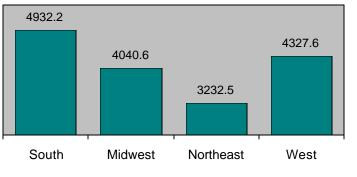
State: Rate: **District of Columbia** 8067.1 Florida 6205.5 New Mexico 5962.1 Arizona 5896.5 Louisiana 5746.8 South Carolina 5324.4 Washington 5255.5 North Carolina 5175.4 Georgia 5148.5 Texas 5031.8 Oregon 5002.0 Utah 4976.5 Maryland 4919.2 Hawaii 4837.5 Delaware 4835.0 Tennessee 4693.9 Oklahoma 4683.9 Nevada 4653.7 Missouri 4578.7 Illinois 4506.6 Kansas 4438.7 Alabama 4412.3 4363.2 Alaska 4324.8 Michigan Mississippi 4269.8 Nebraska 4108.3 Montana 4069.9 Colorado 4063.4 Arkansas 4042.8 Ohio 3996.4 California 3805.0 Indiana 3765.9 Minnesota 3597.2 Rhode Island 3581.9 Wyoming 3454.8 New Jersey 3400.1 Connecticut 3389.3 Virginia 3373.9 Wisconsin 3296.4 New York 3279.3 Massachusetts 3262.5 Iowa 3224.0 Idaho 3149.3 Pennsylvania 3113.7 Kentucky 2878.1 Maine 2875.0 Vermont 2817.3 West Virginia 2720.6 South Dakota 2644.7 North Dakota 2393.1 New Hampshire 2281.9

Source: Crime in the U.S. - 1999

		-	
South Region:	Rate:	Northeast Region:	Rate:
District of Columbia	8067.1	Rhode Island	3581.9
Florida	6205.5	New Jersey	3400.1
Louisiana	5746.8	Connecticut	3389.3
South Carolina	5324.4	New York	3279.3
North Carolina	5175.4	Massachusetts	3262.5
Georgia	5148.5	Pennsylvania	3113.7
Texas	5031.8	Maine	2875.0
Maryland	4919.2	Vermont	2817.3
Delaware	4835.0	New Hampshire	2281.9
Tennessee	4693.9		
Oklahoma	4683.9		
Alabama	4412.3	West Region:	
Mississippi	4269.8	New Mexico	5962.1
Arkansas	4042.8	Arizona	5896.5
Virginia	3373.9	Washington	5255.5
Kentucky	2878.1	Oregon	5002.0
West Virginia	2720.6	Utah	4976.5
		Hawaii	4837.5
Midwest Region:		Nevada	4653.7
Missouri	4578.7	Alaska	4363.2
Illinois	4506.6	Montana	4069.9
Kansas	4438.7	Colorado	4063.4
Michigan	4324.8	California	3805.0
Nebraska	4108.3	Wyoming	3454.8
Ohio	3996.4	Idaho	3149.3
Indiana	3765.9		
Minnesota	3597.2		
Wisconsin	3296.4		
Iowa	3224.0	Idaho ranks 43rd ar	mong the
South Dakota	2644.7	states 1999 summary c	rime rate.
North Dakota	2393.1		

States By Region

#### U.S. Crime Rate by Region for 1999 per 100,000 population

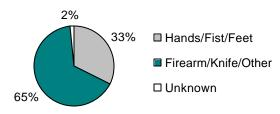


Idaho Crime Profile

#### Idaho Violent Crime in 2000

3,250
4.7%
254.1
1,389

Weapons Used to Commit Violent Crime

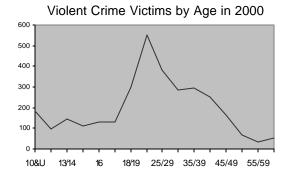


➡ Firearms were used to commit 18.8% of violent crime incidents.

▶ 20.5% of violent crime incidents indicated suspect(s) used alcohol and/or drugs during the commission of the crime.

Relationship of Victim to	Offender(s)
Category	Percent
Acquaintance	24.8
Stranger	18.5
Family Relationship	14.0
Intimate Relationship	12.5
Otherwise Known	9.4

Violent Crime	Category
<u>Offenses</u>	<b>Distribution</b>
Murder	.5
Forcible Rape	11.9
Robbery	6.8
Aggravated Assau	ılt 80.8 )
\	

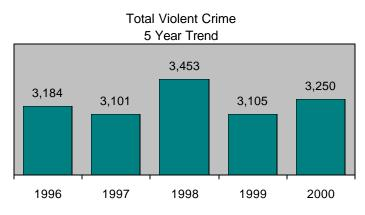


✤ 3.8% decrease of violent crimes against women from 1999.

▶ 1.5% decrease of violent crimes against juvenile victims.

Most frequent month of crime occurance was August; least frequent was November.

▶ 54.1% of violent crime incidents were committed at a residence.



\* Adjusted population base: 1,278,799

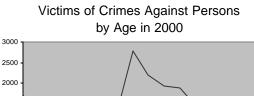
Idaho Crime Profile

# Crimes Against Persons

"Every victim of a personal crime is confronted with a brutal reality; the delibrate violation of one human being by another. This emotional assault can take a victim's world to its foundation"... Council on Domestic Violence

#### **Crimes Against Persons in Idaho for 2000**

Crimes Against Persons	19,495
Change from 1999	4.4%
Rate* per 100,000	1524.4
Total Arrests	8,951





✤ 30.3% victims of crimes against persons were under 18 years of age.

▶ 17.2% of crimes against persons indicated suspect(s) used alcohol and/or drugs during commission of crime.

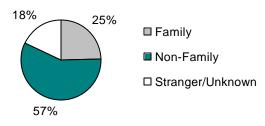
Most frequent month of crime occurance was August; least frequent was December.

✤ 66.3% crimes against persons occurred during pm hours.

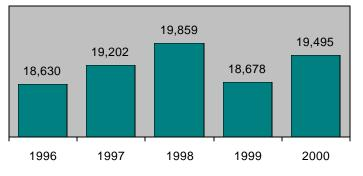
Data counts represent the number of victims within a reported incident.

Crimes Against Persons	by Category
<u>Offenses</u>	<b>Distribution</b>
Murder	.08
Negligent Manslaughter	.01
Forcible Rape	2.0
Forcible Sodomy	.2
Sexual Assault w/Object	.1
Forcible Fondling	5.8
Aggravated Assault	13.5
Simple Assault	68.2
Intimidation	8.0
Kidnaping	1.2
Incest	.06
Statutory Rape	.9

Crimes Against Persons Relationship of Victim to Offender(s)



#### Total Crimes Against Persons 5 Year Trend



\* Adjusted population base: 1,278,799.

## Type of Victim Injury in Idaho for 2000

Up to four different types of injuries can be entered for each victim.

Offense	Broken Bones	Internal	Severe Lacerations	Other Major	Loss of Teeth	Unconscious	Minor
Forcible Rape	0	9	4	3	0	2	107
Forcible Sodomy	0	1	0	1	0	0	9
Sexual Assault w/Obiect	0	0	1	0	0	0	8
Forcible Fondling	1	15	0	7	0	1	101
Addravated Assault	156	140	336	165	33	62	702
Simple Assault	0	0	0	0	0	0	8,249
Kidnaping/Abduction	2	5	5	3	0	0	44
Total	159	170	346	179	33	65	9,220

### Type Weapons Used in Commission of Crime

Up to four different types of injuries can be entered for each offense

		Rifle/	Other			Blunt		Asphvx-		
Offense	Handgun	Shotgun	Firearm	Knife	Vehicle	Object	Personal	iation	Drugs	Other
Murder	8	2	1	3	1	0	0	0	0	0
Negligent Manslaughter	1	0	0	0	0	0	0	0	0	1
Forcible Rape	6	0	1	5	0	1	351	0	5	4
Forcible Sodomv	0	1	0	0	0	1	28	0	0	0
Sexual Assault w/Object	1	1	0	0	0	2	14	0	0	2
Forcible Fondling	1	0	0	2	0	1	814	0	0	14
Aggravated Assault	233	118	91	475	191	431	514	13	8	242
Simple Assault	0	0	0	0	0	0	10,721	0	0	612
Kidnaping/Abduction	12	1	0	11	1	7	161	1	1	8
Total	262	123	93	496	193	443	12,603	14	14	883

### Idaho Victims by Race/Ethnicity

			American Indian/				Non	
Offense	White	Black	Alaskan Native	Asian	Unk	Hispanic	Hispanic	Unk
Murder	15	0	1	0	0	4	12	0
Negligent Manslaughter	2	0	0	0	0	0	2	0
Forcible Rape	371	4	5	1	5	29	341	16
Forcible Sodomy	31	0	0	0	0	3	28	0
Sexual Assault w/Object	22	0	0	0	0	1	20	1
Forcible Fondling	1.007	6	2	0	114	49	940	140
Aggravated Assault	2.515	25	30	10	47	339	2.185	103
Simple Assault	12,685	115	161	50	288	1,105	11,569	625
Intimidation	1,481	8	9	3	60	75	1.389	97
Kidnaping/Abduction	224	5	0	4	3	29	199	8
Incest	9	0	1	0	1	0	11	0
Statutory Rape	171	2	0	0	2	13	159	3
Total	18,533	165	209	68	520	1,647	16,855	993

#### Crimes Against Persons in Idaho by Category for 2000

Intimate Part	ner Violence
<u>1999</u> 5.457	<u>2000</u> 5,750
5,457	3,730



Date counts indicate those relationships in which two individuals have or have had an intimate relationship with one another.


Intimate Partner Violence						
Victim Type	Reported	<b>Distribution</b>				
Spouse	2,682	46.6				
Boy/Girlfriend	1,909	33.2				
Commonlaw Spouse	766	13.3				
Ex-Spouse	372	6.5				
Homosexual Relation	21	.4				

Violence Aga	ainst Children
<u>1999</u>	<u>2000</u>
1,519	1,594



Data counts indicate those relationships of which the offender is identified as a having a parental, guardian, or caretaker role with the victim.

Violence Against Children						
Reported	<b>Distribution</b>					
1,155	72.5					
256	16.1					
69	4.3					
64	4.0					
50	3.1					
	<u>Reported</u> 1,155 256 69 64					



Data counts indicate those relationships in which the victim and the offender are related by blood or marriage.

	Family Violence	
Victim Type	<u>Reported</u>	<b>Distribution</b>
Spouse	2,682	45.3
Child	1,155	19.5
Parent	571	9.6
Sibling	508	8.6
Other Family	394	6.6
Step-Child	256	4.3
In-Law	126	2.1
Stepparent	97	1.6
Grandchild	64	1.1
Stepsibling	50	.8
Grandparent	23	.4

Other Relation	onal Violence
<u>1999</u>	<u>2000</u>
6,660	6,810



Data counts indicate those relationships that are not classified under the other categories listed above.

Other Relational Violence						
Victim Type	<b>Reported</b>	<b>Distribution</b>				
Acquaintance	5,234	76.9				
Friend	888	13.0				
Neighbor	589	8.6				
Employee/Employer	99	1.5				

# Relationship of Victim to Offenders by Offense in Idaho for 2000

Relationship	Murder	Neg. Man- Slaughter	Forc. Rape	Forcible Sodomy	Sex. Asslt. w/Object	Forc. Fondle	Kidnap	Agg. Assit.	Simple Asslt.	Intimi- dation	Incest	Stat. Rape
Spouse	2	0	14	1	2	2	14	211	2,383	53	0	0
Commonlaw Spouse	0	0	2	0	0	1	9	72	673	9	0	0
Parent	0	1	1	0	0	0	1	74	476	18	0	0
Sibling	0	0	4	0	0	75	1	73	341	12	2	0
Child	0	0	9	4	2	128	36	91	855	23	5	0
Grandparent	0	0	0	0	0	0	0	3	19	1	0	0
Grandchild	0	0	1	0	0	28	5	4	26	0	0	0
In-Law	1	0	0	0	0	6	0	16	86	16	0	0
Stepparent	0	0	2	0	0	0	0	17	73	5	0	0
Stepchild	0	0	9	1	0	52	2	16	168	5	1	0
Stepsibling	0	0	2	3	1	28	0	1	14	0	0	0
Other Family	0	0	11	2	4	117	2	28	199	25	3	0
Acquaintance	2	0	147	11	6	291	63	866	3,272	514	0	62
Friend	3	1	39	4	0	114	7	134	519	45	0	22
Neighbor	0	0	9	1	1	88	7	103	279	99	0	2
Babysittee	0	0	1	0	0	24	0	5	18	1	0	1
Boy/Girlfriend	0	0	46	2	1	43	30	146	1,435	129	0	77
Child of Boy/Girlfriend	0	0	3	0	0	10	2	7	46	1	0	0
Homosexual Relation	0	0	0	1	0	2	0	3	15	0	0	0
Exspouse	2	0	7	0	0	0	21	22	243	77	0	0
Employee	0	0	3	0	0	0	0	3	43	7	0	2
Employer	0	0	0	0	0	0	0	8	28	5	0	0
Otherwise Known	1	0	41	4	1	98	17	346	1,337	281	0	9
Unknown	5	0	43	1	3	91	34	546	938	236	0	23
Stranger	2	0	30	0	1	31	49	614	1,572	157	0	0
Victim is Offender	0	0	1	0	0	8	3	118	1,601	14	0	3

Count represents the victim's relationship to single or multiple offenders within each incident.

Idaho Crimes Against Persons

2000 Crime In Idaho

		Neg. Man-	Forc.	Forcible	Sex. Asslt.	Forc.		٨٩٩	Simple	Intimi-		Stat.	
Age	Murder	Slaughter	Rape	Sodomy			Kidnap	Agg. Assault	Assault		Incest		Total
10 & Under													
Male	0	0	1	5	1	178	33	91	519	15	1	0	844
Female	0	0	22	5	3	375	35	62	364	25	2	0	893
11/12													
Male	0	0	0	0	0	19	8	61	285	12	0	0	385
Female	0	0	13	1	1	91	8	22	171	16	1	3	327
13/14													
Male	0	0	1	0	0	21	4	72	428	27	0	1	554
Female	1	0				132	12	34	319	39	2	41	614
15													
Male	0	0	0	2	0	17	2	41	197	13	2	3	277
Female	0	0		2	0	77	11	26	182	29	1		400
16													
Male	0	0	2	2	0	12	0	64	218	9	0	2	309
Female	0	0		1	2	52	5	34	206	36	1	54	420
17	0	0	2.0						200			- 54	
Male	0	0	0	2	0	8	4	73	217	22	0	5	331
Female	0	0		2	2	o 56	4	73 22	217 246	32	1		427
18/19	0	0	20		۷.	50	0		240	52	- 1	- 31	427
Male	0	0		0	0	4	0	400	070	24	0	0	005
	0	0	1 42	0	0	4	2	188	379	31	0	0	605
Female	0	0	42	0	2	21	1	52	519	66	0	0	703
20/24	0		0	0	0		-	004	0.40	50	0	0	4.044
Male	0	1	0	2	0	1	5	304	843	58	0	0	1,214
Female	1	0	67	1	2	19	23	135	1.200	127	0	0	1.575
25/29		-											
Male	1	0		1	0	1	7	188	674	54	0		926
Female	0	0	41	0	1	15	14	124	954	132	0	0	1,281
30/34											-		
Male	3	0		0	0	0	7	153	581	57	0	0	801
Female	1	0	19	0	2	7	19	92	884	119	0	0	1,143
35/39													
Male	2	0		1	0	0	5	155	546	75	0	0	784
Female	2	0	20	0	1	1	8	101	865	110	0	0	1,108
40/44													
Male	4	0	0	0	0	0	0	128	444	55	0	0	631
Female	0	0	13	3	2	3	6	83	631	93	0	0	834
45/49													
Male	0	0	0	0	0	0	1	106	268	37	0	0	412
Female	0	0	3	0	0	2	2	40	279	49	0	0	375
50/54													
Male	1	0	0	0	1	0	0	36	183	30	0	0	251
Female	0			0		0		20		20			208
55/59													
Male	0	0	0	0	0	1	0	17	74	13	0	0	105
Female	0			1	0	0	-			12			96
60/Over	J	, in the second	_		0				, -		Ŭ		
Male	0	0	0	0	0	0	0	26	99	16	0	0	141
Female	0		4	0		1	1	17					145
Unk	0		4	0				17	30	2.0	0	0	143
Male	0	0	0	0	0	2	1	32	111	44	0	0	190
Female	0	0		1	0	2	2	13		44 58			148
Total	0	0	- 4		0	/	2	13	05	50	0	0	140
			-	45		004	70	4 705	6.000	FOO	-		0 700
Male Female	11 5	1	5 381	15 16		264 859	79 157	1,735 886					8,760
remate	5	1	301	01	20	009	15/	000	7,214	300	ð	102	10,697

# Idaho Victims of Crimes Against Persons in 2000 by Age and Gender

#### **Murder**

Definition - The willful killing of one human being by another -

The classification of this offense is based solely on police investigation as opposed to the determination of a court, medical examiner, coroner, jury, or other judicial body. Deaths caused by negligence, suicide, accident, or justifiable homicide are not included in the offense of murder. Attempts and assaults to murder are classified as aggravated assaults and not as murder.

Murder	16
Change from 1999	-38.5%
Rate* per 100,000	1.3
Total Arrests	15

- ▶ 64.7% of weapons used to commit murder were firearms.
- ▶ 75% murder incidents occurred at residence.
- ▶ 18.8% murder incidents indicated suspect(s) used alcohol during commission of crime.
- ▶ 56.3% committed during the summer months.

Arrestee Information					
	Ac	lult	Juv	enile	
<u>Race</u>	Male	Female	Male	Female	
White	7	4	2	1	
Black	1	0	0	0	
Indian	0	0	0	0	
Asian	0	0	0	0	
Unknown	0	0	0	0	
Ethnicity					
Non Hispanic	6	4	1	1	
Hispanic	2	0	1	0	
Unknown	0	0	0	0	
Age Unknown:	0				

	Victim	Information	า		
	A	dult	Juvenile		
Race	Male	Male Female		Female	
White	11	3	0	1	
Black	0	0	0	0	
Indian	0	1	0	0	
Asian	0	0	0	0	
Unknown	0	0	0	0	
Ethnicity					
Non Hispanic	7	4	0	1	
Hispanic	4	0	0	0	
Unknown	0	0	0	0	
Age Unknown: (	)				

Relationship of Victim to Offender(s)	
Unknown	27.8%
Intimate Relationship	22.2%
Friend	16.7%
Acquaintance	11.1%
Stranger	11.1%

Murder Circumst	ances
<u>Circumstance</u>	<u>Count</u>
Unknown	9
Argument	4
Drug Dealing	1
Organized Crime	1
Lover's Quarrel	1



\* Adjusted population base: 1,278,799.

#### **Forcible Sex Offenses**

/	
Forcible Sex Offenses	1,568
Change from 1999	3.9%
Rate* per 100,000	122.6
Total Arrests	408

Reference to definition term "a victim being incapable of giving consent" is due to his/her temporary or permanent mental or physical incapacity.

	Victim	Information				
	Ac	dult	Juv	venile		
<u>Race</u> White Black Indian Asian	Male 11 0 0	Female 280 2 2 1	Male 238 1 0 0	Female 894 7 5 0		
Unknown	2	15	32	65		
<u>Ethnicity</u> Non Hispanic Hispanic Unknown	11 0 2	260 18 22	227 11 33	822 53 96		
Age Unknown: 13						
Relatio	Relationship of Victim to Offender(s)					
Family Relation Acquaintance	26.5%					
Friend9.1%Otherwise Known8.4%Intimate Relationship7.2%						

✤ 38% victims of forcible sex offenses were 10 years of age or younger.

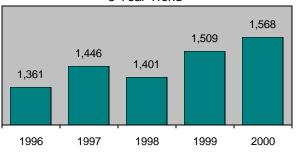
▶ 9.8% forcible sex offense incidents indicated suspect(s) used alcohol and/or drugs during commission of crime.

Most frequent month of crime occurance was June; least frequent was December.

Forcible Sex Offenses by Category					
<u>Offenses</u>	<b>Distribution</b>				
Forcible Rape	24.6				
Forcible Sodomy	2.0				
Sexual Assault w/Object	1.4				
Forcible Fondling	72.0				

Arrestee Information					
	Ad	lult	Juv	enile	
<u>Race</u>	Male	Female	Male	Female	
White	239	10	131	4	
Black	7	1	2	0	
Indian	6	0	1	0	
Asian	0	0	1	0	
Unknown	3	1	2	0	
Ethnicity					
Non Hispanic	209	10	115	4	
Hispanic	39	1	16	0	
Unknown	7	1	6	0	
Age Unknown: (	)			,	

#### Total Forcible Sex Offenses 5 Year Trend



\* Adjusted population base: 1,278,799.

#### **Forcible Rape**

- Definition —

- The carnal knowledge of a person, forcible and/or against that person's will; or not forcible or against the person's will where the victim is incapable of giving consent -

Attempts to rape are included in this category. Statutory rape (without force) is not included, having a classification of its own.



	Ad	lult	Juv	enile
Race	Male	Female	Male	Female
White	66	2	22	0
Black	4	0	0	0
Indian	5	0	0	0
Asian	0	0	0	0
Unknown	1	0	0	0
<u>Ethnicity</u>				
Non Hispanic	57	2	18	0
Hispanic	16	0	3	0
Unknown	3	0	1	0

<i>r</i>	<u> </u>
Forcible Rape	386
Change from 1999	-9.2%
Rate* per 100,000	30.2
Total Arrests	100 )

▶ 43.8% rape victims were under 18 years of age.

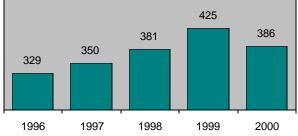
▶ 23.2% rape incidents indicated suspect(s) used alcohol and/or drugs during commission of crime.

Most frequent month of crime occurance was June; least frequent was January.

Victim Information					
	Ac	venile			
Race	Male	Female	Male	Female	
White	1	208	4	156	
Black	0	2	0	2	
Indian	0	2	0	3	
Asian	0	1	0	0	
Unknown	0	2	0	3	
Ethnicity					
Non Hispanic	1	195	4	139	
Hispanic	0	13	0	16	
Unknown	0	7	0	9	
Age Unknown: 2					
Relationship of Victim to Offender(s)					

Acquaintance	34.6%
Intimate Relationship	16.2%
Family Relationship	12.5%
Otherwise Known	9.6%
Stranger	7.1%

#### Forcible Rape 5 Year Trend



\* Adjusted population base: 1,278,799.

Definition - The oral or anal sexual intercourse with another person, forcible and/or against that person's will; or not forcible or against the person's will where the victim is incapable of giving consent -

31
-45.6%
2.4
12 /

Arrestee Information						
	Adult Juvenile					
Race	Male	Female	Male	Female		
White	8	0	1	1		
Black	1	0	0	0		
Indian	0	0	0	0		
Asian	0	0	0	0		
Unknown	1	0	0	0		
Ethnicity						
Non Hispanic	10	0	1	1		
Hispanic	0	0	0	0		
Unknown	0	0	0	0		
Age Unknown: (	Age Unknown: 0					

	Ì				
	Ad	venile			
Race	Male	Female	Male	Female	
White	4	5	11	10	
Black	0	0	0	0	
Indian	0	0	0	0	
Asian	0	0	0	0	
Unknown	0	0	0	0	
<u>Ethnicity</u>					
Non Hispanic	4	4	10	9	
Hispanic	0	1	1	1	
Unknown	0	0	0	0	
Age Unknown: 1					
Relatio	onship of '	Victim to Of	fender(s)		
Acquaintance				31.4%	
Family Relation	ship			31.4%	
Intimate Relation					
Otherwise Know	-				
Friend				11.4%	
<u> </u>					

\* Adjusted population base: 1,278,799.

Definition - To use an object or instrument (anything other than the offender's genitalia) to unlawfully penetrate the genital or anal opening of the body of another person, forcible and/or against that person's will; or not forcible or against the person's will where the victim is incapable of giving consent -

22
-21.4%
1.7
4

	Adult Juvenile				
<u>Race</u>	Male	Female	Male	Female	
White	3	0	1	0	
Black	0	0	0	0	
Indian	0	0	0	0	
Asian	0	0	0	0	
Unknown	0	0	0	0	
Ethnicity					
Non Hispanic	3	0	1	0	
Hispanic	0	0	0	0	
Unknown	0	0	0	0	

\* Adjusted population base: 1,278,799.

Victim Information					
	Ac	dult	Juv	venile	
Race	Male	Female	Male	Female	
White	1	11	1	9	
Black	0	0	0	0	
Indian	0	0	0	0	
Asian	0	0	0	0	
Unknown	0	0	0	0	
Ethnicity					
Non Hispanic	1	11	1	7	
Hispanic	0	0	0	1	
Unknown	0	0	0	1	
Age Unknown: 0					
Relatio	onship of V	Victim to Of	fender(s)	1	
Family Relatior	nship			40.9%	
Acquaintance					
Intimate Relation					
Neighbor					
Stranger					

#### **Forcible Fondling**

- Definition —

- The touching of the private body parts of another person for the purpose of sexual gratification, forcible and/or against that person's will; or not forcible or against the person's will where the victim is incapable of giving consent

	<b>`</b>	
, Forcible Fondling	1,129	
Change from 1999	13%	
Rate* per 100,000	88.3	
Total Arrests	292 )	

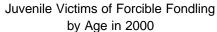
✤ 49.4% forcible fondling victims were 10 years of age or younger.

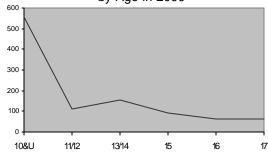
Most frequent month of crime occurance was July; least frequent was December.

➡ 3.6% forcible fondling incidents indicated suspect(s) used alcohol and/or drugs during commission of crime.

Victim Information						
	Ac	Adult Juve				
<u>Race</u>	Male	Female	Male	Female		
White	5	56	222	719		
Black	0	0	1	5		
Indian	0	0	0	2		
Asian	0	0	0	0		
Unknown	2	13	32	62		
<u>Ethnicity</u> Non Hispanic Hispanic Unknown	5 0 2	50 4 15	212 10 33	667 35 86		
Age Unknown:	10					
Relatio	Relationship of Victim to Offender(s)					
Family Relation	ship			35.3%		
Acquaintance .						
Friend						
Neighbor						
Intimate Relation	onship			3.9%		

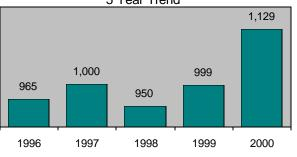
This offense is an element of forcible rape, forcible sodomy, and sexual assault with an object, therefore, only reported when it is the sole forcible sex offense committed against a victim.





Arrestee Information						
	Adult Juvenile					
Race	Male	Female	Male	Female		
White	162	8	107	3		
Black	2	1	2	0		
Indian	1	0	1	0		
Asian	0	0	1	0		
Unknown	1	1	2	0		
Ethnicity						
Non Hispanic	139	8	95	3		
Hispanic	23	1	13	0		
Unknown	4	1	5	0		
Age Unknown: 0	Age Unknown: 0					

Forcible Fondling 5 Year Trend



\* Adjusted population base: 1,278,799.

#### **Aggravated Assault**

- Definition -----

- An unlawful attack by one person upon another wherein the offender uses a weapon or displays it in a threatening manner, or the victim suffers obvious severe or aggravated bodily injury involving apparent broken bones, loss of teeth, possible internal injury, severe laceration, or loss of consciousness -

Aggravated Assault	2,627
Change from 1999	8.6%
Rate* per 100,000	205.4
Total Arrests	1,190

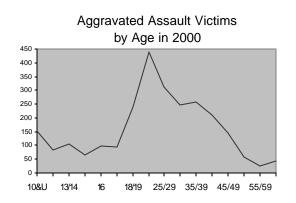
It is not necessary that a victim sustain an injury from an aggravated assault when the weapon used has the potential to cause serious personal injury. Attempted murders are included in this category.

▶ 18.9% of weapons used to commit aggravated assaults were firearms. ▶ 21.2% aggravated assault incidents indicated suspect(s) used alcohol and/or drugs during commission of crime.

► 52.2% of aggravated assault circumstances were related to arguments; 53.6% occurred at a residence.

Most frequent month of crime occurance was May; least frequent was December.

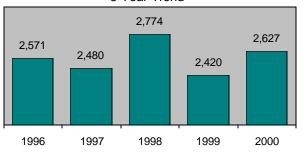
Arrestee Information				
	Adult		Juv	enile
<u>Race</u>	Male	Female	Male	Female
White	767	120	206	38
Black	13	3	1	2
Indian	10	4	5	1
Asian	5	2	2	0
Unknown	5	2	4	0
<u>Ethnicity</u>				
Non Hispanic	648	119	172	37
Hispanic	130	8	38	2
Unknown	22	4	8	2
•	22	-		



Victim Information					
	Adult		Juv	enile	
Race	Male	Female	Male	Female	
White	1,248	640	395	192	
Black	14	6	2	3	
Indian	11	17	1	1	
Asian	7	2	0	1	
Unknown	21	9	4	4	
<u>Ethnicity</u> Non Hispanic Hispanic Unknown	1,082 180 39	569 80 25	336 53 13	166 24 11	
Age Unknown: 49					
Relationship of Victim to Offender(s)					
Acquaintance					
Stranger 17.4%					
Family Relationship 15.1%				15.1%	
Intimate Relationship				12.9%	

Otherwise Known .....

#### Aggravated Assault 5 Year Trend



\* Adjusted population base: 1,278,799.

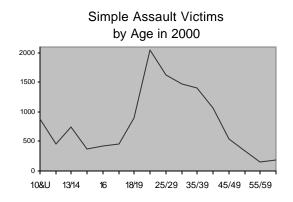
Idaho Crimes Against Persons

9.8%

#### **Simple Assault**

Definition

- An unlawful physical attack by one person upon another where neither the offender displays a weapon, nor the victim suffers obvious severe or aggravated bodily injury involving apparent broken bones, loss of teeth, possible internal injury, severe laceration, or loss of consciousness -



▶ 19.1% simple assault incidents indicated suspect(s) used alcohol and/or drugs during commission of crime.

Arrestee Information					
	Adult		Juv	Juvenile	
Race	Male	Female	Male	Female	
White	4,037	1,249	940	340	
Black	75	13	19	3	
Indian	72	23	30	12	
Asian	17	11	3	3	
Unknown	53	10	6	4	
Ethnicity					
Non Hispanic	3,537	1,156	847	297	
Hispanic	565	106	122	52	
Unknown	152	44	29	13	
Age Unknown:	0				

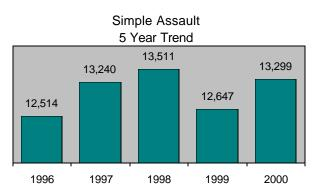
/	<b>`</b>
Simple Assault	13,299
Change from 1999	5.2%
Rate* per 100,000	1040.0
Total Arrests	6,920 )

▶ 61.9% simple assaults occurred at a residence.

Most frequent month of crime occurance was August; least frequent was December.

	Victim	Information	l	
	Adult		Juvenile	
Race	Male	Female	Male	Female
White	3,898	5,429	1,777	1,419
Black	38	44	19	13
Indian	53	81	12	15
Asian	14	27	6	3
Unknown	88	88	50	46
<u>Ethnicity</u>				
Non Hispanic	3,628	4,935	1,596	1,261
Hispanic	264	505	175	153
Unknown	199	229	93	82
Age Unknown: 179				
Relationship of Victim to Offender(s)				
Intimate Relationship				28.5%
Family Relationship				
Acquaintance				
Victim was Offender				

Stranger .....



\* Adjusted population base: 1,278,799.

9.4%

#### Intimidation

- Definition —

- To unlawfully place another person in reasonable fear of bodily harm through the use of threatening words and/or other conduct, but without displaying a weapon or subjecting the victim to actual physical attack -

Intimidation can be made in person, by telephone, or in writing. Stalking incidents and bomb threats are included in this category.



	Ad	lult	Juv	enile
Race	Male	Female	Male	Female
White	186	30	56	17
Black	6	0	1	0
Indian	2	0	1	0
Asian	0	0	0	0
Unknown	1	0	0	0
<u>Ethnicity</u>				
Non Hispanic	176	21	54	16
Hispanic	11	6	3	1
Unknown	8	3	1	0

Intimidation	1,561
Change from 1999	-8.1%
Rate* per 100,000	122.1
Total Arrests	300)

✤ 4.1% intimidation incidents indicated suspect(s) used alcohol and/or drugs during commission of crime.

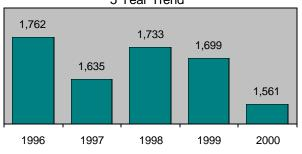
Most frequent month of crime occurance was March; least frequent was November.

▶ 57.2% intimidation incidents occurred at a residence.

Victim Information				
	Adult Juve			venile
Race	Male	Female	Male	Female
White	408	731	95	166
Black	4	1	1	1
Indian	5	2	1	1
Asian	0	2	0	1
Unknown	9	17	1	8
Ethnicity				
Non Hispanic	383	693	91	148
Hispanic	26	28	5	15
Unknown	17	32	2	14
Age Unknown: 107				
Relationship of Victim to Offender(s)				
Acquaintance .	29.7%			
Otherwise Know				
Intimate Relation	nship			15.5%
Family Relation	ship			9.1%

Neighbor .....

#### Intimidation 5 Year Trend



\* Adjusted population base: 1,278,799.

Idaho Crimes Against Persons

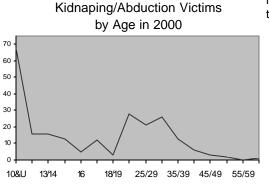
5.7%

#### **Kidnaping/Abduction**

Definition

- The unlawful seizure, transportation, and/or detention of a person against his/her will, or a minor without the consent of his/her custodial parent(s) or legal guardian -

236
19.2%
18.5
66 )



✤ 61% incidents of kidnaping/abduction were from a residence.

Arrestee Information				
	Ad	lult	Juv	enile
Race	Male	Female	Male	Female
White	45	5	11	1
Black	0	1	0	0
Indian	1	0	0	0
Asian	0	1	0	0
Unknown	1	0	0	0
Ethnicity				
Non Hispanic	35	7	8	1
Hispanic	12	0	3	0
Unknown	0	0	0	0
Age Unknown: (	)			

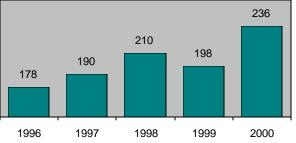
Although the object of a kidnap may be to obtain money or property, kidnaping is a crime against persons. This offense includes not only kidnaping and abduction, but hostage taking as well. This category is intended to capture information on only the persons actually kidnaped or abducted, not those persons or organizations paying ransoms. Therefore, for each offense of kidnaping, the victims are only the persons taken or detained against their will.

▶ 9.3% Kidnaping/Abduction incidents indicated suspect(s) used alcohol and/or drugs during commission of crime.

Most frequent month of crime occurance was April; least frequent was December.

	Victim	Information		
	Adult		Juv	venile
Race	Male	Female	Male	Female
White	26	77	43	75
Black	1	1	1	2
Indian	0	0	0	0
Asian	0	1	1	2
Unknown	0	1	2	0
Ethnicity Non Hispanic Hispanic Unknown Age Unknown:	23 3 1	64 8 4	39 10 2	70 8 1
Relatio	onship of V	Victim to Off	ender(s)	
	•		. ,	
Intimate Relationship				
	Family Relationship			
Stranger				
Unknown				11.2%

#### Kidnaping/Abduction 5 Year Trend



\* Adjusted population base: 1,278,799.

### **Nonforcible Sex Offenses**

Victim Information				
	Adult Juve			venile
Race	Male	Female	Male	Female
White	0	0	2	7
Black	0	0	0	0
Indian	0	0	1	0
Asian	0	0	0	0
Unknown	0	0	0	1
<b>Ethnicity</b>				
Non Hispanic	0	0	3	8
Hispanic	0	0	0	0
Unknown	0	0	0	0
Age Unknown: (	)			
Relatio	nship of '	Victim to Of	fender(s)	
Child				45.5%
Other Family Relationship				27.3%
Sibling				
Stepchild				

#### Incest -

Definition - Nonforcible sexual intercourse with a person who is related to each other within the degrees wherein marriage is prohibited by law -

Incest	11 )
Change from 1999	-38.9%
Rate* per 100,000	.9
Total Arrests	5)

Arrestee Information					
	Ac	lult	Juv	enile	
Race	Male	Female	Male	Female	
White	5	0	0	0	
Black	0	0	0	0	
Indian	0	0	0	0	
Asian	0	0	0	0	
Unknown	0	0	0	0	
Ethnicity					
Non Hispanic	5	0	0	0	
Hispanic	0	0	0	0	
Unknown	0	0	0	0	
Age Unknown: 0	Age Unknown: 0				

\* Adjusted population base: 1,278,799.

Statutory age of consent in Idaho is 18 years of age.

Victim Information				
	Adult Juve			venile
Race	Male	Female	Male	Female
White	0	0	11	158
Black	0	0	0	2
Indian	0	0	0	0
Asian	0	0	0	0
Unknown	0	0	0	2
<u>Ethnicity</u> Non Hispanic Hispanic Unknown Age Unknown: 2	0 0 0	0 0 0	10 1 0	147 12 3
Relatio	nship of <b>\</b>	victim to Off	ender(s)	
Boy/Girlfriend			38.3%	
Acquaintance			30.8%	
Friend			10.9%	
Unknown				7.0%
Otherwise Know	vn			4.5%

\* Adjusted population base: 1,278,799.

Idaho Crimes Against Persons

Definition - Nonforcible sexual intercourse with a person who is under the statutory age of consent -

Statutory Rape	175
Change from 1999	10.1%
Rate* per 100,000	13.7
Total Arrests	45 )

Arrestee Information				
	Ad	lult	Juv	enile
Race	Male	Female	Male	Female
White	38	3	0	0
Black	0	0	0	0
Indian	0	0	0	0
Asian	0	0	0	0
Unknown	0	0	0	0
Ethnicity				
Non Hispanic	32	3	0	0
Hispanic	5	0	0	0
Unknown	1	0	0	0
Age Unknown:	C			

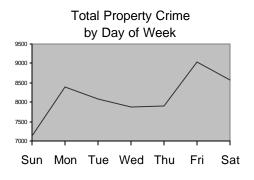
# Crimes Against Property

"Steal, deceive, destroy.... intrusive, unwarranted, unlawful actions that alter trust among civilization; therefore, breaking the secure realm of ones own environment" Anonymous

## **Crimes Against Property in Idaho for 2000**

Data counts represent each offense within a reported crime incident.

/	· · · ·
Crimes Against Property	57,006
Change from 1999	3%
Rate* per 100,000	4457.7
Total Arrests	11,138



Crimes Against Property	by Category
<u>Offenses</u>	<b>Distribution</b>
Robbery	.4
Burglary/B&E	12.1
Larceny/Theft	50.1
Motor Vehicle Theft	3.6
Arson	.6
Destruction of Property	25.6
Counterfeiting/Forgery	3.1
Fraud Offenses	3.2
Embezzlement	.6
Extortion/Blackmail	.02
Bribery	.001
Stolen Property	.8
<b>`</b>	



▶ 69.5% property crimes occurred during the pm hours.

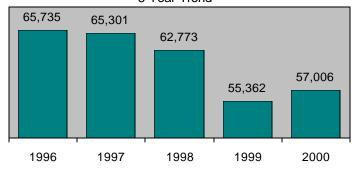
✤ 30.3% recovery rate on total property loss.

▶ 1.8% crimes against property indicated suspect(s) used alcohol and/or drugs during commission of crime.

✤ Most frequent month of crime occurance was August; least frequent was December.



#### Total Crimes Against Property 5 Year Trend

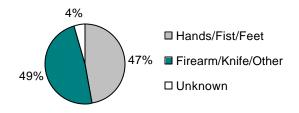


\* Adjusted population base: 1,278,799.

## Robbery

Robbery is a violent confrontation between an offender and a victim; however, it is classified as a crime against property because the primary reason for committing the offense is to take something of value.

Weapons Used to Commit Robbery



Arrestee Information					
	Adult Juvenile				
<u>Race</u>	Male	Female	Male	Female	
White	55	4	13	3	
Black	4	0	0	0	
Indian	2	0	0	0	
Asian	1	0	0	0	
Unknown	1	1	0	0	
Ethnicity					
Non Hispanic	52	4	13	3	
Hispanic	8	0	0	0	
Unknown	3	1	0	0	
Age Unknown:	0				

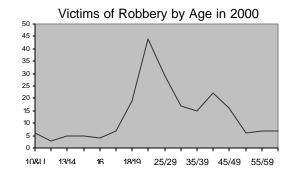
221
-5.6
17.384

Most frequent month of crime occurance was January; least frequent was May.

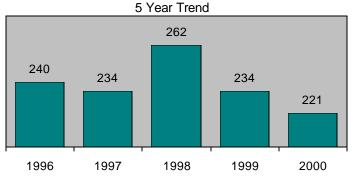
✤ 42.1% of robberies occurred at a place of business.

▶ 9% robbery incidents indicated suspect(s) used alcohol and/or drugs during commission of crime.

Most Frequent Locations o	f Robbery
Location	Percent
Highway/Street	25.8
Residence	20.4
Convenience Store	12.2
Bank	5.9
Resturant	5.9



Robbery



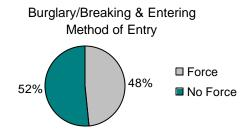
\* Adjusted population base: 1,278,799.

#### **Burglary/Breaking & Entering**

- Definition —

The unlawful entry of a structure to commit a theft or felony -

The offense of burglary/breaking & entering in the UCR program is counted when there is forcible entry, unlawful entry (no force), or attempted forcible entry of a structure. A vehicle is not considered a structure; therefore, theft from a vehicle is not included in this category.



Arrestee Information				
	Ad	dult	Juv	venile
<u>Race</u>	Male	Female	Male	Female
White	475	86	521	72
Black	10	2	5	0
Indian	7	0	9	0
Asian	1	0	3	0
Unknown	5	0	3	1
Ethnicity				
Non Hispanic	449	70	462	65
Hispanic	35	11	65	5
Unknown	14	7	14	3
Age Unknown: 0				

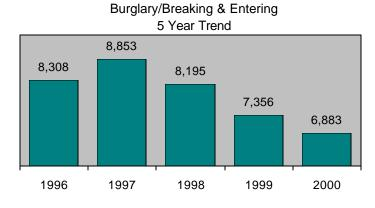
6,883
-6.4%
538.2
1,200

Most Frequent Locations of Burglary		
Location	Percent	
Residence	63.5	
Commercial/Office Building	7.1	
Specialty Store	4.9	
Rental Storage	3.3	
School/College	2.5	

Most frequent month of crime occurance was July; least frequent was November.

✤ 55.9% burglaries occurred during the pm hours.

▶ 1.5% burglary incidents indicated suspect(s) used alcohol and/or drugs during commission of crime.



\* Adjusted population base: 1,278,799.

#### Larceny/Theft Offenses

Definition

- The unlawful taking, carrying, leading, or riding away of property from the possession of another person -

Larceny/Theft Offenses	28,581
Change from 1999	4.9%
Rate* per 100,000	2235.0
Total Arrests	6,512
Rate* per 100,000	2235.0

Larceny/theft offenses include crimes such as shoplifting, purse-snatching, pocket-picking, vehicle burglary, theft of motor vehicle parts and accessories, bicycle theft, etc. This category does not include embezzlement, "con games", forgery, worthless checks, or motor vehicle theft inasmuch as these offenses are separate crimes with their own categories.

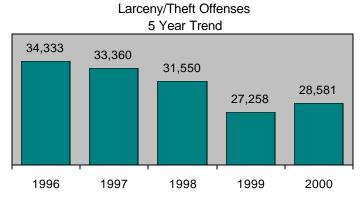
Arrestee Information				
	A	dult	Ju	venile
<u>Race</u>	Male	Female	Male	Female
White	1,967	1,050	2,057	1,107
Black	35	11	21	10
Indian	40	23	24	19
Asian	10	7	4	10
Unknown	22	24	44	27
Ethnicity				
Non Hispanic	1,750	912	1,774	979
Hispanic	266	153	287	140
Unknown	58	50	89	54
	I			
Age Unknown:	2			

Larceny/Theft Offenses By Category			
<u>Classification</u>	# Reported	<b>Distribution</b>	
All Other Larceny/Theft	11,175	39.1	
From Motor Vehicle	7,513	26.3	
Shoplifting	4,327	15.1	
From Buildings	3,771	13.2	
Motor Vehicle Parts/Accessorie	s 1,622	5.7	
From Coin Operated Machines	97	.3	
Purse Snatching	52	.2	
Pocket Picking	24	.1	

✤ Most frequent month of crime occurance was August; least frequent was November.

▶ 1.1% larceny/theft incidents indicated suspect(s) used alcohol and/or drugs during commission of crime.

Most Frequent Locations of Larceny/Theft Offenses		
Location	Percent	
Residence	38.8	
Department Store	8.1	
Parking Lot	6.3	
Grocery Store	6.2	
Convenience Store	6.2	



\* Adjusted population base: 1,278,799.

#### **Motor Vehicle Theft**

- The theft of a motor vehicle -

A motor vehicle is defined for UCR purposes as a self-propelled vehicle that runs on land surface and not on rails, and whose primary purpose is to transport persons. Motorcycles, scooters, snowmobiles, golf carts, etc. are categorized under "other motor vehicles". Recreational vehicles are specifically designed to transport people and also provide them temporary lodging for recreational purposes. Tractors, farm and industrial equipment, and lawn mowers are not considered "motor vehicles", as their main purpose is not to transport persons. Motor vehicle theft includes the offense of "joy riding".

Motor Vehicle Theft	2,033
Change from 1999	5.4%
Rate* per 100,000	159.0
Total Arrests	405
λ	

✤ Most frequent month of crime occurance was July; least frequent was February.

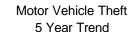
Arrestee Information				
	A	dult	Juv	venile
<u>Race</u>	Male	Female	Male	Female
White	174	32	129	45
Black	8	0	2	0
Indian	6	0	2	2
Asian	0	0	3	0
Unknown	2	0	0	0
<b>Ethnicity</b>				
Non Hispanic	162	31	120	43
Hispanic	24	1	10	3
Unknown	4	0	6	1
Age Unknown: 0				

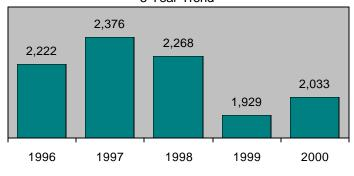
Motor Vehicle Theft by	Category
Type of Vehicle	<b>Distribution</b>
Automobiles	72.2
Other Motor Vehicles	15.3
Recreational Vehicles	2.8
Commercial Trucks	2.6
Buses	.1

✤ Average loss per vehicle amounted to \$5,785.

▶ 2.9% motor vehicle theft incidents indicated suspect(s) used alcohol and/or drugs during commission of crime.

Most Frequent Location of Motor Vehicle Thef	
Location	Percent
Residence	53.7
Highway/Street	13.5
Parking Lot	11.5
Commercial/Office Building	5.2
Specialty Store	4.2

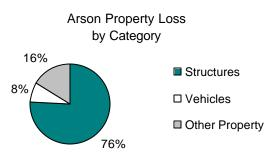




\* Adjusted population base: 1,278,799.

#### Arson

Arson	315
Change from 1999	15%
Rate <sup>*</sup> per 100,000	24.6
Total Arrests	88
	)



Only fires determined through investigation to have been unlawfully and intentionally set are to be classified arson. Fires of suspicious or unknown origin should not be reported.

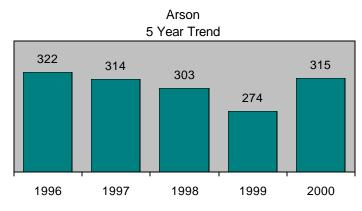
Value of Property	Loss from Arson
Structures	\$ 1,518,325
Vehicles	154,471
Other Property	331,514
Total Loss	\$ 2,004,310

✤ Most frequent month of crime occurance was July; least frequent was December.

✤ 2.5% arson incidents indicated suspect(s) used alcohol and/or drugs during commission of crime.

Most Frequent Locations of Arson		
Location	Percent	
Residence	39.7	
School/College 10.2		
Field/Woods 9		
Highway/Road 9.5		
Commercial/Office Building	4.1	

Arrestee Information				
	Ad	dult	Juv	venile
<u>Race</u>	Male	Female	Male	Female
White	33	6	47	2
Black	0	0	0	0
Indian	0	0	0	0
Asian	0	0	0	0
Unknown	0	0	0	0
Ethnicity				
Non Hispanic	33	6	44	1
Hispanic	0	0	1	1
Unknown	0	0	2	0
Age Unknown: 0				



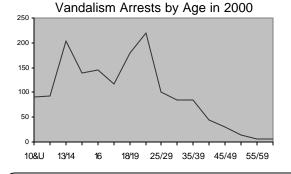
\* Adjusted population base: 1,278,799.

#### **Destruction/Damage/Vandalism of Property**

- Definition\_

- To willfully or maliciously destroy, damage, deface, or otherwise injure real or personal property without the consent of the owner or the person having custody or control of it -

/	
Destruction of Property	14,574
Change from 1999	1%
Rate* per 100,000	1139.6
Total Arrests	1,556



Arrestee Information				
	A	dult	Ju	venile
<u>Race</u>	Male	Female	Male	Female
White	618	117	655	106
Black	6	2	4	2
Indian	7	0	7	1
Asian	3	2	3	1
Unknown	10	3	8	0
Ethnicity				
Non Hispanic	545	98	540	100
Hispanic	69	20	103	7
Unknown	30	6	34	3
Age Unknown:	1			

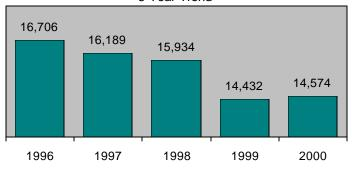
Most Frequent Locations of Destruction of Property		
erty		
Percent		
50.7		
11.7		
8.0		
5.3		
4.7		

▶ 2.9% destruction of property incidents indicated suspect(s) used alcohol and/or drugs during commission of crime.

▶ Most frequent month of crime occurance was June; least frequent was December.

Value of Property Loss from Destruction of Property/Vandalism		
Structure Loss Total:	\$ 1,375,049	
Residential	681,276	
Business	386,561	
Public/Community	139,713	
Other	167,499	
Change from 1999	down 1%	
<u>Vehicle Property Loss:</u>	\$2,843,780	
Change from 1999	up .9%	
<u>Other Property Loss:</u>	\$2,599,366	
Change from 1999	down 7.3%	
Total Poperty Loss:	\$6,818,195	
Change from 1999	down 2.7%	

#### Destruction of Property/Vandalism of Property 5 Year Trend



\* Adjusted population base: 1,278,799.

#### **Counterfeiting/Forgery**

Definition

- The altering, copying, or imitation of something, without authority or right, with the intent to deceive or defraud by passing the copy or thing altered or imitated as that which is original or genuine; or the selling, buying, or possession of an altered, copied, or imitated thing with the intent to deceive or defraud -

Data collection objective of this offense is to identify what type of item was counterfeited or forged. Nonnegotiable items, such as checks, money orders, traveler's checks, which are not endorsed are reported with a zero value, as these documents require further action to become negotiable.

Most Frequent Loc of Counterfeiting/F		
Location Grocery Store	Percent 22.0	
Bank 12.6		
Residence 8.9		
Convenience Store	8.6	
Department Store	7.2	

Type of Criminal Activity				
Activity	<b>Distribution</b>			
Using/Consuming	43.7			
Buying/Receiving	36.8			
Possession/Concealing	9.0			
Cultivating/Manufacturing	4.2			
Distributing/Selling	3.8			
Operating/Promoting	1.4			
Transporting/Importing	1.0			

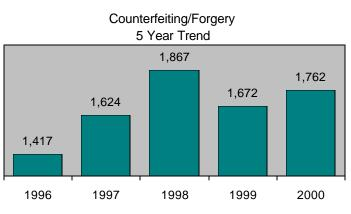
Counterfeiting/Forgery	1,762
Change from 1999	5.4%
Rate* per 100,000	137.8
Total Arrests	497
<b>\</b>	

➡ \$31,637 - reported value of counterfeit money seized.

▶ .9% counterfeiting/forgery incidents indicated suspect(s) used alcohol and/or drugs during commission of crime.

Most frequent month of crime occurance was January; least frequent was February.

Arrestee Information					
	Adult Juvenile				
Race	Male	Female	Male	Female	
White	261	160	31	22	
Black	4	1	0	0	
Indian	4	2	0	0	
Asian	1	2	0	0	
Unknown	2	3	1	3	
Ethnicity					
Non Hispanic	236	142	128	19	
Hispanic	20	16	2	3	
Unknown	16	10	2	3	
Age Unknown: 0					



\* Adjusted population base: 1,278,799.

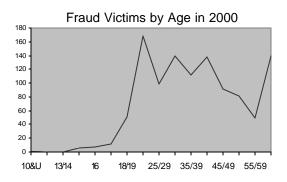
#### **Fraud Offenses**

Definition —

- The intentional perversion of the truth for the purpose of inducing another person or other entity in reliance upon it to part with something of value or surrender a legal right -

f	<b>`</b>
Fraud Offenses	1,836
Change from 1999	27.7
Rate* per 100,000	143.6
Total Arrests	334

Included as fraud are offenses such as "con games", impersonation, unlawful use of credit cards, welfare deceit, and the use of electronic devices to intentionally deceive another or obtain personal gain.



✤ Most frequent month of crime occurance was September; least frequent was March.

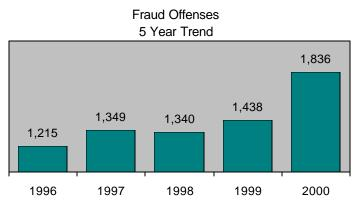
✤ 61.2% of fraud incidents occurred at a place of business.

Fraud Offenses By Category					
Classification # Reported Distribution					
False Pretense 655 35.7					
Impersonation 590 32.1					
Credit Card 542 29.5					
Wire 41 2.2					
Welfare	8	.4			

▶ 1.8% fraud incidents were classified as a computer crime.

▶ 1.9% fraud incidents indicated suspect(s) used alcohol and/or drugs during commission of crime.

Arrestee Information				
	Adult Juvenile			
<u>Race</u>	Male	Female	Male	Female
White	175	89	38	17
Black	4	1	0	1
Indian	2	1	0	0
Asian	0	2	1	0
Unknown	2	0	1	0
<u>Ethnicity</u>				
Non Hispanic	161	90	35	15
Hispanic	17	3	4	3
Unknown	5	0	1	0
Age Unknown: 0				



\* Adjusted population base: 1,278,799.

#### Embezzlement

Definition - The unlawful misappropriation by an offender to his/her own use or purpose of money, property, or some other thing of value entrusted in his/her care, custody, or control -

~	
Embezzlement	317
Change from 1999	9.3%
Rate* per 100,000	24.7
Total Arrests	157
	)

Most frequent month of crime occurance was January; least frequent was February.

Adult Juvenile				
Race –	Male	Female	Male	Female
White	63	59	16	12
Black	3	1	0	0
Indian	0	1	0	0
Asian	0	1	0	0
Unknown	1	0	0	0
Ethnicity				
Non Hispanic	64	60	15	11
Hispanic	2	1	1	1
Unknown	1	1	0	0

\* Adjusted population base: 1,278,799.

#### Extortion/Blackmail

Definition - Unlawfully obtain money, property, or any other thing of value, either tangible or intangible, through the use or threat of force, misuse of authority, threat of criminal prosecution, threat of destruction of reputation or social

standing	or through	other	coercive	means
stanung,	or unough	ouner	00010100	means

Extortion/Blackmail	13
Change from 1999	-31.6%
Rate* per 100,000	1.0
Total Arrests	2 )

▶ 61% extortion/blackmail incidents were reported as an attempt.

Definition - The offering, giving, receiving, or soliciting of anything of value to sway the judgement or action of a person in a

1

.1

1

-66.7%

Arrestee Information				
	Adult			
Race	Male	Female	Male	Female
White	2	0	0	0
Black	0	0	0	0
Indian	0	0	0	0
Asian	0	0	0	0
Unknown	0	0	0	0
Ethnicity				
Non Hispanic	2	0	0	0
Hispanic	0	0	0	0
Unknown	0	0	0	0
Age Unknown: 0				

\* Adjusted population base: 1,278,799.

	Ac	dult	Juv	venile
Race	Male	Female	Male	Female
White	0	1	0	0
Black	0	0	0	0
Indian	0	0	0	0
Asian	0	0	0	0
Unknown	0	0	0	0
Ethnicity				
Non Hispanic	0	1	0	0
Hispanic	0	0	0	0
Unknown	0	0	0	0

\* Adjusted population base: 1,278,799.

#### Idaho Crimes Against Property

position of trust or influence -

Change from 1999

Rate\* per 100,000

**Total Arrests** 

Bribery

## **Stolen Property Offenses**

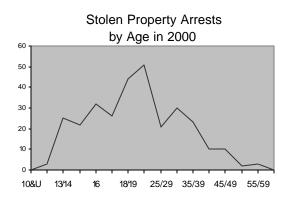
Definition -

- Receiving, buying, selling, possessing, concealing, or transporting any property with the knowledge that it has been unlawfully taken, as by burglary, embezzlement, fraud, larceny, robbery, etc. -

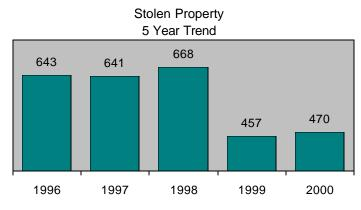
Stolen Property	470
Change from 1999	2.8%
Rate* per 100,000	36.8
Total Arrests	302

▶ 10.4% stolen property incidents indicated suspect(s) used alcohol and/or drugs during commission of crime.

Arrestee Information						
	Ad	Adult Juvenile				
<u>Race</u>	Male	Female	Male	Female		
White	141	37	89	12		
Black	3	0	1	1		
Indian	5	3	2	0		
Asian	0	0	1	0		
Unknown	4	1	2	0		
Ethnicity						
Non Hispanic	121	35	81	12		
Hispanic	26	3	12	1		
Unknown	6	3	2	0		
Age Unknown:						



Type of Criminal Activity					
<u>Activity</u>	<b>Distribution</b>				
Possessing/Concealing	89.7				
Buying/Receiving	3.3				
Transporting/Importing	2.7				
Using/Consuming	1.9				
Selling/Distributing	1.6				
Operating/Promoting	.8				



\* Adjusted population base: 1,278,799.

# Crimes Against Society

*"If one would discern the centers of dominance in any society, one need only look to its definitions of "virtue" and "vice" or "legal" and "criminal," for in the strength to set standards resides the strength to maintain control." Freda Adler* 

#### Idaho Crimes Against Society in 2000

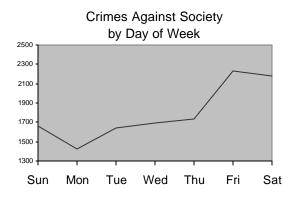
Data counts represent each offense within a reported crime incident.

Crimes Against Society	12,570
Change from 1999	10%
Rate* per 100,000	983.0
Total Arrests	8,529

"Crimes Against Society" represent society's prohibition against engaging in certain types of activity.

For reporting purposes under the UCR/NIBRS rules and guidelines, all victims of crimes against society are classified as "society" victims. Individual data on persons directly and/or indirectly affected by a crime against society, such as pornography, is not collected.

Type of Criminal Ac	ctivity
Activity	Distribution
Possessing/Concealing	80.2
Using/Consuming	11.7
Selling/Distributing	4.1
Cultivating/Manufacturing	2.0
Transporting/Importing	.9
Buying/Receiving	.5
Operating/Promoting	.5
Exploiting Children	.1

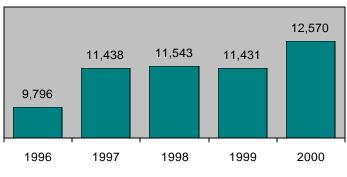


Crimes Against Society by C	ategory
<u>Offenses</u>	Distribution
Drug/Narcotic Violation	46.7
Drug Equipment Violation	43.4
Gambling Offenses	.01
Pornography/Obscene Material	.2
Prostitution Offenses	.06
Weapon Law Violations	9.5

Most frequent month of crime occurance was March; least frequent was December.

▶ 45.7% society crime incidents indicated suspect(s) used alcohol and/or drugs during commission of crime.

#### Total Crimes Against Society 5 Year Trend



\* Adjusted population base: 1,278,799.

Idaho Crimes Against Society

## **Drug/Narcotic Violations**

Definition

- The unlawful cultivation, manufacture, distribution, sale, purchase, use, possession, transportation, or importation of any controlled drug or narcotic substance -

/	
Drug/Narcotic Violations	5,876
Change from 1999	6%
Rate* per 100,000	459.5
Total Arrests	5,349
<b>\</b>	

✤ Most frequent month of crime occurance was March; least frequent was December.

▶ 37.8% of adult drug/narcotic arrests were between the ages of 18-24 years of age.

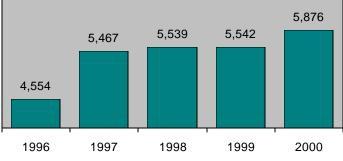
School/college environment ranks 3rd among locations of drug violations incidents.

Type of Criminal Activity					
<u>Activity</u>	<b>Distribution</b>				
Possessing/Concealing	74.7				
Using/Consuming	13.2				
Selling/Distributing	7.7				
Cultivating/Manufacturing	2.2				
Transporting/Importing	1.2				
Buying/Receiving	.9				
Operating/Promoting	.1				

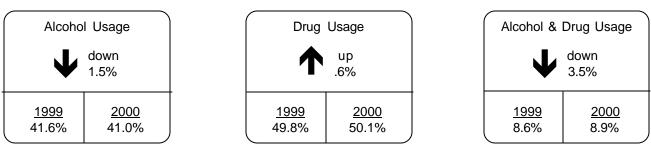
Drug/Narcotic Arrests by Age in 2000

Arrestee Information						
	Adult Juvenile					
Race	Male	Female	Male	Female		
White	3,434	986	592	199		
Black	33	3	4	0		
Indian	29	9	6	2		
Asian	5	2	4	0		
Unknown	26	7	8	0		
Ethnicity						
Non Hispanic	3,061	913	536	187		
Hispanic	337	51	58	12		
Unknown	129	43	20	2		
Age Unknown: 0						

## Drug/Narcotics Violations 5 Year Trend



\* Adjusted population base: 1,278,799.

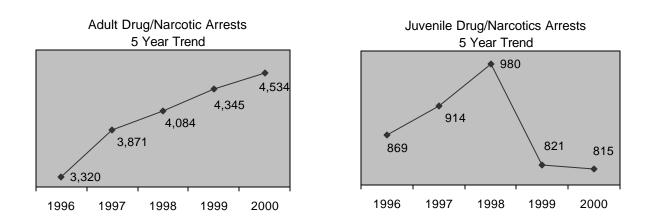


▶ 11.2% of the total Group "A" offenses indicated drug and/or alcohol usage during the commission of a crime.

Reported incidents in which the Offender(s) were suspected of using	
Drugs and/or Alcohol in the commission of the crime	

	Suspected of	Suspected of	Suspected of using	Total Incidents of	Suspected
Group "A" Offenses	using Alcohol	using Drugs	Drugs and Alcohol	Suspected Usage	Usage %
Murder	3	0	0	3	18.8%
Forcible Rape	71	11	5		23.2%
Robbery	18	2	0	20	9.0%
Aggravated Assault	401	42	17	460	21.2%
Burglary/B & E	69	28	4	101	1.5%
Larceny/Theft Offenses	231	80	10	321	1.1%
Motor Vehicle Theft	35	15	8	58	2.9%
Arson	5	3	0	8	2.5%
Simple Assault	1977	111	66	2154	19.1%
Intimidation	46	9	3	58	4.1%
Bribery	0	0	0	0	0.0%
Counterfeitina/Foraerv	3	11	1	15	0.9%
Destruction of Property	361	42	14	417	2.9%
Drug/Narcotic	216	2250	341	2807	47.8%
Drua Eauipment	262	2068	355	2685	49.2%
Embezzlement	0	0	0	0	0.0%
Extortion/Blackmail	0	0	0	0	0.0%
Fraud Offenses	23	12	0	35	1.9%
Gambling Offenses	0	0	0	0	0.0%
Kidnaping/Abduction	12	5	1	18	9.3%
Pornography	0	0	0	0	0.0%
Prostitution	1	0	0	1	14.3%
Forcible Sodomy	6	0	0	6	20.7%
Sexual Assault w/Obj.	2	0	1	3	14.3%
Forcible Fondling	22	7	2	31	3.6%
Incest	2	1	0	3	27.3%
Statutory Rape	12	4	2	18	10.9%
Stolen Property	17	27	5	49	10.4%
Weapon Law	150	83	19	252	21.1%

#### Distribution of Drugs and/or Alcohol Usage by Type



▶ 90% of drug/narcotic offenses were cleared, of which 5,298 by an arrest.

- ▶ 260 incidents of prescription drugs being stolen.
- ▶ 77.4% drug/narcotic arrestees were males.

 $\blacktriangleright$  2.7% of those arrested for a drug/narcotic offense were armed with a weapon when apprehended.

Type of Drug	1999 Measurements	2000 Measurements	
"Crack"	12.4 grams	90.5 grams	
Cocaine	7.2 lbs. & 3.5 dosage units (du)	11.2 lbs. & 16 dosage units (du)	
Hashish	5.8 lbs.	49.2 grams & 1 dosage unit	
Heroin	230 grams. 20 milliliters & 98 du	112.3 grams & 35 dosage units	
Marijuana	1141.6 lbs. & 2,248 plants	1159.3 lbs. & 1.664 plants	
LSD	0.6 lbs. & 415 dosage unit	30 grams	
Amphetamines &			
Methamphetamines	152.3 lbs. & 1,137 dosage units	92 lbs., 573.2 milliliters, & 493 du	
Morphine	38 dosage units	1 gram & 75 dosage units	
Opium	0	32.9 grams & 1 dosage unit	
РСР	3.5 grams	20 milliliters	
Barbituates	1 gram & 23 dosage units	154 dosage units	
Other Hallucinogens	6.1 lbs. 10 DU & 15 plants	3.3 lbs. & 200 dosage units	
Other Narcotics	14.7 lbs. & 581 dosage units	198.5 grams & 874 dosage units	
Other Stimulants	31.6 grams & 7.402 dosage units	124.2 grams. 913 milliliters. & 429 du	
Other Depressants	122 dosage units	1.8 lbs., 11 milliliters, & 20 du	
Other Drugs	4 lbs. & 646 dosage units	176.7 grams. 1087 milliliters. & 636 du	
Unknown Drug Type	3 lbs., 1,240 milliliters & 2,162 DU	3.1 lbs., 10.7 gallons, & 3,622 du	

#### **Drugs Seized in Idaho**

Idaho Crimes Against Society

## **Drug Equipment Violations**

Definition

- The unlawful manufacture, sale, purchase, possession, or transportation of equipment or devices utilized in preparing and/or using drugs or narcotics -

Drug Equipment Violations	5,460
Change from 1999	13.5%
Rate* per 100,000	427.0
Total Arrests	2,523

This offense includes the operation of "meth labs." Seized materials used to produce any illegal controlled substance would be classified under drug equipment violation.

Type of Criminal Activity				
Activity	<b>Distribution</b>			
Possessing/Concealing	86.4			
Using/Consuming	9.9			
Cultivating/Manufacturing	2.0			
Selling/Distributing	.7			
Transporting/Importing	.7			
Buying/Receiving	.1			
Operating/Promoting	.1			

Arrestee Information					
Adult Juvenile					
<u>Race</u>	Male	Female	Male	Female	
White	1,570	412	356	101	
Black	15	3	1	0	
Indian	18	5	5	2	
Asian	5	0	3	0	
Unknown	19	3	3	2	
Ethnicity					
Non Hispanic	1,485	396	327	96	
Hispanic	91	17	31	6	
Unknown	51	10	10	3	
Age Unknown: 0					

1999

2000

✤ Most frequent month of crime occurance was April; least frequent was December.			alue of nt Seized
	1996	\$	127,359
➡ 49.2% drug equipment	1997		89,039
insidents indicated support(s)	1998	1	181 200

* A division hope 1 27	0 700
* Adjusted population base: 1,27	0,199.

## **Gambling Offenses**

Definition

- Unlawfully bet or wager money or something else of value; assist, promote, or operate a game of chance for money or some other stakes; possess or transmit wagering information; manufacture, sell, purchase, possess, or transport gambling equipment, devices, or goods; or tamper with the outcome of a sporting event or contest to gain a gambling advantage -

Gambling Offenses	1)
Change from 1999	-50%
Rate* per 100,000	.1
Total Arrests	0)

Gambling Offenses by Cat	egory
Classification	<b>Reported</b>
Betting/Wagering	1
Operating/Promoting/Assisting	0
Gambling Equipment	0
Sports Tampering	0

\* Adjusted population base: 1,278,799.

\$

127,359 89,039 1,181,200

184,680

209,829

### Pornography/Obscene Material

Definition

- The violation of laws or ordinances prohibiting the manufacturing, publishing, sale, purchase, or possession of sexually explicit material, i.e., literature, photographs, etc. -

Pornography/Obscene Material	31
Change from 1999	82.4%
Rate* per 100,000	2.4
Total Arrests	7

▶ 9.7% pornography/obscene material incidents were classified as computer crime.

Type of Criminal Activity			
<u>Activity</u>	<b>Distribution</b>		
Possessing/Concealing	36.8		
Exploiting Children 26.3			
Selling/Distributing	18.4		
Operating/Promoting 7.9			
Cultivating/Manufacturing	5.3		
Transporting/Importing	2.6		
Using/Consuming	2.6		

Arrestee Information					
	AdultJuvenile				
Race	Male	Female	Male	Female	
White	3	2	2	0	
Black	0	0	0	0	
Indian	0	0	0	0	
Asian	0	0	0	0	
Unknown	0	0	0	0	
<u>Ethnicity</u>					
Non Hispanic	2	2	1	0	
Hispanic	0	0	1	0	
Unknown	1	0	0	0	
Age Unknown:	0			,	

\* Adjusted population base: 1,278,799.

#### **Prostitution Offenses**

- To unlawfully engage in or promote sexual activities for profit -

These offenses are categorized under two types of criminal activity. Prostitution, which is to unlawfully engage in sexual relations for profit. Assisting/promoting prostitution, which is defined as to solicit customers or transport persons for prostitution purposes; to own, manage, or operate a dwelling or other establishment for the purpose of providing a place where prostitution is performed; or to otherwise assist or promote prostitution.

	Adult Juvenile						
Race	Male	Female	Male	Female			
White	4	0	0	0			
Black	0	0	0	0			
Indian	0	0	0	0			
Asian	1	0	0	0			
Unknown	0	0	0	0			
Ethnicity							
Non Hispanic	3	0	0	0			
Hispanic	2	0	0	0			
Unknown	0	0	0	0			

-	<u> </u>
Prostitution Offenses	7
Change from 1999	-46.2
Rate* per 100,000	.5
Total Arrests	6 )

<b>Classification</b>	Incidents
Prostitution	2
Assisting/Promote	5

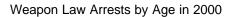
▶ 14.3% prostitution incidents indicated suspect(s) used alcohol and/or drugs during commission of crime.

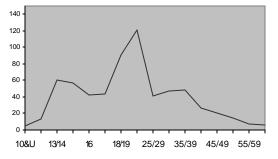
\* Adjusted population base: 1,278,799.

#### **Weapon Law Violations**

Definition — Definition — Definition — Definition — The violation of laws or ordinances prohibiting the manufacturing, sale, purchase, transportation, possession, concealment, or use of firearms, cutting instruments, explosives, incendiary devices, or other deadly weapons -

<i>r</i>	
Weapon Law Violations	1,195
Change from 1999	14.4%
Rate* per 100,000	93.4
Total Arrests	644 )





✤ Most frequent month of crime occurance was July; least frequent was June.

Type of Weapons Reported in Weapons Law Violations						
<u>Weapon</u>	Percent					
Firearm	49.8					
Knife	32.1					
Explosive	6.2					
Other	5.7					
Blunt Object	3.4					
Fire/Incendiary Device	1.3					

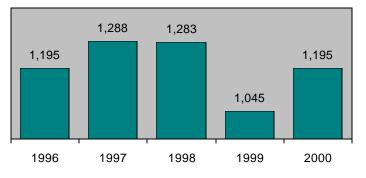
▶ 11.6% of weapons reported in weapon law offenses were automatic weapons.

▶ 21.1% weapon law violating incidents indicated suspect(s) used alcohol and/or drugs during commission of crime.

Type of Criminal A	ctivity
Activity	<b>Distribution</b>
Possessing/Concealing	81.5
Using/Consuming	13.1
Operating/Promoting	4.0
Transporting/Importing	.8
Cultivating/Manufacturing	.5 )

Arrestee Information							
Adult Juvenile							
<u>Race</u>	Male	Female	Male	Female			
White	382	22	207	10			
Black	8	0	1	0			
Indian	6	0	0	2			
Asian	2	0	1	0			
Unknown	2	0	1	0			
Ethnicity							
Non Hispanic	340	21	169	9			
Hispanic	53	1	33	3			
Unknown	7	0	8	0			
Age Unknown:	0			J			

#### Weapon Law Violations 5 Year Trend



\* Adjusted population base: 1,278,799.

Idaho Crimes Against Society

## Statewide Arrest Profile

"The generality of men are naturally apt to be swayed by fear rather than reverence, and to refrain from evil because of the punishment that it brings than because of its own foulness"...Aristotle

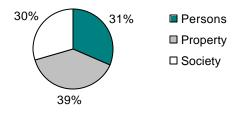
#### Idaho Arrests in 2000

The term "arrest" is defined as a physical arrest, citation or served summons. This data represents the number of persons arrested, not on charges lodged; therefore, each reporting jurisdiction submits one set of arrest data for each person per single apprehension. One set of arrest data will clear single or multiple offenses in the same incident and/or multiple incidents. Arrests on warrants issued by another jurisdiction are reported by the originating agency, not the arresting agency.

All persons arrested for the commission of a Group "A" or Group "B" crime are included in this count. Group "B" crime, which is only reported on the arrest level, encompasses offenses which are not under the Group "A" category. Excluded from this count are any traffic related arrests, with the exception of DUI, Hit and Run (of a person), and Vehicular Manslaughter.

Total Arrests	74,974
Change from 1999	3.1%
Rate* per 100,000	5862.8
<u> </u>	

Group "A" Arrests for 2000

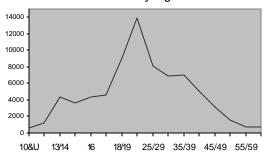


✤ 2.5% increase in violent crime arrests.

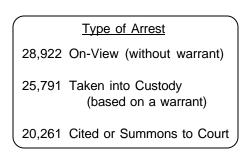
▶ 1.7% persons arrested were in possession of a weapon when apprehended.

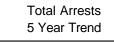
▶ 6.2% decrease in DUI arrests.

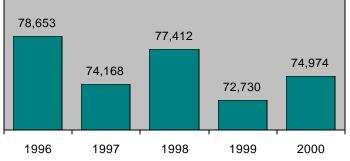
✤ 40% weapons in possession by arrestees were firearms; 14.9% of those firearms were automatic. Total Arrests by Age in 2000



✤ 30.6% total arrestees were between 18 and 24 years of age.







\* Adjusted population base: 1,278,799.

Idaho Arrest Profile

#### **Reported in** % Adult % Juvenile Reported in Percent Rate\* per Group "A" Arrests 2000 Arrests 00.000 pop. Arrests 1999 Change 80.0% 20.0% -25.0% Murder 15 1.17 20 Negligent Manslaughter 2 100.0% 0.0% 0.16 2 0.0% 107 Forcible Rape 100 78.0% 22.0% 7.82 -6.5% 84 81.0% 19.0% -7.7% Robbery 6.57 91 Aggravated Assault 1,190 78.2% 21.8% 93.06 1.137 4.7% Burglary/Breaking & Entering 51.2% 1.200 48.8% 93.84 1.193 0.6% Larceny/Theft Offenses 6,512 49.0% 51.0% 509.23 6,241 4.3% Motor Vehicle Theft 405 54.8% 45.2% 31.67 428 -5.4% Arson 88 44.3% 55.7% 6.88 78 12.8% Simple Assault 6.920 80.3% 19.7% 541.13 6.639 4.2% Intimidation 300 75.0% 25.0% 23.46 315 -4.8% -75.0% Bribery 100.0% 0.0% 0.08 4 1 Counterfeiting/Forgery 497 88.5% 11.5% 38.86 424 17.2% Destruction of Property 1.556 49.4% 50.6% 121.68 1.802 -13.7% Drug/Narcotic Violations 84.8% 15.2% 418.28 5.166 3.5% 5,349 Drug Equipment Violations 2,523 81.3% 18.7% 197.29 2,259 11.7% Embezzlement 157 82.2% 17.8% 12.28 150 4.7% Extortion/Blackmail 100.0% 0.0% 0.16 -33.3% 2 3 Fraud Offenses 334 17.4% 26.12 301 11.0% 82.6% Gambling Offenses 0 0.0% 0.0% 0.00 0 0.0% Kidnaping/Abduction 81.8% 18.2% 5.16 55 20.0% 66 Pornography/Obscene Material 7 71.4% 28.6% 0.55 6 16.7% 7 Prostitution Offenses 6 100.0% 0.0% 0.47 -14.3% Forcible Sodomy 12 83.3% 16.7% 0.94 14 -14.3% Sexual Assault with Object 4 75.0% 25.0% 0.31 6 -33.3% 60.3% 22.83 -0.7% Forcible Fondling 292 39.7% 294 Incest 5 100.0% 0.0% 0.39 5 0.0% 52 Statutory Rape 45 100.0% 0.0% 3.52 -13.5% Stolen Property Offenses 302 64.2% 35.8% 23.62 312 -3.2% 11.2% Weapon Law Violations 65.5% 34.5% 644 50.36 579 Total Group "A" Arrests 28,618 70.0% 30.0% 2237.88 3.4% 27.690 Group "B" Arrests 390 1.3% 30.50 432 -9.7% Bad Checks 98.7% Curfew/Loitering/Vagrancy 1,047 1.3% 98.7% 81.87 1,126 -7.0% **Disorderly Conduct** 2.067 73.1% 26.9% 161.64 2.002 3.2% DUI 97.2% 2.8% 795.12 10,836 -6.2% 10.168 Drunkenness 413 93.2% 6.8% 32.30 229 80.3% Nonviolent Family Offenses 412 94.2% 5.8% 32.22 483 -14.7% 37.4% 475.06 -4.6% Liquor Law Violations 6.075 62.6% 6.368 Peeping Tom 100.0% 0.0% 30.0% 13 1.02 10 Runawav 2.490 0.0% 100.0% 194.71 2.558 -2.7% Trespass of Real Property 895 74.7% 25.3% 69.99 948 -5.6% All Other Offenses 22,386 85.3% 14.7% 1750.55 20,048 11.7% Total Group "B" Arrests 46.356 22.0% 45.040 78.0% 3624.96 2.9% Total Arrests 74,974 74.9% 25.1% 5862.84 72.730 3.1%

**Total Idaho Arrests in 2000** 

\* Adjusted population base: 1,278,799.

Idaho Arrest Profile

## Weapons in Possession of Arrestees in 2000

The following depicts weapon(s) in the possession of the arrestee at the time of arrest.

				Other		
Arrested For:	Handgun	Rifle	Shotgun	Firearm	Knife	Club
Murder	2	0	1	0	0	0
Negligent Manslaughter	0	0	0	0	0	0
Forcible Rape	0	0	0	1	0	0
Robberv	2	0	1	1	4	0
Addravated Assault	38	19	10	16	113	49
Burglary/Breaking & Entering	0	2	1	1	7	0
Larcenv/Theft Offenses	4	0	1	1	43	3
Motor Vehicle Theft	0	1	0	1	4	0
Arson	0	0	0	0	1	1
Simple Assault	9	1	6	6	37	16
Intimidation	2	1	0	0	4	0
Bribery	0	0	0	0	0	0
Counterfeiting/Forgery	0	0	0	0	1	0
Destruction of Property	0	1	0	6	11	5
Drug/Narcotic Violations	61	6	4	6	61	7
Drug Equipment Violations	10	1	2	1	27	3
Embezzlement	0	0	0	0	0	0
Extortion/Blackmail	0	0	0	0	0	0
Fraud Offenses	0	0	0	1	1	0
Gambling Offenses	0	0	0	0	0	0
Kidnaping/Abduction	3	0	0	0	3	1
Pornography/Obscene Material	0	0	0	0	0	0
Prostitution Offenses	0	0	0	0	0	0
Forcible Sodomy	0	1	0	0	0	0
Sexual Assault with Object	0	0	0	0	0	0
Forcible Fondling	0	1	0	0	0	0
Stolen Property Offenses	4	0	2	1	5	1
Weapon Law Violations	114	20	12	25	166	29
Bad Checks	0	0	0	0	0	0
Curfew/Loitering/Vagrancy	0	0	0	0	2	0
Disorderly Conduct	4	1	1	3	8	2
DUI	39	8	8	1	39	1
Drunkenness	1	0	0	0	5	0
Nonviolent Family Offenses	0	0	0	0	0	0
Liquor Law Violations	1	1	1	2	22	3
Peeping Tom	0	0	0	0	0	0
Runaway	0	0	0	0	1	0
Trespass of Real Property	0	1	0	1	4	1
All Other Offenses	8	8	3	2	58	7
Total	302	73	53	76	627	129

#### **Jurisdictional Residency of Arrestees**

This information identifies if arrestee resides within the locality where the crime was committed.

Crimes Against:	Resident Non-Resident		Unknown
Persons	7.314	1.561	76
Property	7.653	3.265	220
Society	5.744	2.679	106
Group "B" Arrests	32,652	13,256	448
Total	53,363	20,761	850
Percentage of Total Arrests	71.2%	27.7%	1.1%

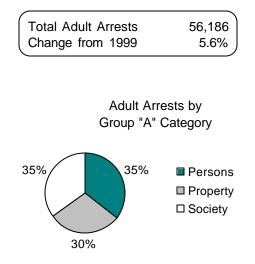
## Arrests By Race & Ethnicity in 2000

			American					
o."		<u> </u>	Indian/				Non	
Offense	White		Alaskan Native				Hispanic	
Murder	14	1	0	0	0	3	12	0
Negligent Manslaughter	2	0	0	0	0	0	2	0
Forcible Rape	90	4	5	0	1	19	77	4
Robbery	75	4	2	1	2	8	72	4
Aggravated Assault	1,131	19	20	9	11	178	976	36
Burglary/Breaking & Entering	1.154	17	16	4	9	116	1.046	38
Larceny/Theft Offenses	6,181	77	106	31	117	846	5,415	251
Motor Vehicle Theft	380	10	10	0	5	38	356	11
Arson	88	0	0	0	0	2		2
Simple Assault	6.566	110	137	34	73	845	5,837	238
Intimidation	288	7	3	0	2	21	267	12
Briberv	1	0	0	0	0	0	1	0
Counterfeiting/Forgery	474	5	6	3	9	41	425	31
Destruction of Property	1.497	14	15	9	21	200	1.283	73
Drug/Narcotic Violations	5,211	40	46	11	41	458	4,697	194
Drug Equipment Violations	2.439	19	30	8	27	145	2.304	74
Embezzlement	150	4	1	1	1	5	150	
Extortion/Blackmail	2	0	0	0	0	0	2	0
Fraud Offenses	319	6	3	3	3	27	301	6
Gambling Offenses	0	0	0	0	0	0	0	
Kidnaping/Abduction	62	1	1	1	1	15	51	0
Pornography/Obscene Material	7	0	0	0	0	1	5	1
Prostitution Offenses	5	0	0	1	0	2	4	0
Forcible Sodomy	10	1	0	0	1	0	12	0
Sexual Assault with Object	4	0	0	0	0	0	4	0
Forcible Fondlina	280	5	2	1	4	37	245	10
Incest	5	0	0	0	0	0	5	0
Statutory Rape	45	0	0	0	0	6	38	1
Stolen Property Offenses	279	5	10	1	7	42	249	11
Weapon Law Violations	621	9	8	3	3	90	539	
Bad Checks	368	3	4	1	14	32		
Curfew/Loitering/Vagrancy	1,022	6	8	5	6	187	834	
Disorderly Conduct	1.906	35	82	16	28	273		
DUI	9.687	50	237	18		1.375	8.466	
Drunkenness	319	4	88	0	2	41	367	
Nonviolent Family Offenses	391	4	13	0	4	51	353	
Liquor Law Violations	5,731	42	169	15	118	761	5,042	
Peepina Tom	13	0	0	0	0	1	12	
Runaway	2.428	23	14	16		254	2.189	
Trespass of Real Property	827	<u></u> 17	34	2	15	76		
All Other Offenses	21,388	305	371	 78		2.046	19.558	
Total	<b>71,460</b>	847	1,441	272	<u>954</u>	8,242	64,113	

#### Adult Arrests in Idaho for 2000

#### Adult Arrests by Gender

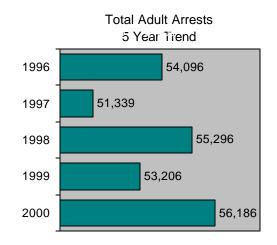
Offense	Male	Female
Murder	8	4
Negligent Manslaughter	2	0
Forcible Rape	76	
Robberv	63	5
Aggravated Assault	800	131
Burglary/Breaking & Entering	498	88
Larceny/Theft Offenses	2,076	
Motor Vehicle Theft	190	32
Arson	33	6
Simple Assault	4,254	1,306
Intimidation	195	30
Bribery	0	1
Counterfeitina/Foraerv	272	168
Destruction of Property	645	124
Drug/Narcotic Violations	3,527	1.007
Drug Equipment Violations	1.627	423
Embezzlement	67	62
Extortion/Blackmail	2	0
Fraud Offenses	183	93
Gambling Offenses	0	0
Kidnaping/Abduction	47	7
Pornography/Obscene Material	3	2
Prostitution Offenses	5	1
Forcible Sodomy	10	0
Sexual Assault with Object	3	0
Forcible Fondling	166	10
Incest	5	0
Statutory Rape	42	3
Stolen Property Offenses	153	41
Weapon Law Violations	400	22
Bad Checks	198	187
Curfew/Loitering/Vagrancy	9	5
Disorderly Conduct	1.198	313
DUI	8,130	1,752
Drunkenness	319	66
Nonviolent Family Offenses	259	129
Liquor Law Violations	3.014	786
Peeping Tom	12	1
Runaway	0	0
Trespass of Real Property	563	106
All Other Offenses	15,168	,
Total	44,222	11,964



✤ 78.4% of violent crime arrests were adults.

- ▶ 6.1% decrease in adult DUI arrests.
- ▶ 84.8% drug/narcotic arrests were adults.

✤ 40.8% of adult arrests were between 18 and 24 years of age.



	10/10	00/04	0.5/0.0		-							
Offenses	18/19	20/24	25/29	30/34	35/39	40/44	45/49	50/54	55/59	60+	Unk.	Total
Murder	1	1	0	3			0	2	1	1	0	12
Negligent Manslaughter	0	1	0	0		0		0		1	0	2
Forcible Rape	13	21	16	6		6	2	4		1	0	78
Robbery	16	16	9	5	13	5	1	2	1	0	0	68
Aggravated Assault	106	212	150	121	138	97	53	23	12	19	0	931
Burglary/B & E	185	148	82	61	45	34	16	9	3	3	0	586
Larceny/Theft Offenses	822	751	381	312	313	235	154	85	63	71	2	3,189
Motor Vehicle Theft	65	56	29	32	13	14	7	4	1	1	0	222
Arson	8	12	4	7	1	3	2	1	1	0	0	39
Simple Assault	405	1.172	957	820	923	626	326	157	97	77	0	5.560
Intimidation	24	29	26	35	37	36	22	7	4	5	0	225
Bribery	0	0	0	0	0	1	0	0	0	0	0	1
Counterfeiting/Forgery	76	119	102	62	39	18	12	7	3	0	2	440
Destruction of Property	179	219	100	85	84	44	30	15	6	6	1	769
Drug/Narcotic Offenses	780	1.243	647	609	575	374	194	74	26	12	0	4.534
Drug Equipment Offenses	449	586	310	247	244	131	68	9	5	1	0	2.050
Embezzlement	31	36	16	22	8	9	1	2	2	2	0	129
Extortion/Blackmail	0	1	0	0	0	0	0	1	0	0	0	2
Fraud Offenses	56	70	41	39	27	22	12	4	2	3	0	276
Gambling Offenses	0	0	0	0	0	0	0	0	0	0	0	0
Kidnaping/Abduction	9	11	12	9	7	3	2	0	0	1	0	54
Pornography	1	0	0	1	2	0	1	0	0	0	0	5
Prostitution Offenses	0	0	0	1	2	2	0	1	0	0	0	6
Forcible Sodomy	0	4	1	0	1	0	2	2	0	0	0	10
Sexual Assault w/Obiect	1	0	0	0	1	0	0	0	0	1	0	3
Forcible Fondling	18	31	25	21	24	18	16	2	7	14	0	176
Incest	0	0	0	1	1	1	2	0	0	0	0	5
Statutory Rape	12	17	7	3	2	0	0	0	0	0	4	45
Stolen Property Offenses	44	51	21	30	23	10	10	2	3	0	0	194
Weapon Law Violations	91	121	41	47	48	27	20	14	7	6	0	422
Bad Checks	43	84	65	59	54	45	17	9	3	6	0	385
Curfew/Loitering/Vagrancy	3	4	1	1	0	1	0			0	1	14
Disorderly Conduct	241	416	228	163	179	125	67	43	24	24	1	1,511
DUI	672	1.918	1.407	1.258	1.403			526	284	276	0	9.882
Drunkenness	22	44	20	52	77	68		30	6	12	0	385
Nonviolent Family Offenses	21	81	70	76		47		14		3		388
Liquor Law Violations	1.998	1,059	182	151	131	119				23		3,800
Peeping Tom	0	4	2	2	2	2		1		0		13
Trespass of Real Property	83		82	75					18			669
All Other Offenses	2,586	5,193	3,022	2,442	2,418			394		184	0	19,106
Total	9,061									782		56,186

## Idaho Adult Arrests by Age in 2000

#### Idaho Juvenile Arrests in 2000

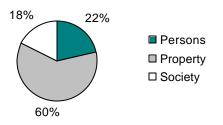
#### Juvenile Arrests by Gender

Offense	Male	Female
Murder	2	1
Negligent Manslaughter	0	0
Forcible Rape	22	0
Robbery	13	3
Aggravated Assault	218	41
Burglary/Breaking & Entering	541	73
Larcenv/Theft Offenses	2,150	1,173
Motor Vehicle Theft	136	47
Arson	47	2
Simple Assault	998	362
Intimidation	58	17
Bribery	0	0
Counterfeiting/Forgerv	32	25
Destruction of Property	677	110
Drug/Narcotic Violations	614	201
Drug Equipment Violations	368	105
Embezzlement	16	12
Extortion/Blackmail	0	0
Fraud Offenses	40	18
Gambling Offenses	0	0
Kidnaping/Abduction	11	1
Pornography/Obscene Material	2	0
Prostitution Offenses	0	0
Forcible Sodomy	1	1
Sexual Assault with Object	1	0
Forcible Fondling	113	3
Incest	0	0
Statutory Rape	0	0
Stolen Property Offenses	95	13
Weapon Law Violations	210	12
Bad Checks	1	4
Curfew/Loitering/Vagrancy	681	352
Disorderly Conduct	415	141
DUI	235	51
Drunkenness	18	10
Nonviolent Family Offenses	12	12
Liquor Law Violations	1,510	765
Peeping Tom	0	0
Runaway	1,030	1,460
Trespass of Real Property	197	29
All Other Offenses	2,198	
Total	12,662	6,126

r	
Total Juvenile Arrests	18,788
Change from 1999	18,788 -3.8%

Under the UCR guidelines, a juvenile is counted as "arrested" when the circumstances are such that if the juvenile were an adult, an arrest would have been reported. Any situation involving a juvenile, in lieu of an actual arrest, is summoned, cited, or notified to appear before a juvenile court or similar authority for a violation of the law is reported as an arrest.

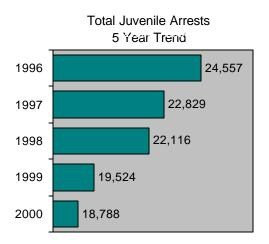




▶ 6% decrease in juvenile violent crime.

✤ 23.4% of juvenile arrests were between 13 and 14 years of age.

➡ 31.1% of juveniles arrested were handled within department and not referred to other authorities, such as juvenile court.



## Idaho Juvenile Arrests by Age in 2000

			-				
Offenses	10 & Under	11-12	13-14	15	16	17	Total
Murder	0	0	0	1	1	1	3
Negligent Manslaughter	0	0	0	0	0	0	0
Forcible Rape	1	1	5	2	3	10	22
Robbery	0	0	3	3	4	6	16
Aggravated Assault	18	20	64	34	50	73	259
Burglary/B & E	32	50	167	107	126	132	614
Larceny/Theft Offenses	234	399	972	624	564	530	3,323
Motor Vehicle Theft	4	8	44	45	40	42	183
Arson	5	11	18	6	6	3	49
Simple Assault	98	190	412	228	220	212	1.360
Intimidation	10	8	30	14	8	5	75
Bribery	0	0	0	0	0	0	0
Counterfeitina/Foraerv	0	4	9	9	14	21	57
Destruction of Property	90	92	204	139	146	116	787
Drug/Narcotic Violations	2	15	132	144	221	301	815
Drug Equipment Violations	1	2	68	82	148	172	473
Embezzlement	0	0	1	1	7	19	28
Extortion/Blackmail	0	0	0	0	0	0	0
Fraud Offenses	0	5	8	7	18	20	58
Gambling Offenses	0	0	0	0	0	0	0
Kidnaping/Abduction	0	1	6	1	1	3	12
Pornography	0	0	0	0	2	0	2
Prostitution Offenses	0	0	0	0	0	0	0
Forcible Sodomy	1	0	0	0	0	1	2
Sexual Assault w/Object	0	0	0	1	0	0	1
Forcible Fondling	5	24	39	19	14	15	116
Incest	0	0	0	0	0	0	0
Statutory Rape	0	0	0	0	0	0	0
Stolen Property Offenses	0	3	25	22	32	26	108
Weapon Law Violations	5	13	61	57	42	44	222
Bad Checks	0	0	0	1	1	3	5
Curfew/Loitering/Vagrancy	8	23	240	218	290	254	1.033
Disorderly Conduct	12	55	193	103	98		556
DUI	0	0	7	34	86		286
Drunkenness	0	0	5	12	6	5	28
Nonviolent Family Offenses	0	1	3		5	9	24
Liquor Law Violations	2	17	242	430	719		2,275
Peepina Tom	0	0	0	0	0	0	0
Runaways	19	101	672	639	616		2,490
Trespass of Real Property	12	23	77	34	35		226
All Other Offenses	40	132	681	643	839		3.280
Total	599	1,198	4,388		4,362		18,788

## Idaho Adult/Juvenile Arrests 5 Year Trend

	1996		1997		1998		1999		2000	
Offense	Adult	Juvenile								
Murder	32	1	22	3	35	6	20	0	12	3
Negligent Manslaughter	5	1	1	1	0	0	2	0	2	0
Forcible Rape	78	12	69	16	89	21	81	26	78	22
Robbery	76	46	63	40	68	58	71	20	68	16
Aggravated Assault	822	326	800	311	991	320	864	273	931	259
Burglary/Breaking & Entering	639	866	542	768	618	737	571	622	586	614
Larceny/Theft Offenses	3,794	5,430	3,609	4,539	3,575	4,021	3,012	3,229	3,189	3,323
Motor Vehicle Theft	246	362	264	393	246	249	181	247	222	183
Arson	30	102	30	88	23	81	7	71	39	49
Simple Assault	4,906	1,434	5,204	1,465	5,558	1,533	5,221	1,418	5,560	1,360
Intimidation	194	98	211	69	239	63	215	100	225	75
Bribery	0	0	1	0	5	0	3	1	1	0
Counterfeiting/Forgery	341	120	339	90	432	93	360	64	440	57
Destruction of Property	656	1,117	688	1,134	779	1,053	778	1,024	769	787
Drug/Narcotic Violations	3,320	869	3,871	914	4,084	980	4,345	821	4,534	815
Drug Equipment Violations	1,500	541	1,650	500	1,686	446	1,751	508	2,050	473
Embezzlement	120	19	148	14	170	17	135	15	129	28
Extortion/Blackmail	8	0	5	3	3	1	1	2	2	0
Fraud Offenses	207	36	253	43	270	57	256	45	276	58
Gambling Offenses	4	2	3	0	0	0	0	0	0	0
Kidnaping/Abduction	57	3	50	6	56	8	48	7	54	12
Pornography	5	1	7	1	15	2	4	2	5	2
Prostitution Offenses	6	1	1	0	1	0	5	2	6	0
Forcible Sodomy	8	9	7	12	4	13	8	6	10	2
Sexual Assault w/Object	8	1	4	5	7	0	5	1	3	1
Forcible Fondling	172	92	147	108	176	108	186	108	176	116
Incest	3	2	7	2	4	1	3	2	5	0
Statutory Rape	53	0	49	0	60	0	52	0	45	0
Stolen Property Offenses	220	208	262	179	264	145	210	102	194	108
Weapon Law Violations	465	240	461	241	459	225	380	199	422	222
Bad Checks	523	20	536	10	466	5	416	16	385	5
Curfew/Loitering/Vagrancy	21	1,926	5	1,377	9	1,229	13	1,113	14	1,033
Disorderly Conduct	1,614	597	1,414	511	1,543	526	1,456	546	1,511	556
DUI	10,894	303	9,959	255	10,560	321	10,519	317	9,882	286
Drunkenness	303	4	160	3	140	16	211	18	385	28
Nonviolent Family Offenses	401	35	417	18	446	26	461	22	388	24
Liquor Law Violations	3,383	2,036	3,443	1,911	4,516	2,329	4,026	2,342	3,800	2,275
Peeping Tom	8	2	4	6	9	4	8	2	13	0
Runaway	0	2,903	0	3,063	0	2,868	0	2,558	0	2,490
Trespass of Real Property	920	288	818	261	928	270	763	185	669	226
All Other Offenses	18,054	4,504	15,815	4,469	16,762	4,284	16,558	3,490	19,106	3,280
Total	54,096	24,557	51,339	22,829	55,296	22,116	53,206	19,524	56,186	18,788
Total Arrests		78,653	l	74,168		77,412		72,730		74,974

# Hate Crime In Idaho

"Morally, we all recognize hate as an evil, and we have long struggled as a society to understand hate as a sickness, but legally we must increasingly confront hate as a vicious breaking of the law" ... Attorney General Dick Thornbury

### Hate Crime in Idaho for 2000

- Definition \_

- A criminal offense committed against a person or property which is motivated in whole or in part, by the offender's bias against a race/national origin, religion, sexual-orientation, mental/physical disability or ethnicity -

/	<b>`</b>
Hate Crime Incidents	45
Change from 1999	36.4%
Rate* per 100,000	3.5
Total Arrests	15 )

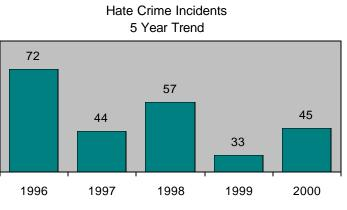
Idaho was one of the first twelve states to pass legislation regarding malicious harassment. Idaho Code 18-7901, 18-7902, 18-7903 and 67-2915 depict policy on hate crime, its collection and reporting. Uniform Crime Reporting gathers hate crime information as an additional element and/or characteristic of the offenses reported.

Hate crime incidents are identified on the subjective motivation of the offender(s). Law enforcement investigations soley determine the sufficient objective facts to lead a reasonable and prudent conclusion that the offender's actions were motivated by bias against a racial, religious, ethnic/national origin, mental/physical disability, or sexual-orientation group. Information derived from the following statements can establish supportive facts to correctly identify hate bias motivation.

- \* bias-related drawings, markings, symbols, or graffiti were left at the crime scene
- \* bias-related oral comments, written statements, or gestures made by the offender which indicate his/her bias
- \* the incident coincided with a holiday relating to, or a date of particular significance to, a race, religion, disability, ethnicity, or sexual-orientation
- \* the offender and the victim were of different race, religion, ethnicity, or sexual-orientation
- \* certain objects, items, or things which indicate bias were used in the commission of the crime
- \* the victim is a member and/or engaged in activities promoting a racial, religious, disability, ethnic, or sexual orientation group
- \* several incidents occurred in the same locality, at or about the same time, and the victims were all of the same race, religion, disability, ethnicity, or sexual-orientation

Accurate data collection for hate crime depends heavily on proper training of law enforcement to recognize such incidents and the cooperation and desire of law enforcement communities to report these offenses without the influence of special interest groups, media, and politics. Training material for recognizing and reporting hate crime have been distributed to all law enforcement departments. Training is given each year in conjunction with the UCR/NIBRS training sessions throughout the State. Additional training is offered by the Federal Bureau of Investigation.

✤ 50% of hate crime victims of crimes againsts persons knew the offender(s).

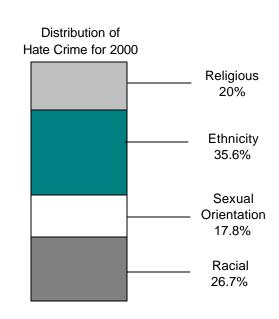


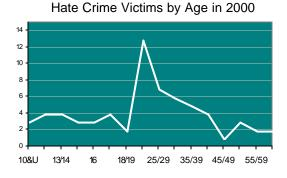
▶ 17.8% hate crime incidents were comitted by multiple offenders.

\* Adjusted population base: 1,278,799.

Nature	Type Motivation	Reported
Racial	Anti Black	. 4
	Anti Multi Racial	3
	Anti White	4
	Anti American Indian/Alaskan	1
	Anti Asian	0
Ethnicity	Anti Hispanic	16
	Anti Other Ethnicity	0
Sexual Orientation	Anti Male Homosexual	4
	Anti Female Homosexual	2
	Anti Homosexual	1
	Anti Heterosexual	1
	Anti Bisexual	0
Religion	Anti Jewish	1
	Anti Protestant	2
	Anti Other Religion	3
	Anti Catholic	0
	Anti Islamic	0
	Anti Multi Religion	3
	Anti Atheist/Agnostic	0
Disability	Anti Physically Disabled	0
	Anti Mentally Disabled	0
Total		45

Idaho Hate Crime by Motivation in 2000





Reported Offens of Hate Crime Incid	
<u>Offense</u>	Reported
Destruction of Property	14
Simple Assault	18
Intimidation	5
Aggravated Assault	9
Larceny/Theft Offenses	1
Burglary	2

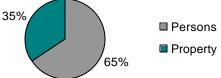
Hate Crime by Type of Vic	
Individual	50
Business	3
Government	2
Religious	4
$\subseteq$	

➡ 48% of hate crime "individual" victims were female.

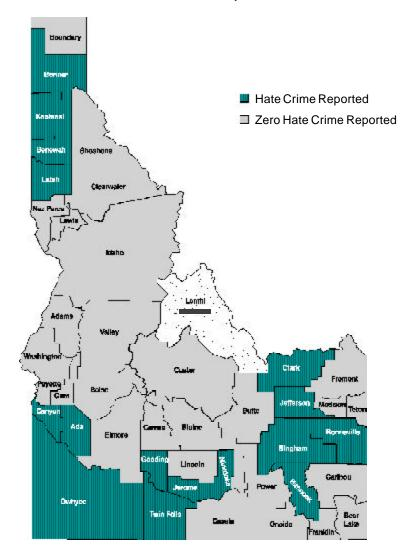
➡ 36% of hate crime victims sustained an injury.

➡ 34.4%% of hate crime incidents indicated the suspect(s) used a weapon to commit the crime (excluding personal weapon).

Hate Crime by Category



Idaho Hate Crime by Counties



	0
Caldwell PD	1
Canyon Co SO	2
Chubbuck PD	2
Clark Co SO	1
Coeur d' Alene PD	3
Homedale PD	2
Idaho Falls PD	4
Jefferson Co SO	1
Jerome PD	1
Kootenai Co SO	1
Latah Co SO	1
Moscow PD	2
Nampa PD	2
Parma PD	1
Pocatello PD	2
Post Falls PD	1
Rigby PD	1
Rupert PD	2
Sandpoint PD	1
Spirit Lake PD	1
St Maries PD	1
Twin Falls PD	1
Wendell PD	4

**Reporting Agencies** 

Incidents

1

1

5

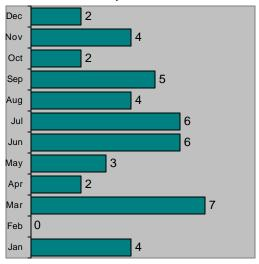
Agency

Boise PD

Aberdeen PD

Bannock Co SO


#### Hate Crime by Month in 2000



Hate Crime Location	ons
Location	Reported
Residence	11
Highway/Street	8
School/College	7
Parking Lot/Garage	6
Church	3
Bar/Night Club	3
Field/Woods	2
Commercial/Office Building	2
Lake/Waterway	2
Drugstore/Medical Bldg	1
、 、	

# Idaho Law Enforcement Officers Assaulted

"It is critical to recognize that the constitution does not require officers to assume greater risks than those inherent in the job" ... Supreme Court



#### Idaho Law Enforcement Officers Assaulted in 2000

Officers Assaulted	212
Officers Assaulted Change from 1999	-8.6%
Cleared Incidents	93.9%
<b>\</b>	

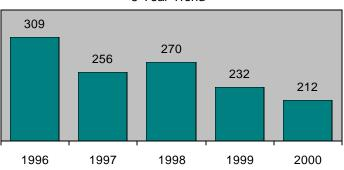
The killing or assault of law enforcement officers is an increasingly serious problem faced by law enforcement administrators nationwide and should be of the gravest concern to the public at large. Today the ambitious young person who considers a career in law enforcement must also consider the risk of being killed or assaulted by a member of the society they are sworn to protect.

Assaults on law enforcement officers are collected under the UCR program on sworn officers only. Reportable assaults, which include aggravated assault, simple assault, and intimidation offenses, should result from a serious injury, use of a weapon, or action involving more than mere verbal abuse or minor resistance to an arrest.

Assaults by Juris	diction
County Officers	23.1%
City Officers	76.4%
State Officers	.5%

➡ During the year 2000, no Idaho law enforcement officers were killed in the Line of Duty.

▶ 2.8% of total aggravated assault offenses were against law enforcement officers.



#### Total Officers Assaulted in Idaho 5 Year Trend

	5 Yea	r Tre	nd			
1996	233				75	1
1997	177		78		]1	
- 1998	187		78		5	
- 1999	185		41	6		
- 2000	162		49 1			

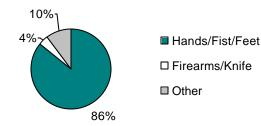
Law Enforcement Officers Assaulted in Idaho

Idaho Law Officers Killed in the Line of Duty by Reporting Year

<u>1935</u> 

Total

Weapons Used to Assault
Idaho Law Enforcement Officers



Assaults on Officers by Time of Day				
	Distribution			
12 am - 4 am	24.5%			
4 am - 8 am	6.6%			
8 am - 12 pm	7.1%			
12 pm - 4 pm	9.0%			
4 pm - 8 pm	23.6%			
8 pm - 12 am	29.2%			

National Facts on Officers Assaulted in 1999

source: 1999 Law Enforcement Officers Killed and Assaulted, U.S. Department of Justice Federal Bureau of Investigation

▶ 42 law enforcement officers killed in the Line of Duty.

▶ 29.6% officers assaulted were injured.

#### Idaho Officers Assaulted

#### Law Enforcement Officers Assaulted by Agency-County in Idaho for 2000

Γ			
Ada Co SO	13	Boundary Co SO	0
Boise PD	26	Bonners Ferry PD	3
Garden City PD	0	Boundary County Total	3
Meridian PD	1		
Ada County Total	40	Butte County Total	0
Adams County Total	0	Camas County Total	0
Bannock Co SO	1	Canyon Co SO	13
Chubbuck PD	0	Caldwell PD	0
Pocatello PD	24	Nampa PD	21
Bannock County Total	25	Parma PD	0
		Wilder PD	0
Bear Lake Co SO	0	Canyon County Total	34
Montpelier PD	0		
Bear Lake County Total	0	Caribou Co SO	0
		Soda Springs PD	1
Benewah Co SO	0	Caribou County Total	1
St. Maries PD	0		
Benewah County Total	0	Cassia County Total	0
Bingham Co SO	4	Clark County Total	0
Aberdeen PD	0		
Blackfoot PD	10	Clearwater Co SO	0
Shellev PD	0	Orofino PD	0
Bingham County Total	14	Clearwater County Total	0
Blaine Co SO	0	Custer County Total	0
Ketchum PD	0		
Sun Valley PD	0	Elmore Co SO	0
Hailev PD	0	Glenns Ferry PD	0
Bellevue Marshal	0	Mountain Home PD	4
Blaine County Total	0	Elmore County Total	4
Idaho City PD	0	Franklin Co SO	0
Boise Co SO	0	Preston PD	0
Boise County Total	0	Franklin County Total	0
Bonner Co SO	4	Fremont Co SO	0
Priest River PD	0	St. Anthony PD	0
Ponderay PD	0	Fremont County Total	0
Sandpoint PD	0		
Bonner County Total	4	Gem Co SO	0
		Emmett PD	0
Bonneville Co SO	0	Gem County Total	0
Idaho Falls PD	3		
Bonneville County Total	3		

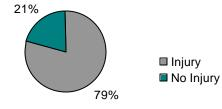
Idaho Officers Assaulted

#### Law Enforcement Officers Assaulted by Agency-County in Idaho for 2000

Gooding Co SO	2	Nez Perce Co SO	0
Gooding PD	0	Lewiston PD	14
Hagerman PD	0	Nez Perce County Total	14
Wendell PD	0		
Gooding County Total	2	Oneida County Total	1
Idaho Co SO	0	Owvhee Co SO	0
Cottonwood PD	0	Homedale PD	0
Grangeville PD	0	Owvhee County Total	0
Idaho County Total	0	,	
-		Pavette Co SO	0
Jefferson Co SO	0	Fruitland PD	1
Rigby PD	0	New Plymouth PD	0
Jefferson County Total	0	Pavette PD	1
		Pavette County Total	2
Jerome Co SO	1		
Jerome PD	5	Power Co SO	0
Jerome County Total	6	American Falls PD	0
		Power County Total	0
Kootenai Co SO	7		
Coeur d' Alene PD	16	Shoshone Co SO	0
Post Falls PD	4	Kelloga PD	0
Spirit Lake PD	0	Osburn PD	0
Kootenai County Total	27	Pinehurst PD	0
·····		Smelterville PD	0
Latah Co SO	2	Wallace PD	0
Moscow PD	0	Shoshone County Total	0
Latah County Total	2		
		Teton County Total	0
Lemhi County Total	NO REPORT		
		Twin Falls Co SO	0
Lewis Co SO	0	Buhl PD	2
Kamiah Marshal	0	Filer PD	0
Lewis County Total	0	Twin Falls PD	24
		Twin Falls County Total	26
Lincoln County Total	0	· · · · · · · · · · · · · · · · · · ·	
		Vallev Co SO	1
Madison Co SO	0	Cascade PD	0
Rexburg PD	0	McCall PD	0
Madison County Total	0	Valley County Total	1
Minidoka Co SO	0	Washington Co SO	0
Rupert PD	0	Weiser PD	0
Hevburn PD	2	Washington County Total	0
Minidoka County Total	2		
		Idaho State Police	1
		State Total	212

Type of Law Enforcement Officer Activity	Number of Officers Assaulted
Responding to "disturbance" calls (family quarrels, man with gun, etc.)	67
Attempting other arrests	51
All other activity	26
Traffic pursuits and stops	22
Handling, transporting, custody of prisoners	18
Investigating suspicious persons or circumstances	16
Mentally deranged	6
Burglaries in progress or pursuing burglary suspects	3
Civil disorder (riot, mass disobedience)	3
Ambush - no warning	0
Robberies in progress or pursuing robbery suspects	0

Type of Injury of Assaulted Idaho Law Enforcement Officers



Assaults by Type of Assignm	nent
Two Man Vehicle One Man Vehicle:	8
Alone	32
Assisted	143
Special Assignment:	
Alone	3
Assisted	14
Other:	
Alone	8
Assisted	4



Idaho Officers Assaulted

# Agency/County Information

"The purpose of reporting UCR data is to depict the nature and volume of crime in a particular community.....known to law enforcement and not the findings of the court, coroner, jury, or decision of a prosectuor". NIBRS Handbook

#### Idaho UCR Participation by Reporting Jurisdictions in 2000

		Population Covered
County	Population*	by Reporting Jurisdictions
Ada	300,904	300.904
Adams	3.476	3.476
Bannock	75,565	75,565
Bear Lake	6,411	6,411
Benewah	9.171	9.171
Bingham	41,735	41.735
Blaine	18,991	18.991
Boise	6.670	6.670
Bonner	36.835	36.835
Bonneville	82,522	82,522
Boundarv	9.871	9.871
Butte	2,899	2,899
Camas	991	991
Canvon	131.441	131.441
Caribou	7,304	7,304
Cassia	21,416	21,416
Clark	1.022	1.022
Clearwater	8.930	8.930
Custer	4,342	4,342
Elmore	29.130	29.130
Franklin	11.329	11.329
Fremont	11.819	11,819
Gem	15.181	15,181
Gooding	14,155	14,155
Idaho	15.511	15,511
Jefferson	19.155	19.155
Jerome	18,342	18,342
Kootenai	108,685	103,869
Latah	34.935	34.935
Lemhi	7,806	0
Lewis	3,747	3,747
Lincoln	4.044	2.646
Madison	27.467	27.467
Minidoka	20.174	20,174
Nez Perce	37,410	36,276
Oneida	4.125	4.125
Owvhee	10,644	10,644
Pavette	20.578	20.578
-		
Power	7.538	7.538
Shoshone	13,771	13,771
Teton	5.999	5,999
Twin Falls	64.284	64.284
Valley	7.651	7,651
Washington	9.977	9,977
Statewide	1,293,953	1,278,799

In an effort to depict the nature and volume of crime in a particular community and avoid data being reported more than once, jurisdictional reporting guidelines are established for law enforcement agencies participating in the Uniform Crime Reporting program.

✤ City law enforcement agencies report offenses that occur within their city limits.

➤ County and state law enforcement agencies report offenses that occur outside the city limits.

➤ When two or more law enforcement agencies respond and/or are involved in an investigation of the same offense, or share respective jurisdictions under agreement, the "primary" or "lead" investigative agency will report the incident.

➡ Agencies report only those arrests made for offenses committed within their own jurisdictions.

➡ Recovery of property is reported only by the agency that first reported it missing and/or stolen, regardless of who or what agency recovered it.

▶ If an agency refers an investigation to another law enforcement agency, the original reporting of the incident is transferred to the receiving agency, unless otherwise specified by an agreement between the agencies.

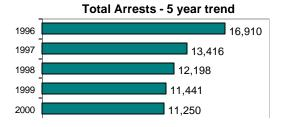
▶ Federal agencies report offenses within their investigative jurisdictions if they are not being reported by a local/state law enforcement agency.

\*Population figures are based on the April 2000 census, released March 2001 by the Bureau of the Census.

Boise Polic	e De	partment		Popul Cou	ation: inty:	185,787 Ada
			Offe	enses	Arr	ests
		Group "A" Offenses	# Reported	# Cleared	Adult	Juvenile
		Murder	1	0	0	0
Offense Overview		Negligent Manslaughter	1	1	1	0
<ul> <li>Offense total</li> </ul>	16,635	Forcible Rape	68	17	5	1
% change from 1999	8.0	Robberv	62	22	19	5
• # of cleared offenses	5,411	Aggravated Assault	522	261	166	66
Percent cleared	32.5	Burglary	1,279	97	69	61
		Larceny	5.952	1.300	763	770
<ul> <li>Group "A" Crime Rate</li> </ul>		Motor Vehicle Theft	390	61	39	28
per 100,000 population	8953.8	Arson	66	10	2	12
		Simple Assault	1.925	1.093	849	189
<ul> <li>Summary based reporting</li> </ul>		Intimidation	350	96	43	37
crime rate per 100,000		Bribery	0	0	0	0
population is calculated		Counterfeiting/Forgerv	519	104	106	10
for other state crime		Vandalism	2,332	192	102	80
comparisons only.	4489.0	Drug/Narcotics	1.054	942	727	151
		Drug Equipment	771	717	355	61
		Embezzlement	95	49	45	11
		Extortion/Blackmail	1	0	0	0
Arrest Overview		Fraud	659	112	89	13
<ul> <li>Arrest total</li> </ul>	11,250	Gambling	0	0	0	0
% change from 1999	-1.7	Kidnaping	64	25	11	1
<ul> <li>Adult arrest total</li> </ul>	8,073	Pornography	5	2	1	0
<ul> <li>Juvenile arrest total</li> </ul>	3,177	Prostitution	1	1	1	0
		Forcible Sodomy	3	2	2	0
<ul> <li>Arrest Rate per</li> </ul>		Sexual Assault w/Object	7	2	1	0
100,000 population	6055.3	Forcible Fondling	155	45	20	10
• •		Incest	0	0	0	0
		Statutory Rape	22	8	3	0
		Stolen Property	76	42	27	7
		Weapon Law Violation	255	210	120	42
		Total Group "A"	16,635	5,411	3,566	1,555







	Ai	rrests
Group "B" Arrests	Adult	Juvenile
Bad Checks	32	1
Curfew/Vagrancy	0	230
Disorderly Conduct	284	55
DUI	1,189	31
Drunkenness	8	0
Family Offense-nonviolent	25	1
Liquor Law Violation	220	106
Peeping Tom	0	0
Runawavs	0	694
Trespass	122	27
All Other Offenses	2,627	477
Total Group "B"	4.507	1.622

### **Garden City Police Department**

1,769

35.1

784

44.3

16651.0

6024.1

1,444

54.1

1,259

13591.9

185

• Offense Overview

• % change from 1999

• # of cleared offenses

• Group "A" Crime Rate per 100,000 population

 Summary based reporting crime rate per 100,000 population is calculated for other state crime comparisons only.

Percent cleared

Arrest OverviewArrest total

• % change from 1999

· Juvenile arrest total

• Adult arrest total

 Arrest Rate per 100,000 population

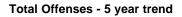
a set manuelle	Offe	enses	Arr	ests
Group "A" Offenses	# Reported	# Cleared	Adult	Juvenile
Murder	0	0	0	0
Negligent Manslaughter	0	0	0	0
Forcible Rape	4	2	0	0
Robbery	2	1	1	0
Aggravated Assault	32	16	13	2
Burglary	106	18	12	5
Larceny	444	64	37	30
Motor Vehicle Theft	44	14	13	0
Arson	8	0	0	0
Simple Assault	256	163	145	5
Intimidation	27	9	7	1
Bribery	0	0	0	0
Counterfeiting/Forgerv	42	10	9	1
Vandalism	211	30	26	8
Drug/Narcotics	181	155	127	5
Drug Equipment	250	211	109	4
Embezzlement	6	2	3	0
Extortion/Blackmail	0	0	0	0
Fraud	70	43	34	0
Gambling	0	0	0	0
Kidnaping	4	4	0	0
Pornography	0	0	0	0
Prostitution	0	0	0	0
Forcible Sodomy	1	1	0	0
Sexual Assault w/Object	0	0	0	0
Forcible Fondling	33	14	1	6
Incest	0	0	0	0
Statutory Rape	3	3	1	0
Stolen Property	14	9	3	2
Weapon Law Violation	31	15	6	0
Total Group "A"	1,769	784	547	69

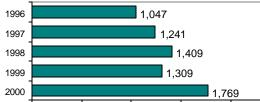
Population:

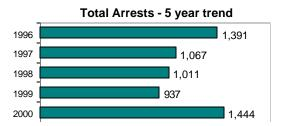
County:

10,624

Ada





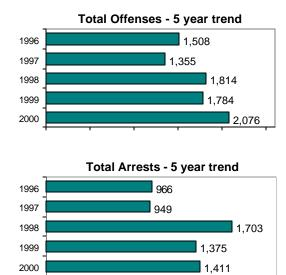


	Ai	rrests
Group "B" Arrests	Adult	Juvenile
Bad Checks	6	0
Curfew/Vagrancy	0	3
Disorderly Conduct	20	0
DUI	211	4
Drunkenness	7	0
Family Offense-nonviolent	3	0
Liquor Law Violation	63	24
Peeping Tom	1	0
Runaways	0	38
Trespass	9	2
All Other Offenses	392	45
Total Group "B"	712	116

## **Meridian Police Department**

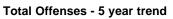
Population: County: 34,919 Ada

			Offe	enses	Arre	ests
		Group "A" Offenses	# Reported	# Cleared	Adult	Juvenile
		Murder	0	0	0	0
Offense Overview		Negligent Manslaughter	0	0	0	0
<ul> <li>Offense total</li> </ul>	2,076	Forcible Rape	5	0	0	0
% change from 1999	16.4	Robberv	3	1	0	0
• # of cleared offenses	600	Aggravated Assault	20	13	5	6
Percent cleared	28.9	Burglary	170	12	4	12
		Larceny	820	147	58	97
<ul> <li>Group "A" Crime Rate</li> </ul>		Motor Vehicle Theft	42	10	1	2
per 100,000 population	5945.2	Arson	19	5	1	3
		Simple Assault	232	116	66	17
<ul> <li>Summary based reporting</li> </ul>		Intimidation	10	2	3	2
crime rate per 100,000		Bribery	0	0	0	0
population is calculated		Counterfeiting/Forgery	55	4	3	1
for other state crime		Vandalism	314	31	7	12
comparisons only.	3090.0	Drug/Narcotics	154	113	51	17
		Drug Equipment	157	115	25	21
		Embezzlement	0	0	0	0
		Extortion/Blackmail	0	0	0	0
Arrest Overview		Fraud	11	0	1	0
<ul> <li>Arrest total</li> </ul>	1,411	Gambling	0	0	0	0
<ul> <li>% change from 1999</li> </ul>	2.6	Kidnaping	3	0	1	0
<ul> <li>Adult arrest total</li> </ul>	877	Pornography	0	0	0	0
<ul> <li>Juvenile arrest total</li> </ul>	534	Prostitution	0	0	0	0
		Forcible Sodomy	0	0	0	0
<ul> <li>Arrest Rate per</li> </ul>		Sexual Assault w/Object	0	0	0	0
100,000 population	4040.8	Forcible Fondling	17	5	0	2
		Incest	0	0	0	0
		Statutory Rape	3	1	0	0
		Stolen Property	17	8	0	8
		Weapon Law Violation	24	17	1	7
		Total Group "A"	2,076	600	227	207



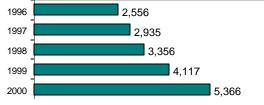
	Ai	rrests
Group "B" Arrests	Adult	Juvenile
Bad Checks	9	0
Curfew/Vagrancy	0	34
Disorderly Conduct	64	41
DUI	226	6
Drunkenness	3	0
Family Offense-nonviolent	10	0
Liquor Law Violation	24	25
Peeping Tom	0	0
Runawavs	0	129
Trespass	8	5
All Other Offenses	306	87
Total Group "B"	650	327

Ada Coun	tv S	heriff		-	ation:	69,574
Pedia Conduce				Coι	inty:	Ada
			Offe	enses	Arr	ests
		Group "A" Offenses	# Reported	# Cleared	Adult	Juvenile
		Murder	1	1	1	0
Offense Overview		Negligent Manslaughter	0	0	0	0
<ul> <li>Offense total</li> </ul>	3,298	Forcible Rape	18	9	3	0
% change from 1999	-9.0	Robberv	6	3	1	0
<ul> <li># of cleared offenses</li> </ul>	1,121	Aggravated Assault	101	47	27	8
Percent cleared	, 34.0	Burglary	324	41	28	28
		Larceny	1.060	115	56	73
<ul> <li>Group "A" Crime Rate</li> </ul>		Motor Vehicle Theft	64	16	4	13
per 100,000 population	4740.3	Arson	13	2	0	2
		Simple Assault	525	328	216	48
<ul> <li>Summary based reporting</li> </ul>		Intimidation	35	15	4	4
crime rate per 100,000		Bribery	0	0	0	0
population is calculated		Counterfeiting/Forgery	50	13	7	2
for other state crime		Vandalism	522	51	22	30
comparisons only.	2281.0	Drug/Narcotics	223	203	186	23
		Drug Equipment	177	172	93	20
		Embezzlement	7	2	2	0
		Extortion/Blackmail	3	2	1	0
Arrest Overview		Fraud	38	10	5	1
<ul> <li>Arrest total</li> </ul>	5,366	Gambling	0	0	0	0
% change from 1999	30.3	Kidnaping	9	3	1	0
<ul> <li>Adult arrest total</li> </ul>	4,588	Pornography	1	0	0	0
<ul> <li>Juvenile arrest total</li> </ul>	778	Prostitution	0	0	0	0
		Forcible Sodomy	2	2	1	0
<ul> <li>Arrest Rate per</li> </ul>		Sexual Assault w/Object	0	0	0	0
100,000 population	7712.7	Forcible Fondling	85	59	23	24
		Incest	0	0	0	0
		Statutory Rape	4	3	0	0
		Stolen Property	8	7	4	4
		Weapon Law Violation	22	17	8	6
		Total Group "A"	3,298	1,121	693	286



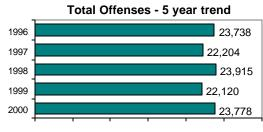




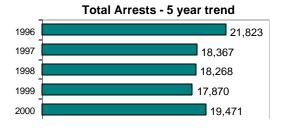


	Ai	rrests
Group "B" Arrests	Adult	Juvenile
Bad Checks	3	0
Curfew/Vagrancy	0	17
Disorderly Conduct	5	3
DUI	304	9
Drunkenness	2	0
Family Offense-nonviolent	3	0
Liquor Law Violation	174	68
Peeping Tom	0	0
Runawavs	0	216
Trespass	41	12
All Other Offenses	3,363	167
Total Group "B"	3.895	492

Ada Cou	mty	Iotal		Cou	inty:	Ada
			Offe	enses	Arr	ests
		Group "A" Offenses	# Reported	# Cleared	Adult	Juvenile
		Murder	2	1	1	0
Offense Overview		Negligent Manslaughter	1	1	1	0
<ul> <li>Offense total</li> </ul>	23,778	Forcible Rape	95	28	8	1
% change from 1999	7.5	Robbery	73	27	21	5
<ul> <li># of cleared offenses</li> </ul>	7,916	Aggravated Assault	675	337	211	82
Percent cleared	33.3	Burglary	1,879	168	113	106
		Larceny	8.276	1.626	914	970
<ul> <li>Group "A" Crime Rate</li> </ul>		Motor Vehicle Theft	540	101	57	43
per 100,000 population	7902.2	Arson	106	17	3	17
		Simple Assault	2.938	1.700	1.276	259
<ul> <li>Summary based reporting</li> </ul>		Intimidation	422	122	57	44
crime rate per 100,000		Bribery	0	0	0	0
population is calculated		Counterfeiting/Forgery	666	131	125	14
for other state crime		Vandalism	3,379	304	157	130
comparisons only.	3870.3	Drug/Narcotics	1,612	1,413	1,091	196
		Drug Equipment	1,355	1,215	582	106
		Embezzlement	108	53	50	11
		Extortion/Blackmail	4	2	1	0
Arrest Overview		Fraud	778	165	129	14
<ul> <li>Arrest total</li> </ul>	19,471	Gambling	0	0	0	0
% change from 1999	9.0	Kidnaping	80	32	13	1
<ul> <li>Adult arrest total</li> </ul>	14,797	Pornography	6	2	1	0
<ul> <li>Juvenile arrest total</li> </ul>	4,674	Prostitution	1	1	1	0
		Forcible Sodomy	6	5	3	0
<ul> <li>Arrest Rate per</li> </ul>		Sexual Assault w/Object	7	2	1	0
100,000 population	6470.8	Forcible Fondling	290	123	44	42
		Incest	0	0	0	0
		Statutory Rape	32	15	4	0
		Stolen Property	115	66	34	21
		Weapon Law Violation	332	259	135	55
		Total Group "A"	23,778	7,916	5,033	2,117



Ada County Total

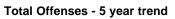


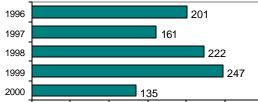
	A	rrests
Group "B" Arrests	Adult	Juvenile
Bad Checks	50	1
Curfew/Vagrancy	0	284
Disorderly Conduct	373	99
DUI	1,930	50
Drunkenness	20	0
Family Offense-nonviolent	41	1
Liquor Law Violation	481	223
Peeping Tom	1	0
Runawavs	0	1.077
Trespass	180	46
All Other Offenses	6,688	776
Total Group "B"	9.764	2.557

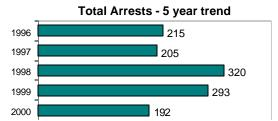
Population:

300,904

Adams County	Sheri	<b>if - County Total</b>		Popul		3,476
righting obdity	VIIVIII		ļ	Cou	nty:	Adams
			Offe	enses	Arre	ests
		Group "A" Offenses	# Reported	# Cleared	Adult	Juvenile
		Murder	0	0	0	0
Offense Overview		Negligent Manslaughter	0	0	0	0
<ul> <li>Offense total</li> </ul>	135	Forcible Rape	0	0	0	0
% change from 1999	-45.3	Robbery	0	0	0	0
• # of cleared offenses	42	Aggravated Assault	4	4	3	0
Percent cleared	31.1	Burglary	3	0	4	0
		Larceny	43	6	5	3
<ul> <li>Group "A" Crime Rate</li> </ul>		Motor Vehicle Theft	5	2	2	3
per 100,000 population	3883.8	Arson	0	0	0	0
		Simple Assault	14	5	4	1
<ul> <li>Summary based reporting</li> </ul>		Intimidation	2	0	0	0
crime rate per 100,000		Bribery	0	0	0	0
population is calculated		Counterfeiting/Forgerv	2	0	0	0
for other state crime		Vandalism	33	2	2	0
comparisons only.	1582.3	Drug/Narcotics	12	11	10	2
		Drug Equipment	11	11	4	1
		Embezzlement	0	0	0	0
		Extortion/Blackmail	0	0	0	0
Arrest Overview		Fraud	0	0	0	0
<ul> <li>Arrest total</li> </ul>	192	Gambling	0	0	0	0
% change from 1999	-34.5	Kidnaping	0	0	0	0
<ul> <li>Adult arrest total</li> </ul>	163	Pornography	1	0	0	0
<ul> <li>Juvenile arrest total</li> </ul>	29	Prostitution	0	0	0	0
		Forcible Sodomy	1	0	0	0
<ul> <li>Arrest Rate per</li> </ul>		Sexual Assault w/Object	0	0	0	0
100,000 population	5523.6	Forcible Fondling	0	0	0	1
		Incest	0	0	0	0
		Statutory Rape	0	0	0	0
		Stolen Property	0	0	0	0
		Weapon Law Violation	4	1	0	1
		Total Group "A"	135	42	34	12







	Arrests		
Group "B" Arrests	Adult	Juvenile	
Bad Checks	0	0	
Curfew/Vagrancy	0	0	
Disorderly Conduct	6	0	
DUI	12	0	
Drunkenness	0	0	
Family Offense-nonviolent	3	0	
Liquor Law Violation	23	11	
Peeping Tom	0	0	
Runawavs	0	0	
Trespass	3	0	
All Other Offenses	82	6	
Total Group "B"	129	17	

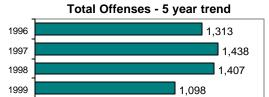
#### **Chubbuck Police Department**

	County:	
nses		

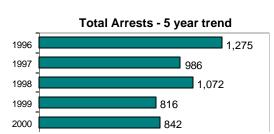
Population:

9,700 Bannock

			Offe	enses	Arr	ests
		Group "A" Offenses	# Reported	# Cleared	Adult	Juvenile
		Murder	0	0	0	0
Offense Overview		Negligent Manslaughter	0	0	0	0
<ul> <li>Offense total</li> </ul>	1,172	Forcible Rape	3	2	2	0
% change from 1999	6.7	Robbery	2	1	2	1
<ul> <li># of cleared offenses</li> </ul>	548	Aggravated Assault	52	36	18	6
Percent cleared	46.8	Burglary	21	5	2	3
		Larcenv	385	163	65	127
<ul> <li>Group "A" Crime Rate</li> </ul>		Motor Vehicle Theft	18	3	1	0
per 100,000 population	12082.5	Arson	3	2	1	0
		Simple Assault	252	160	76	7
<ul> <li>Summary based reporting</li> </ul>		Intimidation	62	24	7	1
crime rate per 100,000		Bribery	0	0	0	0
population is calculated		Counterfeiting/Forgerv	13	1	3	0
for other state crime		Vandalism	118	26	10	3
comparisons only.	4989.7	Drug/Narcotics	46	38	38	2
		Drug Equipment	56	43	17	2
		Embezzlement	11	4	3	1
		Extortion/Blackmail	0	0	0	0
Arrest Overview		Fraud	45	18	8	3
<ul> <li>Arrest total</li> </ul>	842	Gambling	0	0	0	0
% change from 1999	3.2	Kidnaping	2	2	1	0
<ul> <li>Adult arrest total</li> </ul>	587	Pornography	1	0	0	0
<ul> <li>Juvenile arrest total</li> </ul>	255	Prostitution	0	0	0	0
		Forcible Sodomy	0	0	0	0
<ul> <li>Arrest Rate per</li> </ul>		Sexual Assault w/Object	0	0	0	0
100,000 population	8680.4	Forcible Fondling	11	2	0	0
		Incest	0	0	0	0
		Statutory Rape	1	1	0	0
		Stolen Property	4	4	2	0
		Weapon Law Violation	66	13	6	0
		Total Group "A"	1,172	548	262	156



1,172



	Arrests		
Group "B" Arrests	Adult	Juvenile	
Bad Checks	2	0	
Curfew/Vagrancy	0	14	
Disorderly Conduct	42	7	
DUI	54	3	
Drunkenness	31	1	
Family Offense-nonviolent	15	0	
Liquor Law Violation	30	37	
Peeping Tom	0	0	
Runaways	0	14	
Trespass	6	3	
All Other Offenses	145	20	
Total Group "B"	325	99	

Idaho Reporting Agencies

2000

# **Pocatello Police Department**

4,154

2,020

8071.3

3631.5

18.7

48.6

	Offenses		Arr	ests
Group "A" Offenses	# Reported	# Cleared	Adult	Juvenile
Murder	1	1	1	0
Negligent Manslaughter	0	0	0	0
Forcible Rape	6	4	3	0
Robbery	12	6	7	1
Aggravated Assault	104	83	28	7
Burglary	248	37	28	37
Larceny	1.421	366	210	140
Motor Vehicle Theft	64	18	3	4
Arson	13	3	2	0
Simple Assault	846	810	466	210
Intimidation	38	35	18	1
Bribery	0	0	0	0
Counterfeiting/Forgerv	51	21	20	3
Vandalism	815	137	65	60
Drug/Narcotics	171	169	111	35
Drug Equipment	194	192	71	31
Embezzlement	14	12	7	1
Extortion/Blackmail	0	0	0	0

Population:

County:

51,466

Bannock

Arrest	Overviev	N

• Offense Overview

• % change from 1999

• # of cleared offenses

• Group "A" Crime Rate

per 100,000 population

Summary based reporting

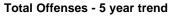
crime rate per 100,000 population is calculated for other state crime comparisons only.

Percent cleared

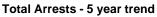
<ul> <li>Arrest total</li> </ul>	4,128
% change from 1999	7.2
<ul> <li>Adult arrest total</li> </ul>	2,816
<ul> <li>Juvenile arrest total</li> </ul>	1,312

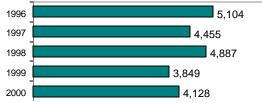
```
    Arrest Rate per
100,000 population 8020.8
```

Simple Assault	846	810	466	210
Intimidation	38	35	18	1
Bribery	0	0	0	0
Counterfeiting/Forgery	51	21	20	3
Vandalism	815	137	65	60
Drug/Narcotics	171	169	111	35
Drug Equipment	194	192	71	31
Embezzlement	14	12	7	1
Extortion/Blackmail	0	0	0	0
Fraud	60	31	18	3
Gambling	0	0	0	0
Kidnaping	1	1	1	1
Pornography	0	0	0	0
Prostitution	0	0	0	0
Forcible Sodomy	0	0	0	0
Sexual Assault w/Object	1	1	0	0
Forcible Fondling	30	30	10	7
Incest	0	0	0	0
Statutory Rape	7	6	3	0
Stolen Property	9	9	17	8
Weapon Law Violation	48	48	26	16
Total Group "A"	4,154	2,020	1,115	565









	Arrests		
Group "B" Arrests	Adult Juveni		
Bad Checks	15	0	
Curfew/Vagrancy	1	53	
Disorderly Conduct	197	119	
DUI	464	12	
Drunkenness	180	0	
Family Offense-nonviolent	78	1	
Liquor Law Violation	219	143	
Peeping Tom	0	0	
Runaways	0	161	
Trespass	63	21	
All Other Offenses	484	237	
Total Group "B"	1.701	747	

#### **Bannock County Sheriff**

847

3.2

587

69.3

5882.4

1527.9

	0115	11000	/ 11 /	0010
Group "A" Offenses	# Reported	# Cleared	Adult	Juvenile
Murder	1	0	0	0
Negligent Manslaughter	0	0	0	0
Forcible Rape	1	1	0	0
Robberv	0	0	0	0
Aggravated Assault	29	25	10	3
Burglary	43	9	3	8
Larceny	131	30	10	14
Motor Vehicle Theft	14	3	1	0
Arson	1	1	1	0
Simple Assault	146	133	63	14
Intimidation	9	9	7	1
Bribery	0	0	0	0
Counterfeiting/Forgerv	8	3	5	0
Vandalism	95	27	13	14
Drug/Narcotics	158	153	191	29
			10	

Offenses

#### **Arrest Overview**

**Offense Overview** 

• % change from 1999

• # of cleared offenses

• Group "A" Crime Rate per 100,000 population

• Summary based reporting crime rate per 100,000 population is calculated for other state crime comparisons only.

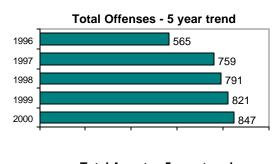
Percent cleared

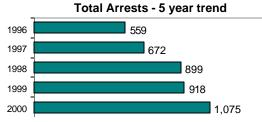
Offense total

٠

<ul> <li>Arrest total</li> </ul>	1,075
% change from 1999	17.1
<ul> <li>Adult arrest total</li> </ul>	750
<ul> <li>Juvenile arrest total</li> </ul>	325
<ul> <li>Arrest Rate per</li> </ul>	
100,000 population	7465.8

Forcible Rape	1	1	0	0
Robbery	0	0	0	0
Aggravated Assault	29	25	10	3
Burglary	43	9	3	8
Larceny	131	30	10	14
Motor Vehicle Theft	14	3	1	0
Arson	1	1	1	0
Simple Assault	146	133	63	14
Intimidation	9	9	7	1
Bribery	0	0	0	0
Counterfeiting/Forgery	8	3	5	0
Vandalism	95	27	13	14
Drug/Narcotics	158	153	191	29
Drug Equipment	174	167	48	14
Embezzlement	1	0	0	0
Extortion/Blackmail	0	0	0	0
Fraud	15	8	3	6
Gambling	0	0	0	0
Kidnaping	1	1	0	2
Pornography	0	0	0	0
Prostitution	0	0	0	0
Forcible Sodomy	0	0	0	0
Sexual Assault w/Object	0	0	0	0
Forcible Fondling	0	0	1	0
Incest	0	0	0	0
Statutory Rape	2	1	0	0
Stolen Property	3	2	1	1
Weapon Law Violation	15	14	3	9
Total Group "A"	847	587	360	115





	Arrests		
Group "B" Arrests	Adult	Juvenile	
Bad Checks	4	0	
Curfew/Vagrancy	0	2	
Disorderly Conduct	23	15	
DUI	106	3	
Drunkenness	17	0	
Family Offense-nonviolent	6	0	
Liquor Law Violation	52	72	
Peeping Tom	0	0	
Runawavs	0	11	
Trespass	13	9	
All Other Offenses	169	98	
Total Group "B"	390	210	

Idaho Reporting Agencies

2000 Crime In Idaho

14,399 Bannock

Arrests

Population:

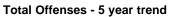
County:

### **Bannock County Total**

Population: County:

75,565 Bannock

			Offe	enses	Arr	ests
		<u>Group "A" Offenses</u>	# Reported	# Cleared	Adult	Juvenile
		Murder	2	1	1	0
Offense Overview		Negligent Manslaughter	0	0	0	0
<ul> <li>Offense total</li> </ul>	6,173	Forcible Rape	10	7	5	0
% change from 1999	13.9	Robbery	14	7	9	2
<ul> <li># of cleared offenses</li> </ul>	3,155	Aggravated Assault	185	144	56	16
Percent cleared	51.1	Burglary	312	51	33	48
		Larceny	1.937	559	285	281
<ul> <li>Group "A" Crime Rate</li> </ul>		Motor Vehicle Theft	96	24	5	4
per 100,000 population	8169.1	Arson	17	6	4	0
		Simple Assault	1.244	1.103	605	231
<ul> <li>Summary based reporting</li> </ul>		Intimidation	109	68	32	3
crime rate per 100,000		Bribery	0	0	0	0
population is calculated		Counterfeiting/Forgerv	72	25	28	3
for other state crime		Vandalism	1,028	190	88	77
comparisons only.	3405.0	Drug/Narcotics	375	360	340	66
		Drug Equipment	424	402	136	47
		Embezzlement	26	16	10	2
		Extortion/Blackmail	0	0	0	0
Arrest Overview		Fraud	120	57	29	12
<ul> <li>Arrest total</li> </ul>	6,045	Gambling	0	0	0	0
% change from 1999	8.3	Kidnaping	4	4	2	3
<ul> <li>Adult arrest total</li> </ul>	4,153	Pornography	1	0	0	0
<ul> <li>Juvenile arrest total</li> </ul>	1,892	Prostitution	0	0	0	0
		Forcible Sodomy	0	0	0	0
<ul> <li>Arrest Rate per</li> </ul>		Sexual Assault w/Object	1	1	0	0
100,000 population	7999.7	Forcible Fondling	41	32	11	7
		Incest	0	0	0	0
		Statutory Rape	10	8	3	0
		Stolen Property	16	15	20	9
		Weapon Law Violation	129	75	35	25
		Total Group "A"	6,173	3,155	1,737	836









	Arrests		
Group "B" Arrests	Adult	Juvenile	
Bad Checks	21	0	
Curfew/Vagrancy	1	69	
Disorderly Conduct	262	141	
DUI	624	18	
Drunkenness	228	1	
Family Offense-nonviolent	99	1	
Liquor Law Violation	301	252	
Peeping Tom	0	0	
Runawavs	0	186	
Trespass	82	33	
All Other Offenses	798	355	
Total Group "B"	2.416	1.056	

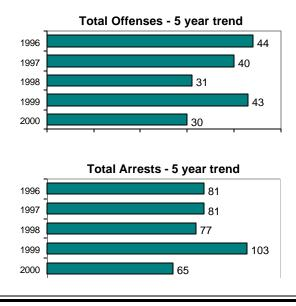
Idaho Reporting Agencies

# **Montpelier Police Department**

Population:	
County:	В

2,785 Bear Lake

			Offe	Offenses		Arrests	
		Group "A" Offenses	# Reported	# Cleared	Adult	Juvenile	
		Murder	0	0	0	0	
Offense Overview		Negligent Manslaughter	0	0	0	0	
<ul> <li>Offense total</li> </ul>	30	Forcible Rape	1	1	1	0	
% change from 1999	-30.2	Robbery	0	0	0	0	
• # of cleared offenses	21	Aggravated Assault	4	4	2	1	
Percent cleared	70.0	Burglary	3	1	1	1	
		Larceny	12	5	2	3	
<ul> <li>Group "A" Crime Rate</li> </ul>		Motor Vehicle Theft	0	0	0	C	
per 100,000 population	1077.2	Arson	0	0	0	0	
		Simple Assault	7	7	6	2	
• Summary based reporting		Intimidation	0	0	0	C	
crime rate per 100,000		Bribery	0	0	0	C	
population is calculated		Counterfeiting/Forgerv	0	0	0	C	
for other state crime		Vandalism	1	1	1	C	
comparisons only.	718.1	Drug/Narcotics	1	1	0	1	
. ,		Drug Equipment	1	1	0	1	
		Embezzlement	0	0	0	C	
		Extortion/Blackmail	0	0	0	C	
Arrest Overview		Fraud	0	0	0	C	
<ul> <li>Arrest total</li> </ul>	65	Gambling	0	0	0	C	
% change from 1999	-36.9	Kidnaping	0	0	0	C	
<ul> <li>Adult arrest total</li> </ul>	36	Pornography	0	0	0	C	
<ul> <li>Juvenile arrest total</li> </ul>	29	Prostitution	0	0	0	C	
		Forcible Sodomy	0	0	0	C	
<ul> <li>Arrest Rate per</li> </ul>		Sexual Assault w/Object	0	0	0	C	
100,000 population	2333.9	Forcible Fondling	0	0	0	C	
		Incest	0	0	0	0	
		Statutory Rape	0	0	0	0	
		Stolen Property	0	0	0	0	
		Weapon Law Violation	0	0	0	0	
		Total Group "A"	30	21	13	9	



	Arrests		
Group "B" Arrests	Adult	Juvenile	
Bad Checks	0	0	
Curfew/Vagrancy	0	0	
Disorderly Conduct	0	0	
DUI	10	0	
Drunkenness	0	0	
Family Offense-nonviolent	4	0	
Liquor Law Violation	3	12	
Peeping Tom	0	0	
Runawavs	0	0	
Trespass	0	0	
All Other Offenses	6	8	
Total Group "B"	23	20	

#### **Bear Lake County Sheriff**

46

18

39.1

1268.6

524.0

17

0.0

16

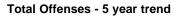
1

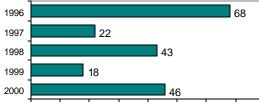
468.8

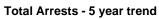
155.6

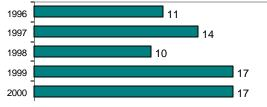
	Offe	enses	Arr	ests
Group "A" Offenses	# Reported	# Cleared	Adult	Juvenile
Murder	0	0	0	0
Negligent Manslaughter	0	0	0	0
Forcible Rape	0	0	0	0
Robbery	0	0	0	0
Aggravated Assault	2	2	1	0
Burglary	4	1	0	0
Larcenv	12	3	1	0
Motor Vehicle Theft	0	0	0	0
Arson	1	0	0	0
Simple Assault	7	5	3	0
Intimidation	1	0	0	0
Bribery	0	0	0	0
Counterfeiting/Forgerv	1	0	0	0
Vandalism	10	2	2	1
Drug/Narcotics	0	0	0	0
Drug Equipment	1	1	1	0
Embezzlement	0	0	0	0
Extortion/Blackmail	0	0	0	0
Fraud	3	0	0	0
Gambling	0	0	0	0
Kidnaping	2	2	0	0
Pornography	0	0	0	0
Prostitution	0	0	0	0
Forcible Sodomy	0	0	0	0
Sexual Assault w/Object	0	0	0	0
Forcible Fondling	0	0	0	0
Incest	0	0	0	0
Statutory Rape	2	2	2	0
Stolen Property	0	0	0	0
	1			

n 46









	Arrests		
Group "B" Arrests	Adult	Juvenile	
Bad Checks	0	0	
Curfew/Vagrancy	0	0	
Disorderly Conduct	0	0	
DUI	5	0	
Drunkenness	0	0	
Family Offense-nonviolent	0	0	
Liquor Law Violation	1	0	
Peeping Tom	0	0	
Runawavs	0	0	
Trespass	0	0	
All Other Offenses	0	0	
Total Group "B"	6	0	

0

18

**Offense Overview** • Offense total

• % change from 1999

• # of cleared offenses

• Group "A" Crime Rate per 100,000 population

• Summary based reporting crime rate per 100,000 population is calculated for other state crime comparisons only.

Percent cleared

**Arrest Overview** Arrest total

• % change from 1999

· Juvenile arrest total

• Adult arrest total

 Arrest Rate per 100,000 population

0

10

0

Weapon Law Violation

Total Group "A"

Population: County:

Bear Lake

3,626

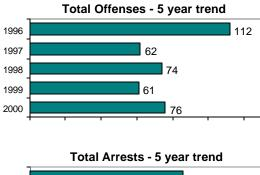
### **Bear Lake County Total**

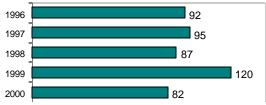
Population:	
County:	

6,411

Bear Lake

			Offe	enses	Arr	ests
		Group "A" Offenses	# Reported	# Cleared	Adult	Juvenile
		Murder	0	0	0	0
Offense Overview		Negligent Manslaughter	0	0	0	0
<ul> <li>Offense total</li> </ul>	76	Forcible Rape	1	1	1	0
% change from 1999	24.6	Robbery	0	0	0	0
<ul> <li># of cleared offenses</li> </ul>	39	Aggravated Assault	6	6	3	1
<ul> <li>Percent cleared</li> </ul>	51.3	Burglary	7	2	1	1
		Larcenv	24	8	3	3
<ul> <li>Group "A" Crime Rate</li> </ul>		Motor Vehicle Theft	0	0	0	0
per 100,000 population	1185.5	Arson	1	0	0	0
		Simple Assault	14	12	9	2
<ul> <li>Summary based reporting</li> </ul>		Intimidation	1	0	0	0
crime rate per 100,000		Bribery	0	0	0	0
population is calculated		Counterfeiting/Forgerv	1	0	0	0
for other state crime		Vandalism	11	3	3	1
comparisons only.	608.3	Drug/Narcotics	1	1	0	1
		Drug Equipment	2	2	1	1
		Embezzlement	0	0	0	0
		Extortion/Blackmail	0	0	0	0
Arrest Overview		Fraud	3	0	0	0
<ul> <li>Arrest total</li> </ul>	82	Gambling	0	0	0	0
% change from 1999	-31.7	Kidnaping	2	2	0	0
<ul> <li>Adult arrest total</li> </ul>	52	Pornography	0	0	0	0
<ul> <li>Juvenile arrest total</li> </ul>	30	Prostitution	0	0	0	0
		Forcible Sodomy	0	0	0	0
<ul> <li>Arrest Rate per</li> </ul>		Sexual Assault w/Object	0	0	0	0
100,000 population	1279.1	Forcible Fondling	0	0	0	0
		Incest	0	0	0	0
		Statutory Rape	2	2	2	0
		Stolen Property	0	0	0	0
		Weapon Law Violation	0	0	0	0
		Total Group "A"	76	39	23	10





	Arrests		
Group "B" Arrests	Adult	Juvenile	
Bad Checks	0	0	
Curfew/Vagrancy	0	0	
Disorderly Conduct	0	0	
DUI	15	0	
Drunkenness	0	0	
Family Offense-nonviolent	4	0	
Liquor Law Violation	4	12	
Peeping Tom	0	0	
Runaways	0	0	
Trespass	0	0	
All Other Offenses	6	8	
Total Group "B"	29	20	

#### **St. Maries Police Department**

257

42.0

162

63.0

9690.8

3016.6

288

16.6

219

69

10859.7

• Offense Overview

• % change from 1999

• # of cleared offenses

• Group "A" Crime Rate per 100,000 population

 Summary based reporting crime rate per 100,000 population is calculated for other state crime comparisons only.

Percent cleared

Arrest OverviewArrest total

• % change from 1999

· Juvenile arrest total

• Adult arrest total

 Arrest Rate per 100,000 population

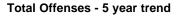
	Offe	enses	Arr	ests
Group "A" Offenses	# Reported	# Cleared	Adult	Juvenile
Murder	0	0	0	0
Negligent Manslaughter	0	0	0	0
Forcible Rape	0	0	0	0
Robbery	0	0	0	0
Aggravated Assault	7	7	6	0
Burglary	6	3	2	1
Larcenv	61	21	14	16
Motor Vehicle Theft	4	0	0	0
Arson	2	2	0	2
Simple Assault	64	48	38	5
Intimidation	1	0	0	0
Bribery	0	0	0	0
Counterfeiting/Forgerv	1	1	0	0
Vandalism	32	11	4	11
Drug/Narcotics	34	31	51	5
Drug Equipment	38	35	9	6
Embezzlement	0	0	0	0
Extortion/Blackmail	0	0	0	0
Fraud	2	0	0	0
Gambling	0	0	0	0
Kidnaping	0	0	0	0
Pornography	0	0	0	0
Prostitution	0	0	0	0
Forcible Sodomy	0	0	0	0
Sexual Assault w/Object	0	0	0	0
Forcible Fondling	3	1	1	0
Incest	0	0	0	0
Statutory Rape	0	0	0	0
Stolen Property	0	0	0	0
Weapon Law Violation	2	2	1	0
Total Group "A"	257	162	126	46

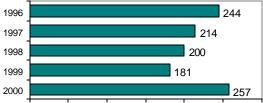
Population:

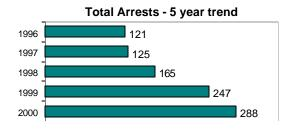
County:

2,652

Benewah







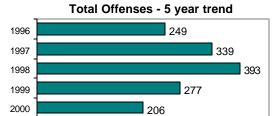
	Arrests		
Group "B" Arrests	Adult	Juvenile	
Bad Checks	0	0	
Curfew/Vagrancy	0	0	
Disorderly Conduct	2	0	
DUI	34	0	
Drunkenness	1	0	
Family Offense-nonviolent	2	0	
Liquor Law Violation	15	15	
Peeping Tom	0	0	
Runaways	0	3	
Trespass	2	0	
All Other Offenses	37	5	
Total Group "B"	93	23	

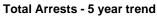
### **Benewah County Sheriff**

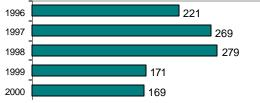
Population:
County:

6,519 Benewah

			Off	enses	Arr	ests
		Group "A" Offenses	# Reported	# Cleared	Adult	Juvenile
		Murder	0	0	0	0
Offense Overview		Negligent Manslaughter	0	0	0	0
<ul> <li>Offense total</li> </ul>	206	Forcible Rape	1	1	1	0
% change from 1999	-25.6	Robbery	0	0	0	0
<ul> <li># of cleared offenses</li> </ul>	91	Aggravated Assault	4	4	4	0
Percent cleared	44.2	Burglary	20	3	3	0
		Larceny	45	4	3	0
<ul> <li>Group "A" Crime Rate</li> </ul>		Motor Vehicle Theft	5	1	1	0
per 100,000 population	3160.0	Arson	1	0	0	0
		Simple Assault	40	32	27	4
<ul> <li>Summary based reporting</li> </ul>		Intimidation	2	1	1	0
crime rate per 100,000		Bribery	0	0	0	0
population is calculated		Counterfeiting/Forgery	5	1	1	0
for other state crime		Vandalism	29	4	0	3
comparisons only.	1165.8	Drug/Narcotics	18	14	11	2
		Drug Equipment	26	21	9	7
		Embezzlement	0	0	0	0
		Extortion/Blackmail	0	0	0	0
Arrest Overview		Fraud	0	0	0	0
<ul> <li>Arrest total</li> </ul>	169	Gambling	0	0	0	0
% change from 1999	-1.2	Kidnaping	0	0	0	0
<ul> <li>Adult arrest total</li> </ul>	142	Pornography	0	0	0	0
<ul> <li>Juvenile arrest total</li> </ul>	27	Prostitution	0	0	0	0
		Forcible Sodomy	0	0	0	0
<ul> <li>Arrest Rate per</li> </ul>		Sexual Assault w/Object	0	0	0	0
100,000 population	2592.4	Forcible Fondling	3	2	0	1
		Incest	0	0	0	0
		Statutory Rape	0	0	0	0
		Stolen Property	2	1	2	0
		Weapon Law Violation	5	2	2	0
		Total Group "A"	206	91	65	17







	· · ·		
	Arrests		
Group "B" Arrests	Adult	Juvenile	
Bad Checks	1	0	
Curfew/Vagrancy	0	0	
Disorderly Conduct	0	0	
DUI	41	0	
Drunkenness	0	0	
Family Offense-nonviolent	0	0	
Liquor Law Violation	5	2	
Peeping Tom	0	0	
Runawavs	0	0	
Trespass	5	0	
All Other Offenses	25	8	
Total Group "B"	77	10	

#### **Benewah County Total**

**Offense Overview** 

• % change from 1999

• # of cleared offenses

• Group "A" Crime Rate

per 100,000 population

• Summary based reporting

crime rate per 100,000

population is calculated

for other state crime comparisons only.

**Arrest Overview** 

• % change from 1999

· Juvenile arrest total

100,000 population

• Adult arrest total

Arrest Rate per

Arrest total

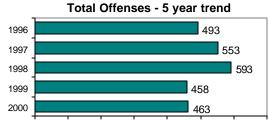
Percent cleared

• Offense total

	Group "A" Offenses	# Reported	# Cleared	Adult	Juvenile
	Murder	0	0	0	0
	Neoligent Manslaughter	0	0	0	0
463	Forcible Rape	1	1	1	0
1.1	Robbery	0	0	0	0
253	Aggravated Assault	11	11	10	0
54.6	Burglary	26	6	5	1
	Larceny	106	25	17	16
	Motor Vehicle Theft	9	1	1	0
5048.5	Arson	3	2	0	2
	Simple Assault	104	80	65	9
	Intimidation	3	1	1	0
	Bribery	0	0	0	0
	Counterfeiting/Forgery	6	2	1	0
	Vandalism	61	15	4	14
1701.0	Drug/Narcotics	52	45	62	7
	Drug Equipment	64	56	18	13
	Embezzlement	0	0	0	0
	Extortion/Blackmail	0	0	0	0
	Fraud	2	0	0	0
457	Gambling	0	0	0	0
9.3	Kidnaping	0	0	0	0
361	Pornography	0	0	0	0
96	Prostitution	0	0	0	0
	Forcible Sodomy	0	0	0	0
	Sexual Assault w/Object	0	0	0	0



4983.1







	Arrests		
Group "B" Arrests	Adult	Juvenile	
Bad Checks	1	0	
Curfew/Vagrancy	0	0	
Disorderly Conduct	2	0	
DUI	75	0	
Drunkenness	1	0	
Family Offense-nonviolent	2	0	
Liquor Law Violation	20	17	
Peeping Tom	0	0	
Runaways	0	3	
Trespass	7	0	
All Other Offenses	62	13	
Total Group "B"	170	33	

Forcible Fondling

Statutory Rape

Stolen Property

Total Group "A"

Weapon Law Violation

Incest

2000 Crime In Idaho

Population: County:

Offenses

9,171 Benewah

1

0

0

0

0

63

1

0

0

2

3

191

0

0

Λ

253

Ω

0

463

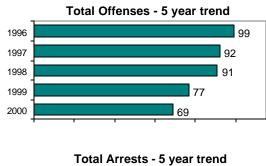
Arrests

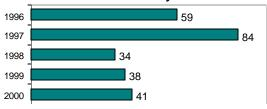
## **Aberdeen Police Department**

Population:	
County:	

1,840 Bingham

			Offe	enses	Arr	ests
		Group "A" Offenses	# Reported	# Cleared	Adult	Juvenile
		Murder	0	0	0	C
Offense Overview		Negligent Manslaughter	0	0	0	C
<ul> <li>Offense total</li> </ul>	69	Forcible Rape	0	0	0	C
% change from 1999	-10.4	Robbery	0	0	0	C
<ul> <li># of cleared offenses</li> </ul>	27	Aggravated Assault	5	3	3	C
Percent cleared	39.1	Burglary	10	2	0	3
		Larceny	21	6	1	3
<ul> <li>Group "A" Crime Rate</li> </ul>		Motor Vehicle Theft	3	1	1	C
per 100,000 population	3750.0	Arson	0	0	0	C
		Simple Assault	9	8	6	1
<ul> <li>Summary based reporting</li> </ul>		Intimidation	2	0	0	C
crime rate per 100,000		Bribery	0	0	0	C
population is calculated		Counterfeiting/Forgerv	2	1	1	C
for other state crime		Vandalism	12	1	0	C
comparisons only.	2119.6	Drug/Narcotics	2	2	2	C
1 ,		Drug Equipment	2	2	1	1
		Embezzlement	0	0	0	C
		Extortion/Blackmail	0	0	0	C
Arrest Overview		Fraud	0	0	0	C
<ul> <li>Arrest total</li> </ul>	41	Gambling	0	0	0	C
% change from 1999	7.9	Kidnaping	0	0	0	C
<ul> <li>Adult arrest total</li> </ul>	26	Pornography	0	0	0	C
<ul> <li>Juvenile arrest total</li> </ul>	15	Prostitution	0	0	0	C
		Forcible Sodomy	0	0	0	C
<ul> <li>Arrest Rate per</li> </ul>		Sexual Assault w/Object	0	0	0	C
100,000 population	2228.3	Forcible Fondling	0	0	0	C
		Incest	0	0	0	C
		Statutory Rape	0	0	0	C
		Stolen Property	1	1	0	1
		Weapon Law Violation	0	0	0	C
		Total Group "A"	69	27	15	ç





	Arrests		
Group "B" Arrests	Adult	Juvenile	
Bad Checks	0	0	
Curfew/Vagrancy	0	0	
Disorderly Conduct	0	0	
DUI	3	1	
Drunkenness	0	0	
Family Offense-nonviolent	1	0	
Liquor Law Violation	3	2	
Peeping Tom	0	0	
Runaways	0	2	
Trespass	0	0	
All Other Offenses	4	1	
Total Group "B"	11	6	

#### **Blackfoot Police Department**

**Offense Overview** • Offense total

• % change from 1999

• # of cleared offenses

• Group "A" Crime Rate per 100,000 population

• Summary based reporting crime rate per 100,000 population is calculated for other state crime comparisons only.

Percent cleared

**Arrest Overview** Arrest total

• % change from 1999

· Juvenile arrest total

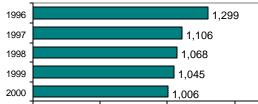
• Adult arrest total

 Arrest Rate per 100,000 population

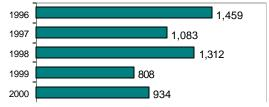
		Offenses		Arrests	
	Group "A" Offenses	# Reported	# Cleared	Adult	Juvenile
	Murder	2	1	2	0
	Negligent Manslaughter	0	0	0	0
1,006	Forcible Rape	6	4	4	0
-3.7	Robbery	1	1	3	0
490	Aggravated Assault	29	22	18	7
48.7	Burglary	41	8	6	4
	Larceny	355	122	55	62
	Motor Vehicle Theft	15	8	4	3
9655.4	Arson	1	1	0	1
	Simple Assault	219	177	107	29
	Intimidation	11	8	2	4
	Bribery	0	0	0	0
	Counterfeiting/Forgery	13	9	9	2
	Vandalism	197	37	10	15
4319.0	Drug/Narcotics	43	39	36	8
	Drug Equipment	38	38	11	4
	Embezzlement	4	2	3	0
	Extortion/Blackmail	0	0	0	0
	Fraud	14	4	5	0
934	Gambling	0	0	0	0
15.6	Kidnaping	1	0	0	0
631	Pornography	0	0	0	0
303	Prostitution	0	0	0	0
	Forcible Sodomy	0	0	0	0
	Sexual Assault w/Object	0	0	0	0
8964.4	Forcible Fondling	8	2	2	1
	Incest	0	0	0	0
	Statutory Rape	2	1	0	0
	Stolen Property	0	0	0	0
	Weapon Law Violation	6	6	2	2

1.006

#### Total Offenses - 5 year trend



#### **Total Arrests - 5 year trend**



	Arrests		
Group "B" Arrests	Adult	Juvenile	
Bad Checks	7	0	
Curfew/Vagrancy	2	5	
Disorderly Conduct	60	22	
DUI	75	1	
Drunkenness	6	2	
Family Offense-nonviolent	0	0	
Liquor Law Violation	85	50	
Peeping Tom	0	0	
Runawavs	0	4	
Trespass	19	6	
All Other Offenses	98	71	
Total Group "B"	352	161	

490

279

142

Population:

County:

10,419

Bingham

Total Group "A"

# **Shelley Police Department**

163

32.5

123

75.5

<ul> <li>Group "A" Crime Rate per 100,000 population</li> </ul>	4274.8
• Summary based reporting crime rate per 100,000 population is calculated for other state crime comparisons only.	1626.0

#### **Arrest Overview**

**Offense Overview** Offense total

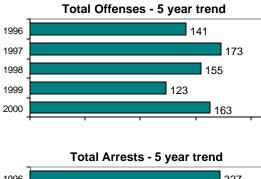
Percent cleared

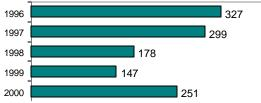
• % change from 1999

• # of cleared offenses

<ul> <li>Arrest total</li> </ul>	251
% change from 1999	70.7
<ul> <li>Adult arrest total</li> </ul>	182
<ul> <li>Juvenile arrest total</li> </ul>	69
<ul> <li>Arrest Rate per 100,000 population</li> </ul>	6582.7

	Offe	enses	Arr	ests
Group "A" Offenses	# Reported	# Cleared	Adult	Juvenile
Murder	0	0	0	0
Negligent Manslaughter	0	0	0	0
Forcible Rape	0	0	0	0
Robbery	0	0	0	0
Aggravated Assault	12	12	8	1
Burglary	13	4	0	9
Larcenv	35	21	5	16
Motor Vehicle Theft	1	1	0	0
Arson	1	0	0	0
Simple Assault	29	29	15	5
Intimidation	0	0	0	0
Bribery	0	0	0	0
Counterfeiting/Forgerv	1	1	0	0
Vandalism	16	2	0	0
Drug/Narcotics	21	21	21	6
Drug Equipment	20	20	9	2
Embezzlement	0	0	0	0
Extortion/Blackmail	0	0	0	0
Fraud	0	0	0	0
Gambling	0	0	0	0
Kidnaping	0	0	0	0
Pornography	1	1	0	1
Prostitution	0	0	0	0
Forcible Sodomy	0	0	0	0
Sexual Assault w/Object	0	0	0	0
Forcible Fondling	3	1	1	0
Incest	0	0	0	0
Statutory Rape	1	1	3	0
Stolen Property	0	0	0	0
Weapon Law Violation	9	9	5	6
Total Group "A"	163	123	67	46





	Arrests		
Group "B" Arrests	Adult	Juvenile	
Bad Checks	3	0	
Curfew/Vagrancy	0	0	
Disorderly Conduct	0	3	
DUI	78	2	
Drunkenness	0	0	
Family Offense-nonviolent	0	0	
Liquor Law Violation	23	11	
Peeping Tom	0	0	
Runawavs	0	1	
Trespass	2	0	
All Other Offenses	9	6	
Total Group "B"	115	23	

Idaho Reporting Agencies

2000 Crime In Idaho

3,813 Bingham

Population:

County:

#### **Bingham County Sheriff**

871

21.5

397

45.6

y Snerm		Cou	inty:	Bingham
	Offenses		Arr	ests
Group "A" Offenses	# Reported	# Cleared	Adult	Juvenile
Murder	1	1	0	1
Negligent Manslaughter	0	0	0	0
Forcible Rape	3	2	1	2
Robbery	0	0	0	0
Aggravated Assault	28	22	5	5
Burglary	66	16	3	14
Larceny	245	57	7	16
Motor Vehicle Theft	44	16	4	11
Arson	2	1	0	1
Simple Assault	145	125	63	31
Intimidation	5	2	1	1
Bribery	0	0	0	0
Counterfeiting/Forgery	6	3	2	1
Vandalism	190	32	10	8

Population:

25,663

<ul> <li>Group "A" Crime Rate per 100,000 population</li> </ul>	3394.0
• Summary based reporting crime rate per 100,000 population is calculated for other state crime comparisons only.	1515.8
Arrest Overview	
<ul> <li>Arrest total</li> </ul>	707
% change from 1999	56.1
<ul> <li>Adult arrest total</li> </ul>	525

**Offense Overview** 

• Percent cleared

• % change from 1999

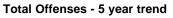
• # of cleared offenses

Offense total

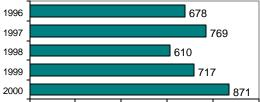
<ul> <li>Juvenile arrest total</li> </ul>	182
<ul> <li>Arrest Rate per</li> </ul>	

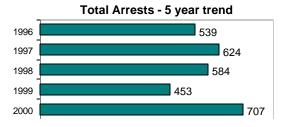
100,000 population

Larcenv	245	57	7	16
Motor Vehicle Theft	44	16	4	11
Arson	2	1	0	1
Simple Assault	145	125	63	31
Intimidation	5	2	1	1
Bribery	0	0	0	0
Counterfeitina/Forgerv	6	3	2	1
Vandalism	190	32	10	8
Drug/Narcotics	47	46	43	12
Drug Equipment	48	46	16	2
Embezzlement	1	0	1	0
Extortion/Blackmail	0	0	0	0
Fraud	12	3	4	0
Gambling	0	0	0	0
Kidnaping	0	0	0	0
Pornography	2	1	0	0
Prostitution	0	0	0	0
Forcible Sodomy	1	1	0	0
Sexual Assault w/Object	0	0	0	0
Forcible Fondling	17	15	7	4
Incest	0	0	0	0
Statutory Rape	1	1	1	0
Stolen Property	2	2	2	0
Weapon Law Violation	5	5	1	0
Total Group "A"	871	397	171	109



2754.9





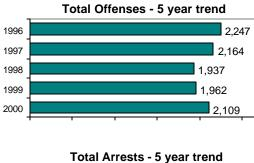
	Arrests		
Group "B" Arrests	Adult	Juvenile	
Bad Checks	1	0	
Curfew/Vagrancy	0	0	
Disorderly Conduct	6	2	
DUI	211	7	
Drunkenness	3	6	
Family Offense-nonviolent	2	0	
Liquor Law Violation	53	24	
Peeping Tom	0	0	
Runaways	0	6	
Trespass	25	7	
All Other Offenses	53	21	
Total Group "B"	354	73	

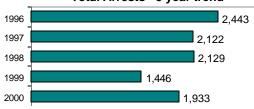
### **Bingham County Total**

Population:
County:

41,735 Bingham

			Offe	enses	Arr	ests
		Group "A" Offenses	# Reported	# Cleared	Adult	Juvenile
		Murder	3	2	2	1
Offense Overview		Neoligent Manslaughter	0	0	0	0
<ul> <li>Offense total</li> </ul>	2,109	Forcible Rape	9	6	5	2
% change from 1999	7.5	Robbery	1	1	3	0
• # of cleared offenses	1,037	Aggravated Assault	74	59	34	13
Percent cleared	49.2	Burglary	130	30	9	30
		Larcenv	656	206	68	97
<ul> <li>Group "A" Crime Rate</li> </ul>		Motor Vehicle Theft	63	26	9	14
per 100,000 population	5053.3	Arson	4	2	0	2
		Simple Assault	402	339	191	66
<ul> <li>Summary based reporting</li> </ul>		Intimidation	18	10	3	5
crime rate per 100,000		Bribery	0	0	0	0
population is calculated		Counterfeiting/Forgerv	22	14	12	3
for other state crime		Vandalism	415	72	20	23
comparisons only.	2252.3	Drug/Narcotics	113	108	102	26
		Drug Equipment	108	106	37	9
		Embezzlement	5	2	4	0
		Extortion/Blackmail	0	0	0	0
Arrest Overview		Fraud	26	7	9	0
<ul> <li>Arrest total</li> </ul>	1,933	Gambling	0	0	0	0
% change from 1999	33.7	Kidnaping	1	0	0	0
<ul> <li>Adult arrest total</li> </ul>	1,364	Pornography	3	2	0	1
<ul> <li>Juvenile arrest total</li> </ul>	569	Prostitution	0	0	0	0
		Forcible Sodomy	1	1	0	0
<ul> <li>Arrest Rate per</li> </ul>		Sexual Assault w/Object	0	0	0	0
100,000 population	4631.6	Forcible Fondling	28	18	10	5
		Incest	0	0	0	0
		Statutory Rape	4	3	4	0
		Stolen Property	3	3	2	1
		Weapon Law Violation	20	20	8	8
		Total Group "A"	2,109	1,037	532	306





	Arrests		
Group "B" Arrests	Adult	Juvenile	
Bad Checks	11	0	
Curfew/Vagrancy	2	5	
Disorderly Conduct	66	27	
DUI	367	11	
Drunkenness	9	8	
Family Offense-nonviolent	3	0	
Liquor Law Violation	164	87	
Peeping Tom	0	0	
Runaways	0	13	
Trespass	46	13	
All Other Offenses	164	99	
Total Group "B"	832	263	

#### **Bellevue Marshal**

		M
Offense Overview		N
<ul> <li>Offense total</li> </ul>	86	Fo
% change from 1999	36.5	R
<ul> <li># of cleared offenses</li> </ul>	59	A
Percent cleared	68.6	В
		La
<ul> <li>Group "A" Crime Rate</li> </ul>		М
per 100,000 population	4584.2	A
		Si
<ul> <li>Summary based reporting</li> </ul>		In
crime rate per 100,000		Bi
-		C
population is calculated		
for other state crime		Va
comparisons only.	1279.3	D
		D
		E
		E
Arrest Overview		Fr
<ul> <li>Arrest total</li> </ul>	158	G
<ul> <li>% change from 1999</li> </ul>	26.4	Ki
<ul> <li>Adult arrest total</li> </ul>	139	P
<ul> <li>Juvenile arrest total</li> </ul>	19	Pi
		Fo

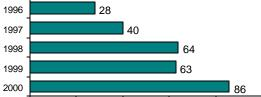
<ul> <li>Arrest Rate per</li> </ul>	
100,000 population	8422.2

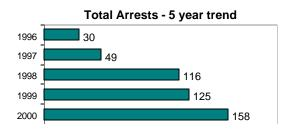
rshal				1,070
	Cou		inty:	Blaine
	Offenses		Arr	ests
Group "A" Offenses	# Reported	# Cleared	Adult	Juvenile
Murder	0	0	0	0
Negligent Manslaughter	0	0	0	0
Forcible Rape	0	0	0	0
Robbery	0	0	0	0
Aggravated Assault	3	3	3	0
Burglary	5	2	1	1
Larceny	13	4	3	1
Motor Vehicle Theft	3	2	1	0
Arson	0	0	0	0
Simple Assault	20	16	15	1
Intimidation	1	0	0	0
Bribery	0	0	0	0
Counterfeiting/Forgerv	1	0	0	0
Vandalism	7	1	1	0
Drug/Narcotics	16	15	14	1
Drug Equipment	14	14	2	1
Embezzlement	0	0	0	0
Extortion/Blackmail	0	0	0	0
Fraud	1	0	0	0
Gambling	0	0	0	0
Kidnaping	0	0	0	0
Pornography	0	0	0	0
Prostitution	0	0	0	0
Forcible Sodomy	0	0	0	0
Sexual Assault w/Object	0	0	0	0
Forcible Fondling	0	0	0	0
Incest	0	0	0	0
Statutory Rape	0	0	0	0
Stolen Property	1	1	0	0
Weapon Law Violation	1	1	0	0
Total Group "A"	86	59	40	5

Population:

1,876







	Arrests		
Group "B" Arrests	Adult	Juvenile	
Bad Checks	0	0	
Curfew/Vagrancy	0	1	
Disorderly Conduct	2	0	
DUI	60	2	
Drunkenness	0	0	
Family Offense-nonviolent	1	0	
Liquor Law Violation	24	5	
Peeping Tom	0	0	
Runawavs	0	1	
Trespass	0	0	
All Other Offenses	12	5	
Total Group "B"	99	14	

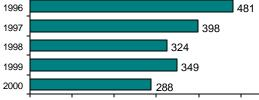
## **Hailey Police Department**

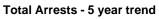
Population:
County:

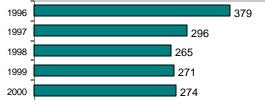
6,200 Blaine

_			Offe	enses	Arr	ests
		Group "A" Offenses	# Reported	# Cleared	Adult	Juvenil
		Murder	0	0	0	
Offense Overview		Negligent Manslaughter	0	0	0	
<ul> <li>Offense total</li> </ul>	288	Forcible Rape	2	2	4	
% change from 1999	-17.5	Robbery	0	0	0	
• # of cleared offenses	139	Aggravated Assault	4	4	1	
Percent cleared	48.3	Burglary	7	5	3	
		Larceny	91	22	5	
<ul> <li>Group "A" Crime Rate</li> </ul>		Motor Vehicle Theft	7	2	1	
per 100,000 population	4645.2	Arson	0	0	0	
		Simple Assault	58	40	27	
• Summary based reporting		Intimidation	12	4	1	
crime rate per 100,000		Bribery	0	0	0	
population is calculated		Counterfeiting/Forgerv	1	1	0	
for other state crime		Vandalism	46	14	2	
comparisons only.	1790.3	Drug/Narcotics	18	17	12	
		Drug Equipment	15	15	5	
		Embezzlement	0	0	0	
		Extortion/Blackmail	0	0	0	
Arrest Overview		Fraud	8	3	0	
<ul> <li>Arrest total</li> </ul>	274	Gambling	0	0	0	
% change from 1999	1.1	Kidnaping	0	0	0	
<ul> <li>Adult arrest total</li> </ul>	213	Pornography	0	0	0	
<ul> <li>Juvenile arrest total</li> </ul>	61	Prostitution	0	0	0	
		Forcible Sodomy	0	0	0	
<ul> <li>Arrest Rate per</li> </ul>		Sexual Assault w/Object	0	0	0	
100,000 population	4419.4	Forcible Fondling	9	3	1	
		Incest	0	0	0	
		Statutory Rape	1	1	0	
		Stolen Property	6	5	0	
		Weapon Law Violation	3	1	0	
		Total Group "A"	288	139	62	4









	Arrests		
Group "B" Arrests	Adult	Juvenile	
Bad Checks	5	0	
Curfew/Vagrancy	0	0	
Disorderly Conduct	3	2	
DUI	62	3	
Drunkenness	4	0	
Family Offense-nonviolent	0	0	
Liquor Law Violation	18	5	
Peeping Tom	0	0	
Runawavs	0	1	
Trespass	7	0	
All Other Offenses	52	10	
Total Group "B"	151	21	

#### **Ketchum Police Department**

386

7.2

134

34.7

12853.8

5794.2

359

8.5

318

41

11954.7

• Offense Overview

• % change from 1999

• # of cleared offenses

• Group "A" Crime Rate per 100,000 population

 Summary based reporting crime rate per 100,000 population is calculated for other state crime comparisons only.

Percent cleared

Arrest OverviewArrest total

• % change from 1999

· Juvenile arrest total

• Adult arrest total

 Arrest Rate per 100,000 population

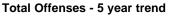
	Offe	enses	Arr	ests
Group "A" Offenses	# Reported	# Cleared	Adult	Juvenile
Murder	0	0	0	C
Nealigent Manslaughter	0	0	0	C
Forcible Rape	4	1	0	C
Robbery	0	0	0	0
Aggravated Assault	7	2	3	C
Burglary	28	6	3	1
Larcenv	129	23	31	2
Motor Vehicle Theft	6	1	1	C
Arson	0	0	0	C
Simple Assault	67	28	20	1
Intimidation	0	0	0	(
Bribery	0	0	0	(
Counterfeiting/Forgerv	5	2	2	(
Vandalism	72	9	2	(
Drug/Narcotics	31	30	30	6
Drug Equipment	28	27	16	6
Embezzlement	1	1	0	(
Extortion/Blackmail	0	0	0	(
Fraud	6	2	0	
Gambling	0	0	0	(
Kidnaping	0	0	0	(
Pornography	0	0	0	(
Prostitution	0	0	0	(
Forcible Sodomy	0	0	0	(
Sexual Assault w/Object	0	0	0	(
Forcible Fondling	0	0	0	(
Incest	0	0	0	(
Statutory Rape	0	0	0	(
Stolen Property	1	1	0	(
Weapon Law Violation	1	1	1	(
Total Group "A"	386	134	109	19

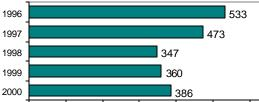
Population:

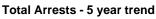
County:

3,003

Blaine









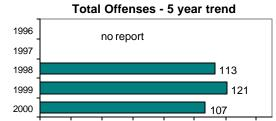
	Arrests		
Group "B" Arrests	Adult	Juvenile	
Bad Checks	0	0	
Curfew/Vagrancy	0	0	
Disorderly Conduct	6	0	
DUI	84	0	
Drunkenness	3	0	
Family Offense-nonviolent	0	0	
Liquor Law Violation	25	12	
Peeping Tom	0	0	
Runawavs	0	0	
Trespass	3	0	
All Other Offenses	88	10	
Total Group "B"	209	22	

## Sun Valley Police Department

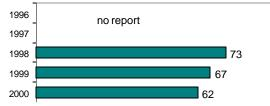
Population:	
County:	

1,427 Blaine

			Offe	enses	Arr	ests
		Group "A" Offenses	# Reported	# Cleared	Adult	Juvenile
		Murder	0	0	0	0
Offense Overview		Negligent Manslaughter	0	0	0	0
<ul> <li>Offense total</li> </ul>	107	Forcible Rape	0	0	0	0
% change from 1999	-11.6	Robbery	0	0	0	0
<ul> <li># of cleared offenses</li> </ul>	23	Aggravated Assault	0	0	0	0
Percent cleared	21.5	Burglary	4	0	0	0
		Larceny	48	5	3	1
<ul> <li>Group "A" Crime Rate</li> </ul>		Motor Vehicle Theft	1	0	0	0
per 100,000 population	7498.2	Arson	0	0	0	0
		Simple Assault	16	6	4	0
<ul> <li>Summary based reporting</li> </ul>		Intimidation	0	0	0	0
crime rate per 100,000		Bribery	0	0	0	0
population is calculated		Counterfeiting/Forgerv	0	0	0	0
for other state crime		Vandalism	17	1	1	0
comparisons only.	3714.1	Drug/Narcotics	9	5	6	0
		Drug Equipment	11	5	1	0
		Embezzlement	0	0	0	0
		Extortion/Blackmail	0	0	0	0
Arrest Overview		Fraud	0	0	0	0
<ul> <li>Arrest total</li> </ul>	62	Gambling	0	0	0	0
% change from 1999	-7.5	Kidnaping	0	0	0	0
<ul> <li>Adult arrest total</li> </ul>	60	Pornography	0	0	0	0
<ul> <li>Juvenile arrest total</li> </ul>	2	Prostitution	0	0	0	0
		Forcible Sodomy	0	0	0	0
<ul> <li>Arrest Rate per</li> </ul>		Sexual Assault w/Object	0	0	0	0
100,000 population	4344.8	Forcible Fondling	0	0	0	0
		Incest	0	0	0	0
		Statutory Rape	0	0	0	0
		Stolen Property	1	1	1	0
		Weapon Law Violation	0	0	0	0
		Total Group "A"	107	23	16	1



#### Total Arrests - 5 year trend



	Arrests		
Group "B" Arrests	Adult	Juvenile	
Bad Checks	0	0	
Curfew/Vagrancy	0	0	
Disorderly Conduct	1	0	
DUI	39	0	
Drunkenness	0	0	
Family Offense-nonviolent	0	0	
Liquor Law Violation	1	0	
Peeping Tom	0	0	
Runaways	0	0	
Trespass	1	0	
All Other Offenses	2	1	
Total Group "B"	44	1	

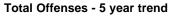
#### **Blaine County Sheriff**

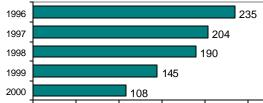
Offense Overview  Offense total  Change from 1999  # of cleared offenses Percent cleared	108 -25.5 66 61.1
<ul> <li>Group "A" Crime Rate per 100,000 population</li> </ul>	1665.4
<ul> <li>Summary based reporting crime rate per 100,000 population is calculated for other state crime comparisons only.</li> </ul>	740.2
Arrest Overview	
<ul> <li>Arrest total</li> </ul>	348
% change from 1999	8.4
<ul> <li>Adult arrest total</li> </ul>	327
<ul> <li>Juvenile arrest total</li> </ul>	21
<ul> <li>Arrest Rate per 100,000 population</li> </ul>	5366.2

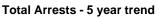
Sneritt		Cou	inty:	Blaine
	Offenses		Arrests	
Group "A" Offenses	# Reported	# Cleared	Adult	Juvenile
Murder	0	0	0	0
Negligent Manslaughter	0	0	0	0
Forcible Rape	1	1	1	0
Robbery	0	0	0	0
Aggravated Assault	12	11	8	0
Burglary	9	2	0	4
Larceny	19	4	3	0
Motor Vehicle Theft	6	5	3	1
Arson	1	1	2	0
Simple Assault	19	19	9	0
Intimidation	0	0	0	0
Bribery	0	0	0	0
Counterfeiting/Forgerv	3	1	0	0
Vandalism	20	7	6	1
Drug/Narcotics	6	6	6	0
Drug Equipment	2	2	2	0
Embezzlement	1	1	1	0
Extortion/Blackmail	0	0	0	0
Fraud	4	2	2	0
Gambling	0	0	0	0
Kidnaping	0	0	0	0
Pornography	0	0	0	0
Prostitution	0	0	0	0
Forcible Sodomy	1	0	0	0
Sexual Assault w/Object	1	1	1	0
Forcible Fondling	2	2	0	0
Incest	0	0	0	0
Statutory Rape	0	0	0	0
Stolen Property	1	1	2	0
Weapon Law Violation	0	0	0	0
Total Group "A"	108	66	46	6

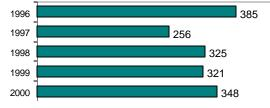
Population:

6,485









	Arrests		
Group "B" Arrests	Adult	Juvenile	
Bad Checks	0	0	
Curfew/Vagrancy	0	0	
Disorderly Conduct	0	0	
DUI	46	1	
Drunkenness	0	0	
Family Offense-nonviolent	3	0	
Liquor Law Violation	2	7	
Peeping Tom	0	0	
Runawavs	0	1	
Trespass	12	1	
All Other Offenses	218	5	
Total Group "B"	281	15	

#### **Blaine County Total**

Population: С

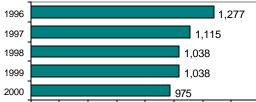
18,991 Plair

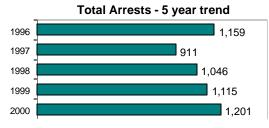
Οοι	inty:	Blaine	
	Arrests		
b	Adult	Juvenile	
0	0	0	

Offense Overview Coffense total Content of the second seco	975 -6.1 421 43.2	-
<ul> <li>Group "A" Crime Rate per 100,000 population</li> </ul>	5134.0	
<ul> <li>Summary based reporting crime rate per 100,000 population is calculated for other state crime comparisons only.</li> </ul>	2158.9	
Arrest Overview <ul> <li>Arrest total</li> <li>% change from 1999</li> <li>Adult arrest total</li> <li>Juvenile arrest total</li> </ul>	1,201 7.7 1,057 144	•
<ul> <li>Arrest Rate per 100,000 population</li> </ul>	6324.0	•

	Offe	enses	Arr	ests
Group "A" Offenses	# Reported	# Cleared	Adult	Juvenile
Murder	0	0	0	0
Negligent Manslaughter	0	0	0	0
Forcible Rape	7	4	5	0
Robbery	0	0	0	0
Aggravated Assault	26	20	15	0
Burglary	53	15	7	8
Larcenv	300	58	45	22
Motor Vehicle Theft	23	10	6	1
Arson	1	1	2	0
Simple Assault	180	109	75	7
Intimidation	13	4	1	0
Bribery	0	0	0	0
Counterfeiting/Forgerv	10	4	2	0
Vandalism	162	32	12	4
Drug/Narcotics	80	73	68	12
Drug Equipment	70	63	26	10
Embezzlement	2	2	1	0
Extortion/Blackmail	0	0	0	0
Fraud	19	7	2	3
Gambling	0	0	0	0
Kidnaping	0	0	0	0
Pornography	0	0	0	0
Prostitution	0	0	0	0
Forcible Sodomy	1	0	0	0
Sexual Assault w/Object	1	1	1	0
Forcible Fondling	11	5	1	2
Incest	0	0	0	0
Statutory Rape	1	1	0	0
Stolen Property	10	9	3	2
Weapon Law Violation	5	3	1	0
Total Group "A"	975	421	273	71



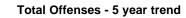


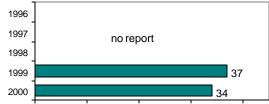


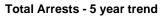
	Arrests		
Group "B" Arrests	Adult	Juvenile	
Bad Checks	5	0	
Curfew/Vagrancy	0	1	
Disorderly Conduct	12	2	
DUI	291	6	
Drunkenness	7	0	
Family Offense-nonviolent	4	0	
Liquor Law Violation	70	29	
Peeping Tom	0	0	
Runaways	0	3	
Trespass	23	1	
All Other Offenses	372	31	
Total Group "B"	784	73	

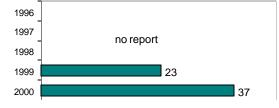
Note: Total county figures for 1996 and 1997 are not complete due to non-reporting agencies.

Idaho City P	olice	Department	Popul Cou		ation: inty:	458 Boise
and and a		a a gus accent		enses	Arr	ests
		Group "A" Offenses	# Reported	# Cleared	Adult	Juvenile
		Murder	0	0	0	0
Offense Overview		Negligent Manslaughter	0	0	0	0
<ul> <li>Offense total</li> </ul>	34	Forcible Rape	0	0	0	0
% change from 1999	-8.1	Robberv	0	0	0	0
• # of cleared offenses	17	Aggravated Assault	3	3	2	0
Percent cleared	50.0	Burglary	0	0	0	0
		Larceny	6	2	0	0
<ul> <li>Group "A" Crime Rate</li> </ul>		Motor Vehicle Theft	2	1	0	0
per 100,000 population	7423.6	Arson	0	0	0	0
		Simple Assault	7	3	2	0
<ul> <li>Summary based reporting</li> </ul>		Intimidation	2	0	0	0
crime rate per 100,000		Bribery	0	0	0	0
population is calculated		Counterfeitina/Foraerv	1	0	0	0
for other state crime		Vandalism	5	1	0	0
comparisons only.	2401.7	Drug/Narcotics	3	3	2	2
		Drug Equipment	3	3	2	0
		Embezzlement	0	0	0	0
		Extortion/Blackmail	0	0	0	0
Arrest Overview		Fraud	0	0	0	0
<ul> <li>Arrest total</li> </ul>	37	Gambling	0	0	0	0
% change from 1999	60.9	Kidnaping	0	0	0	0
<ul> <li>Adult arrest total</li> </ul>	27	Pornography	0	0	0	0
<ul> <li>Juvenile arrest total</li> </ul>	10	Prostitution	0	0	0	0
		Forcible Sodomy	1	1	1	0
<ul> <li>Arrest Rate per</li> </ul>		Sexual Assault w/Object	0	0	0	0
100,000 population	8078.6	Forcible Fondling	1	0	0	0
		Incest	0	0	0	0
		Statutory Rape	0	0	0	0
		Stolen Property	0	0	0	0
		Weapon Law Violation	0	0	0	0
		Total Group "A"	34	17	9	2









Note: 1996, 1997, 1998 crime data reported under Boise County Sheriff.

Arrests Group "B" Arrests Adult Juvenile Bad Checks 0 0 0 Curfew/Vagrancy 0 0 **Disorderly Conduct** 0 DUI 6 0 Drunkenness 0 0 0 Family Offense-nonviolent 0 2 Liquor Law Violation 4 Peeping Tom 0 0 0 Runawavs 2 Trespass 0 2 All Other Offenses 10 0 Total Group "B" 18 8

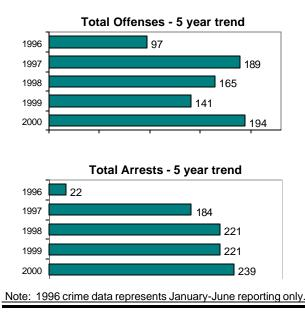
#### **Boise County Sheriff**

Population:	
County:	

6,212

Boise

			Offe	enses	Arr	ests
		Group "A" Offenses	# Reported	# Cleared	Adult	Juvenile
		Murder	0	0	0	0
Offense Overview		Negligent Manslaughter	0	0	0	0
<ul> <li>Offense total</li> </ul>	194	Forcible Rape	2	2	2	0
% change from 1999	37.6	Robberv	0	0	0	0
• # of cleared offenses	90	Aggravated Assault	9	5	4	0
Percent cleared	46.4	Burglary	10	3	2	C
		Larceny	59	8	6	0
<ul> <li>Group "A" Crime Rate</li> </ul>		Motor Vehicle Theft	5	1	1	0
per 100,000 population	3123.0	Arson	5	5	12	C
		Simple Assault	32	24	18	2
<ul> <li>Summary based reporting</li> </ul>		Intimidation	3	0	0	0
crime rate per 100,000		Bribery	0	0	0	0
population is calculated		Counterfeiting/Forgerv	0	0	0	0
for other state crime		Vandalism	23	2	1	0
comparisons only.	1448.8	Drug/Narcotics	22	20	18	0
		Drug Equipment	19	17	10	1
		Embezzlement	0	0	0	C
		Extortion/Blackmail	0	0	0	C
Arrest Overview		Fraud	1	0	0	C
<ul> <li>Arrest total</li> </ul>	239	Gambling	0	0	0	C
% change from 1999	8.1	Kidnaping	0	0	0	C
<ul> <li>Adult arrest total</li> </ul>	214	Pornography	0	0	0	C
<ul> <li>Juvenile arrest total</li> </ul>	25	Prostitution	0	0	0	C
		Forcible Sodomy	2	2	1	C
<ul> <li>Arrest Rate per</li> </ul>		Sexual Assault w/Object	0	0	0	C
100,000 population	3847.4	Forcible Fondling	0	0	0	0
		Incest	0	0	0	0
		Statutory Rape	0	0	0	0
		Stolen Property	0	0	0	C
		Weapon Law Violation	2	1	3	0
		Total Group "A"	194	90	78	3



	Arrests		
Group "B" Arrests	Adult	Juvenile	
Bad Checks	1	0	
Curfew/Vagrancy	0	0	
Disorderly Conduct	0	0	
DUI	25	1	
Drunkenness	0	0	
Family Offense-nonviolent	0	0	
Liquor Law Violation	26	9	
Peeping Tom	0	0	
Runawavs	0	2	
Trespass	3	0	
All Other Offenses	81	10	
Total Group "B"	136	22	

### **Boise County Total**

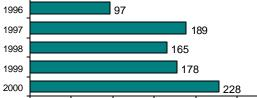
Offense Overview • Offense total • % change from 1999 • # of cleared offenses • Percent cleared • Group "A" Crime Rate	228 28.1 107 46.9
per 100,000 population	3418.3
<ul> <li>Summary based reporting crime rate per 100,000 population is calculated for other state crime comparisons only.</li> </ul>	1514.2
Arrest Overview	
Arrest total	276
• % change from 1999	13.1
<ul> <li>Adult arrest total</li> <li>Juvenile arrest total</li> </ul>	241 35
<ul> <li>Arrest Rate per 100,000 population</li> </ul>	4137.9

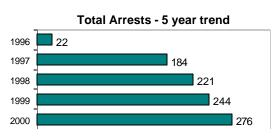
y lotal	Cou		inty:	Boise
	Offenses		Arr	ests
Group "A" Offenses	# Reported	# Cleared	Adult	Juvenile
Murder	0	0	0	0
Negligent Manslaughter	0	0	0	0
Forcible Rape	2	2	2	0
Robbery	0	0	0	0
Aggravated Assault	12	8	6	0
Burglary	10	3	2	0
Larceny	65	10	6	0
Motor Vehicle Theft	7	2	1	0
Arson	5	5	12	0
Simple Assault	39	27	20	2
Intimidation	5	0	0	0
Bribery	0	0	0	0
Counterfeitina/Forgerv	1	0	0	0
Vandalism	28	3	1	0
Drug/Narcotics	25	23	20	2
Drug Equipment	22	20	12	1
Embezzlement	0	0	0	0
Extortion/Blackmail	0	0	0	0
Fraud	1	0	0	0
Gambling	0	0	0	0
Kidnaping	0	0	0	0
Pornography	0	0	0	0
Prostitution	0	0	0	0
Forcible Sodomy	3	3	2	0
Sexual Assault w/Object	0	0	0	0
Forcible Fondling	1	0	0	0
Incest	0	0	0	0
Statutory Rape	0	0	0	0
Stolen Property	0	0	0	0
Weapon Law Violation	2	1	3	0
Total Group "A"	228	107	87	5

Population:

6,670







	Arrests		
Group "B" Arrests	Adult	Juvenile	
Bad Checks	1	0	
Curfew/Vagrancy	0	0	
Disorderly Conduct	0	0	
DUI	31	1	
Drunkenness	0	0	
Family Offense-nonviolent	0	0	
Liquor Law Violation	28	13	
Peeping Tom	0	0	
Runawavs	0	4	
Trespass	3	2	
All Other Offenses	91	10	
Total Group "B"	154	30	

Note: Total county figures for 1996 are not complete due to incomplete reporting.

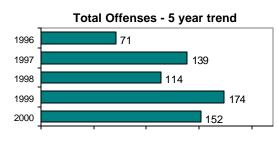
## **Ponderay Police Department**

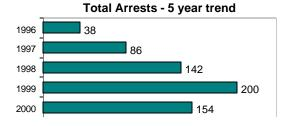
Population: County:

638

Bonner

I allandada ( a.		a la ancena	Offe	enses	Arrests	
		Group "A" Offenses	# Reported	# Cleared	Adult	Juvenile
		Murder	0	0	0	0
Offense Overview		Negligent Manslaughter	0	0	0	0
<ul> <li>Offense total</li> </ul>	152	Forcible Rape	0	0	0	0
% change from 1999	-12.6	Robberv	0	0	0	0
• # of cleared offenses	64	Aggravated Assault	1	1	1	0
Percent cleared	42.1	Burglary	13	4	1	9
		Larceny	65	23	14	8
<ul> <li>Group "A" Crime Rate</li> </ul>		Motor Vehicle Theft	4	0	0	0
per 100,000 population	23824.5	Arson	0	0	0	0
		Simple Assault	25	19	9	2
<ul> <li>Summary based reporting</li> </ul>		Intimidation	4	1	0	0
crime rate per 100,000		Bribery	0	0	0	0
population is calculated		Counterfeiting/Forgerv	10	4	3	0
for other state crime		Vandalism	19	3	0	0
comparisons only.	13009.4	Drug/Narcotics	2	2	6	0
		Drug Equipment	5	5	1	0
		Embezzlement	0	0	0	0
		Extortion/Blackmail	0	0	0	0
Arrest Overview		Fraud	2	0	0	0
<ul> <li>Arrest total</li> </ul>	154	Gambling	0	0	0	0
% change from 1999	-23.0	Kidnaping	1	1	0	0
<ul> <li>Adult arrest total</li> </ul>	128	Pornography	0	0	0	0
<ul> <li>Juvenile arrest total</li> </ul>	26	Prostitution	0	0	0	0
		Forcible Sodomy	0	0	0	0
<ul> <li>Arrest Rate per</li> </ul>		Sexual Assault w/Object	0	0	0	0
100,000 population	24137.9	Forcible Fondling	0	0	0	0
		Incest	0	0	0	0
		Statutory Rape	0	0	0	0
		Stolen Property	0	0	0	0
		Weapon Law Violation	1	1	1	0
		Total Group "A"	152	64	36	19





	Arrests		
Group "B" Arrests	Adult	Juvenile	
Bad Checks	0	0	
Curfew/Vagrancy	0	0	
Disorderly Conduct	1	0	
DUI	12	0	
Drunkenness	2	0	
Family Offense-nonviolent	0	0	
Liquor Law Violation	2	0	
Peeping Tom	0	0	
Runawavs	0	0	
Trespass	0	0	
All Other Offenses	75	7	
Total Group "B"	92	7	

#### **Priest River Police Department**

48

9.1

38

79.2

2736.6

1197.3

76

39

37

4333.0

-10.6

• Offense Overview

• % change from 1999

• # of cleared offenses

 Group "A" Crime Rate per 100,000 population

 Summary based reporting crime rate per 100,000 population is calculated for other state crime comparisons only.

Percent cleared

Arrest OverviewArrest total

• % change from 1999

· Juvenile arrest total

• Adult arrest total

 Arrest Rate per 100,000 population

	Offe	enses	Arrests	
Group "A" Offenses	# Reported	# Cleared	Adult	Juvenile
Murder	0	0	0	0
Negligent Manslaughter	0	0	0	0
Forcible Rape	0	0	0	0
Robbery	1	0	0	0
Aggravated Assault	1	1	0	1
Burglary	3	1	1	0
Larcenv	13	8	3	5
Motor Vehicle Theft	3	2	3	0
Arson	0	0	0	0
Simple Assault	8	8	4	4
Intimidation	0	0	0	0
Bribery	0	0	0	0
Counterfeiting/Forgerv	0	0	0	C
Vandalism	3	2	1	C
Drug/Narcotics	6	6	2	1
Drug Equipment	7	7	2	2
Embezzlement	0	0	0	0
Extortion/Blackmail	0	0	0	C
Fraud	0	0	0	C
Gambling	0	0	0	C
Kidnaping	0	0	0	C
Pornography	0	0	0	C
Prostitution	0	0	0	C
Forcible Sodomy	0	0	0	C
Sexual Assault w/Object	0	0	0	C
Forcible Fondling	0	0	0	C
Incest	0	0	0	C
Statutory Rape	0	0	0	C
Stolen Property	0	0	0	C
Weapon Law Violation	3	3	0	(7)
Total Group "A"	48	38	16	16

Population:

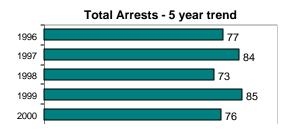
County:

1,754

Bonner

#### Total Offenses - 5 year trend





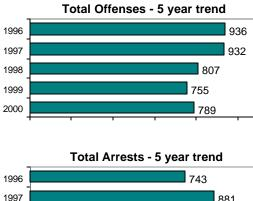
	Arrests		
Group "B" Arrests	Adult	Juvenile	
Bad Checks	0	0	
Curfew/Vagrancy	0	0	
Disorderly Conduct	2	0	
DUI	16	0	
Drunkenness	1	0	
Family Offense-nonviolent	0	0	
Liquor Law Violation	3	0	
Peeping Tom	0	0	
Runaways	0	0	
Trespass	0	0	
All Other Offenses	1	21	
Total Group "B"	23	21	

### **Sandpoint Police Department**

Population: County:

6,835 Bonner

201113/ <u>311117</u> 3		h	Offe	enses	Arr	ests
		Group "A" Offenses	# Reported	# Cleared	Adult	Juvenile
		Murder	0	0	0	0
Offense Overview		Negligent Manslaughter	0	0	0	0
<ul> <li>Offense total</li> </ul>	789	Forcible Rape	5	1	2	0
% change from 1999	4.5	Robbery	1	0	0	0
<ul> <li># of cleared offenses</li> </ul>	267	Aggravated Assault	10	7	6	1
Percent cleared	33.8	Burglary	69	7	3	3
		Larceny	254	38	22	26
<ul> <li>Group "A" Crime Rate</li> </ul>		Motor Vehicle Theft	16	0	0	0
per 100,000 population	11543.5	Arson	0	0	0	0
		Simple Assault	128	76	49	12
<ul> <li>Summary based reporting</li> </ul>	ı	Intimidation	3	0	0	0
crime rate per 100,000		Bribery	0	0	0	0
population is calculated		Counterfeiting/Forgerv	9	4	4	0
for other state crime		Vandalism	143	8	4	2
comparisons only.	5193.9	Drug/Narcotics	65	60	48	7
		Drug Equipment	63	59	24	2
		Embezzlement	2	2	0	0
		Extortion/Blackmail	0	0	0	0
Arrest Overview		Fraud	5	0	0	0
<ul> <li>Arrest total</li> </ul>	820	Gambling	0	0	0	0
% change from 1999	-8.4	Kidnaping	0	0	0	0
<ul> <li>Adult arrest total</li> </ul>	666	Pornography	1	0	0	0
<ul> <li>Juvenile arrest total</li> </ul>	154	Prostitution	0	0	0	0
		Forcible Sodomy	0	0	0	0
<ul> <li>Arrest Rate per</li> </ul>		Sexual Assault w/Object	0	0	0	0
100,000 population	11997.1	Forcible Fondling	12	2	1	0
		Incest	0	0	0	0
		Statutory Rape	1	1	0	0
		Stolen Property	0	0	0	0
		Weapon Law Violation	2	2	2	0
		Total Group "A"	789	267	165	53





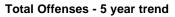
	Arrests				
Group "B" Arrests	Adult	Juvenile			
Bad Checks	0	0			
Curfew/Vagrancy	1	5			
Disorderly Conduct	14	1			
DUI	64	2			
Drunkenness	5	0			
Family Offense-nonviolent	1	0			
Liquor Law Violation	50	32			
Peeping Tom	0	0			
Runaways	0	0			
Trespass	3	1			
All Other Offenses	363	60			
Total Group "B"	501	101			

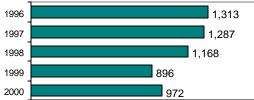
## **Bonner County Sheriff**

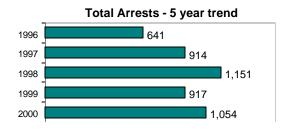
Population: County:

27,608 Bonner

			Offenses		Arre	ests
		Group "A" Offenses	# Reported # Cleared		Adult	Juvenile
		Murder	0	0	0	0
Offense Overview		Negligent Manslaughter	0	0	0	0
<ul> <li>Offense total</li> </ul>	972	Forcible Rape	6	1	3	0
% change from 1999	8.5	Robbery	1	0	0	0
• # of cleared offenses	302	Aggravated Assault	35	25	14	2
Percent cleared	31.1	Burglary	166	13	5	5
		Larcenv	257	27	17	7
<ul> <li>Group "A" Crime Rate</li> </ul>		Motor Vehicle Theft	38	4	0	2
per 100,000 population	3520.7	Arson	0	0	0	0
		Simple Assault	170	95	60	6
<ul> <li>Summary based reporting</li> </ul>		Intimidation	22	4	0	0
crime rate per 100,000		Bribery	0	0	0	0
population is calculated		Counterfeiting/Forgerv	3	0	1	0
for other state crime		Vandalism	114	10	6	0
comparisons only.	1821.9	Drug/Narcotics	53	53	32	1
1 5		Drug Equipment	53	53	19	3
		Embezzlement	1	0	0	0
		Extortion/Blackmail	0	0	0	0
Arrest Overview		Fraud	14	0	0	0
<ul> <li>Arrest total</li> </ul>	1,054	Gambling	0	0	0	0
% change from 1999	14.9	Kidnaping	1	0	0	0
<ul> <li>Adult arrest total</li> </ul>	975	Pornography	0	0	0	0
<ul> <li>Juvenile arrest total</li> </ul>	79	Prostitution	0	0	0	0
		Forcible Sodomy	0	0	0	0
<ul> <li>Arrest Rate per</li> </ul>		Sexual Assault w/Object	0	0	0	0
100,000 population	3817.7	Forcible Fondling	22	7	8	0
		Incest	2	1	0	0
		Statutory Rape	4	3	1	0
		Stolen Property	1	1	0	0
		Weapon Law Violation	9	5	1	0
		Total Group "A"	972	302	167	26







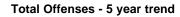
	Arrests		
Group "B" Arrests	Adult	Juvenile	
Bad Checks	0	0	
Curfew/Vagrancy	0	0	
Disorderly Conduct	5	0	
DUI	157	3	
Drunkenness	3	0	
Family Offense-nonviolent	0	0	
Liquor Law Violation	29	21	
Peeping Tom	0	0	
Runawavs	0	0	
Trespass	0	0	
All Other Offenses	614	29	
Total Group "B"	808	53	

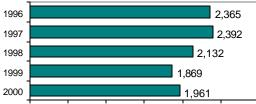
### **Bonner County Total**

Population:
County:

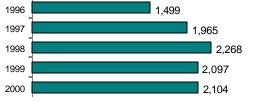
36,835 Bonner

		_	Offenses		Arrests	
		Group "A" Offenses	# Reported	# Cleared	Adult	Juvenile
		Murder	0	0	0	0
Offense Overview		Negligent Manslaughter	0	0	0	0
<ul> <li>Offense total</li> </ul>	1,961	Forcible Rape	11	2	5	0
% change from 1999	4.9	Robberv	3	0	0	0
• # of cleared offenses	671	Aggravated Assault	47	34	21	4
Percent cleared	34.2	Burglary	251	25	10	17
		Larceny	589	96	56	46
<ul> <li>Group "A" Crime Rate</li> </ul>		Motor Vehicle Theft	61	6	3	2
per 100,000 population	5323.7	Arson	0	0	0	0
		Simple Assault	331	198	122	24
<ul> <li>Summary based reporting</li> </ul>		Intimidation	29	5	0	0
crime rate per 100,000		Bribery	0	0	0	0
population is calculated		Counterfeiting/Forgerv	22	8	8	0
for other state crime		Vandalism	279	23	11	2
comparisons only.	2611.6	Drug/Narcotics	126	121	88	9
		Drug Equipment	128	124	46	7
		Embezzlement	3	2	0	0
		Extortion/Blackmail	0	0	0	0
Arrest Overview		Fraud	21	0	0	0
<ul> <li>Arrest total</li> </ul>	2,104	Gambling	0	0	0	0
% change from 1999	0.3	Kidnaping	2	1	0	0
<ul> <li>Adult arrest total</li> </ul>	1,808	Pornography	1	0	0	0
<ul> <li>Juvenile arrest total</li> </ul>	296	Prostitution	0	0	0	0
		Forcible Sodomy	0	0	0	0
<ul> <li>Arrest Rate per</li> </ul>		Sexual Assault w/Object	0	0	0	0
100,000 population	5712.0	Forcible Fondling	34	9	9	0
		Incest	2	1	0	0
		Statutory Rape	5	4	1	0
		Stolen Property	1	1	0	0
		Weapon Law Violation	15	11	4	3
		Total Group "A"	1,961	671	384	114









	Arrests			
Group "B" Arrests	Adult	Juvenile		
Bad Checks	0	0		
Curfew/Vagrancy	1	5		
Disorderly Conduct	22	1		
DUI	249	5		
Drunkenness	11	0		
Family Offense-nonviolent	1	0		
Liquor Law Violation	84	53		
Peeping Tom	0	0		
Runawavs	0	0		
Trespass	3	1		
All Other Offenses	1,053	117		
Total Group "B"	1.424	182		

#### **Idaho Falls Police Department**

	County
Offenses	

ľ

Population: y:

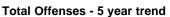
Arrests

50,730 Bonneville

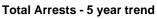
Juvenile

n

					/ / / /
		Group "A" Offenses	# Reported	# Cleared	Adult
		Murder	0	0	0
Offense Overview		Negligent Manslaughter	0	0	0
<ul> <li>Offense total</li> </ul>	5,422	Forcible Rape	20	10	2
% change from 1999	-1.5	Robberv	10	5	6
# of cleared offenses	2,100	Aggravated Assault	103	71	50
Percent cleared	38.7	Burglary	305	40	25
		Larceny	1.770	507	290
<ul> <li>Group "A" Crime Rate</li> </ul>		Motor Vehicle Theft	96	35	16
per 100,000 population	10688.0	Arson	17	10	0
		Simple Assault	1.028	554	285
<ul> <li>Summary based reporting</li> </ul>	a	Intimidation	46	14	7
crime rate per 100,000		Bribery	0	0	0
population is calculated		Counterfeiting/Forgerv	105	49	34
for other state crime		Vandalism	1,070	161	46
comparisons only.	4575.2	Drug/Narcotics	270	230	218
		Drug Equipment	286	270	133
		Embezzlement	12	6	7
		Extortion/Blackmail	0	0	0
Arrest Overview		Fraud	71	22	7
<ul> <li>Arrest total</li> </ul>	4,721	Gambling	0	0	0
% change from 1999	9.4	Kidnaping	9	5	6
<ul> <li>Adult arrest total</li> </ul>	3,232	Pornography	2	1	1
<ul> <li>Juvenile arrest total</li> </ul>	1,489	Prostitution	1	1	1
		Forcible Sodomy	1	0	0
<ul> <li>Arrest Rate per</li> </ul>		Sexual Assault w/Object	1	0	0
100,000 population	9306.1	Forcible Fondling	70	20	3
		Incest	0	0	0
		Statutory Rape	11	5	1
		Stolen Property	36	30	17
		Weapon Law Violation	82	54	25
		Total Group "A"	5,422	2,100	1,180









	Arrests		
Group "B" Arrests	Adult	Juvenile	
Bad Checks	9	0	
Curfew/Vagrancy	0	57	
Disorderly Conduct	139	54	
DUI	325	6	
Drunkenness	5	0	
Family Offense-nonviolent	0	2	
Liquor Law Violation	266	188	
Peeping Tom	0	0	
Runawavs	0	181	
Trespass	23	7	
All Other Offenses	1,285	281	
Total Group "B"	2.052	776	

### **Bonneville County Sheriff**

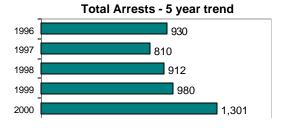
Population:
County:

31,792 Bonneville

			Offenses		Arrests	
		Group "A" Offenses	# Reported	# Cleared	Adult	Juvenile
		Murder	1	1	1	0
Offense Overview		Negligent Manslaughter	0	0	0	0
<ul> <li>Offense total</li> </ul>	1,719	Forcible Rape	22	6	4	2
% change from 1999	0.5	Robbery	2	1	2	1
• # of cleared offenses	556	Aggravated Assault	38	24	13	6
Percent cleared	32.3	Burglary	131	14	5	4
		Larceny	498	68	17	49
<ul> <li>Group "A" Crime Rate</li> </ul>		Motor Vehicle Theft	33	9	3	6
per 100,000 population	5407.0	Arson	7	5	1	7
		Simple Assault	292	164	85	36
<ul> <li>Summary based reporting</li> </ul>		Intimidation	22	4	2	0
crime rate per 100,000		Bribery	0	0	0	0
population is calculated		Counterfeiting/Forgerv	23	7	5	1
for other state crime		Vandalism	327	50	13	21
comparisons only.	2302.5	Drug/Narcotics	152	88	100	13
		Drug Equipment	63	54	14	8
		Embezzlement	5	3	1	0
		Extortion/Blackmail	0	0	0	0
Arrest Overview		Fraud	22	7	3	1
<ul> <li>Arrest total</li> </ul>	1,301	Gambling	0	0	0	0
% change from 1999	32.8	Kidnaping	7	3	4	0
<ul> <li>Adult arrest total</li> </ul>	983	Pornography	0	0	1	0
<ul> <li>Juvenile arrest total</li> </ul>	318	Prostitution	0	0	0	0
		Forcible Sodomy	0	0	0	0
<ul> <li>Arrest Rate per</li> </ul>		Sexual Assault w/Object	1	1	0	0
100,000 population	4092.2	Forcible Fondling	45	27	1	8
		Incest	0	0	0	0
		Statutory Rape	1	1	1	0
		Stolen Property	9	6	5	4
		Weapon Law Violation	18	13	2	4
		Total Group "A"	1,719	556	283	171







	Arrests		
Group "B" Arrests	Adult	Juvenile	
Bad Checks	3	0	
Curfew/Vagrancy	0	0	
Disorderly Conduct	7	2	
DUI	80	3	
Drunkenness	0	0	
Family Offense-nonviolent	13	0	
Liquor Law Violation	41	35	
Peeping Tom	1	0	
Runawavs	0	61	
Trespass	7	21	
All Other Offenses	548	25	
Total Group "B"	700	147	

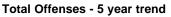
### **Bonneville County Total**

		- P

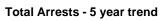
Population: County:

82,522 Bonneville

			Offe	enses	Arr	ests
		Group "A" Offenses	# Reported	# Cleared	Adult	Juvenile
		Murder	1	1	1	0
Offense Overview		Negligent Manslaughter	0	0	0	0
<ul> <li>Offense total</li> </ul>	7,141	Forcible Rape	42	16	6	3
% change from 1999	-1.0	Robberv	12	6	8	1
<ul> <li># of cleared offenses</li> </ul>	2,656	Aggravated Assault	141	95	63	19
Percent cleared	37.2	Burglary	436	54	30	31
		Larcenv	2.268	575	307	338
<ul> <li>Group "A" Crime Rate</li> </ul>		Motor Vehicle Theft	129	44	19	25
per 100,000 population	8653.4	Arson	24	15	1	12
		Simple Assault	1.320	718	370	175
<ul> <li>Summary based reporting</li> </ul>		Intimidation	68	18	9	1
crime rate per 100,000		Bribery	0	0	0	0
population is calculated		Counterfeiting/Forgerv	128	56	39	2
for other state crime		Vandalism	1,397	211	59	116
comparisons only.	3699.6	Drug/Narcotics	422	318	318	59
		Drug Equipment	349	324	147	33
		Embezzlement	17	9	8	1
		Extortion/Blackmail	0	0	0	0
Arrest Overview		Fraud	93	29	10	3
<ul> <li>Arrest total</li> </ul>	6,022	Gambling	0	0	0	0
% change from 1999	13.7	Kidnaping	16	8	10	4
<ul> <li>Adult arrest total</li> </ul>	4,215	Pornography	2	1	2	0
<ul> <li>Juvenile arrest total</li> </ul>	1,807	Prostitution	1	1	1	0
		Forcible Sodomy	1	0	0	0
<ul> <li>Arrest Rate per</li> </ul>		Sexual Assault w/Object	2	1	0	0
100,000 population	7297.4	Forcible Fondling	115	47	4	15
		Incest	0	0	0	0
		Statutory Rape	12	6	2	0
		Stolen Property	45	36	22	17
		Weapon Law Violation	100	67	27	29
		Total Group "A"	7,141	2,656	1,463	884









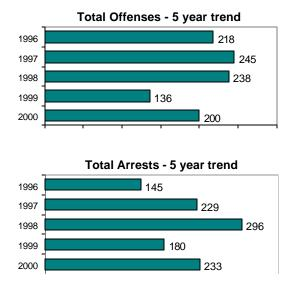
	Arrests		
Group "B" Arrests	Adult	Juvenile	
Bad Checks	12	0	
Curfew/Vagrancy	0	57	
Disorderly Conduct	146	56	
DUI	405	9	
Drunkenness	5	0	
Family Offense-nonviolent	13	2	
Liquor Law Violation	307	223	
Peeping Tom	1	0	
Runawavs	0	242	
Trespass	30	28	
All Other Offenses	1,833	306	
Total Group "B"	2.752	923	

# **Bonners Ferry Police Department**

Population:
County:

2,515 Boundary

			Offe	enses	Arr	ests
		Group "A" Offenses	# Reported	# Cleared	Adult	Juvenil
		Murder	0	0	0	
Offense Overview		Negligent Manslaughter	0	0	0	
<ul> <li>Offense total</li> </ul>	200	Forcible Rape	1	0	0	
% change from 1999	47.1	Robberv	0	0	0	
• # of cleared offenses	119	Aggravated Assault	6	6	5	
Percent cleared	59.5	Burglary	16	6	3	
		Larceny	62	19	12	
<ul> <li>Group "A" Crime Rate</li> </ul>		Motor Vehicle Theft	3	2	2	
per 100,000 population	7952.3	Arson	1	1	0	
		Simple Assault	19	18	12	
<ul> <li>Summary based reporting</li> </ul>		Intimidation	8	7	5	
crime rate per 100,000		Bribery	0	0	0	
population is calculated		Counterfeiting/Forgerv	3	1	1	
for other state crime		Vandalism	31	10	5	
comparisons only.	3538.8	Drug/Narcotics	17	17	15	
		Drug Equipment	19	19	2	
		Embezzlement	2	2	3	
		Extortion/Blackmail	0	0	0	
Arrest Overview		Fraud	6	6	5	
<ul> <li>Arrest total</li> </ul>	233	Gambling	0	0	0	
% change from 1999	29.4	Kidnaping	0	0	0	
<ul> <li>Adult arrest total</li> </ul>	177	Pornography	0	0	0	
<ul> <li>Juvenile arrest total</li> </ul>	56	Prostitution	0	0	0	
		Forcible Sodomy	0	0	0	
<ul> <li>Arrest Rate per</li> </ul>		Sexual Assault w/Object	0	0	0	
100,000 population	9264.4	Forcible Fondling	0	0	0	
· · ·		Incest	0	0	0	
		Statutory Rape	2	1	1	
		Stolen Property	1	1	1	
		Weapon Law Violation	3	3	0	
		Total Group "A"	200	119	72	



	Arrests		
Group "B" Arrests	Adult	Juvenile	
Bad Checks	5	1	
Curfew/Vagrancy	0	1	
Disorderly Conduct	4	0	
DUI	30	4	
Drunkenness	2	0	
Family Offense-nonviolent	8	0	
Liquor Law Violation	3	0	
Peeping Tom	0	0	
Runaways	0	4	
Trespass	0	0	
All Other Offenses	53	12	
Total Group "B"	105	22	

#### **Boundary County Sheriff**

188

90

47.9

2555.7

938.0

Fraud

Incest

Gambling

Kidnaping

Pornography Prostitution

Forcible Sodomy

Forcible Fondling

Statutory Rape

Stolen Property

Total Group "A"

Weapon Law Violation

Sexual Assault w/Object

-20.3

	Offenses		Arrests	
Group "A" Offenses	# Reported	# Cleared	Adult	Juvenile
Murder	0	0	0	0
Negligent Manslaughter	0	0	0	0
Forcible Rape	0	0	0	0
Robbery	0	0	0	0
Aggravated Assault	6	6	3	0
Burglary	31	3	0	0
Larcenv	30	2	1	0
Motor Vehicle Theft	1	1	0	2
Arson	1	1	0	0
Simple Assault	38	30	13	1
Intimidation	9	8	1	0
Bribery	0	0	0	0
Counterfeiting/Forgery	0	0	0	0
Vandalism	30	3	1	0
Drug/Narcotics	16	16	19	0
Drug Equipment	10	8	2	0
Embezzlement	1	1	0	0
Extortion/Blackmail	0	0	0	0

n

0

8

Ω

0

188

#### **Arrest Overview**

• Offense Overview

• % change from 1999

• # of cleared offenses

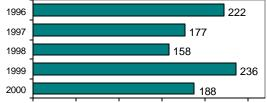
 Group "A" Crime Rate per 100,000 population

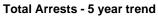
comparisons only.

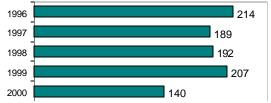
 Summary based reporting crime rate per 100,000 population is calculated for other state crime

Percent cleared

<ul> <li>Arrest total</li> </ul>	140
% change from 1999	-32.4
<ul> <li>Adult arrest total</li> </ul>	118
<ul> <li>Juvenile arrest total</li> </ul>	22
<ul> <li>Arrest Rate per</li> </ul>	
100,000 population	1903.2







	Arrests		
Group "B" Arrests	Adult Juven		
Bad Checks	0	0	
Curfew/Vagrancy	0	0	
Disorderly Conduct	0	0	
DUI	33	1	
Drunkenness	0	0	
Family Offense-nonviolent	0	0	
Liquor Law Violation	2	0	
Peeping Tom	0	0	
Runawavs	0	12	
Trespass	0	0	
All Other Offenses	41	4	
Total Group "B"	76	17	

\_\_\_\_\_

Idaho Reporting Agencies

Population: County: 7,356 Boundary

0

0

1

0

0

0

0

1

0

0

0

0

5

0

0

0

0

0

0

0

1

0

0

0

1

42

0

0

0

0

0

8

0

0

0

1

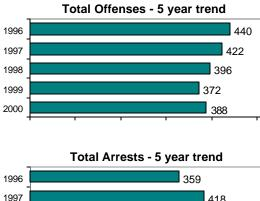
90

## **Boundary County Total**

Population:
0

9,871

Duninaly	CUL	IIILY TULAI		Cou	inty:	Boundary
			Offe	enses	Arr	ests
		<u>Group "A" Offenses</u>	# Reported	# Cleared	Adult	Juvenile
		Murder	0	0	0	0
Offense Overview		Negligent Manslaughter	0	0	0	0
<ul> <li>Offense total</li> </ul>	388	Forcible Rape	1	0	0	0
% change from 1999	4.3	Robbery	0	0	0	0
<ul> <li># of cleared offenses</li> </ul>	209	Aggravated Assault	12	12	8	1
Percent cleared	53.9	Burglary	47	9	3	8
		Larceny	92	21	13	9
<ul> <li>Group "A" Crime Rate</li> </ul>		Motor Vehicle Theft	4	3	2	2
per 100,000 population	3930.7	Arson	2	2	0	0
		Simple Assault	57	48	25	6
<ul> <li>Summary based reporting</li> </ul>		Intimidation	17	15	6	1
crime rate per 100,000		Bribery	0	0	0	0
population is calculated		Counterfeiting/Forgery	3	1	1	0
for other state crime		Vandalism	61	13	6	1
comparisons only.	1600.6	Drug/Narcotics	33	33	34	2
		Drug Equipment	29	27	4	5
		Embezzlement	3	3	3	0
		Extortion/Blackmail	0	0	0	0
Arrest Overview		Fraud	11	7	5	0
<ul> <li>Arrest total</li> </ul>	373	Gambling	0	0	0	0
% change from 1999	-3.6	Kidnaping	1	1	0	1
<ul> <li>Adult arrest total</li> </ul>	295	Pornography	0	0	0	0
<ul> <li>Juvenile arrest total</li> </ul>	78	Prostitution	0	0	0	0
		Forcible Sodomy	0	0	0	0
<ul> <li>Arrest Rate per</li> </ul>		Sexual Assault w/Object	0	0	0	0
100,000 population	3778.7	Forcible Fondling	8	8	1	1
		Incest	0	0	0	0
		Statutory Rape	2	1	1	0
		Stolen Property	1	1	1	0
		Weapon Law Violation	4	4	1	2
		Total Group "A"	388	209	114	39

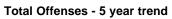


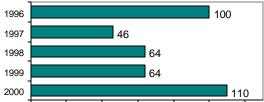


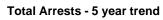
	Arrests		
Group "B" Arrests	Adult	Juvenile	
Bad Checks	5	1	
Curfew/Vagrancy	0	1	
Disorderly Conduct	4	0	
DUI	63	5	
Drunkenness	2	0	
Family Offense-nonviolent	8	0	
Liquor Law Violation	5	0	
Peeping Tom	0	0	
Runawavs	0	16	
Trespass	0	0	
All Other Offenses	94	16	
Total Group "B"	181	39	

Idaho Reporting Agencies

Butte County S	Sheriff	- County Total		Popul Cou	ation: inty:	2,899 Butte
			Offe	enses	Arr	ests
		Group "A" Offenses	# Reported	# Cleared	Adult	Juvenile
		Murder	0	0	0	0
Offense Overview		Negligent Manslaughter	0	0	0	0
<ul> <li>Offense total</li> </ul>	110	Forcible Rape	3	3	0	0
% change from 1999	71.9	Robbery	0	0	0	0
<ul> <li># of cleared offenses</li> </ul>	57	Aggravated Assault	9	8	3	0
Percent cleared	51.8	Burglary	4	1	0	0
		Larceny	22	6	3	0
<ul> <li>Group "A" Crime Rate</li> </ul>		Motor Vehicle Theft	1	0	0	0
per 100,000 population	3794.4	Arson	0	0	0	0
		Simple Assault	8	4	4	0
<ul> <li>Summary based reporting</li> </ul>		Intimidation	9	8	1	0
crime rate per 100,000		Bribery	0	0	0	0
population is calculated		Counterfeiting/Forgery	1	1	1	0
for other state crime		Vandalism	37	11	0	0
comparisons only.	1345.3	Drug/Narcotics	8	8	7	0
		Drug Equipment	6	6	2	0
		Embezzlement	0	0	0	0
		Extortion/Blackmail	0	0	0	0
Arrest Overview		Fraud	2	1	0	0
<ul> <li>Arrest total</li> </ul>	103	Gambling	0	0	0	0
% change from 1999	30.4	Kidnaping	0	0	0	0
<ul> <li>Adult arrest total</li> </ul>	68	Pornography	0	0	0	0
<ul> <li>Juvenile arrest total</li> </ul>	35	Prostitution	0	0	0	0
		Forcible Sodomy	0	0	0	0
<ul> <li>Arrest Rate per</li> </ul>		Sexual Assault w/Object	0	0	0	0
100,000 population	3552.9	Forcible Fondling	0	0	0	0
		Incest	0	0	0	0
		Statutory Rape	0	0	0	0
		Stolen Property	0	0	0	0
		Weapon Law Violation	0	0	0	0
		Total Group "A"	110	57	21	0



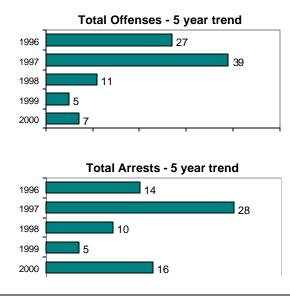






	Arrests		
Group "B" Arrests	Adult	Juvenile	
Bad Checks	0	0	
Curfew/Vagrancy	0	0	
Disorderly Conduct	4	1	
DUI	11	0	
Drunkenness	17	9	
Family Offense-nonviolent	0	0	
Liquor Law Violation	14	21	
Peeping Tom	0	0	
Runawavs	0	3	
Trespass	0	0	
All Other Offenses	1	1	
Total Group "B"	47	35	

Comos Country	Charle	County Total		Popul	ation:	991
Camas County	<b>JIIEIII</b>	f - County Total		Cou	inty:	Camas
eauna eastur		a constant	Offe	enses	Arr	ests
		Group "A" Offenses	# Reported	# Cleared	Adult	Juvenile
		Murder	0	0	0	0
Offense Overview		Negligent Manslaughter	0	0	0	0
<ul> <li>Offense total</li> </ul>	7	Forcible Rape	0	0	0	0
% change from 1999	40.0	Robbery	0	0	0	0
<ul> <li># of cleared offenses</li> </ul>	4	Aggravated Assault	0	0	0	0
Percent cleared	57.1	Burglary	2	0	0	0
		Larceny	0	0	0	0
<ul> <li>Group "A" Crime Rate</li> </ul>		Motor Vehicle Theft	1	1	0	2
per 100,000 population	706.4	Arson	0	0	0	0
		Simple Assault	3	3	3	0
<ul> <li>Summary based reporting</li> </ul>		Intimidation	0	0	0	0
crime rate per 100,000		Bribery	0	0	0	0
population is calculated		Counterfeiting/Forgery	0	0	0	0
for other state crime		Vandalism	1	0	0	0
comparisons only.	302.7	Drug/Narcotics	0	0	0	0
,,,,,,,,,,,,,,,,,,,,,,,,,,,,,,,,,,,,,,,		Drug Equipment	0	0	0	0
		Embezzlement	0	0	0	0
		Extortion/Blackmail	0	0	0	0
Arrest Overview		Fraud	0	0	0	0
Arrest total	16	Gambling	0	0	0	0
<ul> <li>% change from 1999</li> </ul>	220.0	Kidnaping	0	0	0	0
<ul> <li>Adult arrest total</li> </ul>	14	Pornography	0	0	0	0
<ul> <li>Juvenile arrest total</li> </ul>	2	Prostitution	0	0	0	0
	-	Forcible Sodomy	0	0	0	0
<ul> <li>Arrest Rate per</li> </ul>		Sexual Assault w/Object	0	0	0	0
100,000 population	1614.5	Forcible Fondling	0	0	0	0
	101110	Incest	0	0	0	0
		Statutory Rape	0	0	0	0
		Stolen Property	0	0	0	0
		Weapon Law Violation	0	0	0	0
		Total Group "A"	7	4	3	2



	Arrests		
Group "B" Arrests	Adult	Juvenile	
Bad Checks	0	0	
Curfew/Vagrancy	0	0	
Disorderly Conduct	0	0	
DUI	10	0	
Drunkenness	0	0	
Family Offense-nonviolent	1	0	
Liquor Law Violation	0	0	
Peeping Tom	0	0	
Runawavs	0	0	
Trespass	0	0	
All Other Offenses	0	0	
Total Group "B"	11	0	

Idaho Reporting Agencies

### **Caldwell Police Department**

3,142

1,193

38.0

12100.0

6057.7

9.4

	Offenses		Arrests	
Group "A" Offenses	# Reported	# Cleared	Adult	Juvenile
Murder	1	1	1	0
Negligent Manslaughter	0	0	0	0
Forcible Rape	13	6	1	0
Robbery	9	3	0	0
Aggravated Assault	113	57	25	4
Burglary	224	30	22	10
Larceny	1.102	204	84	73
Motor Vehicle Theft	101	30	0	0
Arson	10	0	0	0
Simple Assault	432	384	144	7
Intimidation	11	9	1	0
Bribery	0	0	0	0
Counterfeiting/Forgerv	79	33	12	0
Vandalism	687	131	20	25
Drug/Narcotics	113	113	75	24
Drug Equipment	105	104	42	2
Embezzlement	1	0	0	0

Population:

County:

25,967

Canyon

#### **Arrest Overview**

**Offense Overview** 

• % change from 1999

• # of cleared offenses

• Group "A" Crime Rate

comparisons only.

per 100,000 population

 Summary based reporting crime rate per 100,000 population is calculated for other state crime

Percent cleared

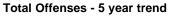
Offense total

<ul> <li>Arrest total</li> </ul>	1,973
% change from 1999	-14.7
<ul> <li>Adult arrest total</li> </ul>	1,404
<ul> <li>Juvenile arrest total</li> </ul>	569

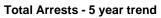
```
    Arrest Rate per

  100,000 population
                                7598.1
```

101	00	0	0
10	0	0	0
432	384	144	7
11	9	1	0
0	0	0	0
79	33	12	0
687	131	20	25
113	113	75	24
105	104	42	2
1	0	0	0
0	0	0	0
33	18	1	0
0	0	0	0
5	4	1	0
1	0	0	0
0	0	0	0
1	1	0	0
0	0	0	0
22	15	2	1
0	0	0	0
7	4	0	0
39	15	3	2
33	31	8	7
3,142	1,193	442	155
	$ \begin{array}{r} 10\\ 432\\ 11\\ 0\\ 79\\ 687\\ 113\\ 105\\ 1\\ 0\\ 33\\ 0\\ 5\\ 1\\ 0\\ 1\\ 0\\ 22\\ 0\\ 7\\ 39\\ 33 \end{array} $	$\begin{array}{c ccccccccccccccccccccccccccccccccccc$	$\begin{array}{c ccccccccccccccccccccccccccccccccccc$










	Arrests		
Group "B" Arrests	Adult Juven		
Bad Checks	3	0	
Curfew/Vagrancy	3	90	
Disorderly Conduct	58	9	
DUI	138	5	
Drunkenness	3	0	
Family Offense-nonviolent	47	0	
Liquor Law Violation	107	67	
Peeping Tom	0	0	
Runawavs	0	119	
Trespass	7	10	
All Other Offenses	596	114	
Total Group "B"	962	414	

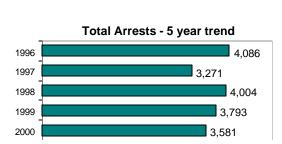
# Nampa Police Department

Population:
County:

51,867 Canyon

			Offe	enses	Arr	ests
		Group "A" Offenses	# Reported	# Cleared	Adult	Juvenile
		Murder	0	0	0	0
Offense Overview		Negligent Manslaughter	0	0	0	0
<ul> <li>Offense total</li> </ul>	5,299	Forcible Rape	30	17	7	2
% change from 1999	3.7	Robbery	12	10	9	1
<ul> <li># of cleared offenses</li> </ul>	2,102	Aggravated Assault	163	124	55	28
Percent cleared	39.7	Burglary	372	56	31	38
		Larceny	2.083	556	260	325
<ul> <li>Group "A" Crime Rate</li> </ul>		Motor Vehicle Theft	129	28	13	7
per 100,000 population	10216.5	Arson	8	0	0	0
		Simple Assault	752	545	354	127
<ul> <li>Summary based reporting</li> </ul>		Intimidation	70	19	11	1
crime rate per 100,000		Bribery	0	0	0	0
population is calculated		Counterfeiting/Forgerv	118	60	57	5
for other state crime		Vandalism	930	188	54	81
comparisons only.	5392.6	Drug/Narcotics	145	136	91	53
		Drug Equipment	166	164	66	25
		Embezzlement	19	15	8	7
		Extortion/Blackmail	0	0	0	0
Arrest Overview		Fraud	62	32	17	5
<ul> <li>Arrest total</li> </ul>	3,581	Gambling	0	0	0	0
% change from 1999	-5.6	Kidnaping	27	7	0	0
<ul> <li>Adult arrest total</li> </ul>	2,274	Pornography	2	0	0	0
<ul> <li>Juvenile arrest total</li> </ul>	1,307	Prostitution	0	0	0	0
		Forcible Sodomy	0	0	0	0
<ul> <li>Arrest Rate per</li> </ul>		Sexual Assault w/Object	2	0	0	0
100,000 population	6904.2	Forcible Fondling	54	29	10	3
		Incest	0	0	0	0
		Statutory Rape	2	1	1	0
		Stolen Property	25	24	14	8
		Weapon Law Violation	128	91	49	32
		Total Group "A"	5,299	2,102	1,107	748





	Arrests		
Group "B" Arrests	Adult	Juvenile	
Bad Checks	14	0	
Curfew/Vagrancy	1	72	
Disorderly Conduct	73	59	
DUI	224	7	
Drunkenness	8	0	
Family Offense-nonviolent	9	1	
Liquor Law Violation	135	75	
Peeping Tom	5	0	
Runawavs	0	152	
Trespass	22	16	
All Other Offenses	676	177	
Total Group "B"	1.167	559	

#### Parma Police Department

Total Group "A"

**Offense Overview** • Offense total

• % change from 1999

• # of cleared offenses

• Group "A" Crime Rate per 100,000 population

comparisons only.

• % change from 1999

· Juvenile arrest total

• Adult arrest total

 Arrest Rate per 100,000 population

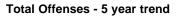
**Arrest Overview** Arrest total

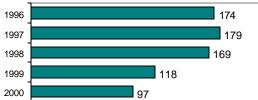
 Summary based reporting crime rate per 100,000 population is calculated for other state crime

Percent cleared

	_		Offenses		Arrests	
	Group "A" Offenses	# Reported	# Cleared	Adult	Juvenile	
	Murder	0	0	0	0	
	Negligent Manslaughter	0	0	0	0	
97	Forcible Rape	0	0	0	0	
-17.8	Robbery	0	0	0	0	
48	Aggravated Assault	0	0	0	0	
49.5	Burglary	14	2	3	0	
	Larceny	26	13	2	11	
	Motor Vehicle Theft	5	1	0	2	
5477.1	Arson	1	0	0	0	
	Simple Assault	14	13	14	1	
	Intimidation	1	1	1	0	
	Bribery	0	0	0	0	
	Counterfeiting/Forgery	3	1	1	0	
	Vandalism	16	4	2	2	
2597.4	Drug/Narcotics	5	4	4	0	
	Drug Equipment	7	6	3	0	
	Embezzlement	0	0	0	0	
	Extortion/Blackmail	0	0	0	0	
	Fraud	1	1	0	0	
107	Gambling	0	0	0	0	
9.2	Kidnaping	0	0	0	0	
73	Pornography	0	0	0	0	
34	Prostitution	0	0	0	0	
	Forcible Sodomy	0	0	0	0	
	Sexual Assault w/Object	0	0	0	0	
6041.8	Forcible Fondling	2	0	0	0	
	Incest	0	0	0	0	
	Statutory Rape	0	0	0	0	
	Stolen Property	1	1	0	1	
	Weapon Law Violation	1	1	0	0	

97









	Arrests		
Group "B" Arrests	Adult	Juvenile	
Bad Checks	0	0	
Curfew/Vagrancy	0	4	
Disorderly Conduct	1	2	
DUI	23	0	
Drunkenness	0	0	
Family Offense-nonviolent	0	0	
Liquor Law Violation	4	3	
Peeping Tom	0	0	
Runawavs	0	0	
Trespass	1	0	
All Other Offenses	14	8	
Total Group "B"	43	17	

48

30

17

Population:

County:

1,771

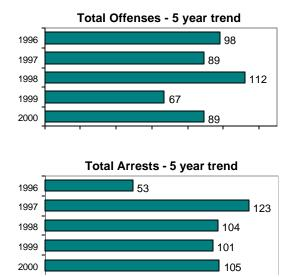
Canyon

## **Wilder Police Department**

Population:	
County:	

1,462 Canyon

			Offenses		Arrests	
		Group "A" Offenses	# Reported	# Cleared	Adult	Juvenile
		Murder	0	0	0	0
Offense Overview		Negligent Manslaughter	0	0	0	0
<ul> <li>Offense total</li> </ul>	89	Forcible Rape	0	0	0	0
% change from 1999	32.8	Robbery	0	0	0	0
<ul> <li># of cleared offenses</li> </ul>	43	Aggravated Assault	4	3	2	2
Percent cleared	48.3	Burglary	2	1	1	0
		Larceny	23	3	0	0
Group "A" Crime Rate		Motor Vehicle Theft	1	1	0	1
per 100,000 population	6087.6	Arson	0	0	0	0
		Simple Assault	12	10	6	1
<ul> <li>Summary based reporting</li> </ul>		Intimidation	3	3	1	1
crime rate per 100,000		Bribery	0	0	0	0
population is calculated		Counterfeiting/Forgery	1	1	1	0
for other state crime		Vandalism	24	3	0	2
comparisons only.	2052.0	Drug/Narcotics	7	7	5	0
		Drug Equipment	7	7	2	1
		Embezzlement	0	0	0	0
		Extortion/Blackmail	0	0	0	0
Arrest Overview		Fraud	1	0	0	0
<ul> <li>Arrest total</li> </ul>	105	Gambling	0	0	0	0
% change from 1999	4.0	Kidnaping	0	0	0	0
<ul> <li>Adult arrest total</li> </ul>	94	Pornography	0	0	0	0
<ul> <li>Juvenile arrest total</li> </ul>	11	Prostitution	0	0	0	0
		Forcible Sodomy	0	0	0	0
<ul> <li>Arrest Rate per</li> </ul>		Sexual Assault w/Object	0	0	0	0
100,000 population	7181.9	Forcible Fondling	0	0	0	0
		Incest	0	0	0	0
		Statutory Rape	1	1	0	0
		Stolen Property	2	2	1	1
		Weapon Law Violation	1	1	0	0
		Total Group "A"	89	43	19	9



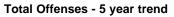
	1		
	Arrests		
Group "B" Arrests	Adult	Juvenile	
Bad Checks	0	0	
Curfew/Vagrancy	0	1	
Disorderly Conduct	0	0	
DUI	29	0	
Drunkenness	0	0	
Family Offense-nonviolent	1	0	
Liquor Law Violation	6	0	
Peeping Tom	0	0	
Runaways	0	0	
Trespass	0	0	
All Other Offenses	39	1	
Total Group "B"	75	2	

### **Canyon County Sheriff**

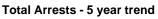
Population:	
County:	

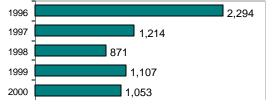
50,374 Canyon

-			Offenses		Arre	ests
		Group "A" Offenses	# Reported	# Cleared	Adult	Juvenile
		Murder	1	0	0	0
Offense Overview		Negligent Manslaughter	0	0	0	0
<ul> <li>Offense total</li> </ul>	2,049	Forcible Rape	11	5	2	0
% change from 1999	6.3	Robberv	4	1	0	0
• # of cleared offenses	741	Aggravated Assault	77	49	34	4
Percent cleared	36.2	Burglary	285	47	30	27
		Larceny	507	64	24	13
<ul> <li>Group "A" Crime Rate</li> </ul>		Motor Vehicle Theft	71	19	6	7
per 100,000 population	4067.6	Arson	10	4	2	1
		Simple Assault	274	166	73	27
• Summary based reporting		Intimidation	61	13	0	2
crime rate per 100,000		Bribery	0	0	0	0
population is calculated		Counterfeiting/Forgerv	19	12	7	0
for other state crime		Vandalism	360	60	8	12
comparisons only.	1917.7	Drug/Narcotics	150	132	105	17
		Drug Equipment	111	101	21	5
		Embezzlement	3	0	0	0
		Extortion/Blackmail	1	1	0	0
Arrest Overview		Fraud	20	10	6	0
<ul> <li>Arrest total</li> </ul>	1,053	Gambling	0	0	0	0
% change from 1999	-4.9	Kidnaping	14	9	3	0
<ul> <li>Adult arrest total</li> </ul>	770	Pornography	3	1	0	1
<ul> <li>Juvenile arrest total</li> </ul>	283	Prostitution	0	0	0	0
		Forcible Sodomy	0	0	0	0
<ul> <li>Arrest Rate per</li> </ul>		Sexual Assault w/Object	0	0	0	0
100,000 population	2090.4	Forcible Fondling	24	15	7	2
		Incest	0	0	0	0
		Statutory Rape	9	6	0	0
		Stolen Property	9	8	6	2
		Weapon Law Violation	25	18	7	2
		Total Group "A"	2,049	741	341	122







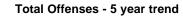


	Arrests		
Group "B" Arrests	Adult	Juvenile	
Bad Checks	12	1	
Curfew/Vagrancy	1	15	
Disorderly Conduct	7	5	
DUI	294	11	
Drunkenness	5	3	
Family Offense-nonviolent	12	2	
Liquor Law Violation	26	13	
Peeping Tom	0	0	
Runawavs	0	93	
Trespass	13	3	
All Other Offenses	59	15	
Total Group "B"	429	161	

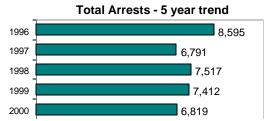
## **Canyon County Total**

Population: County: 131,441 Canyon

			Offe	enses	Arr	ests
		Group "A" Offenses	# Reported	# Cleared	Adult	Juvenile
		Murder	2	1	1	0
Offense Overview		Negligent Manslaughter	0	0	0	0
<ul> <li>Offense total</li> </ul>	10,676	Forcible Rape	54	28	10	2
% change from 1999	5.8	Robberv	25	14	9	1
• # of cleared offenses	4,127	Aggravated Assault	357	233	116	38
Percent cleared	38.7	Burglary	897	136	87	75
		Larceny	3.741	840	370	422
<ul> <li>Group "A" Crime Rate</li> </ul>		Motor Vehicle Theft	307	79	19	17
per 100,000 population	8122.3	Arson	29	4	2	1
		Simple Assault	1.484	1.118	591	163
<ul> <li>Summary based reporting</li> </ul>		Intimidation	146	45	14	4
crime rate per 100,000		Bribery	0	0	0	0
population is calculated		Counterfeiting/Forgery	220	107	78	5
for other state crime		Vandalism	2,017	386	84	122
comparisons only.	4117.4	Drug/Narcotics	420	392	280	94
1		Drug Equipment	396	382	134	33
		Embezzlement	23	15	8	7
		Extortion/Blackmail	1	1	0	0
Arrest Overview		Fraud	117	61	24	5
<ul> <li>Arrest total</li> </ul>	6,819	Gambling	0	0	0	0
% change from 1999	-8.0	Kidnaping	46	20	4	0
<ul> <li>Adult arrest total</li> </ul>	4,615	Pornography	6	1	0	1
<ul> <li>Juvenile arrest total</li> </ul>	2,204	Prostitution	0	0	0	0
		Forcible Sodomy	1	1	0	0
<ul> <li>Arrest Rate per</li> </ul>		Sexual Assault w/Object	2	0	0	0
100,000 population	5187.9	Forcible Fondling	102	59	19	6
		Incest	0	0	0	0
		Statutory Rape	19	12	1	0
		Stolen Property	76	50	24	14
		Weapon Law Violation	188	142	64	41
		Total Group "A"	10,676	4,127	1,939	1,051







	Arrests		
Group "B" Arrests	Adult	Juvenile	
Bad Checks	29	1	
Curfew/Vagrancy	5	182	
Disorderly Conduct	139	75	
DUI	708	23	
Drunkenness	16	3	
Family Offense-nonviolent	69	3	
Liquor Law Violation	278	158	
Peeping Tom	5	0	
Runawavs	0	364	
Trespass	43	29	
All Other Offenses	1,384	315	
Total Group "B"	2.676	1.153	

#### **Soda Springs Police Department**

250

3.3

183

73.2

7394.3

2070.4

341

-7.1

265

76

10085.8

• Offense Overview

• % change from 1999

• # of cleared offenses

 Group "A" Crime Rate per 100,000 population

 Summary based reporting crime rate per 100,000 population is calculated for other state crime comparisons only.

Percent cleared

Arrest OverviewArrest total

• % change from 1999

· Juvenile arrest total

• Adult arrest total

 Arrest Rate per 100,000 population

	Offenses		Arr	ests
Group "A" Offenses	# Reported	# Cleared	Adult	Juvenile
Murder	0	0	0	0
Negligent Manslaughter	0	0	0	0
Forcible Rape	0	0	0	0
Robbery	0	0	0	0
Aggravated Assault	4	4	2	1
Burglary	7	3	2	0
Larceny	52	13	3	0
Motor Vehicle Theft	7	1	0	2
Arson	0	0	0	0
Simple Assault	12	11	6	0
Intimidation	0	0	0	0
Bribery	0	0	0	0
Counterfeiting/Forgerv	0	0	0	0
Vandalism	19	7	3	4
Drug/Narcotics	82	80	76	16
Drug Equipment	58	56	21	7
Embezzlement	0	0	0	0
Extortion/Blackmail	0	0	0	0
Fraud	0	0	0	0
Gambling	0	0	0	0
Kidnaping	0	0	0	0
Pornography	0	0	0	0
Prostitution	0	0	0	0
Forcible Sodomy	0	0	0	0
Sexual Assault w/Object	0	0	0	0
Forcible Fondling	1	1	0	1
Incest	0	0	0	0
Statutory Rape	0	0	0	0
Stolen Property	2	2	1	0
Weapon Law Violation	6	5	2	1
Total Group "A"	250	183	116	32

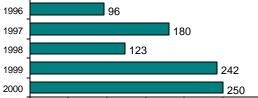
Population:

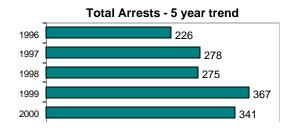
County:

3,381

Caribou








	Arrests		
Group "B" Arrests	Adult	Juvenile	
Bad Checks	0	0	
Curfew/Vagrancy	0	2	
Disorderly Conduct	6	0	
DUI	31	0	
Drunkenness	0	0	
Family Offense-nonviolent	0	0	
Liquor Law Violation	12	32	
Peeping Tom	0	0	
Runaways	0	3	
Trespass	0	1	
All Other Offenses	100	6	
Total Group "B"	149	44	

## **Caribou County Sheriff**

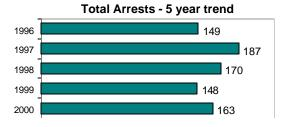
Population:
County:

3,923 Caribou

			Offe	enses	Arr	ests
		Group "A" Offenses	# Reported	# Cleared	Adult	Juvenile
		Murder	0	0	0	0
Offense Overview		Negligent Manslaughter	0	0	0	0
<ul> <li>Offense total</li> </ul>	149	Forcible Rape	0	0	0	0
% change from 1999	46.1	Robbery	0	0	0	0
• # of cleared offenses	65	Aggravated Assault	4	2	2	0
Percent cleared	43.6	Burglary	12	0	0	0
		Larceny	31	5	2	1
<ul> <li>Group "A" Crime Rate</li> </ul>		Motor Vehicle Theft	4	3	2	0
per 100,000 population	3798.1	Arson	0	0	0	0
• • • •		Simple Assault	24	24	17	3
<ul> <li>Summary based reporting</li> </ul>		Intimidation	0	0	0	0
crime rate per 100,000		Bribery	0	0	0	0
population is calculated		Counterfeiting/Forgerv	1	0	0	0
for other state crime		Vandalism	46	7	5	0
comparisons only.	1300.0	Drug/Narcotics	15	15	20	6
		Drug Equipment	7	7	3	0
		Embezzlement	0	0	0	0
		Extortion/Blackmail	0	0	0	0
Arrest Overview		Fraud	1	0	0	0
<ul> <li>Arrest total</li> </ul>	163	Gambling	0	0	0	0
% change from 1999	10.1	Kidnaping	0	0	0	0
<ul> <li>Adult arrest total</li> </ul>	132	Pornography	0	0	0	0
<ul> <li>Juvenile arrest total</li> </ul>	31	Prostitution	0	0	0	0
		Forcible Sodomy	0	0	0	0
<ul> <li>Arrest Rate per</li> </ul>		Sexual Assault w/Object	0	0	0	0
100,000 population	4155.0	Forcible Fondling	2	1	2	0
		Incest	0	0	0	0
		Statutory Rape	0	0	0	0
		Stolen Property	0	0	0	0
		Weapon Law Violation	2	1	0	0
		Total Group "A"	149	65	53	10



1997	150	)
1998		169
1999	102	
2000	149	)



	Arrests		
Group "B" Arrests	Adult	Juvenile	
Bad Checks	0	0	
Curfew/Vagrancy	0	0	
Disorderly Conduct	5	0	
DUI	16	3	
Drunkenness	0	0	
Family Offense-nonviolent	0	0	
Liquor Law Violation	10	14	
Peeping Tom	0	0	
Runawavs	0	1	
Trespass	3	0	
All Other Offenses	45	3	
Total Group "B"	79	21	

## **Caribou County Total**

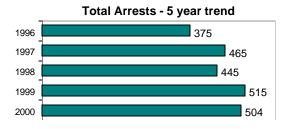
Population:	
County:	

7,304 Caribou

			Offe	enses	Arr	ests
		Group "A" Offenses	# Reported	# Cleared	Adult	Juvenile
		Murder	0	0	0	0
Offense Overview		Negligent Manslaughter	0	0	0	0
<ul> <li>Offense total</li> </ul>	399	Forcible Rape	0	0	0	0
% change from 1999	16.0	Robbery	0	0	0	0
<ul> <li># of cleared offenses</li> </ul>	248	Aggravated Assault	8	6	4	1
Percent cleared	62.2	Burglary	19	3	2	0
		Larceny	83	18	5	1
<ul> <li>Group "A" Crime Rate</li> </ul>		Motor Vehicle Theft	11	4	2	2
per 100,000 population	5462.8	Arson	0	0	0	0
		Simple Assault	36	35	23	3
• Summary based reporting		Intimidation	0	0	0	0
crime rate per 100,000		Bribery	0	0	0	0
population is calculated		Counterfeiting/Forgerv	1	0	0	0
for other state crime		Vandalism	65	14	8	4
comparisons only.	1656.6	Drug/Narcotics	97	95	96	22
		Drug Equipment	65	63	24	7
		Embezzlement	0	0	0	0
		Extortion/Blackmail	0	0	0	0
Arrest Overview		Fraud	1	0	0	0
<ul> <li>Arrest total</li> </ul>	504	Gambling	0	0	0	0
% change from 1999	-2.1	Kidnaping	0	0	0	0
<ul> <li>Adult arrest total</li> </ul>	397	Pornography	0	0	0	0
<ul> <li>Juvenile arrest total</li> </ul>	107	Prostitution	0	0	0	0
		Forcible Sodomy	0	0	0	0
<ul> <li>Arrest Rate per</li> </ul>		Sexual Assault w/Object	0	0	0	0
100,000 population	6900.3	Forcible Fondling	3	2	2	1
		Incest	0	0	0	0
		Statutory Rape	0	0	0	0
		Stolen Property	2	2	1	0
		Weapon Law Violation	8	6	2	1
		Total Group "A"	399	248	169	42



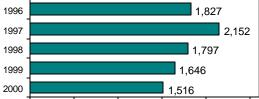




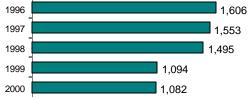
	Arrests			
Group "B" Arrests	Adult	Juvenile		
Bad Checks	0	0		
Curfew/Vagrancy	0	2		
Disorderly Conduct	11	0		
DUI	47	3		
Drunkenness	0	0		
Family Offense-nonviolent	0	0		
Liquor Law Violation	22	46		
Peeping Tom	0	0		
Runawavs	0	4		
Trespass	3	1		
All Other Offenses	145	9		
Total Group "B"	228	65		

<b>Cassia County</b>	Shariff	- County Total		•	lation:	21,416
vassia vvulity	oiiciiii	- ouulity lotal		Coι	inty:	Cassia
			Offe	enses	Arr	ests
		Group "A" Offenses	# Reported	# Cleared	Adult	Juvenile
		Murder	0	0	0	0
Offense Overview		Negligent Manslaughter	0	0	0	0
<ul> <li>Offense total</li> </ul>	1,516	Forcible Rape	2	1	0	0
% change from 1999	-7.9	Robbery	1	1	0	0
<ul> <li># of cleared offenses</li> </ul>	569	Aggravated Assault	72	47	18	5
Percent cleared	37.5	Burglary	128	20	13	6
		Larceny	501	72	42	29
<ul> <li>Group "A" Crime Rate</li> </ul>		Motor Vehicle Theft	45	9	7	0
per 100,000 population	7078.8	Arson	6	1	1	0
		Simple Assault	267	202	69	24
<ul> <li>Summary based reporting</li> </ul>		Intimidation	88	44	10	1
crime rate per 100,000		Bribery	0	0	0	0
population is calculated		Counterfeiting/Forgerv	22	7	10	1
for other state crime		Vandalism	234	40	11	11
comparisons only.	3525.4	Drug/Narcotics	50	48	38	3
1		Drug Equipment	54	53	23	5
		Embezzlement	5	3	1	0
		Extortion/Blackmail	0	0	0	0
Arrest Overview		Fraud	12	4	3	0
<ul> <li>Arrest total</li> </ul>	1.082	Gambling	0	0	0	0
<ul> <li>% change from 1999</li> </ul>	-1.1	Kidnaping	0	0	0	0
<ul> <li>Adult arrest total</li> </ul>	741	Pornography	0	0	0	0
<ul> <li>Juvenile arrest total</li> </ul>	341	Prostitution	0	0	0	0
		Forcible Sodomy	0	0	0	0
<ul> <li>Arrest Rate per</li> </ul>		Sexual Assault w/Object	0	0	0	0
100,000 population	5052.3	Forcible Fondling	16	5	2	1
		Incest	0	0	0	0
		Statutory Rape	4	4	2	0
		Stolen Property	6	5	5	2
		Weapon Law Violation	3	3	1	0
		Total Group "A"	1,516	569	256	88








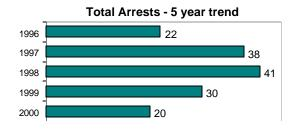


	Arrests			
Group "B" Arrests	Adult	Juvenile		
Bad Checks	33	0		
Curfew/Vagrancy	3	37		
Disorderly Conduct	14	26		
DUI	125	8		
Drunkenness	0	0		
Family Offense-nonviolent	15	1		
Liquor Law Violation	66	53		
Peeping Tom	0	0		
Runawavs	0	70		
Trespass	12	11		
All Other Offenses	217	47		
Total Group "B"	485	253		

Clark County S	Sheriff	- County Total		•	ation: inty:	1,022 Clark
					-	
		0		enses	Arre	
		Group "A" Offenses	# Reported	# Cleared	Adult	Juvenile
<i></i>		Murder	0	0	0	0
Offense Overview		Negligent Manslaughter	0	0	0	0
Offense total	41	Forcible Rape	1	1	0	1
• % change from 1999	7.9	Robbery	0	0	0	0
• # of cleared offenses	13	Aggravated Assault	0	0	0	0
Percent cleared	31.7	Burglary	4	0	0	0
		Larceny	14	4	2	0
<ul> <li>Group "A" Crime Rate</li> </ul>		Motor Vehicle Theft	0	0	0	0
per 100,000 population	4011.7	Arson	1	0	0	0
		Simple Assault	5	4	3	0
<ul> <li>Summary based reporting</li> </ul>		Intimidation	0	0	0	0
crime rate per 100,000		Bribery	0	0	0	0
population is calculated		Counterfeiting/Forgerv	0	0	0	0
for other state crime		Vandalism	10	1	1	0
comparisons only.	1956.9	Drug/Narcotics	1	1	0	1
		Drug Equipment	2	1	0	0
		Embezzlement	0	0	0	0
		Extortion/Blackmail	0	0	0	0
Arrest Overview		Fraud	0	0	0	0
<ul> <li>Arrest total</li> </ul>	20	Gambling	0	0	0	0
<ul> <li>% change from 1999</li> </ul>	-33.3	Kidnaping	0	0	0	0
<ul> <li>Adult arrest total</li> </ul>	18	Pornography	0	0	0	0
<ul> <li>Juvenile arrest total</li> </ul>	2	Prostitution	0	0	0	0
	2	Forcible Sodomy	0	0	0	0
<ul> <li>Arrest Rate per</li> </ul>		Sexual Assault w/Object	0	0	0	0
100,000 population	1956.9	Forcible Fondling	1	0	0	0
	1930.9	Incest	0	0	0	0
		Statutory Rape	0	0	0	0
			1	0	0	
		Stolen Property	1	0		0
		Weapon Law Violation	1		1	0
		Total Group "A"	41	13	7	2







	Arrests		
Group "B" Arrests	Adult	Juvenile	
Bad Checks	0	0	
Curfew/Vagrancy	0	0	
Disorderly Conduct	0	0	
DUI	9	0	
Drunkenness	0	0	
Family Offense-nonviolent	0	0	
Liquor Law Violation	0	0	
Peeping Tom	0	0	
Runawavs	0	0	
Trespass	0	0	
All Other Offenses	2	0	
Total Group "B"	11	0	

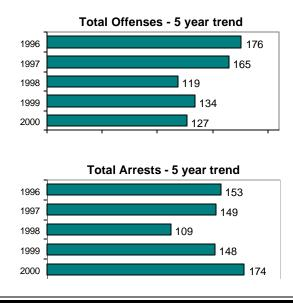
### **Orofino Police Department**

Population:	
County:	

3,247

Clearwater

			Offe	Offenses		Arrests	
		Group "A" Offenses	# Reported	# Cleared	Adult	Juvenile	
		Murder	0	0	0	0	
Offense Overview		Negligent Manslaughter	0	0	0	0	
<ul> <li>Offense total</li> </ul>	127	Forcible Rape	0	0	0	0	
% change from 1999	-5.2	Robbery	0	0	0	0	
<ul> <li># of cleared offenses</li> </ul>	63	Aggravated Assault	0	0	0	0	
Percent cleared	49.6	Burglary	14	4	3	2	
		Larceny	36	10	4	3	
<ul> <li>Group "A" Crime Rate</li> </ul>		Motor Vehicle Theft	2	1	0	0	
per 100,000 population	3911.3	Arson	0	0	0	0	
		Simple Assault	19	16	16	1	
<ul> <li>Summary based reporting</li> </ul>		Intimidation	0	0	0	0	
crime rate per 100,000		Bribery	0	0	0	0	
population is calculated		Counterfeiting/Forgery	1	1	1	0	
for other state crime		Vandalism	30	6	5	1	
comparisons only.	1601.5	Drug/Narcotics	10	10	8	3	
		Drug Equipment	14	14	5	2	
		Embezzlement	0	0	0	0	
		Extortion/Blackmail	0	0	0	0	
Arrest Overview		Fraud	0	0	0	0	
<ul> <li>Arrest total</li> </ul>	174	Gambling	0	0	0	0	
% change from 1999	17.6	Kidnaping	0	0	0	0	
<ul> <li>Adult arrest total</li> </ul>	120	Pornography	0	0	0	0	
<ul> <li>Juvenile arrest total</li> </ul>	54	Prostitution	0	0	0	0	
		Forcible Sodomy	0	0	0	0	
<ul> <li>Arrest Rate per</li> </ul>		Sexual Assault w/Object	0	0	0	0	
100,000 population	5358.8	Forcible Fondling	0	0	0	0	
		Incest	0	0	0	0	
		Statutory Rape	0	0	0	0	
		Stolen Property	0	0	0	0	
		Weapon Law Violation	1	1	0	1	
		Total Group "A"	127	63	42	13	



	Arrests		
Group "B" Arrests	Adult	Juvenile	
Bad Checks	0	0	
Curfew/Vagrancy	0	15	
Disorderly Conduct	7	0	
DUI	39	0	
Drunkenness	2	0	
Family Offense-nonviolent	0	0	
Liquor Law Violation	20	18	
Peeping Tom	0	0	
Runawavs	0	3	
Trespass	0	0	
All Other Offenses	10	5	
Total Group "B"	78	41	

## **Clearwater County Sheriff**

203

11.5

33.5

3572.1

1583.7

79

47

32

-57.8

1390.1

68

• Offense Overview

• % change from 1999

• # of cleared offenses

• Group "A" Crime Rate per 100,000 population

 Summary based reporting crime rate per 100,000 population is calculated for other state crime comparisons only.

Percent cleared

Arrest OverviewArrest total

• % change from 1999

· Juvenile arrest total

• Adult arrest total

 Arrest Rate per 100,000 population

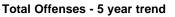
	Offenses		Arrests	
Group "A" Offenses	# Reported	# Cleared	Adult	Juvenile
Murder	0	0	0	0
Negligent Manslaughter	0	0	0	0
Forcible Rape	0	0	0	0
Robbery	0	0	0	0
Aggravated Assault	14	10	8	1
Burglary	15	4	1	4
Larceny	56	8	3	4
Motor Vehicle Theft	5	2	1	1
Arson	0	0	0	0
Simple Assault	27	18	13	3
Intimidation	2	0	0	0
Bribery	0	0	0	0
Counterfeiting/Forgery	2	0	0	0
Vandalism	58	8	6	2
Drug/Narcotics	9	8	10	1
Drug Equipment	8	8	3	0
Embezzlement	0	0	0	0
Extortion/Blackmail	0	0	0	0
Fraud	1	0	0	0
Gambling	0	0	0	0
Kidnaping	0	0	0	0
Pornography	1	0	0	0
Prostitution	0	0	0	0
Forcible Sodomy	1	0	0	0
Sexual Assault w/Object	0	0	0	0
Forcible Fondling	3	1	1	0
Incest	1	1	1	0
Statutory Rape	0	0	0	0
Stolen Property	0	0	0	0
Weapon Law Violation	0	0	0	0
Total Group "A"	203	68	47	16

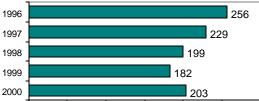
Population:

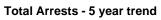
County:

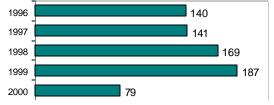
5,683

Clearwater









	Arrests		
Group "B" Arrests	Adult	Juvenile	
Bad Checks	0	0	
Curfew/Vagrancy	0	0	
Disorderly Conduct	0	0	
DUI	0	0	
Drunkenness	0	0	
Family Offense-nonviolent	0	0	
Liquor Law Violation	0	1	
Peeping Tom	0	0	
Runawavs	0	15	
Trespass	0	0	
All Other Offenses	0	0	
Total Group "B"	0	16	

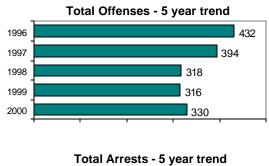
# **Clearwater County Total**

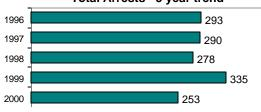
County:

Population: 8,930

Clearwater

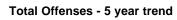
			Offenses		Arr	ests
		Group "A" Offenses	# Reported	# Cleared	Adult	Juvenile
		Murder	0	0	0	0
Offense Overview		Negligent Manslaughter	0	0	0	0
<ul> <li>Offense total</li> </ul>	330	Forcible Rape	0	0	0	0
% change from 1999	4.4	Robbery	0	0	0	0
<ul> <li># of cleared offenses</li> </ul>	131	Aggravated Assault	14	10	8	1
Percent cleared	39.7	Burglary	29	8	4	6
		Larceny	92	18	7	7
<ul> <li>Group "A" Crime Rate</li> </ul>		Motor Vehicle Theft	7	3	1	1
per 100,000 population	3695.4	Arson	0	0	0	0
		Simple Assault	46	34	29	4
<ul> <li>Summary based reporting</li> </ul>		Intimidation	2	0	0	0
crime rate per 100,000		Bribery	0	0	0	0
population is calculated		Counterfeiting/Forgerv	3	1	1	0
for other state crime		Vandalism	88	14	11	3
comparisons only.	1590.1	Drug/Narcotics	19	18	18	4
		Drug Equipment	22	22	8	2
		Embezzlement	0	0	0	0
		Extortion/Blackmail	0	0	0	0
Arrest Overview		Fraud	1	0	0	0
<ul> <li>Arrest total</li> </ul>	253	Gambling	0	0	0	0
% change from 1999	-24.5	Kidnaping	0	0	0	0
<ul> <li>Adult arrest total</li> </ul>	167	Pornography	1	0	0	0
<ul> <li>Juvenile arrest total</li> </ul>	86	Prostitution	0	0	0	0
		Forcible Sodomy	1	0	0	0
<ul> <li>Arrest Rate per</li> </ul>		Sexual Assault w/Object	0	0	0	0
100,000 population	2833.1	Forcible Fondling	3	1	1	0
		Incest	1	1	1	0
		Statutory Rape	0	0	0	0
		Stolen Property	0	0	0	0
		Weapon Law Violation	1	1	0	1
		Total Group "A"	330	131	89	29

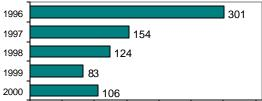


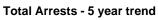


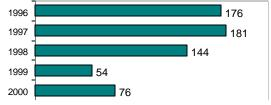
ſ			
	Arrests		
Group "B" Arrests	Adult	Juvenile	
Bad Checks	0	0	
Curfew/Vagrancy	0	15	
Disorderly Conduct	7	0	
DUI	39	0	
Drunkenness	2	0	
Family Offense-nonviolent	0	0	
Liquor Law Violation	20	19	
Peeping Tom	0	0	
Runaways	0	18	
Trespass	0	0	
All Other Offenses	10	5	
Total Group "B"	78	57	

<b>Custer County</b>	Sherif	f - County Total		•	ation: inty:	4,342 Custer
CASIEL CONTRACT			Off	enses	Arr	ests
		Group "A" Offenses	# Reported	# Cleared	Adult	Juvenile
		Murder	0	0	0	0
Offense Overview		Negligent Manslaughter	0	0	0	0
<ul> <li>Offense total</li> </ul>	106	Forcible Rape	2	2	1	1
% change from 1999	27.7	Robberv	0	0	0	0
• # of cleared offenses	23	Aggravated Assault	6	6	4	0
Percent cleared	21.7	Burglary	8	0	0	0
		Larceny	33	0	0	0
<ul> <li>Group "A" Crime Rate</li> </ul>		Motor Vehicle Theft	3	0	0	0
per 100,000 population	2441.3	Arson	1	0	0	0
		Simple Assault	10	7	8	0
<ul> <li>Summary based reporting</li> </ul>		Intimidation	17	0	0	0
crime rate per 100,000		Bribery	0	0	0	0
population is calculated		Counterfeiting/Forgery	1	0	0	0
for other state crime		Vandalism	14	1	0	0
comparisons only.	1220.6	Drug/Narcotics	5	4	4	0
		Drug Equipment	4	3	1	1
		Embezzlement	0	0	0	0
		Extortion/Blackmail	0	0	0	0
Arrest Overview		Fraud	2	0	0	0
<ul> <li>Arrest total</li> </ul>	76	Gambling	0	0	0	0
% change from 1999	40.7	Kidnaping	0	0	0	0
<ul> <li>Adult arrest total</li> </ul>	62	Pornography	0	0	0	0
<ul> <li>Juvenile arrest total</li> </ul>	14	Prostitution	0	0	0	0
		Forcible Sodomy	0	0	0	0
<ul> <li>Arrest Rate per</li> </ul>		Sexual Assault w/Object	0	0	0	0
100,000 population	1750.3	Forcible Fondling	0	0	0	0
		Incest	0	0	0	0
		Statutory Rape	0	0	0	0
		Stolen Property	0	0	0	0
		Weapon Law Violation	0	0	0	0
		Total Group "A"	106	23	18	2










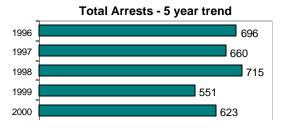
	Arrests		
Group "B" Arrests	Adult	Juvenile	
Bad Checks	0	0	
Curfew/Vagrancy	0	1	
Disorderly Conduct	1	0	
DUI	8	0	
Drunkenness	0	0	
Family Offense-nonviolent	0	0	
Liquor Law Violation	15	5	
Peeping Tom	0	0	
Runawavs	0	0	
Trespass	5	0	
All Other Offenses	15	6	
Total Group "B"	44	12	

# **Mountain Home Police Department**

Population: County: 11,143 Elmore

ered dreeddreer e calere			Offenses		Arr	ests
		Group "A" Offenses	# Reported	# Cleared	Adult	Juvenile
		Murder	0	0	0	0
Offense Overview		Negligent Manslaughter	0	0	0	0
<ul> <li>Offense total</li> </ul>	1,286	Forcible Rape	5	4	0	1
<ul> <li>% change from 1999</li> </ul>	6.5	Robberv	5	1	1	0
• # of cleared offenses	443	Aggravated Assault	50	46	20	3
Percent cleared	34.4	Burglary	100	19	8	8
		Larceny	383	54	10	22
<ul> <li>Group "A" Crime Rate</li> </ul>		Motor Vehicle Theft	33	10	4	3
per 100,000 population	11540.9	Arson	3	0	0	0
		Simple Assault	194	127	47	6
<ul> <li>Summary based reporting</li> </ul>		Intimidation	40	14	0	0
crime rate per 100,000		Bribery	0	0	0	0
population is calculated		Counterfeiting/Forgery	20	5	4	0
for other state crime		Vandalism	250	44	7	3
comparisons only.	5196.1	Drug/Narcotics	53	40	33	11
. ,		Drug Equipment	74	51	14	11
		Embezzlement	5	1	1	0
		Extortion/Blackmail	0	0	0	0
Arrest Overview		Fraud	20	8	4	3
<ul> <li>Arrest total</li> </ul>	623	Gambling	1	0	0	0
% change from 1999	13.1	Kidnaping	5	3	1	0
<ul> <li>Adult arrest total</li> </ul>	428	Pornography	1	0	0	0
<ul> <li>Juvenile arrest total</li> </ul>	195	Prostitution	0	0	0	0
		Forcible Sodomy	0	0	0	0
<ul> <li>Arrest Rate per</li> </ul>		Sexual Assault w/Object	0	0	0	0
100,000 population	5591.0	Forcible Fondling	17	3	2	0
		Incest	0	0	0	0
		Statutory Rape	6	0	0	0
		Stolen Property	5	3	1	0
		Weapon Law Violation	16	10	3	0
		Total Group "A"	1,286	443	160	71





	Arrests		
Group "B" Arrests	Adult	Juvenile	
Bad Checks	1	0	
Curfew/Vagrancy	0	39	
Disorderly Conduct	5	5	
DUI	52	1	
Drunkenness	0	0	
Family Offense-nonviolent	5	0	
Liquor Law Violation	51	19	
Peeping Tom	0	0	
Runawavs	0	36	
Trespass	1	6	
All Other Offenses	153	18	
Total Group "B"	268	124	

#### **Elmore County Sheriff**

433

30.4

151

34.9

	Offenses		Arr	ests			
Group "A" Offenses	# Reported	# Cleared	Adult	Juvenile			
Murder	1	1	1	0			
Negligent Manslaughter	0	0	0	0			
Forcible Rape	2	0	0	0			
Robbery	2	1	1	0			
Aggravated Assault	26	15	4	0			
Burglary	44	7	3	2			
Larceny	106	16	4	2			
Motor Vehicle Theft	17	8	2	2			
Arson	1	0	0	0			
Simple Assault	71	50	23	2			
Intimidation	5	2	0	0			
Bribery	0	0	0	0			
Counterfeiting/Forgerv	4	3	3	0			
Vandalism	101	15	0	3			

Population:

County:

17,987

Elmore

<ul> <li>Group "A" Crime Rate per 100,000 population</li> </ul>	2407.3
• Summary based reporting crime rate per 100,000 population is calculated for other state crime comparisons only.	1106.4
Arrost Overview	

#### **Arrest Overview**

**Offense Overview** 

• Percent cleared

• % change from 1999

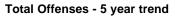
• # of cleared offenses

• Offense total

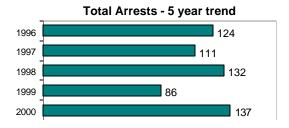
<ul> <li>Arrest total</li> </ul>	137
% change from 1999	59.3
<ul> <li>Adult arrest total</li> </ul>	113
<ul> <li>Juvenile arrest total</li> </ul>	24

```
• Arrest Rate per
  100,000 population
                              761.7
```

Larceny         106         16         4         2           Motor Vehicle Theft         17         8         2         2           Arson         1         0         0         0           Simple Assault         71         50         23         2           Intimidation         5         2         0         0           Bribery         0         0         0         0         0           Counterfeiting/Forgery         4         3         3         0         0           Counterfeiting/Forgery         4         3         3         0         <	Aggiavaleu Assauli	20	15		0
Motor         Vehicle Theft         17         8         2         2           Arson         1         0         0         0         0           Simple Assault         71         50         23         2           Intimidation         5         2         0         0           Bribery         0         0         0         0         0           Counterfeiting/Forgery         4         3         3         0         0           Counterfeiting/Forgery         4         3         3         0	Burglary	44	7	3	2
Arson         1         0         0         0           Simple Assault         71         50         23         2           Intimidation         5         2         0         0           Bribery         0         0         0         0         0           Counterfeiting/Forgery         4         3         3         0         Vandalism         101         15         0         3           Drug/Narcotics         16         14         12         1         1         10         0 <td< td=""><td>Larceny</td><td>106</td><td>16</td><td>4</td><td>2</td></td<>	Larceny	106	16	4	2
Simple Assault         71         50         23         2           Intimidation         5         2         0         0           Bribery         0         0         0         0         0           Counterfeiting/Forgery         4         3         3         0           Vandalism         101         15         0         3           Drug/Narcotics         16         14         12         1           Drug Equipment         8         7         2         1           Embezzlement         2         1         0         0           Extortion/Blackmail         0         0         0         0           Gambling         0         0         0         0         0           Fraud         5         1         0         0         0           Gambling         0         0         0         0         0           Pornography         0         0         0         0         0           Pornography         0         0         0         0         0           Sexual Assault w/Object         0         0         0         0         0           <	Motor Vehicle Theft	17	8	2	2
Intimidation         5         2         0         0           Bribery         0         0         0         0         0           Counterfeiting/Forgery         4         3         3         0           Vandalism         101         15         0         3           Drug/Narcotics         16         14         12         1           Drug Equipment         8         7         2         1           Embezzlement         2         1         0         0           Extortion/Blackmail         0         0         0         0           Fraud         5         1         0         0         0           Gambling         0         0         0         0         0           Kidnaping         1         1         1         0         0           Pornography         0         0         0         0         0           Prostitution         0         0         0         0         0           Sexual Assault w/Object         0         0         0         0         0           Incest         0         0         0         0         0         0	Arson	1	0	0	0
Bribery         0         0         0         0           Counterfeiting/Forgery         4         3         3         0           Vandalism         101         15         0         3           Drug/Narcotics         16         14         12         1           Drug Equipment         8         7         2         1           Embezzlement         2         1         0         0           Extortion/Blackmail         0         0         0         0           Gambling         0         0         0         0         0           Kidnaping         1         1         1         0         0         0           Pornography         0         0         0         0         0         0           Prostitution         0         0         0         0         0         0           Sexual Assault w/Object         0         0         0         0         0         0           Incest         0         0         0         0         0         0         0           Stolen Property         3         2         1         0         0         0         0	Simple Assault	71	50	23	2
Counterfeiting/Forgery         4         3         3         0           Vandalism         101         15         0         3           Drug/Narcotics         16         14         12         1           Drug Equipment         8         7         2         1           Embezzlement         2         1         0         0           Extortion/Blackmail         0         0         0         0           Fraud         5         1         0         0           Gambling         0         0         0         0           Kidnaping         1         1         1         0           Pornography         0         0         0         0           Portible Sodomy         0         0         0         0           Sexual Assault w/Object         0         0         0         0           Incest         0         0         0         0         0           Stolen Property         3         2         1         0         0	Intimidation	5	2	0	0
Vandalism         101         15         0         3           Drug/Narcotics         16         14         12         1           Drug Equipment         8         7         2         1           Embezzlement         2         1         0         0         0           Extortion/Blackmail         0         0         0         0         0           Fraud         5         1         0         0         0         0           Gambling         0         0         0         0         0         0         0           Kidnaping         1         1         1         0         0         0         0           Pornography         0         0         0         0         0         0         0           Prostitution         0         0         0         0         0         0         0           Sexual Assault w/Object         0	Bribery	0	0	0	0
Drug/Narcotics         16         14         12         1           Drug Equipment         8         7         2         1           Embezzlement         2         1         0         0           Extortion/Blackmail         0         0         0         0           Fraud         5         1         0         0           Gambling         0         0         0         0           Kidnaping         1         1         1         0           Pornography         0         0         0         0           Prostitution         0         0         0         0           Sexual Assault w/Object         0         0         0         0           Incest         0         0         0         0         0           Statutory Rape         6         3         1         0         0           Weapon Law Violation         8         3         0         0         0	Counterfeiting/Forgerv	4	3	3	0
Drug Equipment         8         7         2         1           Embezzlement         2         1         0         0         0           Extortion/Blackmail         0         0         0         0         0           Fraud         5         1         0         0         0         0           Gambling         0         0         0         0         0         0         0           Kidnaping         1         1         1         0         0         0         0         0           Pornography         0	Vandalism	101	15	0	3
Embezzlement         2         1         0         0           Extortion/Blackmail         0         0         0         0         0           Fraud         5         1         0         0         0         0           Gambling         0         0         0         0         0         0         0           Kidnaping         1         1         1         0         0         0         0           Pornography         0         0         0         0         0         0         0           Prostitution         0         0         0         0         0         0         0           Forcible Sodomy         0         0         0         0         0         0         0           Sexual Assault w/Object         0         0         0         0         0         0           Incest         0         0         0         0         0         0         0           Stolen Property         3         2         1         0         0         0         0	Drug/Narcotics	16	14	12	1
Extortion/Blackmail         0         0         0         0           Fraud         5         1         0         0         0           Gambling         0         0         0         0         0         0           Kidnaping         1         1         1         0         0         0         0           Pornography         0         0         0         0         0         0         0           Prostitution         0         0         0         0         0         0         0           Forcible Sodomy         0         0         0         0         0         0         0         0         0         0           Sexual Assault w/Object         0	Drug Equipment	8	7	2	1
Fraud         5         1         0         0           Gambling         0         0         0         0         0           Kidnaping         1         1         1         0         0         0           Pornography         0         0         0         0         0         0         0           Prostitution         0         0         0         0         0         0         0           Forcible Sodomy         0	Embezzlement	2	1	0	0
Gambling         0         0         0         0           Kidnaping         1         1         1         0           Pornography         0         0         0         0         0           Prostitution         0         0         0         0         0         0           Forcible Sodomy         0         <	Extortion/Blackmail	0	0	0	0
Kidnaping       1       1       1       0         Pornography       0       0       0       0         Prostitution       0       0       0       0         Forcible Sodomy       0       0       0       0         Forcible Sodomy       0       0       0       0         Sexual Assault w/Object       0       0       0       0         Forcible Fondling       4       1       0       0         Incest       0       0       0       0         Statutory Rape       6       3       1       0         Stolen Property       3       2       1       0         Weapon Law Violation       8       3       0       0	Fraud	5	1	0	0
Pornography         0 <th< td=""><td>Gambling</td><td>0</td><td>0</td><td>0</td><td>0</td></th<>	Gambling	0	0	0	0
Prostitution         0 <t< td=""><td>Kidnaping</td><td>1</td><td>1</td><td>1</td><td>0</td></t<>	Kidnaping	1	1	1	0
Forcible Sodomy         0	Pornography	0	0	0	0
Sexual Assault w/Object         0	Prostitution	0	0	0	0
Forcible Fondling         4         1         0         0           Incest         0         0         0         0         0           Statutory Rape         6         3         1         0           Stolen Property         3         2         1         0           Weapon Law Violation         8         3         0         0	Forcible Sodomy	0	0	0	0
Incest         0 <td>Sexual Assault w/Object</td> <td>0</td> <td>0</td> <td>0</td> <td>0</td>	Sexual Assault w/Object	0	0	0	0
Statutory Rape         6         3         1         0           Stolen Property         3         2         1         0           Weapon Law Violation         8         3         0         0	Forcible Fondling	4	1	0	0
Stolen Property         3         2         1         0           Weapon Law Violation         8         3         0         0	Incest	0	0	0	0
Weapon Law Violation 8 3 0 0	Statutory Rape	6	3	1	0
	Stolen Property	3	2	1	0
Total Group "A" 433 151 58 13	Weapon Law Violation	8	3	0	0
	Total Group "A"	433	151	58	13








	Arrests		
Group "B" Arrests	Adult	Juvenile	
Bad Checks	0	0	
Curfew/Vagrancy	0	0	
Disorderly Conduct	0	0	
DUI	34	1	
Drunkenness	0	0	
Family Offense-nonviolent	0	0	
Liquor Law Violation	7	1	
Peeping Tom	0	0	
Runawavs	0	9	
Trespass	3	0	
All Other Offenses	11	0	
Total Group "B"	55	11	

## **Elmore County Total**

Population:
County:

29,130 Elmore

			Offe	enses	Arr	ests
		Group "A" Offenses	# Reported	# Cleared	Adult	Juvenile
		Murder	1	1	1	0
Offense Overview		Negligent Manslaughter	0	0	0	0
Offense total	1.719	Forcible Rape	7	4	0	1
<ul> <li>% change from 1999</li> </ul>	6.9	Robberv	7	2	2	0
• # of cleared offenses	594	Aggravated Assault	76	61	24	3
<ul> <li>Percent cleared</li> </ul>	34.6	Burglary	144	26	11	10
		Larceny	489	70	14	24
<ul> <li>Group "A" Crime Rate</li> </ul>		Motor Vehicle Theft	50	18	6	5
per 100,000 population	5901.1	Arson	4	0	0	0
		Simple Assault	265	177	70	8
<ul> <li>Summary based reporting</li> </ul>		Intimidation	45	16	0	0
crime rate per 100,000		Briberv	0	0	0	0
population is calculated		Counterfeiting/Forgery	24	8	7	0
for other state crime		Vandalism	351	59	7	6
comparisons only.	2670.8	Drug/Narcotics	69	54	45	12
		Drug Equipment	82	58	16	12
		Embezzlement	7	2	1	0
		Extortion/Blackmail	0	0	0	0
Arrest Overview		Fraud	25	9	4	3
<ul> <li>Arrest total</li> </ul>	760	Gambling	1	0	0	0
% change from 1999	11.6	Kidnaping	6	4	2	0
<ul> <li>Adult arrest total</li> </ul>	541	Pornography	1	0	0	0
<ul> <li>Juvenile arrest total</li> </ul>	219	Prostitution	0	0	0	0
		Forcible Sodomy	0	0	0	0
<ul> <li>Arrest Rate per</li> </ul>		Sexual Assault w/Object	0	0	0	0
100,000 population	2609.0	Forcible Fondling	21	4	2	0
		Incest	0	0	0	0
		Statutory Rape	12	3	1	0
		Stolen Property	8	5	2	0
		Weapon Law Violation	24	13	3	0
		Total Group "A"	1,719	594	218	84







	Arrests			
Group "B" Arrests	Adult	Juvenile		
Bad Checks	1	0		
Curfew/Vagrancy	0	39		
Disorderly Conduct	5	5		
DUI	86	2		
Drunkenness	0	0		
Family Offense-nonviolent	5	0		
Liquor Law Violation	58	20		
Peeping Tom	0	0		
Runaways	0	45		
Trespass	4	6		
All Other Offenses	164	18		
Total Group "B"	323	135		

## **Preston Police Department**

154

82

53.2

3289.2

1089.3

151

-1.9

106

45

Total Group "A"

3225.1

-41.2

• Offense Overview

• % change from 1999

• # of cleared offenses

 Group "A" Crime Rate per 100,000 population

comparisons only.

• % change from 1999

· Juvenile arrest total

• Adult arrest total

 Arrest Rate per 100,000 population

Arrest OverviewArrest total

 Summary based reporting crime rate per 100,000 population is calculated for other state crime

Percent cleared

	Offe	enses	Arr	ests
Group "A" Offenses	# Reported	# Cleared	Adult	Juvenile
Murder	0	0	0	(
Negligent Manslaughter	0	0	0	
Forcible Rape	0	0	0	(
Robbery	0	0	0	C
Aggravated Assault	3	3	3	(
Burglary	10	3	2	(
Larcenv	33	12	10	13
Motor Vehicle Theft	5	2	0	
Arson	0	0	0	(
Simple Assault	19	19	9	4
Intimidation	1	0	0	(
Bribery	0	0	0	(
Counterfeiting/Forgerv	8	4	3	
Vandalism	46	10	11	
Drug/Narcotics	13	13	8	(
Drug Equipment	11	11	10	
Embezzlement	0	0	0	
Extortion/Blackmail	0	0	0	
Fraud	2	2	0	
Gambling	0	0	0	(
Kidnaping	1	1	0	
Pornography	1	1	1	
Prostitution	0	0	0	
Forcible Sodomy	0	0	0	
Sexual Assault w/Object	0	0	0	
Forcible Fondling	1	1	1	
Incest	0	0	0	
Statutory Rape	0	0	1	
Stolen Property	0	0	0	
Weapon Law Violation	0	0	0	

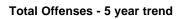
154

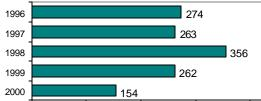
Population:

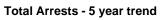
County:

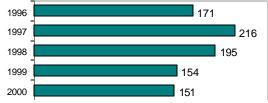
4,682

Franklin









	Arrests		
Group "B" Arrests	Adult	Juvenile	
Bad Checks	0	0	
Curfew/Vagrancy	0	0	
Disorderly Conduct	3	0	
DUI	16	1	
Drunkenness	0	0	
Family Offense-nonviolent	1	0	
Liquor Law Violation	17	9	
Peeping Tom	0	0	
Runawavs	0	0	
Trespass	2	5	
All Other Offenses	8	2	
Total Group "B"	47	17	

82

59

28

## **Franklin County Sheriff**

	County:	
enses		Α

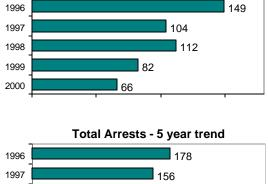
Population:

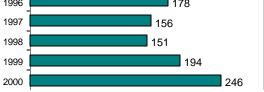
6,647

Franklin

			_	Offe	enses	Arr	ests
Offense Overview         Negligent Manslaughter         0         0         0           • Offense total         66         Forcible Rape         0         0         0         0           * % change from 1999         -19.5         Robbery         0         0         0         0         0           * % of cleared offenses         9         Aggravated Assault         0         0         0         0         0         0           • Group "A" Crime Rate per 100,000 population         992.9         Simple Assault         0			Group "A" Offenses	# Reported	# Cleared	Adult	Juvenile
• Offense total       66       Forcible Rape       0       0       0         * % change from 1999       -19.5       Robbery       0       0       0       0         * # of cleared offenses       9       Aggravated Assault       0       0       0       0       0         • Group "A" Crime Rate per 100,000 population       992.9       Arson       1       1       1       0       0       0       0         • Summary based reporting crime rate per 100,000       mitmidation       0			Murder	0	0	0	0
* % change from 1999       -19.5         * # of cleared offenses       9         Percent cleared       13.6         Burglary       1         • Group "A" Crime Rate per 100,000 population       992.9         Summary based reporting crime rate per 100,000 population is calculated for other state crime comparisons only.       0       0         • Arrest Overview       556.6       0       0       0       0       0         • Arrest total       246       % change from 1999       26.8       % kidnaping       0       0       0       0         • Arrest total       246       % change from 1999       26.8       % kidnaping       0       0       0       0       0       0         • Arrest Rate per 100,000 population       3700.9       9       9       0 <td>Offense Overview</td> <td></td> <td>Negligent Manslaughter</td> <td>0</td> <td>0</td> <td>0</td> <td>0</td>	Offense Overview		Negligent Manslaughter	0	0	0	0
# of cleared offenses       9       Aggravated Assault       0       0       0         Percent cleared       13.6       Burglary       1       1       2       0         Group "A" Crime Rate per 100,000 population       992.9       Motor Vehicle Theft       1       0       0       0         * Summary based reporting crime rate per 100,000 population is calculated for other state crime comparisons only.       0 <td><ul> <li>Offense total</li> </ul></td> <td>66</td> <td>Forcible Rape</td> <td>0</td> <td>0</td> <td>0</td> <td>0</td>	<ul> <li>Offense total</li> </ul>	66	Forcible Rape	0	0	0	0
• Percent cleared       13.6       Burglary       1       1       2       0         • Group "A" Crime Rate per 100,000 population       992.9       34       0       0       0         • Summary based reporting crime rate per 100,000 population is calculated for other state crime comparisons only.       556.6       556.6       556.6       0	% change from 1999	-19.5	Robbery	0	0	0	0
• Group "A" Crime Rate per 100,000 population       992.9         • Summary based reporting crime rate per 100,000 population is calculated for other state crime comparisons only.       0       0       0       0       0         • Motor Vehicle Theft       1       0       0       0       0       0         • Summary based reporting crime rate per 100,000 population is calculated for other state crime comparisons only.       0	<ul> <li># of cleared offenses</li> </ul>	9	Aggravated Assault	0	0	0	0
<ul> <li>Group "A" Crime Rate per 100,000 population 992.9</li> <li>Summary based reporting crime rate per 100,000 population is calculated for other state crime comparisons only.</li> <li>556.6</li> <li>Arrest Overview</li> <li>Arrest total</li> <li>Schange from 1999</li> <li>Juvenile arrest total</li> <li>Arrest total</li> <li>Counterfieling</li> <li>Arrest Rate per</li> <li>Motor Vehicle Theft</li> <li>O</li> <li>O</li></ul>	Percent cleared	13.6	Burglary	1	1	2	0
per 100,000 population       992.9       Arson       1       1       1       0         * Summary based reporting crime rate per 100,000       Intimidation       0       0       0       0         population is calculated for other state crime comparisons only.       556.6       Bribery       0       0       0       0       0         Arrest Overview       556.6       Drug/Narcotics       7       7       8       0         Arrest Overview       Fraud       0       0       0       0       0         * Arrest total       246       Gambling       0       0       0       0         * Arrest total       219       Pronography       0       0       0       0       0         * Arrest Rate per 100,000 population       3700.9       Forcible Sodomy       0       0       0       0       0         * Arrest Rate per 100,000 population       3700.9       Forcible Fondling       0       0       0       0       0         * Arrest Rate per 100,000 population       3700.9       Forcible Fondling       0       0       0       0       0       0       0         * Arrest Rate per 100,000 population       3700.9       Forcible Fondling       0 <td></td> <td></td> <td>Larceny</td> <td>34</td> <td>0</td> <td>0</td> <td>0</td>			Larceny	34	0	0	0
Summary based reporting crime rate per 100,000 population is calculated for other state crime comparisons only.Simple Assault000Market Solution (Counterfeiting/Forgery)00000Market Solution (Counterfeiting/Forgery)00000Market Solution (Counterfeiting/Forgery)000000Market Solution (Counterfeiting/Forgery)0000000Market Solution (Counterfeiting/Forgery)00000000Market Solution (Counterfeiting/Forgery)000000000Market Solution (Counterfeiting/Forgery)000<	<ul> <li>Group "A" Crime Rate</li> </ul>		Motor Vehicle Theft	1	0	0	0
<ul> <li>Summary based reporting crime rate per 100,000 population is calculated for other state crime comparisons only.</li> <li>Arrest Overview</li> <li>Arrest total</li> <li>Arrest Rate per 109,99</li> <li>Arrest Rate per 100,000 population</li> <li>Stolen Property</li> <li>Arrest Notal</li> <li>Arrest Notal</li> <li>Arrest Rate per 100,000 population</li> <li>Arrest R</li></ul>	per 100,000 population	992.9	Arson	1	1	1	0
crime rate per 100,000 population is calculated for other state crime comparisons only.Bribery000Counterfeiting/Forgery0000Vandalism22000Vandalism22000Vandalism22000Vandalism22000Vandalism22000Vandalism22000Vandalism22000Vandalism22000Vandalism22000Vandalism22000Vandalism22000Vandalism22000Vandalism22000Vandalism22000Vandalism22000Vandalism22000Vandalism22000Prography0000Vantest total219Prostitution00Vantest Rate per 100,000 population3700.9Prostitution00Veapon Law Violation0000Veapon Law Violation0000			Simple Assault	0	0	0	0
population is calculated for other state crime comparisons only.Counterfeiting/Forgery00<	<ul> <li>Summary based reporting</li> </ul>		Intimidation	0	0	0	0
for other state crime comparisons only.Vandalism2200Opting Equipment00000Drug Equipment00000Arrest OverviewExtortion/Blackmail0000Arrest total246Gambling0000* Arrest total219Pornography0000• Arrest Rate per 100,000 population3700.9Prostitution0000• Arrest Rate per 100,000 population3700.9Statutory Rape0000• Arrest Rate per 100,000 population3700.9Statutory Rape0000• Arrest Rate per 100,000 population3700.9Statutory Rape0000• Arrest Nate per 100,000 population000000• Arrest Rate per 100,000 population000000• Arrest Nate per 100,000 population000000• Arrest Rate per 	crime rate per 100,000		Bribery	0	0	0	0
comparisons only.       556.6       Drug/Narcotics       7       7       8       0         Drug Equipment       0       0       0       0       0       0         Arrest Overview <ul> <li>Arrest total</li> <li>246</li> <li>Gambling</li> <li>0</li> <l< td=""><td>population is calculated</td><td></td><td>Counterfeiting/Forgery</td><td>0</td><td>0</td><td>0</td><td>0</td></l<></ul>	population is calculated		Counterfeiting/Forgery	0	0	0	0
Arrest Overview         Drug Equipment         0         0         0         0           Arrest total         246         Fraud         0 </td <td>for other state crime</td> <td></td> <td>Vandalism</td> <td>22</td> <td>0</td> <td>0</td> <td>0</td>	for other state crime		Vandalism	22	0	0	0
Arrest Overview         Embezzlement         0         0         0         0           • Arrest total         246         Fraud         0 </td <td>comparisons only.</td> <td>556.6</td> <td>Drug/Narcotics</td> <td>7</td> <td>7</td> <td>8</td> <td>0</td>	comparisons only.	556.6	Drug/Narcotics	7	7	8	0
Arrest Overview         Extortion/Blackmail         0         0         0         0           • Arrest total         246         Gambling         0			Drug Equipment	0	0	0	0
Arrest Overview         Fraud         0			Embezzlement	0	0	0	0
Arrest total246Gambling000* Arrest total219Constraint0000* Adult arrest total219Pornography0000• Juvenile arrest total27Prostitution0000• Arrest Rate per 100,000 population3700.9Forcible Fondling0000• Arrest Rate per 100,000 population3700.9Forcible Fondling0000• Arrest Rate per 100,000 population3700.9Statutory Rape0000• Arrest Rate per 100,000 population3700.9Forcible Fondling0000• Arrest Rate per 100,000 population3700.9Forcible Fondling0000• Arrest Rate per 100,000 population3700.9Forcible Fondling0000• Arrest Rate per 100,000 population0000000• Arrest Rate per 100,000 population000000• Arrest Rate per 100,000 population00<			Extortion/Blackmail	0	0	0	0
• Wrote total2 10Ostimulty000• % change from 199926.8Kidnaping0000• Adult arrest total219Pornography0000• Juvenile arrest total27Prostitution0000• Arrest Rate per 100,000 population3700.9Forcible Sodomy0000• Arrest Rate per 100,000 population3700.9Forcible Fondling0000• Statutory Rape000000• Stolen Property00000• Weapon Law Violation00000	Arrest Overview		Fraud	0	0	0	0
• Adult arrest total219Pornography0000• Juvenile arrest total27Prostitution00000• Arrest Rate per 100,000 population3700.9Forcible Sodomy000000• Arrest Rate per 100,000 population3700.9Forcible Fondling0000000• Arrest Rate per 100,000 population3700.9Forcible Fondling000	<ul> <li>Arrest total</li> </ul>	246	Gambling	0	0	0	0
• Juvenile arrest total27Prostitution0000• Arrest Rate per 100,000 population3700.9Forcible Sodomy00000• Arrest Rate per 100,000 population3700.9Forcible Fondling000000• Arrest Rate per 100,000 population3700.9Forcible Fondling0000000• Arrest Rate per 100,000 population3700.9Forcible Fondling0000000• Arrest Rate per 100,000 population3700.9Forcible Fondling0000000• Arrest Rate per 100,000 population3700.9Forcible Fondling000000• Arrest Rate per 100,000 population3700.9Forcible Fondling000000• Arrest Rate per 100,000 population00000000• Arrest Rate per 100,000 population00000000• Arrest Rate per 100,000 population00000000• Arrest Rate per 100,000 population000000000000000000000000000000000 </td <td>% change from 1999</td> <td>26.8</td> <td>Kidnaping</td> <td>0</td> <td>0</td> <td>0</td> <td>0</td>	% change from 1999	26.8	Kidnaping	0	0	0	0
• Arrest Rate per 100,000 population       3700.9         Forcible Sodomy       0       0       0         Forcible Sodomy       0       0       0       0         Incest       0       0       0       0       0         Statutory Rape       0       0       0       0       0         Veapon Law Violation       0       0       0       0       0	<ul> <li>Adult arrest total</li> </ul>	219	Pornography	0	0	0	0
Arrest Rate per 100,000 population 3700.9     Sexual Assault w/Object 0 0 0 0 0 Forcible Fondling 0 0 0 0 0 0 Incest 0 0 0 0 0 0 Statutory Rape 0 0 0 0 0 0 Stolen Property 0 0 0 0 0 Weapon Law Violation 0 0 0 0 0	<ul> <li>Juvenile arrest total</li> </ul>	27	Prostitution	0	0	0	0
100,000 population         3700.9         Forcible Fondling         0			Forcible Sodomy	0	0	0	0
Incest         0 <td><ul> <li>Arrest Rate per</li> </ul></td> <td></td> <td>Sexual Assault w/Object</td> <td>0</td> <td>0</td> <td>0</td> <td>0</td>	<ul> <li>Arrest Rate per</li> </ul>		Sexual Assault w/Object	0	0	0	0
Statutory Rape0000Stolen Property0000Weapon Law Violation000	100,000 population	3700.9	Forcible Fondling	0	0	0	0
Stolen Property0000Weapon Law Violation0000			Incest	0	0	0	0
Weapon Law Violation 0 0 0			Statutory Rape	0	0	0	0
			Stolen Property	0	0	0	0
			Weapon Law Violation	0	0	0	0
1 otal Group "A"   66 91 11 0			Total Group "A"	66	9	11	0







	Arrests			
Group "B" Arrests	Adult	Juvenile		
Bad Checks	0	0		
Curfew/Vagrancy	0	0		
Disorderly Conduct	0	0		
DUI	33	0		
Drunkenness	0	0		
Family Offense-nonviolent	0	0		
Liquor Law Violation	54	23		
Peeping Tom	0	0		
Runawavs	0	0		
Trespass	0	0		
All Other Offenses	121	4		
Total Group "B"	208	27		

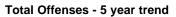
#### **Franklin County Total**

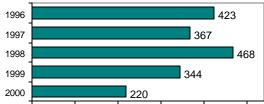
County:

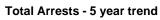
Population:

11,329 Franklin

			o"		Arrests	
				enses # Cleared		
		Group "A" Offenses	# Reported	# Cleared	Adult	Juvenile
		Murder	0	0	0	0
Offense Overview		Negligent Manslaughter	0	0	0	0
Offense total	220	Forcible Rape	0	0	0	0
% change from 1999	-36.0	Robbery	0	0	0	0
• # of cleared offenses	91	Aggravated Assault	3	3	3	0
Percent cleared	41.4	Burglary	11	4	4	0
		Larceny	67	12	10	13
<ul> <li>Group "A" Crime Rate</li> </ul>		Motor Vehicle Theft	6	2	0	2
per 100,000 population	1941.9	Arson	1	1	1	0
		Simple Assault	19	19	9	4
<ul> <li>Summary based reporting</li> </ul>		Intimidation	1	0	0	0
crime rate per 100,000		Bribery	0	0	0	0
population is calculated		Counterfeiting/Forgerv	8	4	3	3
for other state crime		Vandalism	68	10	11	3
comparisons only.	776.8	Drug/Narcotics	20	20	16	0
		Drug Equipment	11	11	10	1
		Embezzlement	0	0	0	0
		Extortion/Blackmail	0	0	0	0
Arrest Overview		Fraud	2	2	0	0
<ul> <li>Arrest total</li> </ul>	397	Gambling	0	0	0	0
<ul> <li>% change from 1999</li> </ul>	14.1	Kidnaping	1	1	0	2
<ul> <li>Adult arrest total</li> </ul>	325	Pornography	1	1	1	0
<ul> <li>Juvenile arrest total</li> </ul>	72	Prostitution	0	0	0	0
		Forcible Sodomy	0	0	0	0
<ul> <li>Arrest Rate per</li> </ul>		Sexual Assault w/Object	0	0	0	0
100,000 population	3504.3	Forcible Fondling	1	1	1	0
		Incest	0	0	0	0
		Statutory Rape	0	0	1	0
		Stolen Property	0	0	0	0
		Weapon Law Violation	0	0	0	0
		Total Group "A"	220	91	70	28









	Arrests		
Group "B" Arrests	Adult	Juvenile	
Bad Checks	0	0	
Curfew/Vagrancy	0	0	
Disorderly Conduct	3	0	
DUI	49	1	
Drunkenness	0	0	
Family Offense-nonviolent	1	0	
Liquor Law Violation	71	32	
Peeping Tom	0	0	
Runaways	0	0	
Trespass	2	5	
All Other Offenses	129	6	
Total Group "B"	255	44	


## **St. Anthony Police Department**

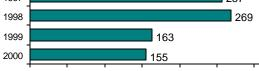
Population:	
County:	

Ш

3,342 Fremont

			Offenses		Arr	ests
		Group "A" Offenses	# Reported	# Cleared	Adult	Juvenile
		Murder	0	0	0	0
Offense Overview		Negligent Manslaughter	0	0	0	0
<ul> <li>Offense total</li> </ul>	155	Forcible Rape	0	0	0	0
% change from 1999	-4.9	Robbery	0	0	0	0
<ul> <li># of cleared offenses</li> </ul>	97	Aggravated Assault	3	3	2	0
Percent cleared	62.6	Burglary	4	2	1	2
		Larceny	41	12	2	8
<ul> <li>Group "A" Crime Rate</li> </ul>		Motor Vehicle Theft	2	0	0	0
per 100,000 population	4637.9	Arson	0	0	0	0
		Simple Assault	35	34	22	5
<ul> <li>Summary based reporting</li> </ul>		Intimidation	2	1	1	0
crime rate per 100,000		Bribery	0	0	0	0
population is calculated		Counterfeiting/Forgerv	2	1	3	1
for other state crime		Vandalism	33	12	5	10
comparisons only.	1496.1	Drug/Narcotics	12	12	14	5
		Drug Equipment	16	16	9	2
		Embezzlement	0	0	0	0
		Extortion/Blackmail	0	0	0	0
Arrest Overview		Fraud	1	1	0	0
<ul> <li>Arrest total</li> </ul>	196	Gambling	0	0	0	0
% change from 1999	14.6	Kidnaping	0	0	0	0
<ul> <li>Adult arrest total</li> </ul>	121	Pornography	0	0	0	0
<ul> <li>Juvenile arrest total</li> </ul>	75	Prostitution	0	0	0	0
		Forcible Sodomy	0	0	0	0
<ul> <li>Arrest Rate per</li> </ul>		Sexual Assault w/Object	0	0	0	0
100,000 population	5864.8	Forcible Fondling	2	2	1	0
		Incest	0	0	0	0
		Statutory Rape	0	0	0	0
		Stolen Property	2	1	0	2
		Weapon Law Violation	0	0	0	0
		Total Group "A"	155	97	60	35









	Arrests		
Group "B" Arrests	Adult	Juvenile	
Bad Checks	0	0	
Curfew/Vagrancy	0	0	
Disorderly Conduct	6	1	
DUI	22	3	
Drunkenness	0	0	
Family Offense-nonviolent	0	0	
Liquor Law Violation	17	14	
Peeping Tom	0	0	
Runaways	0	3	
Trespass	0	0	
All Other Offenses	16	19	
Total Group "B"	61	40	

#### **Fremont County Sheriff**

123

33.7

29.3

1451.0

719.6

56

44

12

-23.3

660.6

36

**Offense Overview** • Offense total

• % change from 1999

• # of cleared offenses

• Group "A" Crime Rate per 100,000 population

• Summary based reporting crime rate per 100,000 population is calculated for other state crime comparisons only.

Percent cleared

**Arrest Overview** Arrest total

• % change from 1999

· Juvenile arrest total

• Adult arrest total

 Arrest Rate per 100,000 population

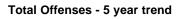
	Offenses		Arr	ests
Group "A" Offenses	# Reported	# Cleared	Adult	Juvenile
Murder	0	0	0	0
Negligent Manslaughter	0	0	0	0
Forcible Rape	1	0	0	0
Robbery	0	0	0	0
Aggravated Assault	8	5	4	0
Burglary	8	2	2	2
Larcenv	37	4	2	1
Motor Vehicle Theft	7	1	2	1
Arson	0	0	0	0
Simple Assault	23	12	2	0
Intimidation	2	2	0	0
Bribery	0	0	0	0
Counterfeiting/Forgery	2	0	0	0
Vandalism	24	4	2	1
Drug/Narcotics	6	2	2	0
Drug Equipment	1	0	0	0
Embezzlement	0	0	0	0
Extortion/Blackmail	0	0	0	0
Fraud	0	0	0	0
Gambling	0	0	0	0
Kidnaping	0	0	0	0
Pornography	0	0	0	0
Prostitution	0	0	0	0
Forcible Sodomy	0	0	0	0
Sexual Assault w/Object	0	0	0	0
Forcible Fondling	3	3	1	0
Incest	0	0	0	0
Statutory Rape	1	1	1	0
Stolen Property	0	0	0	0
Weapon Law Violation	0	0	0	0
Total Group "A"	123	36	18	5

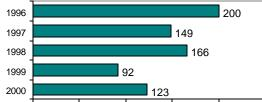
Population:

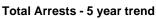
County:

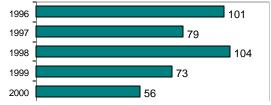
8,477

Fremont









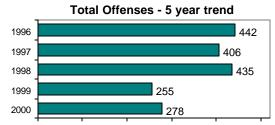
	Arrests		
Group "B" Arrests	Adult	Juvenile	
Bad Checks	0	0	
Curfew/Vagrancy	0	0	
Disorderly Conduct	1	0	
DUI	14	0	
Drunkenness	0	0	
Family Offense-nonviolent	0	0	
Liquor Law Violation	4	7	
Peeping Tom	0	0	
Runaways	0	0	
Trespass	0	0	
All Other Offenses	7	0	
Total Group "B"	26	7	

#### **Fremont County Total**

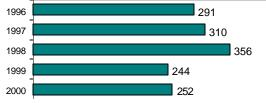
Population:
County:

11,819 Fremont

			Offe	enses	Arr	ests
		Group "A" Offenses	# Reported	# Cleared	Adult	Juvenile
		Murder	0	0	0	0
Offense Overview		Negligent Manslaughter	0	0	0	0
<ul> <li>Offense total</li> </ul>	278	Forcible Rape	1	0	0	0
% change from 1999	9.0	Robbery	0	0	0	0
• # of cleared offenses	133	Aggravated Assault	11	8	6	0
Percent cleared	47.8	Burglary	12	4	3	4
		Larceny	78	16	4	9
<ul> <li>Group "A" Crime Rate</li> </ul>		Motor Vehicle Theft	9	1	2	1
per 100,000 population	2352.1	Arson	0	0	0	0
		Simple Assault	58	46	24	5
<ul> <li>Summary based reporting</li> </ul>		Intimidation	4	3	1	0
crime rate per 100,000		Bribery	0	0	0	0
population is calculated		Counterfeiting/Forgery	4	1	3	1
for other state crime		Vandalism	57	16	7	11
comparisons only.	939.2	Drug/Narcotics	18	14	16	5
		Drug Equipment	17	16	9	2
		Embezzlement	0	0	0	0
		Extortion/Blackmail	0	0	0	0
Arrest Overview		Fraud	1	1	0	0
<ul> <li>Arrest total</li> </ul>	252	Gambling	0	0	0	0
% change from 1999	3.3	Kidnaping	0	0	0	0
<ul> <li>Adult arrest total</li> </ul>	165	Pornography	0	0	0	0
<ul> <li>Juvenile arrest total</li> </ul>	87	Prostitution	0	0	0	0
		Forcible Sodomy	0	0	0	0
<ul> <li>Arrest Rate per</li> </ul>		Sexual Assault w/Object	0	0	0	0
100,000 population	2132.2	Forcible Fondling	5	5	2	0
, I I		Incest	0	0	0	0
		Statutory Rape	1	1	1	0
		Stolen Property	2	1	0	2
		Weapon Law Violation	0	0	0	0
		Total Group "A"	278	133	78	40







	Arrests		
Group "B" Arrests	Adult	Juvenile	
Bad Checks	0	0	
Curfew/Vagrancy	0	0	
Disorderly Conduct	7	1	
DUI	36	3	
Drunkenness	0	0	
Family Offense-nonviolent	0	0	
Liquor Law Violation	21	21	
Peeping Tom	0	0	
Runawavs	0	3	
Trespass	0	0	
All Other Offenses	23	19	
Total Group "B"	87	47	

### **Emmett Police Department**

396

-4.8

300

75.8

7213.1

2914.4

551

6.6

354

197

10036.4

• Offense Overview

• % change from 1999

• # of cleared offenses

• Group "A" Crime Rate per 100,000 population

 Summary based reporting crime rate per 100,000 population is calculated for other state crime comparisons only.

Percent cleared

Arrest OverviewArrest total

• % change from 1999

· Juvenile arrest total

• Adult arrest total

 Arrest Rate per 100,000 population

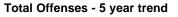
		••••		••••
	Offenses		Arr	ests
Group "A" Offenses	# Reported	# Cleared	Adult	Juvenile
Murder	0	0	0	0
Negligent Manslaughter	0	0	0	0
Forcible Rape	0	0	0	0
Robbery	0	0	0	0
Aggravated Assault	15	15	7	2
Burglary	44	33	8	32
Larceny	89	50	14	27
Motor Vehicle Theft	9	9	7	2
Arson	3	2	1	0
Simple Assault	74	68	40	9
Intimidation	5	4	3	0
Bribery	0	0	0	0
Counterfeiting/Forgery	14	10	3	2
Vandalism	49	20	4	8
Drug/Narcotics	32	31	22	6
Drug Equipment	39	38	18	4
Embezzlement	0	0	0	0
Extortion/Blackmail	0	0	0	0
Fraud	2	2	0	0
Gambling	0	0	0	0
Kidnaping	4	3	2	0
Pornography	0	0	0	0
Prostitution	0	0	0	0
Forcible Sodomy	0	0	0	0
Sexual Assault w/Object	0	0	0	0
Forcible Fondling	5	4	3	0
Incest	0	0	0	0
Statutory Rape	0	0	0	0
Stolen Property	5	5	1	2
Weapon Law Violation	7	6	2	2
Total Group "A"	396	300	135	96

Population:

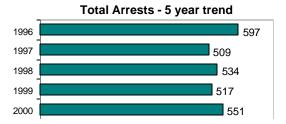
County:

5,490

Gem





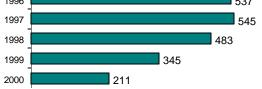


	Arrests		
Group "B" Arrests	Adult	Juvenile	
Bad Checks	7	0	
Curfew/Vagrancy	0	12	
Disorderly Conduct	27	2	
DUI	62	0	
Drunkenness	0	2	
Family Offense-nonviolent	4	1	
Liquor Law Violation	36	30	
Peeping Tom	0	0	
Runawavs	0	11	
Trespass	3	0	
All Other Offenses	80	43	
Total Group "B"	219	101	

Gem Cou	nty	Sheriff		•	ation: inty:	9,691 Gem
			Off	enses	Arr	ests
		Group "A" Offenses	# Reported	# Cleared	Adult	Juvenile
		Murder	0	0	0	0
Offense Overview		Negligent Manslaughter	0	0	0	0
<ul> <li>Offense total</li> </ul>	143	Forcible Rape	0	0	0	0
% change from 1999	-8.9	Robbery	0	0	0	0
<ul> <li># of cleared offenses</li> </ul>	95	Aggravated Assault	3	2	2	0
Percent cleared	66.4	Burglary	4	0	0	0
		Larceny	21	2	2	0
<ul> <li>Group "A" Crime Rate</li> </ul>		Motor Vehicle Theft	2	1	0	2
per 100,000 population	1475.6	Arson	1	0	0	0
		Simple Assault	44	36	27	1
<ul> <li>Summary based reporting</li> </ul>		Intimidation	2	0	0	0
crime rate per 100,000		Bribery	0	0	0	0
population is calculated		Counterfeiting/Forgery	1	0	0	0
for other state crime		Vandalism	15	6	2	0
comparisons only.	319.9	Drug/Narcotics	18	18	15	1
		Drug Equipment	28	28	15	0
		Embezzlement	0	0	0	0
		Extortion/Blackmail	0	0	0	0
Arrest Overview		Fraud	1	1	1	0
<ul> <li>Arrest total</li> </ul>	211	Gambling	0	0	0	0
% change from 1999	-38.8	Kidnaping	0	0	0	0
<ul> <li>Adult arrest total</li> </ul>	198	Pornography	0	0	0	0
<ul> <li>Juvenile arrest total</li> </ul>	13	Prostitution	0	0	0	0
		Forcible Sodomy	0	0	0	0
<ul> <li>Arrest Rate per</li> </ul>		Sexual Assault w/Object	0	0	0	0
100,000 population	2177.3	Forcible Fondling	0	0	0	0
		Incest	0	0	0	0
		Statutory Rape	0	0	0	0
		Stolen Property	1	1	0	0
		Weapon Law Violation	2	0	0	0
		Total Group "A"	143	95	64	4



1996	2	47
1997		256
1998	218	
1999	157	
2000	143	
		1
	Total Arrests - 5 year trend	
-	Total Allests - 5 year trend	
1996		537
1997		545



	Arrests		
Group "B" Arrests	Adult	Juvenile	
Bad Checks	0	0	
Curfew/Vagrancy	0	0	
Disorderly Conduct	1	0	
DUI	60	0	
Drunkenness	1	0	
Family Offense-nonviolent	3	0	
Liquor Law Violation	15	6	
Peeping Tom	0	0	
Runawavs	0	1	
Trespass	4	1	
All Other Offenses	50	1	
Total Group "B"	134	9	

Idaho Reporting Agencies

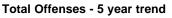
#### **Gem County Total**

Offense Overview Confense total Confense from 1999 Confenses Confe	539 -5.9 395 73.3
<ul> <li>Group "A" Crime Rate per 100,000 population</li> </ul>	3550.5
<ul> <li>Summary based reporting crime rate per 100,000 population is calculated for other state crime comparisons only.</li> </ul>	1258.2
<ul> <li>Arrest Overview</li> <li>Arrest total</li> <li>% change from 1999</li> <li>Adult arrest total</li> <li>Juvenile arrest total</li> </ul>	762 -11.6 552 210
<ul> <li>Arrest Rate per 100,000 population</li> </ul>	5019.4

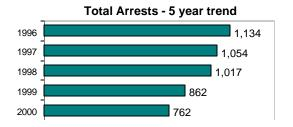
Iotal	(		inty:	Gem
	Offenses		Arr	ests
Group "A" Offenses	# Reported	# Cleared	Adult	Juvenile
Murder	0	0	0	0
Nealigent Manslaughter	0	0	0	0
Forcible Rape	0	0	0	0
Robbery	0	0	0	0
Aggravated Assault	18	17	9	2
Burglary	48	33	8	32
Larcenv	110	52	16	27
Motor Vehicle Theft	11	10	7	4
Arson	4	2	1	0
Simple Assault	118	104	67	10
Intimidation	7	4	3	0
Bribery	0	0	0	0
Counterfeiting/Forgerv	15	10	3	2
Vandalism	64	26	6	8
Drug/Narcotics	50	49	37	7
Drug Equipment	67	66	33	4
Embezzlement	0	0	0	0
Extortion/Blackmail	0	0	0	0
Fraud	3	3	1	0
Gambling	0	0	0	0
Kidnaping	4	3	2	0
Pornography	0	0	0	0
Prostitution	0	0	0	0
Forcible Sodomy	0	0	0	0
Sexual Assault w/Object	0	0	0	0
Forcible Fondling	5	4	3	0
Incest	0	0	0	0
Statutory Rape	0	0	0	0
Stolen Property	6	6	1	2
Weapon Law Violation	9	6	2	2
Total Group "A"	539	395	199	100

Population:

15,181







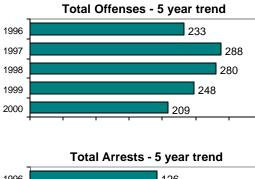
	Arrests		
Group "B" Arrests	Adult	Juvenile	
Bad Checks	7	0	
Curfew/Vagrancy	0	12	
Disorderly Conduct	28	2	
DUI	122	0	
Drunkenness	1	2	
Family Offense-nonviolent	7	1	
Liquor Law Violation	51	36	
Peeping Tom	0	0	
Runaways	0	12	
Trespass	7	1	
All Other Offenses	130	44	
Total Group "B"	353	110	

#### **Gooding Police Department**

Population:
County:

3,384 Gooding

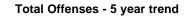
			Offe	enses	Arr	ests
		Group "A" Offenses	# Reported	# Cleared	Adult	Juvenile
		Murder	0	0	0	0
Offense Overview		Negligent Manslaughter	0	0	0	0
<ul> <li>Offense total</li> </ul>	209	Forcible Rape	0	0	0	0
% change from 1999	-15.7	Robbery	0	0	0	0
# of cleared offenses	90	Aggravated Assault	3	2	4	0
Percent cleared	43.1	Burglary	17	5	3	0
		Larcenv	56	15	3	16
<ul> <li>Group "A" Crime Rate</li> </ul>		Motor Vehicle Theft	3	1	0	1
per 100,000 population	6176.1	Arson	1	0	0	0
		Simple Assault	49	44	20	4
<ul> <li>Summary based reporting</li> </ul>		Intimidation	2	1	1	0
crime rate per 100,000		Bribery	0	0	0	0
population is calculated		Counterfeiting/Forgerv	6	0	1	0
for other state crime		Vandalism	45	9	2	0
comparisons only.	2364.1	Drug/Narcotics	2	2	2	0
		Drug Equipment	5	5	2	2
		Embezzlement	0	0	0	0
		Extortion/Blackmail	0	0	0	0
Arrest Overview		Fraud	4	3	0	1
<ul> <li>Arrest total</li> </ul>	123	Gambling	0	0	0	0
% change from 1999	3.4	Kidnaping	1	0	0	0
<ul> <li>Adult arrest total</li> </ul>	73	Pornography	0	0	0	0
<ul> <li>Juvenile arrest total</li> </ul>	50	Prostitution	0	0	0	0
		Forcible Sodomy	0	0	0	0
<ul> <li>Arrest Rate per</li> </ul>		Sexual Assault w/Object	0	0	0	0
100,000 population	3634.8	Forcible Fondling	14	3	2	0
		Incest	0	0	0	0
		Statutory Rape	1	0	0	0
		Stolen Property	0	0	0	0
		Weapon Law Violation	0	0	0	0
		Total Group "A"	209	90	40	24

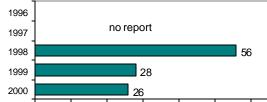


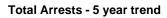


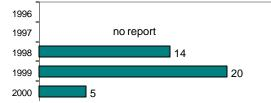
	Arrests			
Group "B" Arrests	Adult	Juvenile		
Bad Checks	1	0		
Curfew/Vagrancy	0	1		
Disorderly Conduct	2	0		
DUI	17	1		
Drunkenness	0	0		
Family Offense-nonviolent	0	0		
Liquor Law Violation	1	7		
Peeping Tom	0	0		
Runaways	0	9		
Trespass	5	0		
All Other Offenses	7	8		
Total Group "B"	33	26		

Hagerman P	olice	Department		Popul Cou	ation: inty:	656 Gooding
		and the second second	Offe	enses	Arr	ests
		Group "A" Offenses	# Reported	# Cleared	Adult	Juvenile
		Murder	0	0	0	0
Offense Overview		Negligent Manslaughter	0	0	0	0
<ul> <li>Offense total</li> </ul>	26	Forcible Rape	0	0	0	0
% change from 1999	-7.1	Robberv	0	0	0	0
• # of cleared offenses	1	Aggravated Assault	0	0	0	0
Percent cleared	3.8	Burglary	4	0	0	0
		Larceny	6	0	0	0
<ul> <li>Group "A" Crime Rate</li> </ul>		Motor Vehicle Theft	1	0	0	0
per 100,000 population	3963.4	Arson	1	0	0	0
		Simple Assault	3	1	1	0
<ul> <li>Summary based reporting</li> </ul>		Intimidation	1	0	0	0
crime rate per 100,000		Bribery	0	0	0	0
population is calculated		Counterfeiting/Forgerv	0	0	0	0
for other state crime		Vandalism	10	0	0	0
comparisons only.	1829.3	Drug/Narcotics	0	0	0	0
		Drug Equipment	0	0	0	0
		Embezzlement	0	0	0	0
		Extortion/Blackmail	0	0	0	0
Arrest Overview		Fraud	0	0	0	0
<ul> <li>Arrest total</li> </ul>	5	Gambling	0	0	0	0
% change from 1999	-75.0	Kidnaping	0	0	0	0
<ul> <li>Adult arrest total</li> </ul>	5	Pornography	0	0	0	0
<ul> <li>Juvenile arrest total</li> </ul>	0	Prostitution	0	0	0	0
		Forcible Sodomy	0	0	0	0
<ul> <li>Arrest Rate per</li> </ul>		Sexual Assault w/Object	0	0	0	0
100,000 population	762.2	Forcible Fondling	0	0	0	0
• •		Incest	0	0	0	0
		Statutory Rape	0	0	0	0
		Stolen Property	0	0	0	0
		Weapon Law Violation	0	0	0	0
		Total Group "A"	26	1	1	0









Arrests Group "B" Arrests Adult Juvenile Bad Checks 0 0 0 Curfew/Vagrancy 0 0 **Disorderly Conduct** 0 2 DUI 0 Drunkenness 0 0 0 0 Family Offense-nonviolent 0 Liquor Law Violation 0 Peeping Tom 0 0 0 Runawavs 0 0 Trespass 0 All Other Offenses 2 0 Total Group "B" 4 Λ

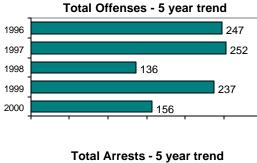
Note: 1996 and 1997 crime data reported under Gooding County Sheriff.

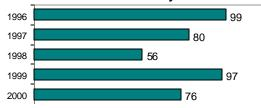
## Wendell Police Department

Population:	2,338
County:	Gooding

п

			Offe	enses	Arr	ests
		Group "A" Offenses	# Reported	# Cleared	Adult	Juvenile
		Murder	0	0	0	0
Offense Overview		Negligent Manslaughter	0	0	0	0
<ul> <li>Offense total</li> </ul>	156	Forcible Rape	2	0	0	0
% change from 1999	-34.2	Robbery	0	0	0	0
<ul> <li># of cleared offenses</li> </ul>	62	Aggravated Assault	5	4	1	0
Percent cleared	39.7	Burglary	16	2	0	0
		Larceny	29	5	1	0
<ul> <li>Group "A" Crime Rate</li> </ul>		Motor Vehicle Theft	3	1	1	0
per 100,000 population	6672.4	Arson	1	1	0	0
		Simple Assault	34	27	11	2
<ul> <li>Summary based reporting</li> </ul>		Intimidation	7	2	0	0
crime rate per 100,000		Bribery	0	0	0	0
population is calculated		Counterfeiting/Forgerv	5	1	0	0
for other state crime		Vandalism	32	6	2	3
comparisons only.	2395.2	Drug/Narcotics	5	5	1	4
		Drug Equipment	6	6	1	2
		Embezzlement	0	0	0	0
		Extortion/Blackmail	0	0	0	0
Arrest Overview		Fraud	1	0	0	0
<ul> <li>Arrest total</li> </ul>	76	Gambling	0	0	0	0
% change from 1999	-21.6	Kidnaping	2	0	0	0
<ul> <li>Adult arrest total</li> </ul>	48	Pornography	0	0	0	0
<ul> <li>Juvenile arrest total</li> </ul>	28	Prostitution	0	0	0	0
		Forcible Sodomy	0	0	0	0
<ul> <li>Arrest Rate per</li> </ul>		Sexual Assault w/Object	0	0	0	0
100,000 population	3250.6	Forcible Fondling	2	1	0	0
		Incest	0	0	0	0
		Statutory Rape	2	0	0	0
		Stolen Property	0	0	0	0
		Weapon Law Violation	4	1	0	0
		Total Group "A"	156	62	18	11





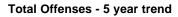
	Arrests		
Group "B" Arrests	Adult	Juvenile	
Bad Checks	0	0	
Curfew/Vagrancy	0	1	
Disorderly Conduct	1	0	
DUI	15	1	
Drunkenness	0	0	
Family Offense-nonviolent	0	0	
Liquor Law Violation	3	1	
Peeping Tom	0	0	
Runawavs	0	1	
Trespass	0	0	
All Other Offenses	11	13	
Total Group "B"	30	17	

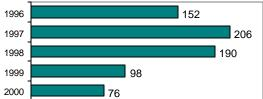
# **Gooding County Sheriff**

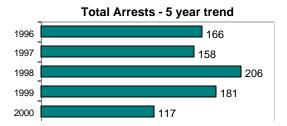
Population: County:

7,777 Gooding

		and the	Offe	enses	Arr	ests
		Group "A" Offenses	# Reported	# Cleared	Adult	Juvenile
		Murder	0	0	0	0
Offense Overview		Negligent Manslaughter	0	0	0	0
<ul> <li>Offense total</li> </ul>	76	Forcible Rape	0	0	0	0
% change from 1999	-22.4	Robberv	0	0	0	0
• # of cleared offenses	39	Aggravated Assault	6	4	3	0
Percent cleared	51.3	Burglary	3	0	0	0
		Larceny	15	0	0	0
<ul> <li>Group "A" Crime Rate</li> </ul>		Motor Vehicle Theft	5	3	2	1
per 100,000 population	977.2	Arson	0	0	0	0
		Simple Assault	14	13	10	0
<ul> <li>Summary based reporting</li> </ul>		Intimidation	0	0	0	0
crime rate per 100,000		Bribery	0	0	0	0
population is calculated		Counterfeiting/Forgerv	2	1	1	0
for other state crime		Vandalism	11	3	2	0
comparisons only.	372.9	Drug/Narcotics	10	7	7	0
		Drug Equipment	6	5	2	0
		Embezzlement	0	0	0	0
		Extortion/Blackmail	0	0	0	0
Arrest Overview		Fraud	0	0	0	0
<ul> <li>Arrest total</li> </ul>	117	Gambling	0	0	0	0
% change from 1999	-35.4	Kidnaping	0	0	0	0
<ul> <li>Adult arrest total</li> </ul>	108	Pornography	0	0	0	0
<ul> <li>Juvenile arrest total</li> </ul>	9	Prostitution	0	0	0	0
		Forcible Sodomy	0	0	0	0
<ul> <li>Arrest Rate per</li> </ul>		Sexual Assault w/Object	0	0	0	0
100,000 population	1504.4	Forcible Fondling	1	1	1	0
• •		Incest	0	0	0	0
		Statutory Rape	2	2	2	0
		Stolen Property	0	0	0	0
		Weapon Law Violation	1	0	0	0
		Total Group "A"	76	39	30	1







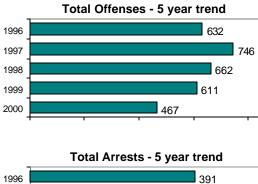
	Ai	rrests
Group "B" Arrests	Adult	Juvenile
Bad Checks	0	0
Curfew/Vagrancy	0	0
Disorderly Conduct	0	0
DUI	52	2
Drunkenness	0	0
Family Offense-nonviolent	0	0
Liquor Law Violation	6	4
Peeping Tom	0	0
Runawavs	0	1
Trespass	2	0
All Other Offenses	18	1
Total Group "B"	78	8

## **Gooding County Total**

Pop	oulation:
С	ounty:

14,155 Gooding

			Offe	enses	Arr	ests
		Group "A" Offenses	# Reported	# Cleared	Adult	Juvenile
		Murder	0	0	0	0
Offense Overview		Negligent Manslaughter	0	0	0	0
<ul> <li>Offense total</li> </ul>	467	Forcible Rape	2	0	0	0
% change from 1999	-23.6	Robbery	0	0	0	0
<ul> <li># of cleared offenses</li> </ul>	192	Aggravated Assault	14	10	8	0
Percent cleared	41.1	Burglary	40	7	3	0
		Larceny	106	20	4	16
<ul> <li>Group "A" Crime Rate</li> </ul>		Motor Vehicle Theft	12	5	3	2
per 100,000 population	3299.2	Arson	3	1	0	0
		Simple Assault	100	85	42	6
<ul> <li>Summary based reporting</li> </ul>		Intimidation	10	3	1	0
crime rate per 100,000		Bribery	0	0	0	0
population is calculated		Counterfeiting/Forgerv	13	2	2	0
for other state crime		Vandalism	98	18	6	3
comparisons only.	1250.4	Drug/Narcotics	17	14	10	4
		Drug Equipment	17	16	5	4
		Embezzlement	0	0	0	0
		Extortion/Blackmail	0	0	0	0
Arrest Overview		Fraud	5	3	0	1
<ul> <li>Arrest total</li> </ul>	321	Gambling	0	0	0	0
% change from 1999	-23.0	Kidnaping	3	0	0	0
<ul> <li>Adult arrest total</li> </ul>	234	Pornography	0	0	0	0
<ul> <li>Juvenile arrest total</li> </ul>	87	Prostitution	0	0	0	0
		Forcible Sodomy	0	0	0	0
<ul> <li>Arrest Rate per</li> </ul>		Sexual Assault w/Object	0	0	0	0
100,000 population	2267.7	Forcible Fondling	17	5	3	0
		Incest	0	0	0	0
		Statutory Rape	5	2	2	0
		Stolen Property	0	0	0	0
		Weapon Law Violation	5	1	0	0
		Total Group "A"	467	192	89	36





	Arrests		
Group "B" Arrests	Adult	Juvenile	
Bad Checks	1	0	
Curfew/Vagrancy	0	2	
Disorderly Conduct	3	0	
DUI	86	4	
Drunkenness	0	0	
Family Offense-nonviolent	0	0	
Liquor Law Violation	10	12	
Peeping Tom	0	0	
Runaways	0	11	
Trespass	7	0	
All Other Offenses	38	22	
Total Group "B"	145	51	

#### **Grangeville Police Department**

218

-18.4

127

58.3

6753.4

1827.8

223

30.4

146

77

6908.3

• Offense Overview

• % change from 1999

• # of cleared offenses

 Group "A" Crime Rate per 100,000 population

 Summary based reporting crime rate per 100,000 population is calculated for other state crime comparisons only.

Percent cleared

Arrest OverviewArrest total

• % change from 1999

· Juvenile arrest total

• Adult arrest total

 Arrest Rate per 100,000 population

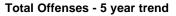
	Offe	enses	Arrests		
Group "A" Offenses	# Reported	# Cleared	Adult	Juvenile	
Murder	0	0	0	0	
Negligent Manslaughter	0	0	0	0	
Forcible Rape	0	0	0	0	
Robbery	0	0	0	0	
Aggravated Assault	0	0	0	0	
Burglary	13	6	4	4	
Larceny	43	9	5	2	
Motor Vehicle Theft	3	2	1	0	
Arson	0	0	0	0	
Simple Assault	87	75	39	9	
Intimidation	7	5	1	0	
Bribery	0	0	0	0	
Counterfeiting/Forgery	1	0	0	0	
Vandalism	48	19	6	9	
Drug/Narcotics	1	1	1	0	
Drug Equipment	4	4	3	1	
Embezzlement	0	0	0	0	
Extortion/Blackmail	0	0	0	0	
Fraud	3	1	0	0	
Gambling	0	0	0	0	
Kidnaping	1	1	1	0	
Pornography	0	0	0	0	
Prostitution	0	0	0	0	
Forcible Sodomy	0	0	0	0	
Sexual Assault w/Object	0	0	0	0	
Forcible Fondling	1	0	0	0	
Incest	0	0	0	0	
Statutory Rape	0	0	0	0	
Stolen Property	5	4	3	2	
Weapon Law Violation	1	0	0	0	
Total Group "A"	218	127	64	27	

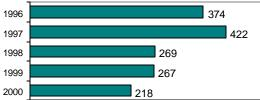
Population:

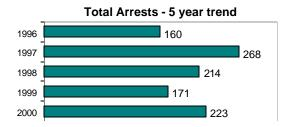
County:

3,228

Idaho







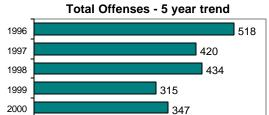
	Arrests		
Group "B" Arrests	Adult	Juvenile	
Bad Checks	3	0	
Curfew/Vagrancy	0	9	
Disorderly Conduct	7	7	
DUI	21	5	
Drunkenness	1	0	
Family Offense-nonviolent	0	0	
Liquor Law Violation	11	12	
Peeping Tom	0	0	
Runawavs	0	1	
Trespass	1	0	
All Other Offenses	38	16	
Total Group "B"	82	50	

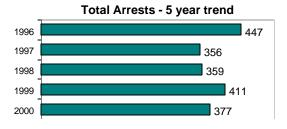
# **Idaho County Sheriff**

Population:	
County:	

12,283 Idaho

			Offe	enses	Arre	ests
		Group "A" Offenses	# Reported	# Cleared	Adult	Juvenile
		Murder	0	0	0	0
Offense Overview		Negligent Manslaughter	0	0	0	0
<ul> <li>Offense total</li> </ul>	347	Forcible Rape	5	4	0	0
% change from 1999	10.2	Robbery	1	1	0	0
<ul> <li># of cleared offenses</li> </ul>	116	Aggravated Assault	15	7	4	0
Percent cleared	33.4	Burglary	48	6	8	4
		Larceny	79	7	4	3
<ul> <li>Group "A" Crime Rate</li> </ul>		Motor Vehicle Theft	11	3	0	2
per 100,000 population	2825.0	Arson	2	0	0	0
		Simple Assault	67	42	27	1
<ul> <li>Summary based reporting</li> </ul>		Intimidation	0	0	1	2
crime rate per 100,000		Bribery	0	0	0	0
population is calculated		Counterfeiting/Forgery	0	0	0	0
for other state crime		Vandalism	77	9	4	4
comparisons only.	1310.8	Drug/Narcotics	16	16	23	2
		Drug Equipment	10	10	8	1
		Embezzlement	0	0	0	0
		Extortion/Blackmail	0	0	0	0
Arrest Overview		Fraud	2	0	0	0
<ul> <li>Arrest total</li> </ul>	377	Gambling	0	0	0	0
% change from 1999	-8.3	Kidnaping	0	0	0	0
<ul> <li>Adult arrest total</li> </ul>	326	Pornography	0	0	0	0
<ul> <li>Juvenile arrest total</li> </ul>	51	Prostitution	0	0	0	0
		Forcible Sodomy	0	0	0	0
<ul> <li>Arrest Rate per</li> </ul>		Sexual Assault w/Object	0	0	0	0
100,000 population	3069.3	Forcible Fondling	7	6	2	1
		Incest	1	1	0	0
		Statutory Rape	1	0	1	0
		Stolen Property	2	2	1	3
		Weapon Law Violation	3	2	2	0
		Total Group "A"	347	116	85	23






	Arrests			
Group "B" Arrests	Adult	Juvenile		
Bad Checks	1	0		
Curfew/Vagrancy	0	0		
Disorderly Conduct	16	2		
DUI	46	2		
Drunkenness	0	0		
Family Offense-nonviolent	2	0		
Liquor Law Violation	22	6		
Peeping Tom	0	0		
Runawavs	0	1		
Trespass	1	0		
All Other Offenses	153	17		
Total Group "B"	241	28		

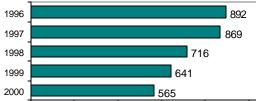
#### **Idaho County Total**

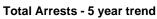
Population: County:

15,511 Idaho

			Offenses		Arr	ests
		Group "A" Offenses	# Reported	# Cleared	Adult	Juvenile
		Murder	0	0	0	0
Offense Overview		Negligent Manslaughter	0	0	0	0
<ul> <li>Offense total</li> </ul>	565	Forcible Rape	5	4	0	0
% change from 1999	-11.9	Robbery	1	1	0	0
<ul> <li># of cleared offenses</li> </ul>	243	Aggravated Assault	15	7	4	0
Percent cleared	43.0	Burglary	61	12	12	8
		Larceny	122	16	9	5
<ul> <li>Group "A" Crime Rate</li> </ul>		Motor Vehicle Theft	14	5	1	2
per 100,000 population	3642.6	Arson	2	0	0	0
		Simple Assault	154	117	66	10
• Summary based reporting		Intimidation	7	5	2	2
crime rate per 100,000		Bribery	0	0	0	0
population is calculated		Counterfeiting/Forgerv	1	0	0	0
for other state crime		Vandalism	125	28	10	13
comparisons only.	1418.3	Drug/Narcotics	17	17	24	2
		Drug Equipment	14	14	11	2
		Embezzlement	0	0	0	0
		Extortion/Blackmail	0	0	0	0
Arrest Overview		Fraud	5	1	0	0
<ul> <li>Arrest total</li> </ul>	600	Gambling	0	0	0	0
% change from 1999	-2.8	Kidnaping	1	1	1	0
<ul> <li>Adult arrest total</li> </ul>	472	Pornography	0	0	0	0
<ul> <li>Juvenile arrest total</li> </ul>	128	Prostitution	0	0	0	0
		Forcible Sodomy	0	0	0	0
<ul> <li>Arrest Rate per</li> </ul>		Sexual Assault w/Object	0	0	0	0
100,000 population	3868.2	Forcible Fondling	8	6	2	1
		Incest	1	1	0	0
		Statutory Rape	1	0	1	0
		Stolen Property	7	6	4	5
		Weapon Law Violation	4	2	2	0
		Total Group "A"	565	243	149	50









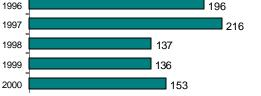
	Arrests		
Group "B" Arrests	Adult	Juvenile	
Bad Checks	4	0	
Curfew/Vagrancy	0	9	
Disorderly Conduct	23	9	
DUI	67	7	
Drunkenness	1	0	
Family Offense-nonviolent	2	0	
Liquor Law Violation	33	18	
Peeping Tom	0	0	
Runaways	0	2	
Trespass	2	0	
All Other Offenses	191	33	
Total Group "B"	323	78	

## **Rigby Police Department**

Aller VALE ALLER	5-1965S			000		0011010011
			Offe	enses	Arr	ests
		Group "A" Offenses	# Reported	# Cleared	Adult	Juvenile
		Murder	0	0	0	0
Offense Overview		Negligent Manslaughter	0	0	0	0
<ul> <li>Offense total</li> </ul>	204	Forcible Rape	0	0	0	0
% change from 1999	-7.3	Robbery	0	0	0	0
<ul> <li># of cleared offenses</li> </ul>	118	Aggravated Assault	13	12	1	2
Percent cleared	57.8	Burglary	7	3	2	2
		Larceny	54	21	4	6
<ul> <li>Group "A" Crime Rate</li> </ul>		Motor Vehicle Theft	0	0	0	0
per 100,000 population	6804.5	Arson	0	0	0	0
		Simple Assault	53	51	9	12
<ul> <li>Summary based reporting</li> </ul>		Intimidation	7	3	1	1
crime rate per 100,000		Bribery	0	0	0	0
population is calculated		Counterfeiting/Forgerv	0	0	0	0
for other state crime		Vandalism	52	12	2	4
comparisons only.	2468.3	Drug/Narcotics	6	6	5	2
		Drug Equipment	7	7	3	2
		Embezzlement	2	1	0	0
		Extortion/Blackmail	0	0	0	0
Arrest Overview		Fraud	0	0	0	0
<ul> <li>Arrest total</li> </ul>	153	Gambling	0	0	0	0
% change from 1999	12.5	Kidnaping	0	0	0	0
<ul> <li>Adult arrest total</li> </ul>	83	Pornography	0	0	0	0
<ul> <li>Juvenile arrest total</li> </ul>	70	Prostitution	0	0	0	0
		Forcible Sodomy	0	0	0	0
<ul> <li>Arrest Rate per</li> </ul>		Sexual Assault w/Object	0	0	0	0
100,000 population	5103.4	Forcible Fondling	2	1	0	0
		Incest	0	0	0	0
		Statutory Rape	0	0	0	0
		Stolen Property	0	0	0	0
		Weapon Law Violation	1	1	0	1

204

Total Offenses - 5 year trend 218 1996 209 1997 159 1998 1999 220 2000 204 **Total Arrests - 5 year trend** 196 1996



		1	
	Arrests		
Group "B" Arrests	Adult	Juvenile	
Bad Checks	21	0	
Curfew/Vagrancy	0	2	
Disorderly Conduct	1	4	
DUI	8	0	
Drunkenness	0	0	
Family Offense-nonviolent	0	0	
Liquor Law Violation	11	6	
Peeping Tom	0	0	
Runaways	0	4	
Trespass	0	3	
All Other Offenses	15	19	
Total Group "B"	56	38	

118

27

32

Population: County:

2,998

Jefferson

Idaho Reporting Agencies

Total Group "A"

# **Jefferson County Sheriff**

452

184

40.7

-17.2

	Offe	Arr	ests	
Group "A" Offenses	# Reported	# Cleared	Adult	Juven
Murder	0	0	0	
Negligent Manslaughter	0	0	0	
Forcible Rape	1	1	0	
Robbery	0	0	0	
Aggravated Assault	19	15	6	
Burglary	44	14	10	
Larceny	127	11	6	
Motor Vehicle Theft	6	3	1	
Arson	1	0	0	
Simple Assault	102	82	24	
Intimidation	8	6	1	
Bribery	0	0	0	
Counterfeiting/Forgerv	0	0	0	
Vandalism	106	23	7	

Population:

County:

16,157

<u>nile</u>

Jefferson

<ul> <li>Summary based reporting crime rate per 100,000</li> </ul>	
population is calculated for other state crime comparisons only. 122	5.5

#### **Arrest Overview**

**Offense Overview** 

• % change from 1999

• # of cleared offenses

Percent cleared

• Offense total


٠

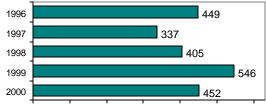
<ul> <li>Arrest total</li> </ul>	244
% change from 1999	-39.3
<ul> <li>Adult arrest total</li> </ul>	149
<ul> <li>Juvenile arrest total</li> </ul>	95

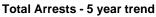
```
    Arrest Rate per

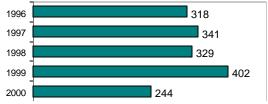
  100,000 population
                                1510.2
```

	U	<u> </u>	0	0
Forcible Rape	1	1	0	1
Robbery	0	0	0	0
Aggravated Assault	19	15	6	3
Burglary	44	14	10	15
Larceny	127	11	6	4
Motor Vehicle Theft	6	3	1	3
Arson	1	0	0	0
Simple Assault	102	82	24	6
Intimidation	8	6	1	0
Bribery	0	0	0	0
Counterfeiting/Forgerv	0	0	0	0
Vandalism	106	23	7	8
Drug/Narcotics	9	8	3	4
Drug Equipment	11	11	2	3
Embezzlement	1	0	0	0
Extortion/Blackmail	0	0	0	0
Fraud	2	1	1	0
Gambling	0	0	0	0
Kidnaping	0	0	0	0
Pornography	0	0	0	0
Prostitution	0	0	0	0
Forcible Sodomy	0	0	0	0
Sexual Assault w/Object	0	0	0	0
Forcible Fondling	7	2	1	0
Incest	0	0	0	0
Statutory Rape	1	0	0	0
Stolen Property	1	1	0	0
Weapon Law Violation	6	6	3	1
Total Group "A"	452	184	65	48










	Arrests		
Group "B" Arrests	Adult	Juvenile	
Bad Checks	0	0	
Curfew/Vagrancy	0	0	
Disorderly Conduct	4	2	
DUI	17	2	
Drunkenness	0	0	
Family Offense-nonviolent	2	0	
Liquor Law Violation	22	25	
Peeping Tom	0	0	
Runaways	0	4	
Trespass	2	1	
All Other Offenses	37	13	
Total Group "B"	84	47	

## **Jefferson County Total**

Population:
County:

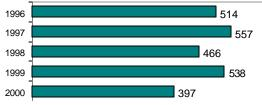
19,155 Jefferson

			Offe	enses	Arr	ests
		Group "A" Offenses	# Reported	# Cleared	Adult	Juvenile
		Murder	0	0	0	0
Offense Overview		Negligent Manslaughter	0	0	0	0
<ul> <li>Offense total</li> </ul>	656	Forcible Rape	1	1	0	1
% change from 1999	-14.4	Robbery	0	0	0	0
<ul> <li># of cleared offenses</li> </ul>	302	Aggravated Assault	32	27	7	5
Percent cleared	46.0	Burglary	51	17	12	17
		Larcenv	181	32	10	10
<ul> <li>Group "A" Crime Rate</li> </ul>		Motor Vehicle Theft	6	3	1	3
per 100,000 population	3424.7	Arson	1	0	0	0
		Simple Assault	155	133	33	18
<ul> <li>Summary based reporting</li> </ul>		Intimidation	15	9	2	1
crime rate per 100,000		Bribery	0	0	0	0
population is calculated		Counterfeiting/Forgerv	0	0	0	0
for other state crime		Vandalism	158	35	9	12
comparisons only.	1420.0	Drug/Narcotics	15	14	8	6
		Drug Equipment	18	18	5	5
		Embezzlement	3	1	0	0
		Extortion/Blackmail	0	0	0	0
Arrest Overview		Fraud	2	1	1	0
<ul> <li>Arrest total</li> </ul>	397	Gambling	0	0	0	0
% change from 1999	-26.2	Kidnaping	0	0	0	0
<ul> <li>Adult arrest total</li> </ul>	232	Pornography	0	0	0	0
<ul> <li>Juvenile arrest total</li> </ul>	165	Prostitution	0	0	0	0
		Forcible Sodomy	0	0	0	0
<ul> <li>Arrest Rate per</li> </ul>		Sexual Assault w/Object	0	0	0	0
100,000 population	2072.6	Forcible Fondling	9	3	1	0
		Incest	0	0	0	0
		Statutory Rape	1	0	0	0
		Stolen Property	1	1	0	0
		Weapon Law Violation	7	7	3	2
		Total Group "A"	656	302	92	80





656



	Arrests		
Group "B" Arrests	Adult	Juvenile	
Bad Checks	21	0	
Curfew/Vagrancy	0	2	
Disorderly Conduct	5	6	
DUI	25	2	
Drunkenness	0	0	
Family Offense-nonviolent	2	0	
Liquor Law Violation	33	31	
Peeping Tom	0	0	
Runaways	0	8	
Trespass	2	4	
All Other Offenses	52	32	
Total Group "B"	140	85	

2000

#### **Jerome Police Department**

778

12.1

351

45.1

10000.0

5012.9

	Offe	enses	Arr	ests
Group "A" Offenses	# Reported	# Cleared	Adult	Juvenile
Murder	0	0	0	0
Negligent Manslaughter	0	0	0	0
Forcible Rape	6	3	2	0
Robbery	0	0	0	0
Aggravated Assault	22	21	9	3
Burglary	72	16	10	7
Larceny	265	72	20	37
Motor Vehicle Theft	21	11	5	1
Arson	4	2	0	1
Simple Assault	119	93	33	24
Intimidation	6	2	0	0
Bribery	0	0	0	0
Counterfeiting/Forgerv	5	3	2	0
Vandalism	150	45	9	20
Drug/Narcotics	24	22	21	1
Drug Equipment	34	31	19	3
Embezzlement	0	0	0	0
Extortion/Blackmail	0	0	0	0
Fraud	5	1	0	0

Population:

County:

7,780

Jerome

#### **Arrest Overview**

**Offense Overview** 

• % change from 1999

• # of cleared offenses

• Group "A" Crime Rate

per 100,000 population

Summary based reporting

crime rate per 100,000 population is calculated for other state crime

comparisons only.

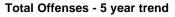
Percent cleared

• Offense total

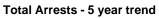
<ul> <li>Arrest total</li> </ul>	518
% change from 1999	9.1
<ul> <li>Adult arrest total</li> </ul>	326
<ul> <li>Juvenile arrest total</li> </ul>	192
Arrest Data par	

```
Arrest Rate per
100,000 population
                           6658.1
```

Arson	4	2	0	1
Simple Assault	119	93	33	24
Intimidation	6	2	0	0
Bribery	0	0	0	0
Counterfeiting/Forgerv	5	3	2	0
Vandalism	150	45	9	20
Drug/Narcotics	24	22	21	1
Drug Equipment	34	31	19	3
Embezzlement	0	0	0	0
Extortion/Blackmail	0	0	0	0
Fraud	5	1	0	0
Gambling	0	0	0	0
Kidnaping	4	1	2	0
Pornography	0	0	0	0
Prostitution	0	0	0	0
Forcible Sodomy	1	1	1	0
Sexual Assault w/Object	0	0	0	0
Forcible Fondling	19	11	1	1
Incest	0	0	0	0
Statutory Rape	5	3	2	0
Stolen Property	5	5	1	1
Weapon Law Violation	11	8	3	2
Total Group "A"	778	351	140	101









	Arrests		
Group "B" Arrests	Adult Juvenil		
Bad Checks	3	0	
Curfew/Vagrancy	0	11	
Disorderly Conduct	15	14	
DUI	85	3	
Drunkenness	2	0	
Family Offense-nonviolent	4	0	
Liquor Law Violation	35	15	
Peeping Tom	0	0	
Runawavs	0	9	
Trespass	3	2	
All Other Offenses	39	37	
Total Group "B"	186	91	

# **Jerome County Sheriff**

Population:

10,562

		County: Je		
	Offe	enses	Arr	ests
ses	# Reported	# Cleared	Adult	Juvenile
	0	0	0	0
auahter	0	0	0	0
-	4	1	1	0
	1	0	0	0
ault	24	18	12	3
	61	5	9	0
	104	11	8	2
neft	9	2	1	0
	0	0	0	0

<ul> <li>Group "A" Crime Rate per 100,000 population</li> </ul>	3739.8
<ul> <li>Summary based reporting crime rate per 100,000 population is calculated for other state crime comparisons only.</li> </ul>	1922.0
Arrest Overview <ul> <li>Arrest total</li> <li>% change from 1999</li> <li>Adult arrest total</li> <li>Juvenile arrest total</li> </ul>	306 -12.8 250 56
<ul> <li>Arrest Rate per 100,000 population</li> </ul>	2897.2

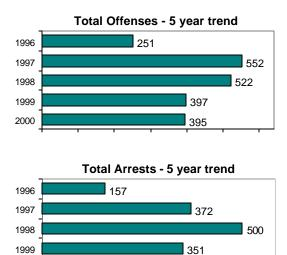
**Offense Overview** Offense total

Percent cleared

• % change from 1999

• # of cleared offenses

	Group "A" Offenses	# Reported	# Cleared	Adult	Juvenile
	Murder	0	0	0	0
	Negligent Manslaughter	0	0	0	0
395	Forcible Rape	4	1	1	0
-0.5	Robbery	1	0	0	0
124	Aggravated Assault	24	18	12	3
31.4	Burglary	61	5	9	0
	Larceny	104	11	8	2
	Motor Vehicle Theft	9	2	1	0
739.8	Arson	0	0	0	0
	Simple Assault	41	25	21	3
	Intimidation	5	3	2	1
	Bribery	1	1	1	0
	Counterfeiting/Forgerv	1	0	0	0
	Vandalism	83	11	8	4
922.0	Drug/Narcotics	28	25	29	3
	Drug Equipment	20	16	4	1
	Embezzlement	1	1	1	0
	Extortion/Blackmail	0	0	0	0
	Fraud	2	0	0	0
306	Gambling	0	0	0	0
-12.8	Kidnaping	0	0	0	0
250	Pornography	0	0	0	0
56	Prostitution	0	0	0	0
	Forcible Sodomy	0	0	0	0
	Sexual Assault w/Object	2	0	0	0
897.2	Forcible Fondling	1	0	0	0
	Incest	2	1	1	0
	Statutory Rape	1	0	0	0
	Stolen Property	4	4	5	0
	Weapon Law Violation	0	0	0	0
	Total Group "A"	395	124	103	17



306

	Arrests		
Group "B" Arrests	Adult	Juvenile	
Bad Checks	1	0	
Curfew/Vagrancy	0	0	
Disorderly Conduct	0	0	
DUI	75	2	
Drunkenness	1	0	
Family Offense-nonviolent	0	0	
Liquor Law Violation	27	17	
Peeping Tom	0	0	
Runawavs	0	6	
Trespass	2	1	
All Other Offenses	41	13	
Total Group "B"	147	39	

Idaho Reporting Agencies

1999

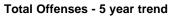
2000

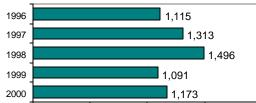
#### **Jerome County Total**

Population:
County:

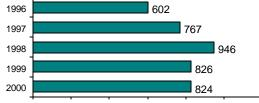
18,342 Jerome

			Offenses		Arrests	
		Group "A" Offenses	# Reported	# Cleared	Adult	Juvenile
		Murder	0	0	0	C
Offense Overview		Negligent Manslaughter	0	0	0	C
<ul> <li>Offense total</li> </ul>	1,173	Forcible Rape	10	4	3	C
<ul> <li>% change from 1999</li> </ul>	7.5	Robbery	1	0	0	C
<ul> <li># of cleared offenses</li> </ul>	475	Aggravated Assault	46	39	21	6
Percent cleared	40.5	Burglary	133	21	19	7
		Larceny	369	83	28	39
<ul> <li>Group "A" Crime Rate</li> </ul>		Motor Vehicle Theft	30	13	6	1
per 100,000 population	6395.2	Arson	4	2	0	1
		Simple Assault	160	118	54	27
Summary based reporting		Intimidation	11	5	2	1
crime rate per 100,000		Bribery	1	1	1	0
population is calculated		Counterfeiting/Forgerv	6	3	2	(
for other state crime		Vandalism	233	56	17	24
comparisons only.	3233.0	Drug/Narcotics	52	47	50	4
		Drug Equipment	54	47	23	4
		Embezzlement	1	1	1	0
		Extortion/Blackmail	0	0	0	C
Arrest Overview		Fraud	7	1	0	C
<ul> <li>Arrest total</li> </ul>	824	Gambling	0	0	0	C
% change from 1999	-0.2	Kidnaping	4	1	2	(
Adult arrest total	576	Pornography	0	0	0	(
<ul> <li>Juvenile arrest total</li> </ul>	248	Prostitution	0	0	0	0
		Forcible Sodomy	1	1	1	C
Arrest Rate per		Sexual Assault w/Object	2	0	0	C
100,000 population	4492.4	Forcible Fondling	20	11	1	1
		Incest	2	1	1	C
		Statutory Rape	6	3	2	C
		Stolen Property	9	9	6	1
		Weapon Law Violation	11	8	3	2
		Total Group "A"	1,173	475	243	118










	Arrests		
Group "B" Arrests	Adult	Juvenile	
Bad Checks	4	0	
Curfew/Vagrancy	0	11	
Disorderly Conduct	15	14	
DUI	160	5	
Drunkenness	3	0	
Family Offense-nonviolent	4	0	
Liquor Law Violation	62	32	
Peeping Tom	0	0	
Runaways	0	15	
Trespass	5	3	
All Other Offenses	80	50	
Total Group "B"	333	130	

## **Coeur d'Alene Police Department**

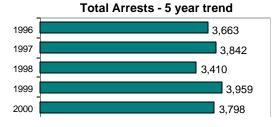
Population:
County:

34,514 Kootenai

19.201 N 61.2112.	1.911.9.~	Restly V. Mereller	Offenses		Arr	ests
		Group "A" Offenses	# Reported	# Cleared	Adult	Juvenile
		Murder	0	0	0	0
Offense Overview		Negligent Manslaughter	0	0	0	0
Offense total	4,970	Forcible Rape	18	8	4	2
<ul> <li>% change from 1999</li> </ul>	3.6	Robberv	24	8	6	2
• # of cleared offenses	2,298	Aggravated Assault	174	109	43	21
Percent cleared	46.2	Burglary	329	59	12	26
		Larceny	1.779	537	222	247
<ul> <li>Group "A" Crime Rate</li> </ul>		Motor Vehicle Theft	92	31	9	6
per 100,000 population	14400.0	Arson	17	4	3	1
		Simple Assault	714	585	311	63
<ul> <li>Summary based reporting</li> </ul>	9	Intimidation	151	94	13	2
crime rate per 100,000	-	Bribery	0	0	0	0
population is calculated		Counterfeiting/Forgerv	98	16	8	4
for other state crime		Vandalism	569	124	53	34
comparisons only.	7049.3	Drug/Narcotics	299	245	221	38
		Drug Equipment	322	276	113	27
		Embezzlement	43	34	19	4
		Extortion/Blackmail	1	1	1	0
Arrest Overview		Fraud	222	86	15	4
<ul> <li>Arrest total</li> </ul>	3,798	Gambling	0	0	0	0
% change from 1999	-4.1	Kidnaping	8	5	4	0
<ul> <li>Adult arrest total</li> </ul>	2,703	Pornography	3	2	1	0
<ul> <li>Juvenile arrest total</li> </ul>	1,095	Prostitution	0	0	0	0
		Forcible Sodomy	3	2	0	2
<ul> <li>Arrest Rate per</li> </ul>		Sexual Assault w/Object	2	1	0	1
100,000 population	11004.2	Forcible Fondling	25	10	3	1
		Incest	0	0	0	0
		Statutory Rape	10	5	0	0
		Stolen Property	21	13	4	4
		Weapon Law Violation	46	43	23	7
		Total Group "A"	4,970	2,298	1,088	496



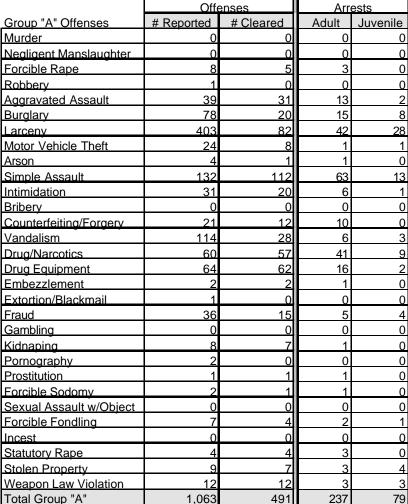
-					_	
2000					4,970	
_		1			1,010	
	•	•	•	•	•	



	Arrests		
Group "B" Arrests	Adult	Juvenile	
Bad Checks	13	1	
Curfew/Vagrancy	0	139	
Disorderly Conduct	68	11	
DUI	296	8	
Drunkenness	0	0	
Family Offense-nonviolent	6	2	
Liquor Law Violation	283	96	
Peeping Tom	0	0	
Runawavs	0	100	
Trespass	23	10	
All Other Offenses	926	232	
Total Group "B"	1.615	599	

#### **Post Falls Police Department**

		Group "A" Offenses	# Reported	# Clea
		Murder	0	
Offense Overview		Negligent Manslaughter	0	
<ul> <li>Offense total</li> </ul>	1,063	Forcible Rape	8	
% change from 1999	-13.9	Robberv	1	
• # of cleared offenses	491	Aggravated Assault	39	
Percent cleared	46.2	Burglary	78	
		Larceny	403	
<ul> <li>Group "A" Crime Rate</li> </ul>		Motor Vehicle Theft	24	
per 100,000 population	6163.4	Arson	4	
		Simple Assault	132	
<ul> <li>Summary based reporting</li> </ul>		Intimidation	31	
crime rate per 100,000		Bribery	0	
population is calculated		Counterfeiting/Forgerv	21	
for other state crime		Vandalism	114	
comparisons only.	3229.5	Drug/Narcotics	60	
		Drug Equipment	64	
		Embezzlement	2	
		Extortion/Blackmail	1	
Arrest Overview		Fraud	36	
<ul> <li>Arrest total</li> </ul>	879	Gambling	0	
% change from 1999	-6.6	Kidnaping	8	
<ul> <li>Adult arrest total</li> </ul>	660	Pornography	2	
<ul> <li>Juvenile arrest total</li> </ul>	219	Prostitution	1	
		Forcible Sodomy	2	
<ul> <li>Arrest Rate per</li> </ul>		Sexual Assault w/Object	0	
100,000 population	5096.5	Forcible Fondling	7	
		Incest	0	
		Statutory Rape	4	
		Stolen Property	9	



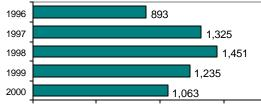
Population:

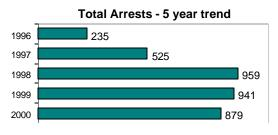
County:

17,247

Kootenai





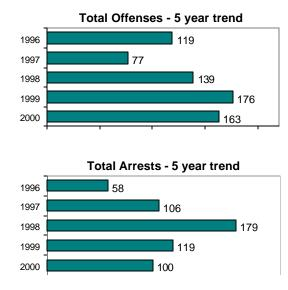


Note: 1996 crime data is based on summary based reporting.

Idaho Reporting Agencies

	Arrests		
Group "B" Arrests	Adult	Juvenile	
Bad Checks	40	0	
Curfew/Vagrancy	0	1	
Disorderly Conduct	8	2	
DUI	149	3	
Drunkenness	2	0	
Family Offense-nonviolent	14	0	
Liquor Law Violation	37	18	
Peeping Tom	1	0	
Runawavs	0	28	
Trespass	0	2	
All Other Offenses	172	86	
Total Group "B"	423	140	

Spirit Lake P	olice	Department		•	ation: inty:	1,376 Kootenai
26411504642					,	
				enses		ests
		Group "A" Offenses	# Reported	# Cleared	Adult	Juvenile
		Murder	0	0	0	0
Offense Overview		Negligent Manslaughter	0	0	0	0
<ul> <li>Offense total</li> </ul>	163	Forcible Rape	0	0	0	0
% change from 1999	-7.4	Robbery	0	0	0	0
<ul> <li># of cleared offenses</li> </ul>	42	Aggravated Assault	13	8	6	0
Percent cleared	25.8	Burglary	16	4	1	3
		Larceny	45	2	2	3
<ul> <li>Group "A" Crime Rate</li> </ul>		Motor Vehicle Theft	4	1	0	0
per 100,000 population	11845.9	Arson	1	1	0	0
		Simple Assault	12	10	6	0
<ul> <li>Summary based reporting</li> </ul>		Intimidation	6	1	1	0
crime rate per 100,000		Bribery	0	0	0	0
population is calculated		Counterfeiting/Forgerv	2	0	1	0
for other state crime		Vandalism	30	1	0	0
comparisons only.	5741.3	Drug/Narcotics	13	5	7	0
		Drug Equipment	9	7	0	0
		Embezzlement	0	0	0	0
		Extortion/Blackmail	0	0	0	0
Arrest Overview		Fraud	0	0	0	0
<ul> <li>Arrest total</li> </ul>	100	Gambling	0	0	0	0
<ul> <li>% change from 1999</li> </ul>	-16.0	Kidnaping	0	0	0	0
<ul> <li>Adult arrest total</li> </ul>	89	Pornography	0	0	0	0
<ul> <li>Juvenile arrest total</li> </ul>	11	Prostitution	0	0	0	0
Suverme arrest total		Forcible Sodomy	0	0	0	0
<ul> <li>Arrest Rate per</li> </ul>		Sexual Assault w/Object	0	0	0	0
100,000 population	7267.4	Forcible Fondling	7	1	0	1
	1201.4		0	0	0	0
		Incest Statutory Dana	3	0		0
		Statutory Rape			0	
		Stolen Property	0	0	0	0
		Weapon Law Violation		0	0	0
		Total Group "A"	163	42	24	1



	Arrests		
Group "B" Arrests	Adult	Juvenile	
Bad Checks	1	0	
Curfew/Vagrancy	0	0	
Disorderly Conduct	4	0	
DUI	16	0	
Drunkenness	0	0	
Family Offense-nonviolent	0	0	
Liquor Law Violation	5	0	
Peeping Tom	0	0	
Runawavs	0	0	
Trespass	0	0	
All Other Offenses	39	4	
Total Group "B"	65	4	

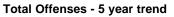
# **Kootenai County Sheriff**

County:

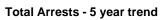
Population:

50,732 Kootenai

			Offenses		Arr	Arrests	
		Group "A" Offenses	# Reported	# Cleared	Adult	Juvenile	
		Murder	3	2	1	1	
Offense Overview		Negligent Manslaughter	0	0	0	C	
<ul> <li>Offense total</li> </ul>	2,628	Forcible Rape	23	18	6	2	
% change from 1999	30.2	Robberv	9	3	1	1	
• # of cleared offenses	1,040	Aggravated Assault	110	75	40	Ę	
Percent cleared	39.6	Burglary	298	57	20	51	
		Larceny	710	88	44	51	
<ul> <li>Group "A" Crime Rate</li> </ul>		Motor Vehicle Theft	79	18	7	6	
per 100,000 population	5180.2	Arson	14	0	0	(	
		Simple Assault	440	329	156	29	
• Summary based reporting		Intimidation	53	27	10	1	
crime rate per 100,000		Bribery	0	0	0	(	
population is calculated		Counterfeiting/Forgerv	29	6	3	1	
for other state crime		Vandalism	446	56	9	17	
comparisons only.	2456.0	Drug/Narcotics	154	149	96	18	
		Drug Equipment	132	130	24	C,	
		Embezzlement	9	4	1		
		Extortion/Blackmail	0	0	0	(	
Arrest Overview		Fraud	43	9	0	1	
<ul> <li>Arrest total</li> </ul>	2,396	Gambling	0	0	0	C	
% change from 1999	6.0	Kidnaping	3	3	1	(	
<ul> <li>Adult arrest total</li> </ul>	1,982	Pornography	0	0	0	(	
<ul> <li>Juvenile arrest total</li> </ul>	414	Prostitution	0	0	0	C	
		Forcible Sodomy	5	5	1	C	
<ul> <li>Arrest Rate per</li> </ul>		Sexual Assault w/Object	0	0	0	0	
100,000 population	4722.9	Forcible Fondling	29	28	4	5	
		Incest	2	2	2	C	
		Statutory Rape	10	9	1	(	
		Stolen Property	12	9	2	4	
		Weapon Law Violation	15	13	6	(	
		Total Group "A"	2,628	1.040	435	205	









	Arrests		
Group "B" Arrests	Adult	Juvenile	
Bad Checks	2	0	
Curfew/Vagrancy	0	0	
Disorderly Conduct	22	3	
DUI	289	5	
Drunkenness	1	0	
Family Offense-nonviolent	1	0	
Liquor Law Violation	24	13	
Peeping Tom	0	0	
Runaways	0	65	
Trespass	12	2	
All Other Offenses	1,196	121	
Total Group "B"	1.547	209	

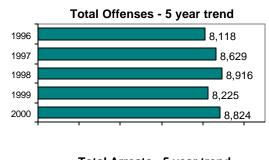
## **Kootenai County Total**

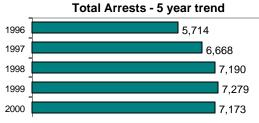
Population:
County

County:

103,869 Kootenai

			Offe	enses	Arr	ests
		<u>Group "A" Offenses</u>	# Reported	# Cleared	Adult	Juvenile
		Murder	3	2	1	1
Offense Overview		Negligent Manslaughter	0	0	0	0
<ul> <li>Offense total</li> </ul>	8,824	Forcible Rape	49	31	13	4
% change from 1999	7.3	Robbery	34	11	7	3
<ul> <li># of cleared offenses</li> </ul>	3,871	Aggravated Assault	336	223	102	28
Percent cleared	43.9	Burglary	721	140	48	88
		Larcenv	2.937	709	310	329
<ul> <li>Group "A" Crime Rate</li> </ul>		Motor Vehicle Theft	199	58	17	13
per 100,000 population	8495.3	Arson	36	6	4	1
		Simple Assault	1.298	1.036	536	105
<ul> <li>Summary based reporting</li> </ul>		Intimidation	241	142	30	4
crime rate per 100,000		Bribery	0	0	0	0
population is calculated		Counterfeiting/Forgerv	150	34	22	5
for other state crime		Vandalism	1,159	209	68	54
comparisons only.	4154.3	Drug/Narcotics	526	456	365	65
		Drug Equipment	527	475	153	38
		Embezzlement	54	40	21	7
		Extortion/Blackmail	2	1	1	0
Arrest Overview		Fraud	301	110	20	9
<ul> <li>Arrest total</li> </ul>	7,173	Gambling	0	0	0	0
% change from 1999	-1.5	Kidnaping	19	15	6	0
<ul> <li>Adult arrest total</li> </ul>	5,434	Pornography	5	2	1	0
<ul> <li>Juvenile arrest total</li> </ul>	1,739	Prostitution	1	1	1	0
		Forcible Sodomy	10	8	2	2
<ul> <li>Arrest Rate per</li> </ul>		Sexual Assault w/Object	2	1	0	1
100,000 population	6905.8	Forcible Fondling	68	43	9	8
		Incest	2	2	2	0
		Statutory Rape	27	19	4	0
		Stolen Property	42	29	9	12
		Weapon Law Violation	75	68	32	10
		Total Group "A"	8,824	3,871	1,784	787






	Arrests		
Group "B" Arrests	Adult	Juvenile	
Bad Checks	56	1	
Curfew/Vagrancy	0	140	
Disorderly Conduct	102	16	
DUI	750	16	
Drunkenness	3	0	
Family Offense-nonviolent	21	2	
Liquor Law Violation	349	127	
Peeping Tom	1	0	
Runaways	0	193	
Trespass	35	14	
All Other Offenses	2,333	443	
Total Group "B"	3.650	952	

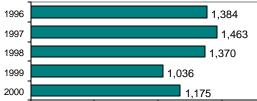
#### **Moscow Police Department**

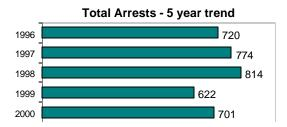
Population:	
County:	
	٨rr

21,291 Latah

			Offe	enses	Arre	ests
		Group "A" Offenses	# Reported	# Cleared	Adult	Juvenile
		Murder	0	0	0	0
Offense Overview		Negligent Manslaughter	0	0	0	0
<ul> <li>Offense total</li> </ul>	1,175	Forcible Rape	9	5	1	0
% change from 1999	13.4	Robbery	3	1	1	0
<ul> <li># of cleared offenses</li> </ul>	408	Aggravated Assault	7	7	5	2
Percent cleared	34.7	Burglary	85	20	15	4
		Larcenv	486	102	81	26
<ul> <li>Group "A" Crime Rate</li> </ul>		Motor Vehicle Theft	17	4	1	1
per 100,000 population	5518.8	Arson	8	1	1	0
		Simple Assault	114	77	45	2
<ul> <li>Summary based reporting</li> </ul>		Intimidation	3	1	0	1
crime rate per 100,000		Bribery	0	0	0	0
population is calculated		Counterfeiting/Forgery	51	27	9	1
for other state crime		Vandalism	220	29	18	2
comparisons only.	2888.5	Drug/Narcotics	60	56	49	6
		Drug Equipment	65	61	40	3
		Embezzlement	8	3	6	0
		Extortion/Blackmail	1	0	0	0
Arrest Overview		Fraud	26	5	4	1
<ul> <li>Arrest total</li> </ul>	701	Gambling	0	0	0	0
% change from 1999	12.7	Kidnaping	0	0	0	0
<ul> <li>Adult arrest total</li> </ul>	612	Pornography	1	0	0	0
<ul> <li>Juvenile arrest total</li> </ul>	89	Prostitution	0	0	0	0
		Forcible Sodomy	1	1	1	0
<ul> <li>Arrest Rate per</li> </ul>		Sexual Assault w/Object	0	0	0	0
100,000 population	3292.5	Forcible Fondling	2	0	0	0
		Incest	0	0	0	0
		Statutory Rape	0	0	0	0
		Stolen Property	0	0	0	0
		Weapon Law Violation	8	8	6	2
		Total Group "A"	1,175	408	283	51

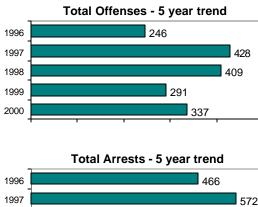






	A	rrests
Group "B" Arrests	Adult	Juvenile
Bad Checks	1	0
Curfew/Vagrancy	0	0
Disorderly Conduct	1	0
DUI	94	2
Drunkenness	0	0
Family Offense-nonviolent	0	0
Liquor Law Violation	162	13
Peeping Tom	3	0
Runawavs	0	0
Trespass	13	0
All Other Offenses	55	23
Total Group "B"	329	38

Latah Cou	intv	Sheriff		Popula		13,644
		SHCIII		Cou	-	Latah
				enses		ests
		Group "A" Offenses	# Reported	# Cleared	Adult 1	Juvenile
0		Murder	0	1		0
• Offense Overview	337	Negligent Manslaughter	4	3	0	0
		Forcible Rape	4	, in the second s	•	v
• % change from 1999	15.8	Robbery	3	0	0	0
<ul> <li># of cleared offenses</li> <li>Demonstrate and demonstrate</li> </ul>	161	Aggravated Assault	<u> </u>	<u>3</u> 13	7	1
Percent cleared	47.8	Burglary				3
			56	10	5	1
Group "A" Crime Rate	0.470.0	Motor Vehicle Theft	8	4	3	0
per 100,000 population	2470.0	Arson	0	0	0	0
		Simple Assault	65	51	34	3
<ul> <li>Summary based reporting</li> </ul>		Intimidation	2	2	1	C
crime rate per 100,000		Bribery	0	0	0	
population is calculated		Counterfeiting/Forgery	4	4	2	0
for other state crime		Vandalism	87	20	6	5
comparisons only.	945.5	Drug/Narcotics	23	23	21	4
		Drug Equipment	22	22	12	1
		Embezzlement	0	0	0	C
		Extortion/Blackmail	0	0	0	
Arrest Overview		Fraud	1	1	1	C
<ul> <li>Arrest total</li> </ul>	388	Gambling	0	0	0	C
% change from 1999	5.1	Kidnaping	0	0	0	C
<ul> <li>Adult arrest total</li> </ul>	315	Pornography	0	0	0	C
<ul> <li>Juvenile arrest total</li> </ul>	73	Prostitution	0	0	0	C
		Forcible Sodomy	0	0	0	0
<ul> <li>Arrest Rate per</li> </ul>		Sexual Assault w/Object	0	0	0	C
100,000 population	2843.7	Forcible Fondling	1	1	1	C
		Incest	0	0	0	0
		Statutory Rape	2	2	2	C
		Stolen Property	0	0	0	C
		Weapon Law Violation	1	1	1	C
		Total Group "A"	337	161	98	18






	A	rrests
Group "B" Arrests	Adult	Juvenile
Bad Checks	10	0
Curfew/Vagrancy	0	0
Disorderly Conduct	0	0
DUI	53	2
Drunkenness	0	0
Family Offense-nonviolent	1	0
Liquor Law Violation	22	26
Peeping Tom	0	0
Runaways	0	15
Trespass	2	1
All Other Offenses	129	11
Total Group "B"	217	55

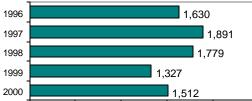
#### **Latah County Total**


Population: County:

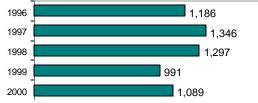
34,935 Latah

	accession of		Offenses		Arrests	
		Group "A" Offenses	# Reported	# Cleared	Adult	Juvenile
		Murder	# Reported		Adult 1	Juvernie
Offense Overview			0	1	0	0
Offense Overview	4 5 4 0	Negligent Manslaughter	13	0	0	Ŭ
Offense total	1,512	Forcible Rape		8	•	0
• % change from 1999	13.9	Robbery	3	1	1	0
• # of cleared offenses	569	Aggravated Assault	10	10	6	3
Percent cleared	37.6	Burglary	142	33	22	7
		Larceny	542	112	86	27
Group "A" Crime Rate		Motor Vehicle Theft	25	8	4	1
per 100,000 population	4328.0	Arson	8	1	1	0
		Simple Assault	179	128	79	5
<ul> <li>Summary based reporting</li> </ul>		Intimidation	5	3	1	1
crime rate per 100,000		Bribery	0	0	0	0
population is calculated		Counterfeiting/Forgery	55	31	11	1
for other state crime		Vandalism	307	49	24	7
comparisons only.	2129.7	Drug/Narcotics	83	79	70	10
		Drug Equipment	87	83	52	4
		Embezzlement	8	3	6	0
		Extortion/Blackmail	1	0	0	0
Arrest Overview		Fraud	27	6	5	1
<ul> <li>Arrest total</li> </ul>	1,089	Gambling	0	0	0	0
% change from 1999	9.9	Kidnaping	0	0	0	0
<ul> <li>Adult arrest total</li> </ul>	927	Pornography	1	0	0	0
<ul> <li>Juvenile arrest total</li> </ul>	162	Prostitution	0	0	0	0
		Forcible Sodomy	1	1	1	0
<ul> <li>Arrest Rate per</li> </ul>		Sexual Assault w/Object	0	0	0	0
100,000 population	3117.2	Forcible Fondling	3	1	1	0
		Incest	0	0	0	0
		Statutory Rape	2	2	2	0
		Stolen Property	0	0	0	0
		Weapon Law Violation	9	9	7	2
		Total Group "A"	1,512	569	381	69



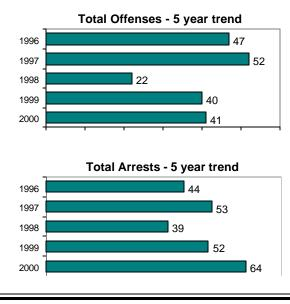






	A	rrests
Group "B" Arrests	Adult	Juvenile
Bad Checks	11	0
Curfew/Vagrancy	0	0
Disorderly Conduct	1	0
DUI	147	4
Drunkenness	0	0
Family Offense-nonviolent	1	0
Liquor Law Violation	184	39
Peeping Tom	3	0
Runawavs	0	15
Trespass	15	1
All Other Offenses	184	34
Total Group "B"	546	93

Kamiah M	ars	nal		Popul Cou	ation: inty:	1,160 Lewis
			Offe	enses	Arr	ests
		Group "A" Offenses	# Reported	# Cleared	Adult	Juvenile
		Murder	0	0	0	0
Offense Overview		Negligent Manslaughter	0	0	0	0
<ul> <li>Offense total</li> </ul>	41	Forcible Rape	1	1	1	0
% change from 1999	2.5	Robberv	0	0	0	0
<ul> <li># of cleared offenses</li> </ul>	27	Aggravated Assault	0	0	0	0
Percent cleared	65.9	Burglary	1	1	1	0
		Larcenv	10	4	1	2
<ul> <li>Group "A" Crime Rate</li> </ul>		Motor Vehicle Theft	0	0	0	0
per 100,000 population	3534.5	Arson	0	0	0	0
		Simple Assault	13	12	10	1
<ul> <li>Summary based reporting</li> </ul>		Intimidation	0	0	0	0
crime rate per 100,000		Bribery	0	0	0	0
population is calculated		Counterfeiting/Forgery	1	0	0	0
for other state crime		Vandalism	11	5	3	2
comparisons only.	1034.5	Drug/Narcotics	1	1	1	0
		Drug Equipment	1	1	0	1
		Embezzlement	0	0	0	0
		Extortion/Blackmail	0	0	0	0
Arrest Overview		Fraud	0	0	0	0
Arrest total	64	Gambling	0	0	0	0
<ul> <li>% change from 1999</li> </ul>	23.1	Kidnaping	0	0	0	0
<ul> <li>Adult arrest total</li> </ul>	51	Pornography	0	0	0	0
<ul> <li>Juvenile arrest total</li> </ul>	13	Prostitution	0	0	0	0
		Forcible Sodomy	0	0	0	0
<ul> <li>Arrest Rate per</li> </ul>		Sexual Assault w/Object	0	0	0	0
100,000 population	5517.2	Forcible Fondling	0	0	0	0
,		Incest	0	0	0	0
		Statutory Rape	0	0	0	0
		Stolen Property	0	0	0	0
		Weapon Law Violation	2	2	1	2
		Total Group "A"	41	27	18	8



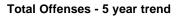
	A	rrests
Group "B" Arrests	Adult	Juvenile
Bad Checks	4	0
Curfew/Vagrancy	0	0
Disorderly Conduct	1	0
DUI	8	0
Drunkenness	0	0
Family Offense-nonviolent	0	0
Liquor Law Violation	3	4
Peeping Tom	0	0
Runaways	0	0
Trespass	0	0
All Other Offenses	17	1
Total Group "B"	33	5

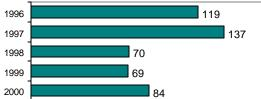
# **Lewis County Sheriff**

Population: County:

2,587 Lewis

			Offe	enses	Arre	ests
		Group "A" Offenses	# Reported	# Cleared	Adult	Juvenile
		Murder	0	0	0	0
Offense Overview		Negligent Manslaughter	0	0	0	0
<ul> <li>Offense total</li> </ul>	84	Forcible Rape	0	0	0	0
% change from 1999	21.7	Robbery	0	0	0	0
<ul> <li># of cleared offenses</li> </ul>	41	Aggravated Assault	2	2	1	1
Percent cleared	48.8	Burglary	7	2	0	0
		Larceny	21	3	2	1
<ul> <li>Group "A" Crime Rate</li> </ul>		Motor Vehicle Theft	2	2	1	0
per 100,000 population	3247.0	Arson	0	0	0	0
		Simple Assault	18	11	7	0
<ul> <li>Summary based reporting</li> </ul>		Intimidation	4	2	0	0
crime rate per 100,000		Bribery	0	0	0	0
population is calculated		Counterfeiting/Forgerv	0	0	0	0
for other state crime		Vandalism	13	3	4	0
comparisons only.	1237.0	Drug/Narcotics	5	5	4	0
		Drug Equipment	4	4	2	0
		Embezzlement	0	0	0	0
		Extortion/Blackmail	0	0	0	0
Arrest Overview		Fraud	1	1	1	0
<ul> <li>Arrest total</li> </ul>	126	Gambling	0	0	0	0
% change from 1999	28.6	Kidnaping	0	0	0	0
<ul> <li>Adult arrest total</li> </ul>	107	Pornography	0	0	0	0
<ul> <li>Juvenile arrest total</li> </ul>	19	Prostitution	0	0	0	0
		Forcible Sodomy	0	0	0	0
<ul> <li>Arrest Rate per</li> </ul>		Sexual Assault w/Object	0	0	0	0
100,000 population	4870.5	Forcible Fondling	5	4	0	0
		Incest	0	0	0	0
		Statutory Rape	0	0	0	0
		Stolen Property	1	1	1	0
		Weapon Law Violation	1	1	0	0
		Total Group "A"	84	41	23	2









	Ai	rrests
Group "B" Arrests	Adult	Juvenile
Bad Checks	3	0
Curfew/Vagrancy	0	0
Disorderly Conduct	7	0
DUI	14	1
Drunkenness	0	0
Family Offense-nonviolent	2	0
Liquor Law Violation	11	11
Peeping Tom	0	0
Runaways	0	4
Trespass	1	1
All Other Offenses	46	0
Total Group "B"	84	17

# **Lewis County Total**

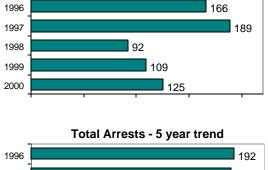
Population:	
County:	

3,747

Lewis

			Offenses		Arrests	
		Group "A" Offenses	# Reported	# Cleared	Adult	Juvenile
		Murder	0	0	0	0
Offense Overview		Negligent Manslaughter	0	0	0	0
<ul> <li>Offense total</li> </ul>	125	Forcible Rape	1	1	1	0
% change from 1999	14.7	Robbery	0	0	0	0
<ul> <li># of cleared offenses</li> </ul>	68	Aggravated Assault	2	2	1	1
Percent cleared	54.4	Burglary	8	3	1	0
		Larceny	31	7	3	3
<ul> <li>Group "A" Crime Rate</li> </ul>		Motor Vehicle Theft	2	2	1	0
per 100,000 population	3336.0	Arson	0	0	0	0
		Simple Assault	31	23	17	1
<ul> <li>Summary based reporting</li> </ul>		Intimidation	4	2	0	0
crime rate per 100,000		Bribery	0	0	0	0
population is calculated		Counterfeiting/Forgerv	1	0	0	0
for other state crime		Vandalism	24	8	7	2
comparisons only.	1174.3	Drug/Narcotics	6	6	5	0
		Drug Equipment	5	5	2	1
		Embezzlement	0	0	0	0
		Extortion/Blackmail	0	0	0	0
Arrest Overview		Fraud	1	1	1	0
<ul> <li>Arrest total</li> </ul>	190	Gambling	0	0	0	0
% change from 1999	26.7	Kidnaping	0	0	0	0
<ul> <li>Adult arrest total</li> </ul>	158	Pornography	0	0	0	0
<ul> <li>Juvenile arrest total</li> </ul>	32	Prostitution	0	0	0	0
		Forcible Sodomy	0	0	0	0
<ul> <li>Arrest Rate per</li> </ul>		Sexual Assault w/Object	0	0	0	0
100,000 population	5070.7	Forcible Fondling	5	4	0	0
		Incest	0	0	0	0
		Statutory Rape	0	0	0	0
		Stolen Property	1	1	1	0
		Weapon Law Violation	3	3	1	2
		Total Group "A"	125	68	41	10

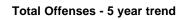


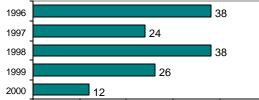





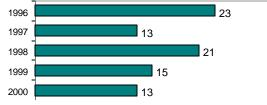
	Arrests		
Group "B" Arrests	Adult	Juvenile	
Bad Checks	7	0	
Curfew/Vagrancy	0	0	
Disorderly Conduct	8	0	
DUI	22	1	
Drunkenness	0	0	
Family Offense-nonviolent	2	0	
Liquor Law Violation	14	15	
Peeping Tom	0	0	
Runawavs	0	4	
Trespass	1	1	
All Other Offenses	63	1	
Total Group "B"	117	22	

<b>Lincoln County</b>	Sheri	ff - County Total		Popul	ation: inty:	2,646 Lincoln
Ellisolli Assurà	VIIGI				,	
				enses		ests
		Group "A" Offenses	# Reported	# Cleared	Adult	Juvenile
		Murder	0	0	0	(
Offense Overview	4.0	Negligent Manslaughter	0	0	0	(
Offense total	12	Forcible Rape	0	0	0	(
• % change from 1999	-53.8	Robbery	0	0	0	(
• # of cleared offenses	2	Aggravated Assault	1	1	1	(
Percent cleared	16.7	Burglary	0	0	0	(
		Larceny	4	0	0	(
<ul> <li>Group "A" Crime Rate</li> </ul>		Motor Vehicle Theft	0	0	0	(
per 100,000 population	453.5	Arson	0	0	0	(
		Simple Assault	0	0	0	(
<ul> <li>Summary based reporting</li> </ul>		Intimidation	0	0	0	(
crime rate per 100,000		Bribery	0	0	0	(
population is calculated		Counterfeiting/Forgery	0	0	0	(
for other state crime		Vandalism	5	0	0	(
comparisons only.	189.0	Drug/Narcotics	1	1	1	(
		Drug Equipment	0	0	0	(
		Embezzlement	0	0	0	(
		Extortion/Blackmail	0	0	0	(
Arrest Overview		Fraud	0	0	0	(
<ul> <li>Arrest total</li> </ul>	13	Gambling	0	0	0	(
% change from 1999	-13.3	Kidnaping	0	0	0	(
<ul> <li>Adult arrest total</li> </ul>	13	Pornography	0	0	0	(
<ul> <li>Juvenile arrest total</li> </ul>	0	Prostitution	0	0	0	(
		Forcible Sodomy	0	0	0	(
<ul> <li>Arrest Rate per</li> </ul>		Sexual Assault w/Object	0	0	0	(
100,000 population	491.3	Forcible Fondling	1	0	0	(
		Incest	0	0	0	(
		Statutory Rape	0	0	0	(
		Stolen Property	0	0	0	
		Weapon Law Violation	0	0	0	(
		Total Group "A"	12	2	2	Ì



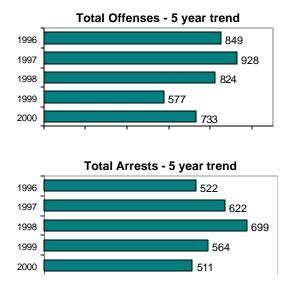






	Arrests		
Group "B" Arrests	Adult	Juvenile	
Bad Checks	1	0	
Curfew/Vagrancy	0	0	
Disorderly Conduct	0	0	
DUI	8	0	
Drunkenness	0	0	
Family Offense-nonviolent	2	0	
Liquor Law Violation	0	0	
Peeping Tom	0	0	
Runawavs	0	0	
Trespass	0	0	
All Other Offenses	0	0	
Total Group "B"	11	0	

<b>Rexburg Pol</b>	ice D	epartment		Popul Cou		17,257 Madison
			Offenses		Arr	ests
		Group "A" Offenses	# Reported	# Cleared	Adult	Juvenile
		Murder	0	0	0	0
Offense Overview		Negligent Manslaughter	0	0	0	0
<ul> <li>Offense total</li> </ul>	733	Forcible Rape	3	1	1	0
% change from 1999	27.0	Robberv	2	1	1	0
• # of cleared offenses	287	Aggravated Assault	5	4	2	0
Percent cleared	39.2	Burglary	26	15	1	6
		Larceny	290	65	22	26
<ul> <li>Group "A" Crime Rate</li> </ul>		Motor Vehicle Theft	12	4	4	1
per 100,000 population	4247.6	Arson	0	0	0	0
		Simple Assault	82	58	29	11
<ul> <li>Summary based reporting</li> </ul>		Intimidation	3	2	0	0
crime rate per 100,000		Bribery	0	0	0	0
population is calculated		Counterfeiting/Forgerv	16	1	1	0
for other state crime		Vandalism	163	27	10	14
comparisons only.	1958.6	Drug/Narcotics	46	42	44	19
		Drug Equipment	35	34	9	2
		Embezzlement	4	2	1	0
		Extortion/Blackmail	1	1	0	0
Arrest Overview		Fraud	12	5	3	1
<ul> <li>Arrest total</li> </ul>	511	Gambling	0	0	0	0
% change from 1999	-9.4	Kidnaping	0	0	0	0
<ul> <li>Adult arrest total</li> </ul>	341	Pornography	0	0	0	0
<ul> <li>Juvenile arrest total</li> </ul>	170	Prostitution	0	0	0	0
		Forcible Sodomy	0	0	0	0
<ul> <li>Arrest Rate per</li> </ul>		Sexual Assault w/Object	1	0	0	0
100,000 population	2961.1	Forcible Fondling	8	5	1	0
		Incest	0	0	0	0
		Statutory Rape	4	4	3	0
		Stolen Property	12	8	3	2
		Weapon Law Violation	8	8	2	2
		Total Group "A"	733	287	137	84



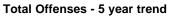
		1	
	Arrests		
Group "B" Arrests	Adult	Juvenile	
Bad Checks	2	0	
Curfew/Vagrancy	0	2	
Disorderly Conduct	4	0	
DUI	31	3	
Drunkenness	0	0	
Family Offense-nonviolent	0	0	
Liquor Law Violation	69	33	
Peeping Tom	1	0	
Runaways	0	5	
Trespass	6	0	
All Other Offenses	91	43	
Total Group "B"	204	86	

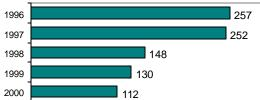
## **Madison County Sheriff**


Population: County:

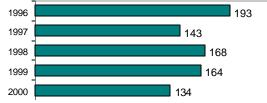
10,210 Madison

111011100111 - 19-3	6-18-2-2-		Offenses		Arrests	
		Group "A" Offenses	# Reported	# Cleared	Adult	Juvenile
		Murder	0	0	0	0
Offense Overview		Negligent Manslaughter	0	0	0	0
<ul> <li>Offense total</li> </ul>	112	Forcible Rape	0	0	0	0
% change from 1999	-13.8	Robberv	0	0	0	0
<ul> <li># of cleared offenses</li> </ul>	42	Aggravated Assault	2	2	2	0
Percent cleared	37.5	Burglary	12	2	3	1
		Larceny	28	5	3	1
<ul> <li>Group "A" Crime Rate</li> </ul>		Motor Vehicle Theft	5	1	0	1
per 100,000 population	1097.0	Arson	0	0	0	0
		Simple Assault	11	9	11	1
<ul> <li>Summary based reporting</li> </ul>		Intimidation	3	0	0	0
crime rate per 100,000		Bribery	0	0	0	0
population is calculated		Counterfeiting/Forgery	0	0	0	0
for other state crime		Vandalism	34	6	2	8
comparisons only.	460.3	Drug/Narcotics	10	10	16	1
		Drug Equipment	2	2	2	1
		Embezzlement	0	0	0	0
		Extortion/Blackmail	0	0	0	0
Arrest Overview		Fraud	0	0	0	0
<ul> <li>Arrest total</li> </ul>	134	Gambling	0	0	0	0
% change from 1999	-18.3	Kidnaping	0	0	0	0
<ul> <li>Adult arrest total</li> </ul>	100	Pornography	0	0	0	0
<ul> <li>Juvenile arrest total</li> </ul>	34	Prostitution	0	0	0	0
		Forcible Sodomy	0	0	0	0
<ul> <li>Arrest Rate per</li> </ul>		Sexual Assault w/Object	0	0	0	0
100,000 population	1312.4	Forcible Fondling	5	5	2	0
		Incest	0	0	0	0
		Statutory Rape	0	0	0	0
		Stolen Property	0	0	0	0
		Weapon Law Violation	0	0	0	0
		Total Group "A"	112	42	41	14









	Arrests		
Group "B" Arrests	Adult Juveni		
Bad Checks	0	0	
Curfew/Vagrancy	0	0	
Disorderly Conduct	0	0	
DUI	30	0	
Drunkenness	6	3	
Family Offense-nonviolent	1	0	
Liquor Law Violation	13	7	
Peeping Tom	0	0	
Runawavs	0	6	
Trespass	3	0	
All Other Offenses	6	4	
Total Group "B"	59	20	

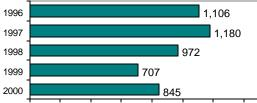
#### **Madison County Total**

Population:
County:

27,467 Madison

			Offenses		Arrests	
		Group "A" Offenses	# Reported	# Cleared	Adult	Juvenile
		Murder	0	0	0	0
Offense Overview		Negligent Manslaughter	0	0	0	0
<ul> <li>Offense total</li> </ul>	845	Forcible Rape	3	1	1	0
% change from 1999	19.5	Robbery	2	1	1	0
<ul> <li># of cleared offenses</li> </ul>	329	Aggravated Assault	7	6	4	0
Percent cleared	38.9	Burglary	38	17	4	7
		Larceny	318	70	25	27
<ul> <li>Group "A" Crime Rate</li> </ul>		Motor Vehicle Theft	17	5	4	2
per 100,000 population	3076.4	Arson	0	0	0	0
		Simple Assault	93	67	40	12
<ul> <li>Summary based reporting</li> </ul>		Intimidation	6	2	0	0
crime rate per 100,000		Bribery	0	0	0	0
population is calculated		Counterfeiting/Forgerv	16	1	1	0
for other state crime		Vandalism	197	33	12	22
comparisons only.	1401.7	Drug/Narcotics	56	52	60	20
		Drug Equipment	37	36	11	3
		Embezzlement	4	2	1	0
		Extortion/Blackmail	1	1	0	0
Arrest Overview		Fraud	12	5	3	1
<ul> <li>Arrest total</li> </ul>	645	Gambling	0	0	0	0
% change from 1999	-11.4	Kidnaping	0	0	0	0
<ul> <li>Adult arrest total</li> </ul>	441	Pornography	0	0	0	0
<ul> <li>Juvenile arrest total</li> </ul>	204	Prostitution	0	0	0	0
		Forcible Sodomy	0	0	0	0
<ul> <li>Arrest Rate per</li> </ul>		Sexual Assault w/Object	1	0	0	0
100,000 population	2348.3	Forcible Fondling	13	10	3	0
		Incest	0	0	0	0
		Statutory Rape	4	4	3	0
		Stolen Property	12	8	3	2
		Weapon Law Violation	8	8	2	2
		Total Group "A"	845	329	178	98









	Arrests		
Group "B" Arrests	Adult	Juvenile	
Bad Checks	2	0	
Curfew/Vagrancy	0	2	
Disorderly Conduct	4	0	
DUI	61	3	
Drunkenness	6	3	
Family Offense-nonviolent	1	0	
Liquor Law Violation	82	40	
Peeping Tom	1	0	
Runawavs	0	11	
Trespass	9	0	
All Other Offenses	97	47	
Total Group "B"	263	106	

#### **Heyburn Police Department**

180

120

66.7

6209.0

2069.7

168

3.7

147

21

Total Group "A"

5795.1

-31.8

**Offense Overview** • Offense total

• % change from 1999

• # of cleared offenses

• Group "A" Crime Rate per 100,000 population

• Summary based reporting crime rate per 100,000 population is calculated for other state crime comparisons only.

Percent cleared

**Arrest Overview** Arrest total

• % change from 1999

· Juvenile arrest total

• Adult arrest total

 Arrest Rate per 100,000 population

	Offenses		Arr	ests
Group "A" Offenses	# Reported	# Cleared	Adult	Juvenile
Murder	0	0	0	0
Neoligent Manslaughter	0	0	0	0
Forcible Rape	0	0	1	0
Robbery	1	1	0	0
Aggravated Assault	9	9	3	3
Burglary	12	4	1	3
Larceny	30	9	7	0
Motor Vehicle Theft	7	4	5	0
Arson	1	0	0	0
Simple Assault	49	47	21	3
Intimidation	13	8	4	0
Bribery	0	0	0	0
Counterfeiting/Forgerv	4	3	3	0
Vandalism	27	8	0	1
Drug/Narcotics	9	9	10	1
Drug Equipment	10	10	6	1
Embezzlement	0	0	0	0
Extortion/Blackmail	0	0	0	0
Fraud	1	1	1	0
Gambling	0	0	0	0
Kidnaping	0	0	0	0
Pornography	0	0	0	0
Prostitution	0	0	0	0
Forcible Sodomy	0	0	0	0
Sexual Assault w/Object	0	0	0	0
Forcible Fondling	4	4	0	1
Incest	0	0	0	0
Statutory Rape	0	0	0	0
Stolen Property	2	2	2	1
Weapon Law Violation	1	1	0	0

180

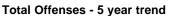
Population:

County:

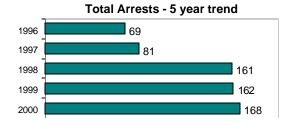
2,899

14

Minidoka





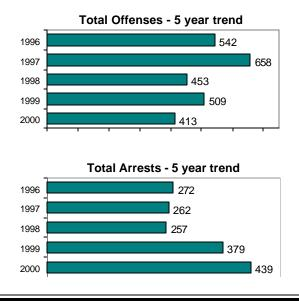


	Arrests		
Group "B" Arrests	Adult	Juvenile	
Bad Checks	1	0	
Curfew/Vagrancy	0	0	
Disorderly Conduct	2	0	
DUI	14	0	
Drunkenness	0	0	
Family Offense-nonviolent	0	0	
Liquor Law Violation	6	2	
Peeping Tom	1	0	
Runawavs	0	2	
Trespass	0	0	
All Other Offenses	59	3	
Total Group "B"	83	7	

120

64

<b>Rupert Poli</b>	ce D	epartment		Popul Cou	ation: inty:	5,645 Minidoka
		A. we concerned	Offe	enses	Arr	ests
		Group "A" Offenses	# Reported	# Cleared	Adult	Juvenile
		Murder	0	0	0	0
Offense Overview		Negligent Manslaughter	0	0	0	0
<ul> <li>Offense total</li> </ul>	413	Forcible Rape	7	6	0	2
% change from 1999	-18.9	Robbery	2	2	0	0
• # of cleared offenses	220	Aggravated Assault	5	5	5	0
Percent cleared	53.3	Burglary	18	7	4	4
		Larcenv	113	36	10	24
<ul> <li>Group "A" Crime Rate</li> </ul>		Motor Vehicle Theft	5	2	2	0
per 100,000 population	7316.2	Arson	0	0	0	0
		Simple Assault	60	57	37	10
<ul> <li>Summary based reporting</li> </ul>		Intimidation	6	2	0	0
crime rate per 100,000		Bribery	0	0	0	0
population is calculated		Counterfeiting/Forgery	13	11	6	4
for other state crime		Vandalism	100	15	6	1
comparisons only.	2657.2	Drug/Narcotics	26	26	25	4
		Drug Equipment	32	31	14	5
		Embezzlement	0	0	0	0
		Extortion/Blackmail	0	0	0	0
Arrest Overview		Fraud	2	2	1	1
<ul> <li>Arrest total</li> </ul>	439	Gambling	0	0	0	0
% change from 1999	15.8	Kidnaping	1	0	0	0
<ul> <li>Adult arrest total</li> </ul>	298	Pornography	0	0	0	0
<ul> <li>Juvenile arrest total</li> </ul>	141	Prostitution	0	0	0	0
		Forcible Sodomy	2	1	0	0
<ul> <li>Arrest Rate per</li> </ul>		Sexual Assault w/Object	1	0	0	0
100,000 population	7776.8	Forcible Fondling	5	4	1	0
		Incest	1	0	0	0
		Statutory Rape	1	1	1	0
		Stolen Property	5	5	6	0
		Weapon Law Violation	8	7	1	0
		Total Group "A"	413	220	119	55



	Arrests		
Group "B" Arrests	Adult	Juvenile	
Bad Checks	3	0	
Curfew/Vagrancy	0	1	
Disorderly Conduct	3	21	
DUI	68	5	
Drunkenness	2	0	
Family Offense-nonviolent	0	0	
Liquor Law Violation	27	30	
Peeping Tom	0	0	
Runawavs	0	8	
Trespass	1	3	
All Other Offenses	75	18	
Total Group "B"	179	86	

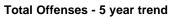
# **Minidoka County Sheriff**

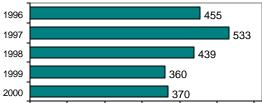
County:

Population:

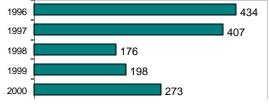
11,630 Minidoka

		A anarm	Offenses		Arr	ests
		Group "A" Offenses	# Reported	# Cleared	Adult	Juvenile
		Murder	0	0	0	0
Offense Overview		Negligent Manslaughter	0	0	0	0
<ul> <li>Offense total</li> </ul>	370	Forcible Rape	1	1	0	1
% change from 1999	2.8	Robbery	0	0	0	0
• # of cleared offenses	118	Aggravated Assault	14	13	5	2
Percent cleared	31.9	Burglary	36	4	1	0
		Larceny	114	6	3	2
<ul> <li>Group "A" Crime Rate</li> </ul>		Motor Vehicle Theft	18	6	2	2
per 100,000 population	3181.4	Arson	0	0	0	0
		Simple Assault	54	43	29	4
• Summary based reporting		Intimidation	9	7	1	1
crime rate per 100,000		Bribery	0	0	0	0
population is calculated		Counterfeiting/Forgerv	12	4	4	0
for other state crime		Vandalism	83	12	4	4
comparisons only.	1573.5	Drug/Narcotics	13	11	11	0
		Drug Equipment	1	0	0	0
		Embezzlement	1	1	2	0
		Extortion/Blackmail	0	0	0	0
Arrest Overview		Fraud	2	1	0	1
<ul> <li>Arrest total</li> </ul>	273	Gambling	0	0	0	0
% change from 1999	37.9	Kidnaping	2	2	1	0
<ul> <li>Adult arrest total</li> </ul>	222	Pornography	0	0	0	0
<ul> <li>Juvenile arrest total</li> </ul>	51	Prostitution	0	0	0	0
		Forcible Sodomy	0	0	0	0
<ul> <li>Arrest Rate per</li> </ul>		Sexual Assault w/Object	0	0	0	0
100,000 population	2347.4	Forcible Fondling	7	4	4	0
		Incest	0	0	0	0
		Statutory Rape	0	0	0	0
		Stolen Property	3	3	5	0
		Weapon Law Violation	0	0	0	0
		Total Group "A"	370	118	72	17









	Arrests		
Group "B" Arrests	Adult	Juvenile	
Bad Checks	4	0	
Curfew/Vagrancy	0	0	
Disorderly Conduct	4	1	
DUI	40	0	
Drunkenness	0	0	
Family Offense-nonviolent	0	0	
Liquor Law Violation	3	3	
Peeping Tom	0	0	
Runawavs	0	16	
Trespass	7	0	
All Other Offenses	92	14	
Total Group "B"	150	34	

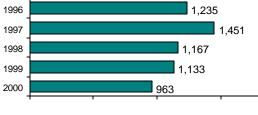
# Minidoka County Total

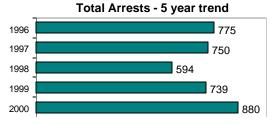
Population:
County:

20,174 Minidoka

			Offenses		Arre	ests
		Group "A" Offenses	# Reported	# Cleared	Adult	Juvenile
		Murder	0	0	0	0
Offense Overview		Negligent Manslaughter	0	0	0	0
<ul> <li>Offense total</li> </ul>	963	Forcible Rape	8	7	1	3
% change from 1999	-15.0	Robbery	3	3	0	0
<ul> <li># of cleared offenses</li> </ul>	458	Aggravated Assault	28	27	13	5
Percent cleared	47.6	Burglary	66	15	6	7
		Larceny	257	51	20	26
<ul> <li>Group "A" Crime Rate</li> </ul>		Motor Vehicle Theft	30	12	9	2
per 100,000 population	4773.5	Arson	1	0	0	0
		Simple Assault	163	147	87	17
<ul> <li>Summary based reporting</li> </ul>		Intimidation	28	17	5	1
crime rate per 100,000		Bribery	0	0	0	0
population is calculated		Counterfeiting/Forgery	29	18	13	4
for other state crime		Vandalism	210	35	10	6
comparisons only.	1948.1	Drug/Narcotics	48	46	46	5
		Drug Equipment	43	41	20	6
		Embezzlement	1	1	2	0
		Extortion/Blackmail	0	0	0	0
Arrest Overview		Fraud	5	4	2	2
<ul> <li>Arrest total</li> </ul>	880	Gambling	0	0	0	0
% change from 1999	19.1	Kidnaping	3	2	1	0
<ul> <li>Adult arrest total</li> </ul>	667	Pornography	0	0	0	0
<ul> <li>Juvenile arrest total</li> </ul>	213	Prostitution	0	0	0	0
		Forcible Sodomy	2	1	0	0
<ul> <li>Arrest Rate per</li> </ul>		Sexual Assault w/Object	1	0	0	0
100,000 population	4362.1	Forcible Fondling	16	12	5	1
		Incest	1	0	0	0
		Statutory Rape	1	1	1	0
		Stolen Property	10	10	13	1
		Weapon Law Violation	9	8	1	0
		Total Group "A"	963	458	255	86







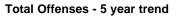
	Arrests		
Group "B" Arrests	Adult	Juvenile	
Bad Checks	8	0	
Curfew/Vagrancy	0	1	
Disorderly Conduct	9	22	
DUI	122	5	
Drunkenness	2	0	
Family Offense-nonviolent	0	0	
Liquor Law Violation	36	35	
Peeping Tom	1	0	
Runawavs	0	26	
Trespass	8	3	
All Other Offenses	226	35	
Total Group "B"	412	127	

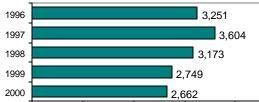
# **Lewiston Police Department**

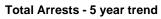
Population:
County:

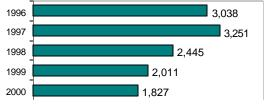
30,904 Nez Perce

			Offenses		Arr	ests
		Group "A" Offenses	# Reported	# Cleared	Adult	Juvenile
		Murder	0	0	0	0
Offense Overview		Negligent Manslaughter	0	0	0	0
<ul> <li>Offense total</li> </ul>	2,662	Forcible Rape	6	1	1	0
% change from 1999	-3.2	Robbery	12	3	1	3
<ul> <li># of cleared offenses</li> </ul>	1,098	Aggravated Assault	37	28	22	4
Percent cleared	41.2	Burglary	223	32	24	27
		Larceny	962	232	135	129
<ul> <li>Group "A" Crime Rate</li> </ul>		Motor Vehicle Theft	53	12	3	9
per 100,000 population	8613.8	Arson	10	4	1	5
		Simple Assault	427	357	244	56
<ul> <li>Summary based reporting</li> </ul>		Intimidation	26	23	3	0
crime rate per 100,000		Bribery	0	0	0	0
population is calculated		Counterfeiting/Forgerv	70	12	17	3
for other state crime		Vandalism	435	61	22	28
comparisons only.	4216.3	Drug/Narcotics	136	133	62	29
		Drug Equipment	153	151	77	39
		Embezzlement	17	4	0	0
		Extortion/Blackmail	0	0	0	0
Arrest Overview		Fraud	26	8	1	0
<ul> <li>Arrest total</li> </ul>	1,827	Gambling	0	0	0	0
% change from 1999	-9.1	Kidnaping	1	1	0	0
<ul> <li>Adult arrest total</li> </ul>	1,300	Pornography	0	0	0	0
<ul> <li>Juvenile arrest total</li> </ul>	527	Prostitution	0	0	0	0
		Forcible Sodomy	0	0	0	0
<ul> <li>Arrest Rate per</li> </ul>		Sexual Assault w/Object	0	0	0	0
100,000 population	5911.9	Forcible Fondling	34	9	4	2
		Incest	0	0	1	0
		Statutory Rape	2	1	0	0
		Stolen Property	0	0	0	0
		Weapon Law Violation	32	26	13	7
		Total Group "A"	2,662	1,098	631	341









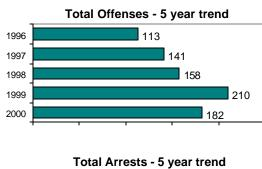
	Arrests		
Group "B" Arrests	Adult	Juvenile	
Bad Checks	3	0	
Curfew/Vagrancy	0	15	
Disorderly Conduct	86	15	
DUI	263	5	
Drunkenness	0	0	
Family Offense-nonviolent	32	1	
Liquor Law Violation	197	129	
Peeping Tom	0	0	
Runawavs	0	2	
Trespass	35	4	
All Other Offenses	53	15	
Total Group "B"	669	186	

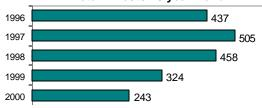
# **Nez Perce County Sheriff**

Pop	oulation:
С	ounty:

5,372 Nez Perce

			Offenses		Arr	Arrests	
		Group "A" Offenses	# Reported	# Cleared	Adult	Juvenile	
		Murder	0	0	0	0	
Offense Overview		Negligent Manslaughter	0	0	0	0	
<ul> <li>Offense total</li> </ul>	182	Forcible Rape	1	0	0	0	
% change from 1999	-13.3	Robbery	1	0	0	0	
<ul> <li># of cleared offenses</li> </ul>	81	Aggravated Assault	4	2	1	0	
Percent cleared	44.5	Burglary	18	1	0	1	
		Larcenv	47	2	4	0	
<ul> <li>Group "A" Crime Rate</li> </ul>		Motor Vehicle Theft	6	0	0	0	
per 100,000 population	3387.9	Arson	0	0	0	0	
		Simple Assault	43	36	32	0	
<ul> <li>Summary based reporting</li> </ul>		Intimidation	0	0	0	0	
crime rate per 100,000		Bribery	0	0	0	0	
population is calculated		Counterfeiting/Forgerv	0	0	0	0	
for other state crime		Vandalism	20	2	1	0	
comparisons only.	1433.4	Drug/Narcotics	18	16	11	2	
		Drug Equipment	16	16	9	1	
		Embezzlement	0	0	0	0	
		Extortion/Blackmail	0	0	0	0	
Arrest Overview		Fraud	0	0	0	1	
<ul> <li>Arrest total</li> </ul>	243	Gambling	0	0	0	0	
% change from 1999	-25.0	Kidnaping	0	0	0	0	
<ul> <li>Adult arrest total</li> </ul>	220	Pornography	0	0	0	0	
<ul> <li>Juvenile arrest total</li> </ul>	23	Prostitution	0	0	0	0	
		Forcible Sodomy	0	0	0	0	
<ul> <li>Arrest Rate per</li> </ul>		Sexual Assault w/Object	0	0	0	0	
100,000 population	4523.5	Forcible Fondling	2	2	1	0	
		Incest	0	0	0	0	
		Statutory Rape	1	0	0	0	
		Stolen Property	0	0	0	0	
		Weapon Law Violation	5	4	2	0	
		Total Group "A"	182	81	61	5	





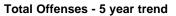
	Arrests		
Group "B" Arrests	Adult	Juvenile	
Bad Checks	0	0	
Curfew/Vagrancy	0	0	
Disorderly Conduct	4	0	
DUI	77	0	
Drunkenness	3	0	
Family Offense-nonviolent	3	0	
Liquor Law Violation	34	18	
Peeping Tom	0	0	
Runaways	0	0	
Trespass	5	0	
All Other Offenses	33	0	
Total Group "B"	159	18	

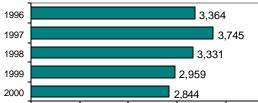
### **Nez Perce County Total**

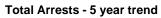
Population:
County:

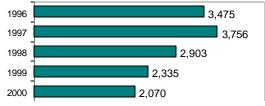
36,276 Nez Perce

			Off	enses	Arrests	
		Group "A" Offenses	# Reported	# Cleared	Adult	Juvenile
		Murder	0	0	0	
Offense Overview		Negligent Manslaughter	0	0	0	0
Offense total	2,844	Forcible Rape	7	1	1	0
• % change from 1999	-3.9	Robberv	13	3	1	3
<ul> <li># of cleared offenses</li> </ul>	1,179	Aggravated Assault	41	30	23	4
<ul> <li>Percent cleared</li> </ul>	41.5	Burglary	241	33	24	28
		Larceny	1.009	234	139	129
<ul> <li>Group "A" Crime Rate</li> </ul>		Motor Vehicle Theft	59	12	3	9
per 100,000 population	7839.9	Arson	10	4	1	5
		Simple Assault	470	393	276	56
<ul> <li>Summary based reporting</li> </ul>		Intimidation	26	23	3	0
crime rate per 100,000		Bribery	0	0	0	0
population is calculated		Counterfeiting/Forgery	70	12	17	3
for other state crime		Vandalism	455	63	23	28
comparisons only.	3804.2	Drug/Narcotics	154	149	73	31
		Drug Equipment	169	167	86	40
		Embezzlement	17	4	0	0
		Extortion/Blackmail	0	0	0	0
Arrest Overview		Fraud	26	8	1	1
<ul> <li>Arrest total</li> </ul>	2,070	Gambling	0	0	0	0
% change from 1999	-11.3	Kidnaping	1	1	0	0
<ul> <li>Adult arrest total</li> </ul>	1,520	Pornography	0	0	0	0
<ul> <li>Juvenile arrest total</li> </ul>	550	Prostitution	0	0	0	0
		Forcible Sodomy	0	0	0	0
<ul> <li>Arrest Rate per</li> </ul>		Sexual Assault w/Object	0	0	0	0
100,000 population	5706.3	Forcible Fondling	36	11	5	2
		Incest	0	0	1	0
		Statutory Rape	3	1	0	0
		Stolen Property	0	0	0	0
		Weapon Law Violation	37	30	15	7
		Total Group "A"	2,844	1,179	692	346



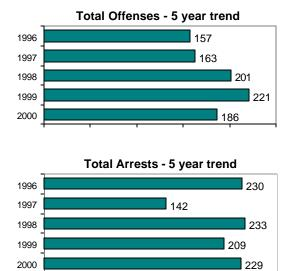






	Arrests		
Group "B" Arrests	Adult	Juvenile	
Bad Checks	3	0	
Curfew/Vagrancy	0	15	
Disorderly Conduct	90	15	
DUI	340	5	
Drunkenness	3	0	
Family Offense-nonviolent	35	1	
Liquor Law Violation	231	147	
Peeping Tom	0	0	
Runawavs	0	2	
Trespass	40	4	
All Other Offenses	86	15	
Total Group "B"	828	204	

Onoido County	Charif	f County Total		Popu	ation:	4,125
Uneiga County	<b>JIIG[]]</b>	f - County Total		Cou	inty:	Oneida
aunan annula		a answer a server		enses	Arr	ests
		Group "A" Offenses	# Reported	# Cleared	Adult	Juvenile
		Murder	1	1	1	0
Offense Overview		Negligent Manslaughter	0	0	0	0
<ul> <li>Offense total</li> </ul>	186	Forcible Rape	0	0	0	0
% change from 1999	-15.8	Robbery	0	0	0	0
# of cleared offenses	105	Aggravated Assault	5	4	4	0
Percent cleared	56.5	Burglary	18	2	2	0
		Larceny	47	14	3	11
<ul> <li>Group "A" Crime Rate</li> </ul>		Motor Vehicle Theft	0	0	0	0
per 100,000 population	4509.1	Arson	0	0	0	0
		Simple Assault	37	35	16	9
<ul> <li>Summary based reporting</li> </ul>		Intimidation	3	1	0	0
crime rate per 100,000		Briberv	0	0	0	0
population is calculated		Counterfeiting/Forgery	0	0	0	0
for other state crime		Vandalism	28	4	0	6
comparisons only.	1721.2	Drug/Narcotics	23	22	30	3
		Drug Equipment	20	20	3	0
		Embezzlement	0	0	0	0
		Extortion/Blackmail	0	0	0	0
Arrest Overview		Fraud	2	1	1	0
Arrest total	229	Gambling	0	0	0	0
<ul> <li>% change from 1999</li> </ul>	9.6	Kidnaping	0	0	0	0
<ul> <li>Adult arrest total</li> </ul>	151	Pornography	0	0	0	0
<ul> <li>Juvenile arrest total</li> </ul>	78	Prostitution	0	0	0	0
	10	Forcible Sodomy	0	0	0	0
<ul> <li>Arrest Rate per</li> </ul>		Sexual Assault w/Object	0	0	0	0
100,000 population	5551.5	Forcible Fondling	2	1	1	0
	0001.0	Incest	0	0	0	0
		Statutory Rape	0	0	0	0
		Stolen Property	0	0	0	0
		Weapon Law Violation	0	0	1	4
		Total Group "A"	186	105	62	33



	Arrests		
Group "B" Arrests	Adult	Juvenile	
Bad Checks	0	0	
Curfew/Vagrancy	0	14	
Disorderly Conduct	7	5	
DUI	39	1	
Drunkenness	0	0	
Family Offense-nonviolent	6	1	
Liquor Law Violation	20	10	
Peeping Tom	0	0	
Runaways	0	1	
Trespass	1	1	
All Other Offenses	16	12	
Total Group "B"	89	45	

### **Homedale Police Department**

221

26.3

38.5

8742.1

3876.6

172

4.2

106

66

6803.8

85

• Offense Overview

• % change from 1999

• # of cleared offenses

 Group "A" Crime Rate per 100,000 population

 Summary based reporting crime rate per 100,000 population is calculated for other state crime comparisons only.

Percent cleared

Arrest OverviewArrest total

• % change from 1999

· Juvenile arrest total

• Adult arrest total

 Arrest Rate per 100,000 population

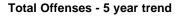
		enses	Arrests		
Group "A" Offenses	# Reported	# Cleared	Adult	Juvenile	
Murder	0	0	0	0	
Negligent Manslaughter	0	0	0	0	
Forcible Rape	0	0	0	0	
Robbery	1	0	0	0	
Aggravated Assault	5	2	2	1	
Burglary	25	2	0	2	
Larceny	62	23	7	15	
Motor Vehicle Theft	5	2	0	0	
Arson	0	0	0	0	
Simple Assault	23	14	9	4	
Intimidation	4	4	4	0	
Bribery	0	0	0	0	
Counterfeiting/Forgerv	4	1	1	0	
Vandalism	60	10	2	8	
Drug/Narcotics	7	7	4	1	
Drug Equipment	15	15	9	1	
Embezzlement	0	0	0	0	
Extortion/Blackmail	0	0	0	0	
Fraud	5	1	0	1	
Gambling	0	0	0	0	
Kidnaping	0	0	0	0	
Pornography	0	0	0	0	
Prostitution	0	0	0	0	
Forcible Sodomy	0	0	0	0	
Sexual Assault w/Object	0	0	0	0	
Forcible Fondling	0	0	0	0	
Incest	0	0	0	0	
Statutory Rape	0	0	0	0	
Stolen Property	2	1	1	0	
Weapon Law Violation	3	3	2	0	
Total Group "A"	221	85	41	33	

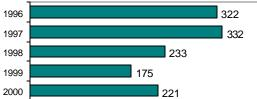
Population:

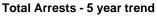
County:

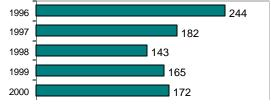
2,528

Owyhee









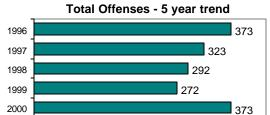
	Arrests		
Group "B" Arrests	Adult	Juvenile	
Bad Checks	0	0	
Curfew/Vagrancy	0	1	
Disorderly Conduct	1	2	
DUI	27	0	
Drunkenness	0	0	
Family Offense-nonviolent	0	1	
Liquor Law Violation	3	6	
Peeping Tom	0	0	
Runawavs	0	15	
Trespass	1	1	
All Other Offenses	33	7	
Total Group "B"	65	33	

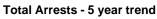
# **Owyhee County Sheriff**

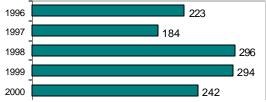
Population:	
County:	

8,116 Owyhee

			Offenses		Arrests	
		<u>Group "A" Offenses</u>	# Reported	# Cleared	Adult	Juvenile
		Murder	0	0	0	0
Offense Overview		Negligent Manslaughter	0	0	0	0
<ul> <li>Offense total</li> </ul>	373	Forcible Rape	5	3	3	0
% change from 1999	37.1	Robbery	0	0	0	0
• # of cleared offenses	142	Aggravated Assault	21	13	5	1
Percent cleared	38.1	Burglary	42	10	4	8
		Larceny	110	28	19	6
<ul> <li>Group "A" Crime Rate</li> </ul>		Motor Vehicle Theft	7	5	1	1
per 100,000 population	4595.9	Arson	0	0	0	0
		Simple Assault	29	23	15	1
<ul> <li>Summary based reporting</li> </ul>		Intimidation	2	1	0	0
crime rate per 100,000		Bribery	0	0	0	0
population is calculated		Counterfeiting/Forgerv	4	3	2	1
for other state crime		Vandalism	98	14	3	0
comparisons only.	2279.4	Drug/Narcotics	17	17	11	6
		Drug Equipment	14	14	2	5
		Embezzlement	0	0	0	0
		Extortion/Blackmail	1	0	0	0
Arrest Overview		Fraud	5	2	1	0
<ul> <li>Arrest total</li> </ul>	242	Gambling	0	0	0	0
% change from 1999	-17.7	Kidnaping	0	0	0	0
<ul> <li>Adult arrest total</li> </ul>	157	Pornography	0	0	0	0
<ul> <li>Juvenile arrest total</li> </ul>	85	Prostitution	0	0	0	0
		Forcible Sodomy	0	0	0	0
<ul> <li>Arrest Rate per</li> </ul>		Sexual Assault w/Object	0	0	0	0
100,000 population	2981.8	Forcible Fondling	7	1	2	0
		Incest	1	1	0	0
		Statutory Rape	1	1	1	0
		Stolen Property	1	0	0	0
		Weapon Law Violation	8	6	0	2
		Total Group "A"	373	142	69	31







	Arrests		
Group "B" Arrests	Adult	Juvenile	
Bad Checks	0	0	
Curfew/Vagrancy	0	0	
Disorderly Conduct	0	0	
DUI	23	1	
Drunkenness	0	0	
Family Offense-nonviolent	0	1	
Liquor Law Violation	16	23	
Peeping Tom	0	0	
Runawavs	0	7	
Trespass	7	1	
All Other Offenses	42	21	
Total Group "B"	88	54	

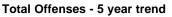
# **Owyhee County Total**

County:

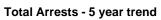
Population:

10,644 Owyhee

			Offe	enses	Arrests	
		Group "A" Offenses	# Reported	# Cleared	Adult	Juvenile
		Murder	0	0	0	0
Offense Overview		Negligent Manslaughter	0	0	0	0
<ul> <li>Offense total</li> </ul>	594	Forcible Rape	5	3	3	0
% change from 1999	32.9	Robberv	1	0	0	0
• # of cleared offenses	227	Aggravated Assault	26	15	7	2
Percent cleared	38.2	Burglary	67	12	4	10
		Larceny	172	51	26	21
<ul> <li>Group "A" Crime Rate</li> </ul>		Motor Vehicle Theft	12	7	1	1
per 100,000 population	5580.6	Arson	0	0	0	0
		Simple Assault	52	37	24	5
<ul> <li>Summary based reporting</li> </ul>		Intimidation	6	5	4	0
crime rate per 100,000		Bribery	0	0	0	0
population is calculated		Counterfeiting/Forgerv	8	4	3	1
for other state crime		Vandalism	158	24	5	8
comparisons only.	2658.8	Drug/Narcotics	24	24	15	7
		Drug Equipment	29	29	11	6
		Embezzlement	0	0	0	0
		Extortion/Blackmail	1	0	0	0
Arrest Overview		Fraud	10	3	1	1
<ul> <li>Arrest total</li> </ul>	414	Gambling	0	0	0	0
% change from 1999	-9.8	Kidnaping	0	0	0	0
<ul> <li>Adult arrest total</li> </ul>	263	Pornography	0	0	0	0
<ul> <li>Juvenile arrest total</li> </ul>	151	Prostitution	0	0	0	0
		Forcible Sodomy	0	0	0	0
<ul> <li>Arrest Rate per</li> </ul>		Sexual Assault w/Object	0	0	0	0
100,000 population	3889.5	Forcible Fondling	7	1	2	0
		Incest	1	1	0	0
		Statutory Rape	1	1	1	0
		Stolen Property	3	1	1	0
		Weapon Law Violation	11	9	2	2
		Total Group "A"	594	227	110	64









	Arrests		
Group "B" Arrests	Adult	Juvenile	
Bad Checks	0	0	
Curfew/Vagrancy	0	1	
Disorderly Conduct	1	2	
DUI	50	1	
Drunkenness	0	0	
Family Offense-nonviolent	0	2	
Liquor Law Violation	19	29	
Peeping Tom	0	0	
Runaways	0	22	
Trespass	8	2	
All Other Offenses	75	28	
Total Group "B"	153	87	

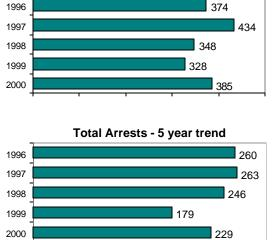
# **Fruitland Police Department**

Population:
County:

3,805 Payette

			Offe	enses	Arre	ests
		Group "A" Offenses	# Reported	# Cleared	Adult	Juvenile
		Murder	0	0	0	0
Offense Overview		Negligent Manslaughter	0	0	0	0
<ul> <li>Offense total</li> </ul>	385	Forcible Rape	0	0	0	0
% change from 1999	17.4	Robberv	1	1	0	0
<ul> <li># of cleared offenses</li> </ul>	130	Aggravated Assault	10	10	4	1
Percent cleared	33.8	Burglary	43	6	0	2
		Larcenv	123	22	8	5
Group "A" Crime Rate		Motor Vehicle Theft	7	4	1	0
per 100,000 population	10118.3	Arson	2	1	0	2
		Simple Assault	65	55	33	3
<ul> <li>Summary based reporting</li> </ul>		Intimidation	3	2	0	0
crime rate per 100,000		Bribery	0	0	0	0
population is calculated		Counterfeiting/Forgerv	4	0	0	0
for other state crime		Vandalism	85	16	1	0
comparisons only.	4888.3	Drug/Narcotics	7	1	0	1
		Drug Equipment	8	4	1	1
		Embezzlement	1	0	0	0
		Extortion/Blackmail	0	0	0	0
Arrest Overview		Fraud	14	2	1	0
<ul> <li>Arrest total</li> </ul>	229	Gambling	0	0	0	0
% change from 1999	27.9	Kidnaping	1	1	1	0
<ul> <li>Adult arrest total</li> </ul>	168	Pornography	0	0	0	0
<ul> <li>Juvenile arrest total</li> </ul>	61	Prostitution	0	0	0	0
		Forcible Sodomy	0	0	0	0
<ul> <li>Arrest Rate per</li> </ul>		Sexual Assault w/Object	0	0	0	0
100,000 population	6018.4	Forcible Fondling	3	1	0	0
		Incest	0	0	0	0
		Statutory Rape	2	0	0	0
		Stolen Property	0	0	0	0
		Weapon Law Violation	6	4	2	0
		Total Group "A"	385	130	52	15





	A	rests		
Group "B" Arrests	Adult	Juvenile		
Bad Checks	5	0		
Curfew/Vagrancy	0	9		
Disorderly Conduct	1	0		
DUI	31	3		
Drunkenness	4	0		
Family Offense-nonviolent	0	0		
Liquor Law Violation	9	12		
Peeping Tom	0	0		
Runawavs	0	3		
Trespass	3	0		
All Other Offenses	63	19		
Total Group "B"	116	46		

### **New Plymouth Police Department**

75

45

60.0

5357.1

2285.7

42

26

16

-37.3

3000.0

-20.2

• Offense Overview

• % change from 1999

• # of cleared offenses

 Group "A" Crime Rate per 100,000 population

comparisons only.

• % change from 1999

· Juvenile arrest total

• Adult arrest total

 Arrest Rate per 100,000 population

Arrest OverviewArrest total

 Summary based reporting crime rate per 100,000 population is calculated for other state crime

Percent cleared

	Offe	enses	Arr	ests
Group "A" Offenses	# Reported	# Cleared	Adult	Juvenile
Murder	0	0	0	(
Negligent Manslaughter	0	0	0	(
Forcible Rape	1	0	0	(
Robbery	0	0	0	(
Aggravated Assault	0	0	0	(
Burglary	6	2	1	
Larceny	24	13	3	1 <sup>.</sup>
Motor Vehicle Theft	1	0	0	
Arson	0	0	0	(
Simple Assault	24	15	5	
Intimidation	1	0	0	(
Bribery	0	0	0	(
Counterfeiting/Forgerv	2	2	1	
Vandalism	2	2	1	(
Drug/Narcotics	4	4	3	
Drug Equipment	7	6	2	
Embezzlement	0	0	0	
Extortion/Blackmail	0	0	0	
Fraud	1	1	0	(
Gambling	0	0	0	
Kidnaping	0	0	0	
Pornography	0	0	0	
Prostitution	0	0	0	
Forcible Sodomy	0	0	0	
Sexual Assault w/Object	0	0	0	
Forcible Fondling	2	0	0	
Incest	0	0	0	
Statutory Rape	0	0	0	
Stolen Property	0	0	0	

C


75

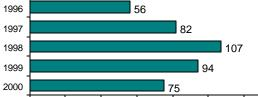
Population:

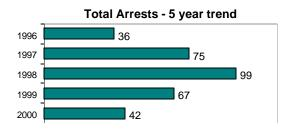
County:

1,400

Payette







	Arrests		
Group "B" Arrests	Adult	Juvenile	
Bad Checks	1	0	
Curfew/Vagrancy	0	0	
Disorderly Conduct	0	0	
DUI	5	0	
Drunkenness	0	0	
Family Offense-nonviolent	0	0	
Liquor Law Violation	2	0	
Peeping Tom	0	0	
Runawavs	0	1	
Trespass	0	0	
All Other Offenses	2	0	
Total Group "B"	10	1	

0

45

Weapon Law Violation

Total Group "A"

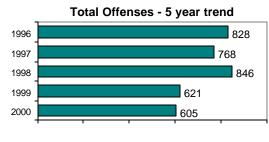
0

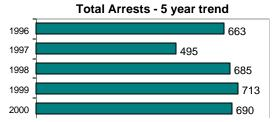
16

0

15

Payette Dept	of Pi	uhlic Safety		•	lation:	7,054
I ayerie Depi		ablic balely		Cou	unty:	Payette
			Off	enses	Arre	ests
		Group "A" Offenses	# Reported	# Cleared	Adult	Juvenile
		Murder	0	0	0	0
Offense Overview		Negligent Manslaughter	0	0	0	0
<ul> <li>Offense total</li> </ul>	605	Forcible Rape	2	2	0	0
% change from 1999	-2.6	Robbery	1	1	1	0
# of cleared offenses	337	Aggravated Assault	14	10	5	1
Percent cleared	55.7	Burglary	57	14	3	14
		Larceny	165	51	17	33
<ul> <li>Group "A" Crime Rate</li> </ul>		Motor Vehicle Theft	8	3	1	1
per 100,000 population	8576.7	Arson	2	2	0	2
		Simple Assault	89	81	41	8
<ul> <li>Summary based reporting</li> </ul>		Intimidation	4	2	2	2
crime rate per 100,000		Bribery	0	0	0	0
population is calculated		Counterfeiting/Forgerv	7	5	3	2
for other state crime		Vandalism	107	20	4	8
comparisons only.	3529.9	Drug/Narcotics	64	63	65	11
		Drug Equipment	64	64	18	13
		Embezzlement	0	0	0	0
		Extortion/Blackmail	0	0	0	0
Arrest Overview		Fraud	3	2	2	0
<ul> <li>Arrest total</li> </ul>	690	Gambling	0	0	0	0
% change from 1999	-3.2	Kidnaping	1	0	0	0
<ul> <li>Adult arrest total</li> </ul>	471	Pornography	0	0	0	0
<ul> <li>Juvenile arrest total</li> </ul>	219	Prostitution	2	2	2	0
		Forcible Sodomy	0	0	0	0
<ul> <li>Arrest Rate per</li> </ul>		Sexual Assault w/Object	0	0	0	0
100,000 population	9781.7	Forcible Fondling	7	7	3	4
		Incest	0	0	0	0
		Statutory Rape	1	1	1	0
		Stolen Property	3	3	2	1
		Weapon Law Violation	4	4	3	2
		Total Group "A"	605	337	173	102



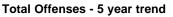


	Arrests		
Group "B" Arrests	Adult	Juvenile	
Bad Checks	4	0	
Curfew/Vagrancy	0	12	
Disorderly Conduct	16	4	
DUI	106	7	
Drunkenness	4	0	
Family Offense-nonviolent	0	0	
Liquor Law Violation	43	55	
Peeping Tom	0	0	
Runaways	0	1	
Trespass	4	0	
All Other Offenses	121	38	
Total Group "B"	298	117	

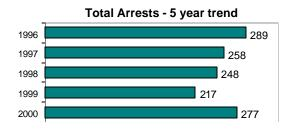
### **Payette County Sheriff**

Population: County: 8,319 Payette

			Offenses		Arr	ests
		Group "A" Offenses	# Reported	# Cleared	Adult	Juvenile
		Murder	0	0	0	0
Offense Overview		Negligent Manslaughter	0	0	0	0
<ul> <li>Offense total</li> </ul>	254	Forcible Rape	0	0	0	0
% change from 1999	9.0	Robbery	1	1	1	0
<ul> <li># of cleared offenses</li> </ul>	128	Aggravated Assault	9	8	7	0
Percent cleared	50.4	Burglary	27	3	1	2
		Larcenv	63	7	3	4
<ul> <li>Group "A" Crime Rate</li> </ul>		Motor Vehicle Theft	17	3	0	2
per 100,000 population	3053.3	Arson	1	1	1	0
		Simple Assault	45	40	36	1
<ul> <li>Summary based reporting</li> </ul>		Intimidation	1	1	1	0
crime rate per 100,000		Bribery	0	0	0	0
population is calculated		Counterfeiting/Forgerv	4	1	1	0
for other state crime		Vandalism	20	5	3	0
comparisons only.	1418.4	Drug/Narcotics	24	22	19	8
,,,,,,,,,,,,,,,,,,,,,,,,,,,,,,,,,,,,,,,	-	Drug Equipment	28	28	9	3
		Embezzlement	1	1	0	0
		Extortion/Blackmail	0	0	0	0
Arrest Overview		Fraud	1	1	0	0
<ul> <li>Arrest total</li> </ul>	277	Gambling	0	0	0	0
% change from 1999	27.6	Kidnaping	1	1	1	0
<ul> <li>Adult arrest total</li> </ul>	212	Pornography	0	0	0	0
<ul> <li>Juvenile arrest total</li> </ul>	65	Prostitution	0	0	0	0
		Forcible Sodomy	0	0	0	0
<ul> <li>Arrest Rate per</li> </ul>		Sexual Assault w/Object	0	0	0	0
100,000 population	3329.7	Forcible Fondling	5	1	0	0
· · · ·		Incest	0	0	0	0
		Statutory Rape	0	0	1	0
		Stolen Property	2	0	0	0
		Weapon Law Violation	4	4	1	0
		Total Group "A"	254	128	85	20








	Arrests		
Group "B" Arrests	Adult	Juvenile	
Bad Checks	1	0	
Curfew/Vagrancy	0	0	
Disorderly Conduct	0	0	
DUI	80	2	
Drunkenness	4	0	
Family Offense-nonviolent	0	0	
Liquor Law Violation	33	29	
Peeping Tom	0	0	
Runaways	0	0	
Trespass	2	0	
All Other Offenses	7	14	
Total Group "B"	127	45	

### **Payette County Total**

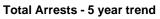
Population:
County:

20,578 Payette

			Offe	enses	Arr	ests
		Group "A" Offenses	# Reported	# Cleared	Adult	Juvenile
		Murder	0	0	0	0
Offense Overview		Negligent Manslaughter	0	0	0	0
<ul> <li>Offense total</li> </ul>	1,319	Forcible Rape	3	2	0	0
% change from 1999	3.4	Robbery	3	3	2	0
<ul> <li># of cleared offenses</li> </ul>	640	Aggravated Assault	33	28	16	2
Percent cleared	48.5	Burglary	133	25	5	19
		Larceny	375	93	31	53
<ul> <li>Group "A" Crime Rate</li> </ul>		Motor Vehicle Theft	33	10	2	3
per 100,000 population	6409.8	Arson	5	4	1	4
		Simple Assault	223	191	115	13
<ul> <li>Summary based reporting</li> </ul>		Intimidation	9	5	3	2
crime rate per 100,000		Bribery	0	0	0	0
population is calculated		Counterfeiting/Forgerv	17	8	5	2
for other state crime		Vandalism	214	43	9	8
comparisons only.	2842.8	Drug/Narcotics	99	90	87	21
		Drug Equipment	107	102	30	18
		Embezzlement	2	1	0	0
		Extortion/Blackmail	0	0	0	0
Arrest Overview		Fraud	19	6	3	0
<ul> <li>Arrest total</li> </ul>	1,238	Gambling	0	0	0	0
% change from 1999	5.3	Kidnaping	3	2	2	0
<ul> <li>Adult arrest total</li> </ul>	877	Pornography	0	0	0	0
<ul> <li>Juvenile arrest total</li> </ul>	361	Prostitution	2	2	2	0
		Forcible Sodomy	0	0	0	0
<ul> <li>Arrest Rate per</li> </ul>		Sexual Assault w/Object	0	0	0	0
100,000 population	6016.1	Forcible Fondling	17	9	3	4
		Incest	0	0	0	0
		Statutory Rape	3	1	2	0
		Stolen Property	5	3	2	1
		Weapon Law Violation	14	12	6	2
		Total Group "A"	1,319	640	326	152









	Arrests		
Group "B" Arrests	Adult	Juvenile	
Bad Checks	11	0	
Curfew/Vagrancy	0	21	
Disorderly Conduct	17	4	
DUI	222	12	
Drunkenness	12	0	
Family Offense-nonviolent	0	0	
Liquor Law Violation	87	96	
Peeping Tom	0	0	
Runaways	0	5	
Trespass	9	0	
All Other Offenses	193	71	
Total Group "B"	551	209	

# **American Falls Police Department**

• Offense Overview

• % change from 1999

• # of cleared offenses

 Group "A" Crime Rate per 100,000 population

 Summary based reporting crime rate per 100,000 population is calculated for other state crime comparisons only.

Percent cleared

Arrest OverviewArrest total

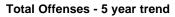
• % change from 1999

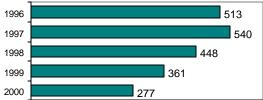
· Juvenile arrest total

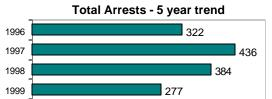
Adult arrest total

 Arrest Rate per 100,000 population

		Offe	enses	Arr	ests
	Group "A" Offenses	# Reported	# Cleared	Adult	Juvenile
	Murder	0	0	0	0
	Negligent Manslaughter	0	0	0	0
277	Forcible Rape	1	1	1	0
-23.3	Robbery	0	0	0	0
111	Aggravated Assault	6	6	5	2
40.1	Burglary	14	1	0	1
	Larceny	101	17	5	19
	Motor Vehicle Theft	3	2	1	0
6738.0	Arson	0	0	0	0
	Simple Assault	44	42	29	9
	Intimidation	9	1	1	0
	Bribery	0	0	0	0
	Counterfeiting/Forgery	6	3	2	3
	Vandalism	61	7	2	3
3040.6	Drug/Narcotics	9	9	8	3
	Drug Equipment	13	13	7	0
	Embezzlement	0	0	0	0
	Extortion/Blackmail	0	0	0	0
	Fraud	2	2	1	0
266	Gambling	0	0	0	0
-4.0	Kidnaping	1	1	0	0
179	Pornography	0	0	0	0
87	Prostitution	0	0	0	0
	Forcible Sodomy	0	0	0	0
	Sexual Assault w/Object	0	0	0	0
6470.4	Forcible Fondling	3	3	2	0
	Incest	0	0	0	0
	Statutory Rape	0	0	0	0







266

	Arrests		
Group "B" Arrests	Adult	Juvenile	
Bad Checks	38	1	
Curfew/Vagrancy	1	17	
Disorderly Conduct	7	3	
DUI	28	3	
Drunkenness	0	0	
Family Offense-nonviolent	2	0	
Liquor Law Violation	18	14	
Peeping Tom	0	0	
Runawavs	0	2	
Trespass	5	3	
All Other Offenses	16	3	
Total Group "B"	115	46	

111

27

Population:

County:

4,111 Power

0

1

41

0

64

2000

Stolen Property

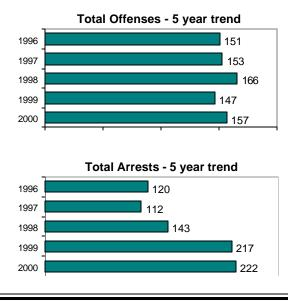
Weapon Law Violation Total Group "A"

# **Power County Sheriff**

Population:	
County:	

3,427 Power

			Offe	enses	Arre	ests
		Group "A" Offenses	# Reported	# Cleared	Adult	Juvenile
		Murder	0	0	0	0
Offense Overview		Negligent Manslaughter	0	0	0	0
<ul> <li>Offense total</li> </ul>	157	Forcible Rape	3	2	0	0
% change from 1999	6.8	Robbery	1	1	1	0
• # of cleared offenses	65	Aggravated Assault	8	6	3	0
Percent cleared	41.4	Burglary	9	0	0	0
		Larceny	56	7	8	1
<ul> <li>Group "A" Crime Rate</li> </ul>		Motor Vehicle Theft	4	0	0	0
per 100,000 population	4581.3	Arson	1	1	1	0
		Simple Assault	21	19	7	1
<ul> <li>Summary based reporting</li> </ul>		Intimidation	1	1	0	0
crime rate per 100,000		Bribery	0	0	0	0
population is calculated		Counterfeiting/Forgery	0	0	0	0
for other state crime		Vandalism	27	7	1	1
comparisons only.	2392.8	Drug/Narcotics	8	7	9	4
		Drug Equipment	11	10	9	0
		Embezzlement	0	0	0	0
		Extortion/Blackmail	0	0	0	0
Arrest Overview		Fraud	2	1	1	0
<ul> <li>Arrest total</li> </ul>	222	Gambling	0	0	0	0
% change from 1999	2.3	Kidnaping	0	0	0	0
<ul> <li>Adult arrest total</li> </ul>	185	Pornography	0	0	0	0
<ul> <li>Juvenile arrest total</li> </ul>	37	Prostitution	0	0	0	0
		Forcible Sodomy	0	0	0	0
<ul> <li>Arrest Rate per</li> </ul>		Sexual Assault w/Object	1	0	0	0
100,000 population	6478.0	Forcible Fondling	2	2	0	0
		Incest	0	0	0	0
		Statutory Rape	0	0	0	0
		Stolen Property	1	0	0	0
		Weapon Law Violation	1	1	0	0
		Total Group "A"	157	65	40	7

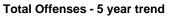


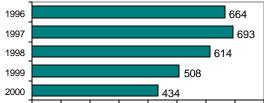
	Arrests		
Group "B" Arrests	Adult	Juvenile	
Bad Checks	0	0	
Curfew/Vagrancy	0	0	
Disorderly Conduct	0	0	
DUI	40	0	
Drunkenness	0	0	
Family Offense-nonviolent	0	0	
Liquor Law Violation	32	21	
Peeping Tom	0	0	
Runaways	0	4	
Trespass	12	4	
All Other Offenses	61	1	
Total Group "B"	145	30	

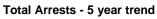
### **Power County Total**

Population: County: 7,538 Power

			Offe	enses	Arr	ests
		Group "A" Offenses	# Reported	# Cleared	Adult	Juvenile
		Murder	0	0	0	0
ffense Overview		Negligent Manslaughter	0	0	0	0
Offense total	434	Forcible Rape	4	3	1	0
% change from 1999	-14.6	Robbery	1	1	1	0
# of cleared offenses	176	Aggravated Assault	14	12	8	2
Percent cleared	40.6	Burglary	23	1	0	1
		Larceny	157	24	13	20
Group "A" Crime Rate		Motor Vehicle Theft	7	2	1	0
per 100,000 population	5757.5	Arson	1	1	1	0
		Simple Assault	65	61	36	10
Summary based reporting		Intimidation	10	2	1	0
crime rate per 100,000		Bribery	0	0	0	0
population is calculated		Counterfeiting/Forgery	6	3	2	3
for other state crime		Vandalism	88	14	3	4
comparisons only.	2746.1	Drug/Narcotics	17	16	17	7
		Drug Equipment	24	23	16	0
		Embezzlement	0	0	0	0
		Extortion/Blackmail	0	0	0	0
rrest Overview		Fraud	4	3	2	0
Arrest total	488	Gambling	0	0	0	0
% change from 1999	18.2	Kidnaping	1	1	0	0
Adult arrest total	364	Pornography	0	0	0	0
Juvenile arrest total	124	Prostitution	0	0	0	0
		Forcible Sodomy	0	0	0	0
Arrest Rate per		Sexual Assault w/Object	1	0	0	0
100,000 population	6473.9	Forcible Fondling	5	5	2	0
		Incest	0	0	0	0
		Statutory Rape	0	0	0	0
		Stolen Property	2	0	0	0
		Weapon Law Violation	4	4	0	1
		Total Group "A"	434	176	104	48









	Arrests		
Group "B" Arrests	Adult	Juvenile	
Bad Checks	38	1	
Curfew/Vagrancy	1	17	
Disorderly Conduct	7	3	
DUI	68	3	
Drunkenness	0	0	
Family Offense-nonviolent	2	0	
Liquor Law Violation	50	35	
Peeping Tom	0	0	
Runaways	0	6	
Trespass	17	7	
All Other Offenses	77	4	
Total Group "B"	260	76	

# Kellogg Police Department

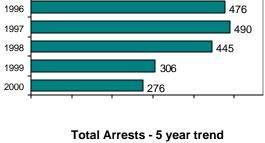
Population:	
County:	

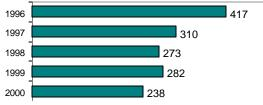
2,395

Shoshone
----------

			Offe	enses	Arr	ests
		Group "A" Offenses	# Reported	# Cleared	Adult	Juvenile
		Murder	0	0	0	
Offense Overview		Negligent Manslaughter	0	0	0	
<ul> <li>Offense total</li> </ul>	276	Forcible Rape	2	1	1	
% change from 1999	-9.8	Robberv	1	0	0	
• # of cleared offenses	140	Aggravated Assault	6	4	2	
Percent cleared	50.7	Burglary	28	5	3	
		Larceny	54	13	6	
<ul> <li>Group "A" Crime Rate</li> </ul>		Motor Vehicle Theft	8	6	2	
per 100,000 population	11524.0	Arson	1	1	0	
		Simple Assault	50	39	21	
<ul> <li>Summary based reporting</li> </ul>		Intimidation	5	3	2	
crime rate per 100,000		Bribery	0	0	0	
population is calculated		Counterfeiting/Forgerv	6	1	1	
for other state crime		Vandalism	52	10	2	
comparisons only.	4175.4	Drug/Narcotics	24	23	24	
		Drug Equipment	26	25	9	
		Embezzlement	0	0	0	
		Extortion/Blackmail	0	0	0	
Arrest Overview		Fraud	2	0	0	
<ul> <li>Arrest total</li> </ul>	238	Gambling	0	0	0	
% change from 1999	-15.6	Kidnaping	1	1	1	
<ul> <li>Adult arrest total</li> </ul>	166	Pornography	0	0	0	
<ul> <li>Juvenile arrest total</li> </ul>	72	Prostitution	0	0	0	
		Forcible Sodomy	0	0	0	
<ul> <li>Arrest Rate per</li> </ul>		Sexual Assault w/Object	0	0	0	
100,000 population	9937.4	Forcible Fondling	0	0	0	
• •		Incest	0	0	0	
		Statutory Rape	2	2	1	
		Stolen Property	3	1	0	
		Weapon Law Violation	5	5	2	
		Total Group "A"	276	140	77	







	Arrests			
Group "B" Arrests	Adult	Juvenile		
Bad Checks	0	0		
Curfew/Vagrancy	0	5		
Disorderly Conduct	4	0		
DUI	27	1		
Drunkenness	14	1		
Family Offense-nonviolent	1	0		
Liquor Law Violation	22	20		
Peeping Tom	0	0		
Runawavs	0	11		
Trespass	3	1		
All Other Offenses	18	11		
Total Group "B"	89	50		

#### **Osburn Police Department**

64

8.5

34

53.1

4142.4

2006.5

65

33

32

4207.1

66.7

• Offense Overview

• % change from 1999

• # of cleared offenses

 Group "A" Crime Rate per 100,000 population

 Summary based reporting crime rate per 100,000 population is calculated for other state crime comparisons only.

Percent cleared

Arrest OverviewArrest total

• % change from 1999

· Juvenile arrest total

• Adult arrest total

 Arrest Rate per 100,000 population

			-	
	Offe	enses	Arr	ests
Group "A" Offenses	# Reported	# Cleared	Adult	Juvenile
Murder	0	0	0	0
Nealigent Manslaughter	0	0	0	0
Forcible Rape	0	0	0	0
Robbery	0	0	0	0
Aggravated Assault	2	2	2	0
Burglary	3	0	0	0
Larcenv	25	6	4	0
Motor Vehicle Theft	1	1	0	3
Arson	0	0	0	0
Simple Assault	18	17	3	8
Intimidation	0	0	0	0
Bribery	0	0	0	0
Counterfeiting/Forgerv	0	0	0	0
Vandalism	11	4	1	9
Drug/Narcotics	1	1	4	0
Drug Equipment	3	3	4	0
Embezzlement	0	0	0	0
Extortion/Blackmail	0	0	0	0
Fraud	0	0	0	0
Gambling	0	0	0	0
Kidnaping	0	0	0	0
Pornography	0	0	0	0
Prostitution	0	0	0	0
Forcible Sodomy	0	0	0	0
Sexual Assault w/Object	0	0	0	0
Forcible Fondling	0	0	0	0
Incest	0	0	0	0
Statutory Rape	0	0	0	0
Stolen Property	0	0	0	0

n

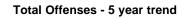
64


Population:

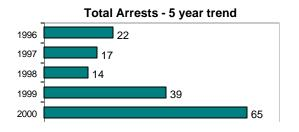
County:

1,545

Shoshone







	Arrests		
Group "B" Arrests	Adult	Juvenile	
Bad Checks	1	0	
Curfew/Vagrancy	0	0	
Disorderly Conduct	0	0	
DUI	5	0	
Drunkenness	0	0	
Family Offense-nonviolent	0	0	
Liquor Law Violation	6	9	
Peeping Tom	0	0	
Runawavs	0	1	
Trespass	0	0	
All Other Offenses	3	2	
Total Group "B"	15	12	

0

34

Weapon Law Violation

Total Group "A"

0

18

0

20

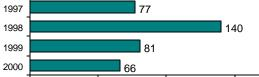
### **Pinehurst Police Department**


Population:	
County:	

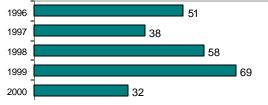
1,661 Shoshone

				Offenses		ests
		Group "A" Offenses	# Reported	# Cleared	Adult	Juvenile
		Murder	0	0	0	0
Offense Overview		Negligent Manslaughter	0	0	0	0
<ul> <li>Offense total</li> </ul>	66	Forcible Rape	0	0	0	0
% change from 1999	-18.5	Robberv	0	0	0	0
• # of cleared offenses	25	Aggravated Assault	3	2	0	1
Percent cleared	37.9	Burglary	2	0	0	0
		Larceny	17	0	0	0
<ul> <li>Group "A" Crime Rate</li> </ul>		Motor Vehicle Theft	0	0	0	0
per 100,000 population	3973.5	Arson	1	1	1	0
		Simple Assault	11	4	3	1
<ul> <li>Summary based reporting</li> </ul>		Intimidation	0	0	0	0
crime rate per 100,000		Bribery	0	0	0	0
population is calculated		Counterfeiting/Forgery	0	0	0	0
for other state crime		Vandalism	11	1	0	0
comparisons only.	1384.7	Drug/Narcotics	9	8	9	1
		Drug Equipment	9	8	1	0
		Embezzlement	0	0	0	0
		Extortion/Blackmail	0	0	0	0
Arrest Overview		Fraud	0	0	0	0
<ul> <li>Arrest total</li> </ul>	32	Gambling	0	0	0	0
% change from 1999	-53.6	Kidnaping	0	0	0	0
<ul> <li>Adult arrest total</li> </ul>	29	Pornography	0	0	0	0
<ul> <li>Juvenile arrest total</li> </ul>	3	Prostitution	0	0	0	0
		Forcible Sodomy	0	0	0	0
<ul> <li>Arrest Rate per</li> </ul>		Sexual Assault w/Object	1	1	1	0
100,000 population	1926.6	Forcible Fondling	2	0	0	0
· · · ·		Incest	0	0	0	0
		Statutory Rape	0	0	0	0
		Stolen Property	0	0	0	0
		Weapon Law Violation	0	0	0	0
		Total Group "A"	66	25	15	3



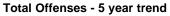


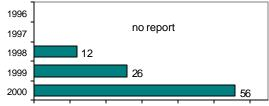


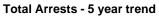


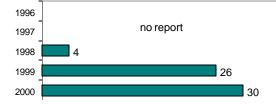
	Arrests		
Group "B" Arrests	Adult	Juvenile	
Bad Checks	0	0	
Curfew/Vagrancy	0	0	
Disorderly Conduct	2	0	
DUI	8	0	
Drunkenness	2	0	
Family Offense-nonviolent	0	0	
Liquor Law Violation	0	0	
Peeping Tom	0	0	
Runawavs	0	0	
Trespass	1	0	
All Other Offenses	1	0	
Total Group "B"	14	0	

<b>Smelterville</b>	Polic	a Nonartmont		Popul	lation:	651
<b>DINCIPEI AND</b>	I VIIL	e Debai fillelli	•	Cou	inty:	Shoshone
			Offe	enses	Arr	ests
		Group "A" Offenses	# Reported	# Cleared	Adult	Juvenile
		Murder	0	0	0	0
Offense Overview		Negligent Manslaughter	0	0	0	0
<ul> <li>Offense total</li> </ul>	56	Forcible Rape	0	0	0	0
% change from 1999	115.4	Robbery	0	0	0	0
<ul> <li># of cleared offenses</li> </ul>	27	Aggravated Assault	4	2	0	1
Percent cleared	48.2	Burglary	3	0	0	0
		Larceny	13	2	0	0
<ul> <li>Group "A" Crime Rate</li> </ul>		Motor Vehicle Theft	3	0	0	0
per 100,000 population	8602.2	Arson	1	1	0	0
		Simple Assault	9	7	5	0
<ul> <li>Summary based reporting</li> </ul>		Intimidation	2	2	1	0
crime rate per 100,000		Bribery	0	0	0	0
population is calculated		Counterfeiting/Forgery	2	0	0	0
for other state crime		Vandalism	6	3	1	1
comparisons only.	3686.6	Drug/Narcotics	4	4	3	2
		Drug Equipment	3	3	0	0
		Embezzlement	0	0	0	0
		Extortion/Blackmail	0	0	0	0
Arrest Overview		Fraud	1	0	0	0
Arrest total	30	Gambling	0	0	0	0
<ul> <li>% change from 1999</li> </ul>	15.4	Kidnaping	4	2	0	0
<ul> <li>Adult arrest total</li> </ul>	26	Pornography	0	0	0	0
<ul> <li>Juvenile arrest total</li> </ul>	4	Prostitution	0	0	0	0
	·	Forcible Sodomy	0	0	0	0
<ul> <li>Arrest Rate per</li> </ul>		Sexual Assault w/Object	0	0	0	0
100,000 population	4608.3	Forcible Fondling	0	0	0	0
	4000.0	Incest	0	0	0	0
		Statutory Rape	0	0	0	0
		Stolen Property	0	0	0	0
		Weapon Law Violation	1	1	0	0
		Total Group "A"	56	27	10	4









	Arrests		
Group "B" Arrests	Adult	Juvenile	
Bad Checks	0	0	
Curfew/Vagrancy	0	0	
Disorderly Conduct	1	0	
DUI	5	0	
Drunkenness	2	0	
Family Offense-nonviolent	0	0	
Liquor Law Violation	0	0	
Peeping Tom	0	0	
Runawavs	0	0	
Trespass	0	0	
All Other Offenses	8	0	
Total Group "B"	16	0	

Note: 1996 and 1997 crime data reported under Shoshone County Sheriff.

				Cou	inty.	Snosnone
			Offe	enses	Arr	ests
		Group "A" Offenses	# Reported	# Cleared	Adult	Juvenile
		Murder	0	0	0	0
Offense Overview		Negligent Manslaughter	0	0	0	0
<ul> <li>Offense total</li> </ul>	106	Forcible Rape	0	0	0	0
% change from 1999	-19.1	Robbery	0	0	0	0
<ul> <li># of cleared offenses</li> </ul>	71	Aggravated Assault	2	2	1	1
Percent cleared	67.0	Burglary	10	4	2	2
		Larceny	21	6	5	2
<ul> <li>Group "A" Crime Rate</li> </ul>		Motor Vehicle Theft	2	2	1	0
per 100,000 population	11041.7	Arson	1	1	0	2
		Simple Assault	18	18	11	2
<ul> <li>Summary based reporting</li> </ul>		Intimidation	2	2	1	0
crime rate per 100,000		Bribery	0	0	0	0
population is calculated		Counterfeiting/Forgery	0	0	1	0
for other state crime		Vandalism	13	3	1	0
comparisons only.	3750.0	Drug/Narcotics	17	16	26	2
		Drug Equipment	12	12	5	1
		Embezzlement	1	1	1	0
		Extortion/Blackmail	1	0	0	0
Arrest Overview		Fraud	3	2	0	1
<ul> <li>Arrest total</li> </ul>	127	Gambling	0	0	0	0
% change from 1999	-13.6	Kidnaping	0	0	0	0
<ul> <li>Adult arrest total</li> </ul>	106	Pornography	0	0	0	0
<ul> <li>Juvenile arrest total</li> </ul>	21	Prostitution	0	0	0	0
		Forcible Sodomy	0	0	0	0
<ul> <li>Arrest Rate per</li> </ul>		Sexual Assault w/Object	0	0	0	0
100,000 population	13229.2	Forcible Fondling	0	0	0	0
		Incest	0	0	0	0
		Statutory Rape	0	0	0	0
		Stolen Property	0	0	0	0
		Weapon Law Violation	3	2	1	0
		Total Group "A"	106	71	56	13

# Wallace Police Department

Population: County: Shoshone

#### Total Offenses - 5 year trend **Total Arrests - 5 year trend**

	Arrests		
Group "B" Arrests	Adult	Juvenile	
Bad Checks	0	0	
Curfew/Vagrancy	0	0	
Disorderly Conduct	0	0	
DUI	12	0	
Drunkenness	8	0	
Family Offense-nonviolent	0	0	
Liquor Law Violation	5	4	
Peeping Tom	0	0	
Runawavs	0	0	
Trespass	0	0	
All Other Offenses	25	4	
Total Group "B"	50	8	

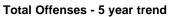
# **Shoshone County Sheriff**

County:

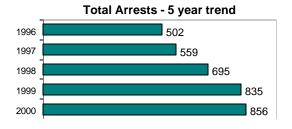
Population:

6,559 Shoshone

		a sustill	Offenses		Arr	ests
		Group "A" Offenses	# Reported	# Cleared	Adult	Juvenile
		Murder	0	0	0	0
Offense Overview		Negligent Manslaughter	1	1	1	0
<ul> <li>Offense total</li> </ul>	478	Forcible Rape	2	1	1	0
% change from 1999	11.7	Robbery	0	0	0	0
• # of cleared offenses	289	Aggravated Assault	18	14	10	1
Percent cleared	60.5	Burglary	30	3	5	0
		Larcenv	66	10	12	3
<ul> <li>Group "A" Crime Rate</li> </ul>		Motor Vehicle Theft	13	1	1	0
per 100,000 population	7287.7	Arson	1	1	1	0
		Simple Assault	97	65	54	2
<ul> <li>Summary based reporting</li> </ul>	I	Intimidation	8	1	0	1
crime rate per 100,000		Bribery	0	0	0	0
population is calculated		Counterfeiting/Forgerv	1	1	0	0
for other state crime		Vandalism	46	11	4	1
comparisons only.	1982.0	Drug/Narcotics	85	81	86	4
		Drug Equipment	90	85	26	2
		Embezzlement	0	0	0	0
		Extortion/Blackmail	0	0	0	0
Arrest Overview		Fraud	2	2	1	0
<ul> <li>Arrest total</li> </ul>	856	Gambling	0	0	0	0
% change from 1999	2.5	Kidnaping	2	1	1	0
<ul> <li>Adult arrest total</li> </ul>	767	Pornography	0	0	0	0
<ul> <li>Juvenile arrest total</li> </ul>	89	Prostitution	0	0	0	0
		Forcible Sodomy	1	1	1	0
<ul> <li>Arrest Rate per</li> </ul>		Sexual Assault w/Object	0	0	0	0
100,000 population	13050.8	Forcible Fondling	4	1	1	0
		Incest	0	0	0	0
		Statutory Rape	2	2	0	0
		Stolen Property	3	2	1	2
		Weapon Law Violation	6	5	2	0
		Total Group "A"	478	289	208	16







	Arrests		
Group "B" Arrests	Adult	Juvenile	
Bad Checks	3	0	
Curfew/Vagrancy	0	0	
Disorderly Conduct	12	1	
DUI	96	3	
Drunkenness	3	0	
Family Offense-nonviolent	3	0	
Liquor Law Violation	58	36	
Peeping Tom	0	0	
Runawavs	0	9	
Trespass	2	0	
All Other Offenses	382	24	
Total Group "B"	559	73	

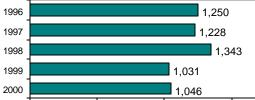
# **Shoshone County Total**

Population:
County:

13,771 Shoshone

			Offe	enses	Arr	ests
		Group "A" Offenses	# Reported	# Cleared	Adult	Juvenile
		Murder	0	0	0	0
Offense Overview		Negligent Manslaughter	1	1	1	0
<ul> <li>Offense total</li> </ul>	1,046	Forcible Rape	4	2	2	0
% change from 1999	1.5	Robbery	1	0	0	0
<ul> <li># of cleared offenses</li> </ul>	586	Aggravated Assault	35	26	15	5
Percent cleared	56.0	Burglary	76	12	10	4
		Larceny	196	37	27	10
<ul> <li>Group "A" Crime Rate</li> </ul>		Motor Vehicle Theft	27	10	4	8
per 100,000 population	7595.7	Arson	5	5	2	3
		Simple Assault	203	150	97	15
<ul> <li>Summary based reporting</li> </ul>		Intimidation	17	8	4	1
crime rate per 100,000		Bribery	0	0	0	0
population is calculated		Counterfeiting/Forgerv	9	2	2	0
for other state crime		Vandalism	139	32	9	13
comparisons only.	2498.0	Drug/Narcotics	140	133	152	10
		Drug Equipment	143	136	45	4
		Embezzlement	1	1	1	0
		Extortion/Blackmail	1	0	0	0
Arrest Overview		Fraud	8	4	1	1
<ul> <li>Arrest total</li> </ul>	1,348	Gambling	0	0	0	0
% change from 1999	-3.6	Kidnaping	7	4	2	0
<ul> <li>Adult arrest total</li> </ul>	1,127	Pornography	0	0	0	0
<ul> <li>Juvenile arrest total</li> </ul>	221	Prostitution	0	0	0	0
		Forcible Sodomy	1	1	1	0
<ul> <li>Arrest Rate per</li> </ul>		Sexual Assault w/Object	1	1	1	0
100,000 population	9788.7	Forcible Fondling	6	1	1	0
		Incest	0	0	0	0
		Statutory Rape	4	4	1	0
		Stolen Property	6	3	1	2
		Weapon Law Violation	15	13	5	2
		Total Group "A"	1,046	586	384	78









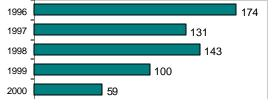
	Arrests		
Group "B" Arrests	Adult	Juvenile	
Bad Checks	4	0	
Curfew/Vagrancy	0	5	
Disorderly Conduct	19	1	
DUI	153	4	
Drunkenness	29	1	
Family Offense-nonviolent	4	0	
Liquor Law Violation	91	69	
Peeping Tom	0	0	
Runawavs	0	21	
Trespass	6	1	
All Other Offenses	437	41	
Total Group "B"	743	143	

Teton County S	Sheriff	- County Total		Popul Cou		5,999 Teton
			Offe	enses	Arr	ests
		Group "A" Offenses	# Reported	# Cleared	Adult	Juvenile
		Murder	0	0	0	0
Offense Overview		Negligent Manslaughter	0	0	0	0
<ul> <li>Offense total</li> </ul>	253	Forcible Rape	1	1	0	1
% change from 1999	7.7	Robbery	0	0	0	0
<ul> <li># of cleared offenses</li> </ul>	52	Aggravated Assault	7	2	1	0
Percent cleared	20.6	Burglary	17	1	0	0
		Larceny	101	10	6	2
<ul> <li>Group "A" Crime Rate</li> </ul>		Motor Vehicle Theft	6	0	0	0
per 100,000 population	4217.4	Arson	0	0	0	0
		Simple Assault	34	17	7	1
• Summary based reporting		Intimidation	14	3	0	0
crime rate per 100,000		Bribery	0	0	0	0
population is calculated		Counterfeiting/Forgery	0	0	0	0
for other state crime		Vandalism	54	6	2	3
comparisons only.	2200.4	Drug/Narcotics	8	6	5	1
		Drug Equipment	3	3	0	0
		Embezzlement	0	0	0	0
		Extortion/Blackmail	0	0	0	0
Arrest Overview		Fraud	5	0	0	0
Arrest total	59	Gambling	0	0	0	0
• % change from 1999	-41.0	Kidnaping	1	1	0	0
<ul> <li>Adult arrest total</li> </ul>	42	Pornography	0	0	0	0
<ul> <li>Juvenile arrest total</li> </ul>	17	Prostitution	0	0	0	0
		Forcible Sodomy	0	0	0	0
<ul> <li>Arrest Rate per</li> </ul>		Sexual Assault w/Object	0	0	0	0
100,000 population	983.5	Forcible Fondling	1	1	1	0
		Incest	0	0	0	0
		Statutory Rape	0	0	0	0
		Stolen Property	1	1	1	0
		Weapon Law Violation	0	0	0	0
		Total Group "A"	253	52	23	8



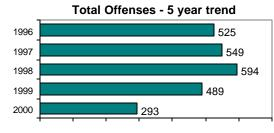


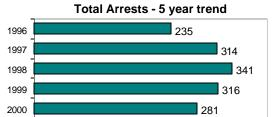




	Arrests		
Group "B" Arrests	Adult	Juvenile	
Bad Checks	0	0	
Curfew/Vagrancy	0	0	
Disorderly Conduct	0	0	
DUI	11	1	
Drunkenness	0	0	
Family Offense-nonviolent	0	0	
Liquor Law Violation	1	3	
Peeping Tom	0	0	
Runawavs	0	2	
Trespass	0	0	
All Other Offenses	7	3	
Total Group "B"	19	9	

<b>Buhl Police</b>	Dep	artment		Popul Cou		3,985 Twin Falls
			Offe	enses	Arr	ests
		Group "A" Offenses	# Reported	# Cleared	Adult	Juvenile
		Murder	0	0	0	0
Offense Overview		Negligent Manslaughter	0	0	0	0
<ul> <li>Offense total</li> </ul>	293	Forcible Rape	1	0	0	0
% change from 1999	-40.1	Robberv	0	0	0	0
• # of cleared offenses	122	Aggravated Assault	7	5	3	2
Percent cleared	41.6	Burglary	34	8	3	6
		Larceny	77	25	6	20
<ul> <li>Group "A" Crime Rate</li> </ul>		Motor Vehicle Theft	10	4	4	2
per 100,000 population	7352.6	Arson	3	0	0	0
		Simple Assault	46	36	21	7
<ul> <li>Summary based reporting</li> </ul>		Intimidation	3	2	3	0
crime rate per 100,000		Bribery	0	0	0	0
population is calculated		Counterfeiting/Forgerv	9	4	4	0
for other state crime		Vandalism	72	16	3	5
comparisons only.	3312.4	Drug/Narcotics	9	6	1	0
1		Drug Equipment	5	5	0	1
		Embezzlement	1	1	2	0
		Extortion/Blackmail	0	0	0	0
Arrest Overview		Fraud	4	1	2	1
<ul> <li>Arrest total</li> </ul>	281	Gambling	0	0	0	0
% change from 1999	-11.1	Kidnaping	0	0	0	0
<ul> <li>Adult arrest total</li> </ul>	176	Pornography	0	0	0	0
<ul> <li>Juvenile arrest total</li> </ul>	105	Prostitution	0	0	0	0
		Forcible Sodomy	0	0	0	0
<ul> <li>Arrest Rate per</li> </ul>		Sexual Assault w/Object	0	0	0	0
100,000 population	7051.4	Forcible Fondling	8	7	2	1
		Incest	0	0	0	0
		Statutory Rape	2	1	1	0
		Stolen Property	2	1	0	0
		Weapon Law Violation	0	0	0	0
		Total Group "A"	293	122	55	45





	Arrests		
Group "B" Arrests	Adult	Juvenile	
Bad Checks	0	0	
Curfew/Vagrancy	0	8	
Disorderly Conduct	1	0	
DUI	38	2	
Drunkenness	0	0	
Family Offense-nonviolent	3	0	
Liquor Law Violation	13	16	
Peeping Tom	0	0	
Runaways	0	9	
Trespass	0	1	
All Other Offenses	66	24	
Total Group "B"	121	60	

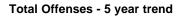
# Filer Police Department

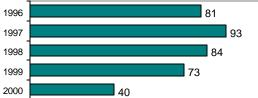
Offense Overview Offense total % change from 1999 # of cleared offenses Percent cleared	40 -45.2 14 35.0
<ul> <li>Group "A" Crime Rate per 100,000 population</li> </ul>	2469.1
<ul> <li>Summary based reporting crime rate per 100,000 population is calculated for other state crime comparisons only.</li> </ul>	802.5
<ul> <li>Arrest Overview</li> <li>Arrest total</li> <li>% change from 1999</li> <li>Adult arrest total</li> <li>Juvenile arrest total</li> <li>Arrest Rate per 100,000 population</li> </ul>	55 -32.9 39 16 3395.1

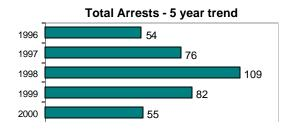
artment		Cou	inty:	Twin Falls
	Offe	enses	Arr	ests
Group "A" Offenses	# Reported	# Cleared		Juvenile
Murder	0	0	0	0
Negligent Manslaughter	0	0	0	0
Forcible Rape	0	0	0	0
Robbery	0	0	0	0
Aggravated Assault	0	0	0	0
Burglary	4	1	1	0
Larceny	9	1	1	0
Motor Vehicle Theft	0	0	0	0
Arson	0	0	0	0
Simple Assault	8	5	5	0
Intimidation	0	0	0	0
Bribery	0	0	0	0
Counterfeiting/Forgerv	3	2	2	0
Vandalism	10	0	0	0
Drug/Narcotics	2	2	2	0
Drug Equipment	3	3	2	0
Embezzlement	0	0	0	0
Extortion/Blackmail	0	0	0	0
Fraud	1	0	0	0
Gambling	0	0	0	0
Kidnaping	0	0	0	0
Pornography	0	0	0	0
Prostitution	0	0	0	0
Forcible Sodomy	0	0	0	0
Sexual Assault w/Object	0	0	0	0
Forcible Fondling	0	0	0	0
Incest	0	0	0	0
Statutory Rape	0	0	0	0
Stolen Property	0	0	0	0
Weapon Law Violation	0	0	0	0
Total Group "A"	40	14	13	0

Population:

1,620







	Arrests		
Group "B" Arrests	Adult	Juvenile	
Bad Checks	0	0	
Curfew/Vagrancy	0	0	
Disorderly Conduct	0	2	
DUI	13	1	
Drunkenness	1	0	
Family Offense-nonviolent	0	0	
Liquor Law Violation	2	6	
Peeping Tom	0	0	
Runawavs	0	3	
Trespass	2	0	
All Other Offenses	8	4	
Total Group "B"	26	16	

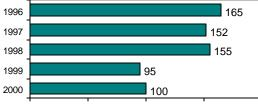
### **Kimberly Police Department**

Population:	
County:	

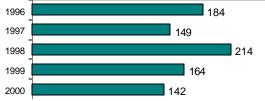
2,614 Twin Falls

			Offenses		Arr	ests
		<u>Group "A" Offenses</u>	# Reported	# Cleared	Adult	Juvenile
		Murder	0	0	0	0
Offense Overview		Negligent Manslaughter	0	0	0	0
<ul> <li>Offense total</li> </ul>	100	Forcible Rape	1	1	0	1
% change from 1999	5.3	Robbery	0	0	0	0
<ul> <li># of cleared offenses</li> </ul>	55	Aggravated Assault	5	1	0	0
Percent cleared	55.0	Burglary	11	3	0	3
		Larceny	20	6	0	7
<ul> <li>Group "A" Crime Rate</li> </ul>		Motor Vehicle Theft	1	0	0	0
per 100,000 population	3825.6	Arson	0	0	0	0
		Simple Assault	19	16	6	5
<ul> <li>Summary based reporting</li> </ul>		Intimidation	2	2	4	0
crime rate per 100,000		Bribery	0	0	0	0
population is calculated		Counterfeiting/Forgerv	4	2	1	0
for other state crime		Vandalism	14	4	0	1
comparisons only.	1453.7	Drug/Narcotics	6	6	5	0
		Drug Equipment	8	8	3	2
		Embezzlement	2	0	0	0
		Extortion/Blackmail	0	0	0	0
Arrest Overview		Fraud	0	0	0	0
<ul> <li>Arrest total</li> </ul>	142	Gambling	0	0	0	0
% change from 1999	-13.4	Kidnaping	0	0	0	0
<ul> <li>Adult arrest total</li> </ul>	92	Pornography	0	0	0	0
<ul> <li>Juvenile arrest total</li> </ul>	50	Prostitution	0	0	0	0
		Forcible Sodomy	0	0	0	0
<ul> <li>Arrest Rate per</li> </ul>		Sexual Assault w/Object	0	0	0	0
100,000 population	5432.3	Forcible Fondling	3	3	0	4
		Incest	0	0	0	0
		Statutory Rape	0	0	0	0
		Stolen Property	0	0	0	0
		Weapon Law Violation	4	3	1	0
		Total Group "A"	100	55	20	23









	Arrests		
Group "B" Arrests	Adult	Juvenile	
Bad Checks	1	0	
Curfew/Vagrancy	0	1	
Disorderly Conduct	1	0	
DUI	35	1	
Drunkenness	0	0	
Family Offense-nonviolent	0	0	
Liquor Law Violation	3	2	
Peeping Tom	0	0	
Runaways	0	13	
Trespass	1	0	
All Other Offenses	31	10	
Total Group "B"	72	27	

# **Twin Falls Police Department**

	Offenses		Arr	ests
Group "A" Offenses	# Reported	# Cleared	Adult	Juvenile
Murder	0	0	2	1
Negligent Manslaughter	0	0	0	0
Forcible Rape	13	3	1	0
Robbery	21	5	3	1
Aggravated Assault	129	61	39	2
Burglary	403	48	32	11
Larcenv	1.606	384	210	228
Motor Vehicle Theft	101	11	2	4
Arson	21	1	2	0
Simple Assault	594	314	197	20
Intimidation	93	19	8	2
Bribery	0	0	0	0
Counterfeiting/Forgery	122	25	28	3
Vandalism	761	74	31	10
Drug/Narcotics	166	149	126	27
Drug Equipment	146	141	49	8
Embezzlement	20	8	5	0
Extortion/Blackmail	2	1	0	0
Fraud	133	22	5	0
Gambling	0	0	0	0
Kidnaping	22	7	4	1
Pornography	2	0	0	0
Prostitution	1	0	0	0
Forcible Sodomy	0	0	0	0

#### **Offense Overview**

<ul> <li>Offense total</li> <li>% change from 1999</li> <li># of cleared offenses</li> <li>Percent cleared</li> </ul>	4,616 7.1 1,375 29.8	
<ul> <li>Group "A" Crime Rate per 100,000 population</li> </ul>	13391.7	
<ul> <li>Summary based reporting crime rate per 100,000 population is calculated for other state crime comparisons only.</li> </ul>	6655.3	
<ul> <li>Arrest Overview</li> <li>Arrest total</li> <li>% change from 1999</li> <li>Adult arrest total</li> <li>Juvenile arrest total</li> <li>Arrest Rate per 100,000 population</li> </ul>	2,025 2.5 1,422 603 5874.8	

	Sexual Assault w/Object	1	
5874.8	Forcible Fondling	144	
	Incest	1	
	Statutory Rape	7	
	Stolen Property	35	
	Weapon Law Violation	72	
	Total Group "A"	4,616	
es - 5 year trend			
5,035			
	6.299		

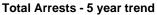
	Arrests		
Group "B" Arrests	Adult	Juvenile	
Bad Checks	8	0	
Curfew/Vagrancy	0	71	
Disorderly Conduct	57	15	
DUI	165	7	
Drunkenness	0	0	
Family Offense-nonviolent	16	0	
Liquor Law Violation	79	46	
Peeping Tom	0	0	
Runawavs	0	27	
Trespass	27	5	
All Other Offenses	267	89	
Total Group "B"	619	260	

1,375

#### **Total Offense**







34,469

Twin Falls

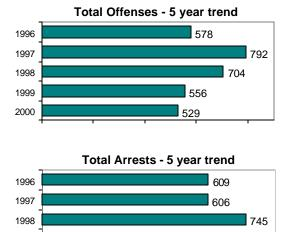
Population: County:

# **Twin Falls County Sheriff**

Population:
County:

21,596 Twin Falls

		_	Offenses		Arr	Arrests	
		<u>Group "A" Offenses</u>	# Reported	# Cleared	Adult	Juvenile	
		Murder	0	0	0	0	
Offense Overview		Negligent Manslaughter	0	0	0	0	
<ul> <li>Offense total</li> </ul>	529	Forcible Rape	2	1	0	1	
% change from 1999	-4.9	Robberv	0	0	0	0	
• # of cleared offenses	242	Aggravated Assault	10	4	2	0	
Percent cleared	45.7	Burglary	51	10	8	3	
		Larceny	117	15	6	4	
<ul> <li>Group "A" Crime Rate</li> </ul>		Motor Vehicle Theft	22	9	3	1	
per 100,000 population	2449.5	Arson	3	0	0	0	
		Simple Assault	71	54	43	2	
<ul> <li>Summary based reporting</li> </ul>		Intimidation	16	11	5	1	
crime rate per 100,000		Bribery	0	0	0	0	
population is calculated		Counterfeiting/Forgery	0	0	0	0	
for other state crime		Vandalism	66	7	1	5	
comparisons only.	949.2	Drug/Narcotics	65	55	55	3	
	0.012	Drug Equipment	51	51	14	7	
		Embezzlement	1	0	0	0	
		Extortion/Blackmail	0	0	0	0	
Arrest Overview		Fraud	4	0	1	0	
<ul> <li>Arrest total</li> </ul>	626	Gambling	0	0	0	0	
<ul> <li>% change from 1999</li> </ul>	29.3	Kidnaping	2	1	1	0	
<ul> <li>Adult arrest total</li> </ul>	524	Pornography	0	0	0	0	
<ul> <li>Juvenile arrest total</li> </ul>	102	Prostitution	1	1	1	0	
	-	Forcible Sodomy	1	0	0	0	
<ul> <li>Arrest Rate per</li> </ul>		Sexual Assault w/Object	0	0	0	0	
100,000 population	2898.7	Forcible Fondling	38	17	1	4	
		Incest	0	0	0	0	
		Statutory Rape	3	1	0	0	
		Stolen Property	4	4	3	0	
		Weapon Law Violation	1	1	0	1	
		Total Group "A"	529	242	144	32	



484

626

	Arrests		
Group "B" Arrests	Adult	Juvenile	
Bad Checks	0	0	
Curfew/Vagrancy	0	1	
Disorderly Conduct	14	4	
DUI	146	1	
Drunkenness	1	0	
Family Offense-nonviolent	6	9	
Liquor Law Violation	40	22	
Peeping Tom	0	0	
Runawavs	0	21	
Trespass	7	2	
All Other Offenses	166	10	
Total Group "B"	380	70	

Idaho Reporting Agencies

1999 2000

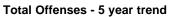
# **Twin Falls County Total**

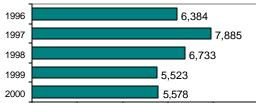
-
County:

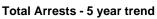
Population:


64,284 Twin Falls

a caree a spread			Offenses		Arrests	
		Group "A" Offenses	# Reported	# Cleared	Adult	Juvenile
		Murder	0	0	2	1
Offense Overview		Negligent Manslaughter	0	0	0	0
<ul> <li>Offense total</li> </ul>	5,578	Forcible Rape	17	5	1	2
<ul> <li>% change from 1999</li> </ul>	1.0	Robbery	21	5	3	1
• # of cleared offenses	1,808	Aggravated Assault	151	71	44	4
Percent cleared	32.4	Burglary	503	70	44	23
		Larceny	1.829	431	223	259
<ul> <li>Group "A" Crime Rate</li> </ul>		Motor Vehicle Theft	134	24	9	7
per 100,000 population	8677.1	Arson	27	1	2	0
		Simple Assault	738	425	272	34
<ul> <li>Summary based reporting</li> </ul>		Intimidation	114	34	20	3
crime rate per 100,000		Bribery	0	0	0	0
population is calculated		Counterfeiting/Forgerv	138	33	35	3
for other state crime		Vandalism	923	101	35	21
comparisons only.	4172.1	Drug/Narcotics	248	218	189	30
		Drug Equipment	213	208	68	18
		Embezzlement	24	9	7	0
		Extortion/Blackmail	2	1	0	0
Arrest Overview		Fraud	142	23	8	1
<ul> <li>Arrest total</li> </ul>	3,129	Gambling	0	0	0	0
% change from 1999	3.6	Kidnaping	24	8	5	1
<ul> <li>Adult arrest total</li> </ul>	2,253	Pornography	2	0	0	0
<ul> <li>Juvenile arrest total</li> </ul>	876	Prostitution	2	1	1	0
		Forcible Sodomy	1	0	0	0
<ul> <li>Arrest Rate per</li> </ul>		Sexual Assault w/Object	1	0	0	0
100,000 population	4867.5	Forcible Fondling	193	46	15	15
		Incest	1	0	0	0
		Statutory Rape	12	3	2	0
		Stolen Property	41	31	19	6
		Weapon Law Violation	77	60	31	14
		Total Group "A"	5,578	1,808	1,035	443









	Arrests		
Group "B" Arrests	Adult	Juvenile	
Bad Checks	9	0	
Curfew/Vagrancy	0	81	
Disorderly Conduct	73	21	
DUI	397	12	
Drunkenness	2	0	
Family Offense-nonviolent	25	9	
Liquor Law Violation	137	92	
Peeping Tom	0	0	
Runaways	0	73	
Trespass	37	8	
All Other Offenses	538	137	
Total Group "B"	1,218	433	

### **Cascade Police Department**

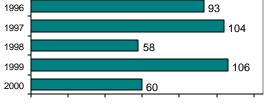
Population: County:

997

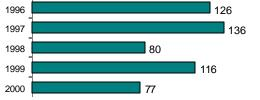
Valley

			Offenses		Arrests	
		Group "A" Offenses	# Reported	# Cleared	Adult	Juvenil
		Murder	0	0	0	
Offense Overview		Negligent Manslaughter	0	0	0	
<ul> <li>Offense total</li> </ul>	60	Forcible Rape	0	0	0	
% change from 1999	-43.4	Robbery	0	0	0	
• # of cleared offenses	36	Aggravated Assault	4	3	3	
Percent cleared	60.0	Burglary	2	1	0	
		Larceny	17	8	1	
<ul> <li>Group "A" Crime Rate</li> </ul>		Motor Vehicle Theft	1	1	0	
per 100,000 population	6018.1	Arson	0	0	0	
		Simple Assault	17	11	7	
• Summary based reporting		Intimidation	1	0	0	
crime rate per 100,000		Bribery	0	0	0	
population is calculated		Counterfeiting/Forgerv	1	0	0	
for other state crime		Vandalism	3	0	0	
comparisons only.	2407.2	Drug/Narcotics	5	5	5	
		Drug Equipment	7	6	2	
		Embezzlement	0	0	0	
		Extortion/Blackmail	0	0	0	
Arrest Overview		Fraud	0	0	0	
Arrest total	77	Gambling	0	0	0	
<ul> <li>% change from 1999</li> </ul>	-33.6	Kidnaping	0	0	0 0	
<ul> <li>Adult arrest total</li> </ul>	63	Pornography	0	0	0	
<ul> <li>Juvenile arrest total</li> </ul>	14	Prostitution	0	0	0	
		Forcible Sodomy	0	0	0 0	
<ul> <li>Arrest Rate per</li> </ul>		Sexual Assault w/Object	0	0	0	
100,000 population	7723.2	Forcible Fondling	0	0	0	
		Incest	0	0	0	
		Statutory Rape	0	0	0	
		Stolen Property	1	0	0	
		Weapon Law Violation	1	1	0	
		Total Group "A"	60	36	18	









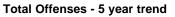
	Arrests		
Group "B" Arrests	Adult	Juvenile	
Bad Checks	7	0	
Curfew/Vagrancy	0	0	
Disorderly Conduct	3	0	
DUI	7	0	
Drunkenness	0	0	
Family Offense-nonviolent	0	0	
Liquor Law Violation	5	2	
Peeping Tom	0	0	
Runawavs	0	1	
Trespass	1	0	
All Other Offenses	22	4	
Total Group "B"	45	7	

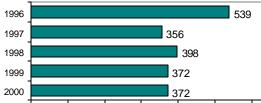
# **McCall Police Department**

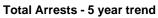
Population:	
County:	

2,084 Valley

			Offe	enses	Arr	ests
		Group "A" Offenses	# Reported	# Cleared	Adult	Juvenile
		Murder	0	0	0	0
Offense Overview		Negligent Manslaughter	0	0	0	0
<ul> <li>Offense total</li> </ul>	372	Forcible Rape	1	0	0	0
% change from 1999	0.0	Robbery	0	0	0	0
• # of cleared offenses	166	Aggravated Assault	30	14	6	6
Percent cleared	44.6	Burglary	22	7	5	4
		Larceny	81	14	12	5
<ul> <li>Group "A" Crime Rate</li> </ul>		Motor Vehicle Theft	15	1	1	0
per 100,000 population	17850.3	Arson	1	0	0	0
		Simple Assault	60	31	32	0
<ul> <li>Summary based reporting</li> </ul>		Intimidation	4	0	1	0
crime rate per 100,000		Bribery	0	0	0	0
population is calculated		Counterfeiting/Forgerv	5	1	1	0
for other state crime		Vandalism	50	10	2	6
comparisons only.	7197.7	Drug/Narcotics	43	40	39	5
		Drug Equipment	37	33	10	3
		Embezzlement	0	0	0	0
		Extortion/Blackmail	0	0	0	0
Arrest Overview		Fraud	3	0	1	0
<ul> <li>Arrest total</li> </ul>	350	Gambling	0	0	0	0
% change from 1999	-2.0	Kidnaping	0	0	0	0
<ul> <li>Adult arrest total</li> </ul>	287	Pornography	0	0	0	0
<ul> <li>Juvenile arrest total</li> </ul>	63	Prostitution	0	0	0	0
		Forcible Sodomy	0	0	0	0
<ul> <li>Arrest Rate per</li> </ul>		Sexual Assault w/Object	0	0	0	0
100,000 population	16794.6	Forcible Fondling	3	2	4	1
		Incest	0	0	0	0
		Statutory Rape	0	0	0	0
		Stolen Property	9	8	5	3
		Weapon Law Violation	8	5	3	0
		Total Group "A"	372	166	122	33










	Arrests		
Group "B" Arrests	Adult	Juvenile	
Bad Checks	15	0	
Curfew/Vagrancy	0	1	
Disorderly Conduct	0	1	
DUI	76	3	
Drunkenness	0	0	
Family Offense-nonviolent	1	0	
Liquor Law Violation	30	15	
Peeping Tom	0	0	
Runawavs	0	0	
Trespass	6	0	
All Other Offenses	37	10	
Total Group "B"	165	30	


# Valley County Sheriff

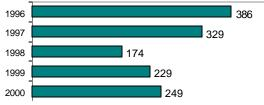
Population: County: 4,570 Valley

			Offe	enses	Arr	ests
		Group "A" Offenses	# Reported	# Cleared	Adult	Juvenile
		Murder	0	0	0	0
Offense Overview		Negligent Manslaughter	0	0	0	0
<ul> <li>Offense total</li> </ul>	162	Forcible Rape	2	2	1	0
% change from 1999	-17.3	Robbery	0	0	0	0
<ul> <li># of cleared offenses</li> </ul>	91	Aggravated Assault	4	3	2	0
Percent cleared	56.2	Burglary	16	5	6	0
		Larceny	32	5	3	0
<ul> <li>Group "A" Crime Rate</li> </ul>		Motor Vehicle Theft	3	1	1	0
per 100,000 population	3544.9	Arson	0	0	0	0
		Simple Assault	25	23	16	0
<ul> <li>Summary based reporting</li> </ul>		Intimidation	6	1	1	0
crime rate per 100,000		Bribery	0	0	0	0
population is calculated		Counterfeiting/Forgery	0	0	0	0
for other state crime		Vandalism	27	7	2	0
comparisons only.	1247.3	Drug/Narcotics	19	19	17	1
		Drug Equipment	20	19	7	1
		Embezzlement	0	0	0	0
		Extortion/Blackmail	0	0	0	0
Arrest Overview		Fraud	4	3	3	0
<ul> <li>Arrest total</li> </ul>	249	Gambling	0	0	0	0
% change from 1999	8.7	Kidnaping	1	1	1	0
<ul> <li>Adult arrest total</li> </ul>	230	Pornography	0	0	0	0
<ul> <li>Juvenile arrest total</li> </ul>	19	Prostitution	0	0	0	0
		Forcible Sodomy	0	0	0	0
<ul> <li>Arrest Rate per</li> </ul>		Sexual Assault w/Object	0	0	0	0
100,000 population	5448.6	Forcible Fondling	0	0	0	0
		Incest	0	0	0	0
		Statutory Rape	0	0	0	0
		Stolen Property	1	1	0	0
		Weapon Law Violation	2	1	1	0
		Total Group "A"	162	91	61	2



1998	155
1999	196
2000	162






	Arrests		
Group "B" Arrests	Adult	Juvenile	
Bad Checks	7	0	
Curfew/Vagrancy	0	1	
Disorderly Conduct	0	0	
DUI	24	0	
Drunkenness	1	0	
Family Offense-nonviolent	1	0	
Liquor Law Violation	18	12	
Peeping Tom	0	0	
Runawavs	0	3	
Trespass	2	0	
All Other Offenses	116	1	
Total Group "B"	169	17	

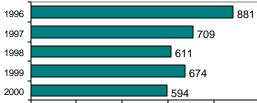
# Valley County Total

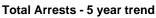
Population: County:

7,651 Valley

			Offe	enses	Arr	ests
		Group "A" Offenses	# Reported	# Cleared	Adult	Juvenile
		Murder	0	0	0	0
Offense Overview		Negligent Manslaughter	0	0	0	0
<ul> <li>Offense total</li> </ul>	594	Forcible Rape	3	2	1	0
<ul> <li>% change from 1999</li> </ul>	-11.9	Robberv	0	0	0	0
• # of cleared offenses	293	Aggravated Assault	38	20	11	6
Percent cleared	49.3	Burglary	40	13	11	4
		Larceny	130	27	16	11
<ul> <li>Group "A" Crime Rate</li> </ul>		Motor Vehicle Theft	19	3	2	0
per 100,000 population	7763.7	Arson	1	0	0	0
		Simple Assault	102	65	55	0
<ul> <li>Summary based reporting</li> </ul>		Intimidation	11	1	2	0
crime rate per 100,000		Bribery	0	0	0	0
population is calculated		Counterfeiting/Forgery	6	1	1	0
for other state crime		Vandalism	80	17	4	6
comparisons only.	3019.2	Drug/Narcotics	67	64	61	6
		Drug Equipment	64	58	19	5
		Embezzlement	0	0	0	0
		Extortion/Blackmail	0	0	0	0
Arrest Overview		Fraud	7	3	4	0
<ul> <li>Arrest total</li> </ul>	676	Gambling	0	0	0	0
% change from 1999	-3.7	Kidnaping	1	1	1	0
<ul> <li>Adult arrest total</li> </ul>	580	Pornography	0	0	0	0
<ul> <li>Juvenile arrest total</li> </ul>	96	Prostitution	0	0	0	0
		Forcible Sodomy	0	0	0	0
<ul> <li>Arrest Rate per</li> </ul>		Sexual Assault w/Object	0	0	0	0
100,000 population	8835.4	Forcible Fondling	3	2	4	1
		Incest	0	0	0	0
		Statutory Rape	0	0	0	0
		Stolen Property	11	9	5	3
		Weapon Law Violation	11	7	4	0
		Total Group "A"	594	293	201	42







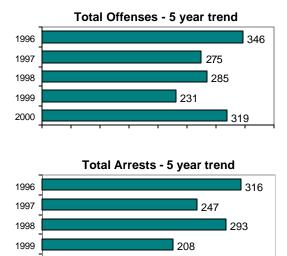


	Arrests		
Group "B" Arrests	Adult	Juvenile	
Bad Checks	29	0	
Curfew/Vagrancy	0	2	
Disorderly Conduct	3	1	
DUI	107	3	
Drunkenness	1	0	
Family Offense-nonviolent	2	0	
Liquor Law Violation	53	29	
Peeping Tom	0	0	
Runawavs	0	4	
Trespass	9	0	
All Other Offenses	175	15	
Total Group "B"	379	54	

# Weiser Police Department

Population:	5,343
County:	Washington

			Offe	enses	Arre	ests
		Group "A" Offenses	# Reported	# Cleared	Adult	Juvenile
		Murder	0	0	0	0
Offense Overview		Negligent Manslaughter	0	0	0	0
<ul> <li>Offense total</li> </ul>	319	Forcible Rape	0	0	0	0
% change from 1999	38.1	Robbery	1	0	0	0
# of cleared offenses	154	Aggravated Assault	11	8	3	0
Percent cleared	48.3	Burglary	40	10	10	1
		Larceny	90	24	13	6
Group "A" Crime Rate		Motor Vehicle Theft	10	5	3	1
per 100,000 population	5970.4	Arson	1	1	0	1
		Simple Assault	59	51	30	12
<ul> <li>Summary based reporting</li> </ul>		Intimidation	7	4	2	0
crime rate per 100,000		Bribery	0	0	0	0
population is calculated		Counterfeiting/Forgerv	3	1	2	0
for other state crime		Vandalism	43	11	5	8
comparisons only.	2863.6	Drug/Narcotics	20	13	4	3
		Drug Equipment	16	12	5	2
		Embezzlement	0	0	0	0
		Extortion/Blackmail	0	0	0	0
Arrest Overview		Fraud	1	1	1	0
<ul> <li>Arrest total</li> </ul>	265	Gambling	0	0	0	0
% change from 1999	27.4	Kidnaping	3	2	1	0
<ul> <li>Adult arrest total</li> </ul>	198	Pornography	0	0	0	0
<ul> <li>Juvenile arrest total</li> </ul>	67	Prostitution	0	0	0	0
		Forcible Sodomy	0	0	0	0
<ul> <li>Arrest Rate per</li> </ul>		Sexual Assault w/Object	0	0	0	0
100,000 population	4959.8	Forcible Fondling	6	5	3	1
		Incest	0	0	0	0
		Statutory Rape	0	0	1	0
		Stolen Property	5	3	3	0
		Weapon Law Violation	3	3	1	1
		Total Group "A"	319	154	87	36



	Arrests		
Group "B" Arrests	Adult	Juvenile	
Bad Checks	0	0	
Curfew/Vagrancy	0	0	
Disorderly Conduct	10	1	
DUI	12	0	
Drunkenness	1	0	
Family Offense-nonviolent	0	0	
Liquor Law Violation	2	11	
Peeping Tom	0	0	
Runawavs	0	5	
Trespass	4	0	
All Other Offenses	82	14	
Total Group "B"	111	31	


Idaho Reporting Agencies

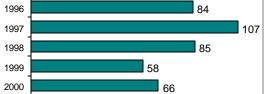
# **Washington County Sheriff**

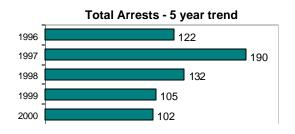
Population:
County:

4,634 Washington

			Offe	enses	Arr	ests
		Group "A" Offenses	# Reported	# Cleared	Adult	Juvenile
		Murder	0	0	0	0
Offense Overview		Negligent Manslaughter	0	0	0	0
<ul> <li>Offense total</li> </ul>	66	Forcible Rape	1	1	0	0
% change from 1999	13.8	Robberv	0	0	0	0
• # of cleared offenses	27	Aggravated Assault	5	5	4	0
Percent cleared	40.9	Burglary	5	0	0	0
		Larceny	15	1	2	0
<ul> <li>Group "A" Crime Rate</li> </ul>		Motor Vehicle Theft	1	0	0	0
per 100,000 population	1424.3	Arson	0	0	0	0
		Simple Assault	8	7	7	0
<ul> <li>Summary based reporting</li> </ul>		Intimidation	3	1	1	0
crime rate per 100,000		Bribery	0	0	0	0
population is calculated		Counterfeiting/Forgerv	2	1	0	1
for other state crime		Vandalism	16	3	2	3
comparisons only.	582.6	Drug/Narcotics	2	2	1	0
		Drug Equipment	2	2	1	0
		Embezzlement	1	1	1	0
		Extortion/Blackmail	0	0	0	0
Arrest Overview		Fraud	0	0	0	0
<ul> <li>Arrest total</li> </ul>	102	Gambling	0	0	0	0
% change from 1999	-2.9	Kidnaping	2	2	0	0
<ul> <li>Adult arrest total</li> </ul>	97	Pornography	0	0	0	0
<ul> <li>Juvenile arrest total</li> </ul>	5	Prostitution	0	0	0	0
		Forcible Sodomy	0	0	0	0
<ul> <li>Arrest Rate per</li> </ul>		Sexual Assault w/Object	0	0	0	0
100,000 population	2201.1	Forcible Fondling	2	1	1	0
		Incest	0	0	0	0
		Statutory Rape	1	0	0	0
		Stolen Property	0	0	0	0
		Weapon Law Violation	0	0	0	0
		Total Group "A"	66	27	20	4







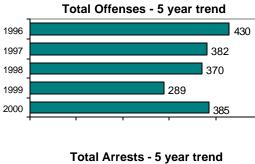
	Arrests		
Group "B" Arrests	Adult	Juvenile	
Bad Checks	0	0	
Curfew/Vagrancy	0	0	
Disorderly Conduct	0	0	
DUI	10	1	
Drunkenness	0	0	
Family Offense-nonviolent	1	0	
Liquor Law Violation	0	0	
Peeping Tom	0	0	
Runawavs	0	0	
Trespass	1	0	
All Other Offenses	65	0	
Total Group "B"	77	1	

# **Washington County Total**

Population:
County:

9,977 Washington

			Offe	enses	Arr	ests
		Group "A" Offenses	# Reported	# Cleared	Adult	Juvenile
		Murder	0	0	0	0
Offense Overview		Negligent Manslaughter	0	0	0	0
<ul> <li>Offense total</li> </ul>	385	Forcible Rape	1	1	0	0
% change from 1999	33.2	Robbery	1	0	0	0
<ul> <li># of cleared offenses</li> </ul>	181	Aggravated Assault	16	13	7	0
Percent cleared	47.0	Burglary	45	10	10	1
		Larceny	105	25	15	6
<ul> <li>Group "A" Crime Rate</li> </ul>		Motor Vehicle Theft	11	5	3	1
per 100,000 population	3858.9	Arson	1	1	0	1
		Simple Assault	67	58	37	12
<ul> <li>Summary based reporting</li> </ul>		Intimidation	10	5	3	0
crime rate per 100,000		Bribery	0	0	0	0
population is calculated		Counterfeiting/Forgery	5	2	2	1
for other state crime		Vandalism	59	14	7	11
comparisons only.	1804.1	Drug/Narcotics	22	15	5	3
		Drug Equipment	18	14	6	2
		Embezzlement	1	1	1	0
		Extortion/Blackmail	0	0	0	0
Arrest Overview		Fraud	1	1	1	0
<ul> <li>Arrest total</li> </ul>	367	Gambling	0	0	0	0
% change from 1999	17.3	Kidnaping	5	4	1	0
<ul> <li>Adult arrest total</li> </ul>	295	Pornography	0	0	0	0
<ul> <li>Juvenile arrest total</li> </ul>	72	Prostitution	0	0	0	0
		Forcible Sodomy	0	0	0	0
<ul> <li>Arrest Rate per</li> </ul>		Sexual Assault w/Object	0	0	0	0
100,000 population	3678.5	Forcible Fondling	8	6	4	1
<i>i</i> i i		Incest	0	0	0	0
		Statutory Rape	1	0	1	0
		Stolen Property	5	3	3	0
		Weapon Law Violation	3	3	1	1
		Total Group "A"	385	181	107	40





	Arrests		
Group "B" Arrests	Adult	Juvenile	
Bad Checks	0	0	
Curfew/Vagrancy	0	0	
Disorderly Conduct	10	1	
DUI	22	1	
Drunkenness	1	0	
Family Offense-nonviolent	1	0	
Liquor Law Violation	2	11	
Peeping Tom	0	0	
Runaways	0	5	
Trespass	5	0	
All Other Offenses	147	14	
Total Group "B"	188	32	

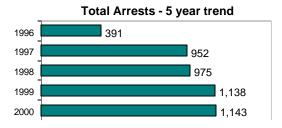
Idaho Reporting Agencies

		GIOUD A OIIE
Offense Overview		Murder
<ul> <li>Offense total</li> </ul>	405	Negligent Mans
% change from 1999	20.9	Forcible Rape
<ul> <li># of cleared offenses</li> </ul>	403	Robbery
Percent cleared	99.5	Aggravated As
		Burglary
		Larceny
Arrest Overview		Motor Vehicle 1
<ul> <li>Arrest total</li> </ul>	1,143	Arson
% change from 1999	0.4	Simple Assault
<ul> <li>Adult arrest total</li> </ul>	1,085	Intimidation
<ul> <li>Juvenile arrest total</li> </ul>	58	Bribery
		Counterfeiting/
		Vandalism
Reporting jurisdiction area:		Drug/Narcotics
Benewah		Drug Equipmen
Bonner		Embezzlement
Boundary		Extortion/Black
Kootenai		Fraud
Shoshone		Gambling
		Kidnaping
		Pornography
		Prostitution

	Offenses		Arr	ests
Group "A" Offenses	# Reported	# Cleared	Adult	Juvenile
Murder	0	0	0	0
Negligent Manslaughter	0	0	0	0
Forcible Rape	0	0	0	0
Robbery	0	0	0	0
Aggravated Assault	1	1	1	0
Burglary	0	0	0	0
Larceny	0	0	0	0
Motor Vehicle Theft	0	0	0	0
Arson	0	0	0	0
Simple Assault	5	5	3	0
Intimidation	2	2	1	0
Bribery	0	0	0	0
Counterfeiting/Forgery	0	0	0	0
Vandalism	0	0	0	0
Drug/Narcotics	178	177	106	12
Drug Equipment	194	193	68	1
Embezzlement	0	0	0	0
Extortion/Blackmail	0	0	0	0
Fraud	0	0	0	0
Gambling	0	0	0	0
Kidnaping	0	0	0	0
Pornography	0	0	0	0
Prostitution	0	0	0	0
Forcible Sodomy	0	0	0	0
Sexual Assault w/Object	0	0	0	0
Forcible Fondling	0	0	0	0
Incest	0	0	0	0
Statutory Rape	0	0	0	0
Stolen Property	6	6	2	0
Weapon Law Violation	19	19	5	1
Total Group "A"	405	403	186	14





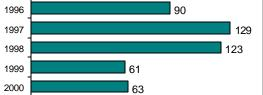


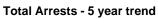
	Arrests		
Group "B" Arrests	Adult	Juvenile	
Bad Checks	0	0	
Curfew/Vagrancy	0	0	
Disorderly Conduct	0	0	
DUI	579	16	
Drunkenness	0	0	
Family Offense-nonviolent	0	0	
Liquor Law Violation	54	18	
Peeping Tom	0	0	
Runawavs	0	1	
Trespass	0	0	
All Other Offenses	266	9	
Total Group "B"	899	44	

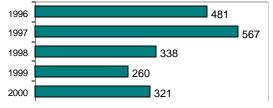
			Offe	enses	Arr	ests
		Group "A" Offenses	# Reported	# Cleared	Adult	Juvenile
Offense Overview		Murder	0	0	0	0
<ul> <li>Offense total</li> </ul>	63	Negligent Manslaughter	0	0	0	0
% change from 1999	3.3	Forcible Rape	0	0	0	0
• # of cleared offenses	63	Robbery	0	0	0	0
Percent cleared	100.0	Aggravated Assault	0	0	0	0
		Burglary	0	0	0	0
		Larcenv	0	0	0	0
Arrest Overview		Motor Vehicle Theft	0	0	0	0
<ul> <li>Arrest total</li> </ul>	321	Arson	0	0	0	0
% change from 1999	23.5	Simple Assault	1	1	0	1
<ul> <li>Adult arrest total</li> </ul>	290	Intimidation	0	0	0	0
<ul> <li>Juvenile arrest total</li> </ul>	31	Bribery	0	0	0	0
		Counterfeiting/Forgery	0	0	0	0
		Vandalism	0	0	0	0
Reporting jurisdiction area	:	Drug/Narcotics	26	26	18	4
Clearwater		Drug Equipment	28	28	7	2
Idaho		Embezzlement	0	0	1	0
Latah		Extortion/Blackmail	0	0	0	0
Lewis		Fraud	0	0	0	0
Nez Perce		Gambling	0	0	0	0
		Kidnaping	0	0	0	0
		Pornography	0	0	0	0
		Prostitution	0	0	0	0
		Forcible Sodomy	0	0	0	0
		Sexual Assault w/Object	0	0	0	0
		Forcible Fondling	0	0	0	0
		Incest	0	0	0	0
		Statutory Rape	0	0	0	0
		Stolen Property	5	5	3	2
		Weapon Law Violation	3	3	2	0

Total Group "A"









	Arrests		
Group "B" Arrests	Adult	Juvenile	
Bad Checks	0	0	
Curfew/Vagrancy	0	0	
Disorderly Conduct	1	0	
DUI	168	3	
Drunkenness	0	0	
Family Offense-nonviolent	0	0	
Liquor Law Violation	26	13	
Peeping Tom	0	0	
Runaways	0	0	
Trespass	0	0	
All Other Offenses	64	6	
Total Group "B"	259	22	

63

31

63

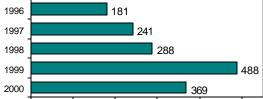
Idaho Reporting Agencies

9

			<u>Group "A</u>
Offense Ove	erview		Murder
<ul> <li>Offense to</li> </ul>	tal	369	Nealiaen
% change	from 1999	-24.4	Forcible
• # of cleare	ed offenses	365	Robbery
Percent cl		98.9	Aggravat
			Burglary
			Larcenv
Arrest Over	view		Motor Ve
<ul> <li>Arrest tota</li> </ul>	I	902	Arson
% change	from 1999	-17.3	Simple A
<ul> <li>Adult arres</li> </ul>	st total	821	Intimidati
<ul> <li>Juvenile a</li> </ul>	rrest total	81	Bribery
			Counterfe
			Vandalisi
Reporting ju	irisdiction area:		Drug/Nar
Ada	Gem		Drug Equ
Adams	Owyhee		Embezzle
Boise	Payette		Extortion
Canyon	Valley		Fraud
Elmore	Washington		Gambling
			Kidnapin
			Pornogra
			Prostitutio
			Forcible \$

	Offenses		Arr	ests
Group "A" Offenses	# Reported	# Cleared	Adult	Juvenile
Murder	0	0	0	0
Negligent Manslaughter	0	0	0	0
Forcible Rape	0	0	0	0
Robbery	0	0	0	0
Aggravated Assault	2	2	2	0
Burglary	0	0	0	0
Larceny	1	1	1	0
Motor Vehicle Theft	0	0	0	0
Arson	1	1	0	0
Simple Assault	3	3	3	0
Intimidation	3	3	2	0
Bribery	0	0	0	0
Counterfeiting/Forgerv	0	0	0	0
Vandalism	0	0	0	0
Drug/Narcotics	174	172	147	18
Drug Equipment	177	175	64	6
Embezzlement	1	1	1	0
Extortion/Blackmail	0	0	0	0
Fraud	0	0	0	0
Gambling	0	0	0	0
Kidnaping	0	0	0	0
Pornography	0	0	0	0
Prostitution	0	0	0	0
Forcible Sodomy	0	0	0	0
Sexual Assault w/Object	0	0	0	0
Forcible Fondling	0	0	0	0
Incest	0	0	0	0
Statutory Rape	0	0	0	0
Stolen Property	0	0	0	0
Weapon Law Violation	7	7	6	0
Total Group "A"	369	365	226	24



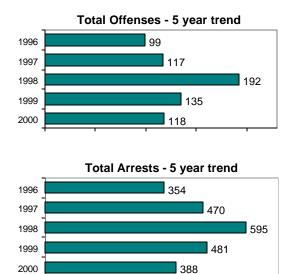






	Arrests		
Group "B" Arrests	Adult	Juvenile	
Bad Checks	0	0	
Curfew/Vagrancy	1	0	
Disorderly Conduct	1	0	
DUI	345	15	
Drunkenness	3	1	
Family Offense-nonviolent	0	0	
Liquor Law Violation	69	22	
Peeping Tom	0	0	
Runaways	0	0	
Trespass	0	0	
All Other Offenses	176	19	
Total Group "B"	595	57	

			Offe	enses	Arr	ests
		Group "A" Offenses	# Reported	# Cleared	Adult	Juvenile
Offense Overview		Murder	0	0	0	0
<ul> <li>Offense total</li> </ul>	118	Negligent Manslaughter	0	0	0	0
% change from 1999	-12.6	Forcible Rape	0	0	0	0
<ul> <li># of cleared offenses</li> </ul>	117	Robbery	0	0	0	0
Percent cleared	99.2	Aggravated Assault	0	0	0	0
		Burglary	0	0	0	0
		Larceny	0	0	0	0
Arrest Overview		Motor Vehicle Theft	0	0	0	0
<ul> <li>Arrest total</li> </ul>	388	Arson	0	0	0	0
% change from 1999	-19.3	Simple Assault	0	0	0	0
<ul> <li>Adult arrest total</li> </ul>	376	Intimidation	0	0	0	0
<ul> <li>Juvenile arrest total</li> </ul>	12	Bribery	0	0	0	0
		Counterfeiting/Forgery	0	0	0	0
		Vandalism	0	0	0	0
Reporting jurisdiction area:		Drug/Narcotics	98	97	102	6
Blaine Lincoln		Drug Equipment	17	17	17	1
Camas Minidoka		Embezzlement	1	1	1	0
Cassia Twin Falls		Extortion/Blackmail	0	0	0	0
Gooding		Fraud	0	0	0	0
Jerome		Gambling	0	0	0	0
		Kidnaping	0	0	0	0
		Pornography	0	0	0	0
		Prostitution	0	0	0	0
		Forcible Sodomy	0	0	0	0
		Sexual Assault w/Object	0	0	0	0
		Forcible Fondling	0	0	0	0
		Incest	0	0	0	0
		Statutory Rape	0	0	0	0
		Stolen Property	2	2	2	0
		Weapon Law Violation	0	0	0	0
		Total Group "A"	118	117	122	7

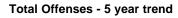


	Arrests		
Group "B" Arrests	Adult	Juvenile	
Bad Checks	0	0	
Curfew/Vagrancy	0	0	
Disorderly Conduct	0	0	
DUI	180	3	
Drunkenness	0	0	
Family Offense-nonviolent	0	0	
Liquor Law Violation	12	2	
Peeping Tom	0	0	
Runaways	0	0	
Trespass	0	0	
All Other Offenses	62	0	
Total Group "B"	254	5	

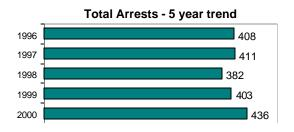
Idaho Reporting Agencies

Offense Overview Offense total % change from 1 # of cleared offen Percent cleared		197 -3.9 189 95.9
Arrest Overview <ul> <li>Arrest total</li> <li>% change from 1</li> <li>Adult arrest total</li> <li>Juvenile arrest total</li> </ul>		436 8.2 412 24
Reporting jurisdict Bannock Bear Lake Bingham Caribou Franklin	<b>ion area:</b> Oneida Power	

	Offe	enses	Arr	ests
Group "A" Offenses	# Reported	# Cleared	Adult	Juvenile
Murder	0	0	0	0
Negligent Manslaughter	0	0	0	0
Forcible Rape	0	0	0	0
Robbery	0	0	0	0
Aggravated Assault	0	0	0	0
Burglary	0	0	0	0
Larceny	0	0	0	0
Motor Vehicle Theft	1	1	1	0
Arson	0	0	0	0
Simple Assault	1	1	1	0
Intimidation	1	1	1	0
Bribery	0	0	0	0
Counterfeiting/Forgerv	0	0	0	0
Vandalism	0	0	0	0
Drug/Narcotics	95	92	123	4
Drug Equipment	87	84	25	1
Embezzlement	0	0	0	0
Extortion/Blackmail	0	0	0	0
Fraud	3	3	3	0
Gambling	0	0	0	0
Kidnaping	0	0	0	0
Pornography	0	0	0	0
Prostitution	0	0	0	0
Forcible Sodomy	0	0	0	0
Sexual Assault w/Object	0	0	0	0
Forcible Fondling	0	0	0	0
Incest	0	0	0	0
Statutory Rape	0	0	0	0
Stolen Property	4	3	2	0
Weapon Law Violation	5	4	1	0
Total Group "A"	197	189	157	5

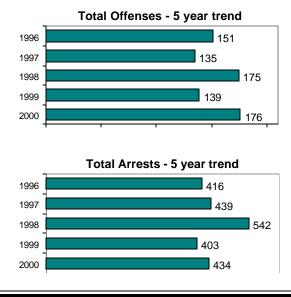






	Arrests		
Group "B" Arrests	Adult	Juvenile	
Bad Checks	0	0	
Curfew/Vagrancy	0	0	
Disorderly Conduct	0	0	
DUI	174	6	
Drunkenness	0	0	
Family Offense-nonviolent	2	0	
Liquor Law Violation	24	12	
Peeping Tom	0	0	
Runawavs	0	0	
Trespass	0	0	
All Other Offenses	55	1	
Total Group "B"	255	19	

				Offenses		Arrests	
			Group "A" Offenses	# Reported	# Cleared	Adult	Juvenile
Offense Overview	1		Murder	0	0	0	0
<ul> <li>Offense total</li> </ul>		176	Negligent Manslaughter	0	0	0	0
• % change from	1999	26.6	Forcible Rape	0	0	0	0
# of cleared offe	enses	172	Robbery	0	0	0	0
Percent cleared		97.7	Aggravated Assault	0	0	0	0
			Burglary	0	0	0	0
Arrest Overview			Larcenv	6	4	2	2
<ul> <li>Arrest total</li> </ul>		434	Motor Vehicle Theft	1	1	1	0
% change from	1999	7.7	Arson	0	0	0	0
<ul> <li>Adult arrest tota</li> </ul>	l	405	Simple Assault	3	3	2	0
<ul> <li>Juvenile arrest t</li> </ul>	total	29	Intimidation	2	0	0	0
			Bribery	0	0	0	0
Reporting jurisdic	ction area:		Counterfeiting/Forgery	0	0	0	0
Bonneville	Jefferson		Vandalism	0	0	0	0
Butte	Lemhi		Drug/Narcotics	74	74	75	6
Clark	Madison		Drug Equipment	77	77	30	2
Custer	Teton		Embezzlement	0	0	0	0
Fremont			Extortion/Blackmail	0	0	0	0
			Fraud	4	4	3	0
			Gambling	0	0	0	0
			Kidnaping	0	0	0	0
			Pornography	0	0	0	0
			Prostitution	0	0	0	0
			Forcible Sodomy	0	0	0	0
			Sexual Assault w/Object	0	0	0	0
			Forcible Fondling	0	0	0	0
			Incest	0	0	0	0
			Statutory Rape	0	0	0	0
			Stolen Property	3	3	0	3
			Weapon Law Violation	6	6	2	0
			Total Group "A"	176	172	115	13



	Arrests		
Group "B" Arrests	Adult	Juvenile	
Bad Checks	0	0	
Curfew/Vagrancy	0	0	
Disorderly Conduct	0	0	
DUI	267	8	
Drunkenness	0	0	
Family Offense-nonviolent	0	0	
Liquor Law Violation	18	7	
Peeping Tom	0	0	
Runawavs	0	0	
Trespass	0	0	
All Other Offenses	5	1	
Total Group "B"	290	16	

Idaho Reporting Agencies

## **Idaho State Police Total**

Offense Overview  Offense total  Change from 1999  # of cleared offenses Percent cleared	1,328 -2.6 1,309 98.6
Arrest Overview <ul> <li>Arrest total</li> <li>% change from 1999</li> <li>Adult arrest total</li> <li>Juvenile arrest total</li> </ul>	3,624 -4.0 3,389 235

A major volume of reportable incidents involving the Idaho State Police is generated by assisting other law enforcement agencies. When an agency assists another agency, those incidents are reported by the originating jurisdiction where the crime occurred, unless the entire case is referred.

Patrol, Investigations, and Alcohol Beverage Control units of the Idaho State Police, only report those incidents where they are designated as the primary investigating agency.

	Offe	enses	Arr	ests
Group "A" Offenses	# Reported	# Cleared	Adult	Juvenile
Murder	0	0	0	0
Negligent Manslaughter	0	0	0	0
Forcible Rape	0	0	0	0
Robbery	0	0	0	0
Aggravated Assault	3	3	3	0
Burglary	0	0	0	0
Larceny	7	5	3	2
Motor Vehicle Theft	2	2	2	0
Arson	1	1	0	0
Simple Assault	13	13	9	1
Intimidation	8	6	4	0
Bribery	0	0	0	0
Counterfeiting/Forgerv	0	0	0	0
Vandalism	0	0	0	0
Drug/Narcotics	645	638	571	50
Drug Equipment	580	574	211	13
Embezzlement	2	2	3	0
Extortion/Blackmail	0	0	0	0
Fraud	7	7	6	0
Gambling	0	0	0	0
Kidnaping	0	0	0	0
Pornography	0	0	0	0
Prostitution	0	0	0	0
Forcible Sodomy	0	0	0	0
Sexual Assault w/Object	0	0	0	0
Forcible Fondling	0	0	0	0
Incest	0	0	0	0
Statutory Rape	0	0	0	0
Stolen Property	20	19	9	5
Weapon Law Violation	40	39	16	1
Total Group "A"	1,328	1,309	837	72









	Arrests		
Group "B" Arrests	Adult	Juvenile	
Bad Checks	0	0	
Curfew/Vagrancy	1	0	
Disorderly Conduct	2	0	
DUI	1,713	51	
Drunkenness	3	1	
Family Offense-nonviolent	2	0	
Liquor Law Violation	203	74	
Peeping Tom	0	0	
Runaways	0	1	
Trespass	0	0	
All Other Offenses	628	36	
Total Group "B"	2.552	163	

#### Crime Rate\* for Idaho Counties in 2000

	Crime Rate	<b>Comparison</b>		2000 County	Ranking
County	2000 Rate	1999 Rate	Percent Change	County	Rate
Ada	7902	7868	0.4%	Twin Falls	8677
Adams	3884	6374	-39.1%	Bonneville	8653
Bannock	8169	7105	15.0%	Kootenai	8495
Bear Lake	1186	916	29.5%	Bannock	8169
Benewah	5049	4930	2.4%	Canvon	8122
Bingham	5053	4605	9.7%	Ada	7902
Blaine	5134	5924	-13.3%	Nez Perce	7840
Boise	3418	3417	0.0%	Vallev	7764
Bonner	5324	5208	2.2%	Shoshone	7596
Bonneville	8653	8779	-1.4%	Cassia	7079
Boundary	3931	3726	5.5%	Payette	6410
Butte	3794	2071	83.2%	Jerome	6395
Camas	706	580	21.7%	Elmore	5901
Canyon	8122	8239	-1.4%	Power	5758
Caribou	5463	4547	20.1%	Owvhee	5581
Cassia	7079	7565	-6.4%	Caribou	5463
Clark	4012	4274	-6.1%	Bonner	5324
Clearwater	3695	3332	10.9%	Blaine	5134
Custer	2441	1984	23.0%	Bingham	5053
Elmore	5901	6270	-5.9%	Benewah	5049
Franklin	1942	3040	-36.1%	Minidoka	4774
Fremont	2352	2104	11.8%	Oneida	4509
Gem	3551	3796	-6.5%	Latah	4328
Goodina	3299	4402	-25.1%	Teton	4217
Idaho	3643	4176	-12.8%	Clark	4012
Jefferson	3425	3933	-12.9%	Boundary	3931
Jerome	6395	5962	7.3%	Adams	3884
Kootenai	8495	7963	6.7%	Washington	3859
Latah	4328	4064	6.5%	Butte	3794
Lemhi	No Report	No Report	No Report	Clearwater	3695
Lewis	3336	2670	24.9%	Idaho	3643
Lincoln	454	673	-32.5%	Gem	3551
Madison	3076	2944	4.5%	Jefferson	3425
Minidoka	4774	5504	-13.3%	Boise	3418
Nez Perce	7840	7882	-0.5%	Lewis	3336
Oneida	4509	5355	-15.8%	Goodina	3299
Owvhee	5581	4269	30.7%	Madison	3076
Pavette	6410	6104	5.0%	Custer	2441
Power	5758	6001	-4.0%	Fremont	2352
Shoshone	7596	7297	4.1%	Franklin	1942
Teton	4217	4203	0.3%	Bear Lake	1942
	8677	4203 8707	-0.3%		706
Twin Falls Vallev	7764	8707	-0.3%	Camas Lincoln	
Washington	3859	2789	38.4%	Lincoin	454 NR
vvasningion					
Statewide	6965	6827	2.0%		

per 100,000 population

\*Crime rate is calculated by the total number of Group A offenses reported under NIBRS.

#### Crime Rate\* for Police Departments in Idaho for 2000

Police Department	Rate	Police Department	Rate	Police Department	Rate
Aberdeen PD	3750	Idaho City PD	7424	Ponderay PD	23825
American Falls PD	6738	Idaho Falls PD	10688	Post Falls PD	6163
Bellevue Marshal	4584	Jerome PD	10000	Preston PD	3289
Blackfoot PD	9655	Kamiah Marshal	3535	Priest River PD	2737
Boise PD	8954	Kellogg PD	11524	Rexburg PD	4248
Bonners Ferry PD	7952	Ketchum PD	12854	Rigby PD	6805
Buhl PD	7353	Kimberly PD	3826	Rupert PD	7316
Caldwell PD	12100	Lewiston PD	8614	Sandpoint PD	11544
Cascade PD	6018	McCall PD	17850	Shelley PD	4275
Chubbuck PD	12083	Meridian PD	5945	Smelterville PD	8602
Coeur d'Alene PD	14400	Montpelier PD	1077	Soda Springs PD	7394
Emmett PD	7213	Moscow PD	5519	Spirit Lake PD	11846
Filer PD	2469	Mt. Home PD	11541	St. Anthony PD	4638
Fruitland PD	10118	Nampa PD	10217	St. Maries PD	9691
Garden City PD	16651	New Plymouth PD	5357	Sun Valley PD	7498
Gooding PD	6176	Orofino PD	3911	Twin Falls PD	13392
Grangeville PD	6753	Osburn PD	4142	Wallace PD	11042
Hagerman PD	3963	Parma PD	5477	Weiser PD	5970
Hailey PD	4645	Payette DPS	8577	Wendell PD	6672
Hevburn PD	6209	Pinehurst PD	3974	Wilder PD	6088
Homedale PD	8742	Pocatello PD	8071		

per 100,000 population

#### Crime Rate\* for County Sheriff Offices in Idaho for 2000

per 100,000 population

Sheriff Office	Rate	Sheriff Office	Rate	Sheriff Office	Rate
Ada Co SO	4740	Cassia Co SO	7079	Lincoln Co SO	454
Adams Co SO	3884	Clark Co SO	4012	Madison Co SO	1097
Bannock Co SO	5882	Clearwater Co SO	3572	Minidoka Co SO	3181
Bear Lake Co SO	1269	Custer Co SO	2441	Nez Perce Co SO	3388
Benewah Co SO	3160	Elmore Co SO	2407	Oneida Co SO	4509
Bingham Co SO	3394	Franklin Co SO	993	Owhyee Co SO	4596
Blaine Co SO	1665	Fremont Co SO	1451	Pavette Co SO	3053
Boise Co SO	3123	Gem Co SO	1476	Power Co SO	4581
Bonner Co SO	3521	Goodina Co SO	977	Shoshone Co SO	7288
Bonneville Co SO	5407	Idaho Co SO	2825	Teton Co SO	4217
Boundary Co SO	2556	Jefferson Co SO	2798	Twin Falls Co SO	2450
Butte Co SO	3794	Jerome Co SO	3740	Vallev Co SO	3545
Camas Co SO	706	Kootenai Co SO	5180	Washington Co SO	1424
Canvon Co SO	4068	Latah Co SO	2470		
Caribou Co SO	3798	Lewis Co SO	3247		

\*Crime rate is calculated by the total number of Group A offenses reported under NIBRS.

#### Arrest Rate for Idaho Counties in 2000

per 100,000 population

County	Arrest Rate	1999 Rate	Borcont Change	2000 County	Rate
County			Percent Change	County	
Ada	6471	6356	1.8%	Shoshone	9789
Adams	5524	7561	-26.9%	Valley	8835
Bannock	8000	7320	9.3%	Bannock	8000
Bear Lake	1279	1802	-29.0%	Bonneville	7297
Benewah	4983	4499	10.8%	Kootenai	6906
Bingham	4632	3394	36.5%	Caribou	6900
Blaine	6324	6363	-0.6%	Power	6474
Boise	4138	4242	-2.5%	Ada	6471
Bonner	5712	5844	-2.3%	Blaine	6324
Bonneville	7297	6444	13.2%	Payette	6016
Boundary	3779	3876	-2.5%	Bonner	5712
Butte	3553	2557	39.0%	Nez Perce	5706
Camas	1615	580	178.4%	Oneida	5552
Canvon	5188	6050	-14.2%	Adams	5524
Caribou	6900	6808	1.4%	Canyon	5188
Cassia	5052	5028	0.5%	Lewis	5071
Clark	1957	3375	-42.0%	Cassia	5052
Clearwater	2833	3532	-19.8%	Gem	5019
Custer	1750	1292	35.4%	Benewah	4983
Elmore	2609	2655	-1.7%	Twin Falls	4868
Franklin	3504	3076	13.9%	Bingham	4632
Fremont	2132	2013	5.9%	Jerome	4492
Gem	5019	5711	-12.1%	Minidoka	4362
Gooding	2268	3004	-24.5%	Boise	4138
Idaho	3868	4020	-3.8%	Owvhee	3890
Jefferson	2073	2762	-24.9%	Idaho	3868
Jerome	4492	4514	-0.5%	Boundary	3779
Kootenai	6906	7047	-0.0%	Washington	3679
Latah	3117	3035	2.7%	Butte	3553
Lemhi	No Report	No Report	No Report	Franklin	3504
Lewis	5071	3675	38.0%	Latah	3117
Lincoln	491	388	26.5%	Clearwater	2833
	2348	3032	-22.6%		2609
Madison				Elmore	
Minidoka	4362	3590	21.5%	Madison	2348
Nez Perce	5706	6220	-8.3%	Gooding	2268
Oneida	5552	5064	9.6%	Fremont	2132
Owyhee	3890	4384	-11.3%	Jefferson	2073
Payette	6016	5626	6.9%	Clark	1957
Power	6474	4879	32.7%	Custer	1750
Shoshone	9789	9894	-1.1%	Camas	1615
Teton	984	1789	-45.0%	Bear Lake	1279
Twin Falls	4868	4763	2.2%	Teton	984
Valley	8835	8608	2.6%	Lincoln	491
Washington	3679	3021	21.8%	Lemhi	NR
Statewide	5863	5809	0.9%		

Idaho Reporting Agencies

#### Arrest Rate for Police Departments in Idaho for 2000

Police Department	Rate	Police Department	Rate	Police Department	Rate
Aberdeen PD	2228	Idaho City PD	8079	Ponderay PD	24138
American Falls PD	6470	Idaho Falls PD	9306	Post Falls PD	5097
Bellevue Marshal	8422	Jerome PD	6658	Preston PD	3225
Blackfoot PD	8964	Kamiah Marshal	5517	Priest River PD	4333
Boise PD	6055	Kellogg PD	9937	Rexburg PD	2961
Bonners Ferry PD	9264	Ketchum PD	11955	Rigby PD	5103
Buhl PD	7051	Kimberly PD	5432	Rupert PD	7777
Caldwell PD	7598	Lewiston PD	5912	Sandpoint PD	11997
Cascade PD	7723	McCall PD	16795	Shellev PD	6583
Chubbuck PD	8680	Meridian PD	4041	Smelterville PD	4608
Coeur d'Alene PD	11004	Montpelier PD	2334	Soda Springs PD	10086
Emmett PD	10036	Moscow PD	3293	Spirit Lake PD	7267
Filer PD	3395	Mountain Home PD	5591	St. Anthony PD	5865
Fruitland PD	6018	Nampa PD	6904	St. Maries PD	10860
Garden City PD	13592	New Plymouth PD	3000	Sun Valley PD	4345
Gooding PD	3635	Orofino PD	5359	Twin Falls PD	5875
Grangeville PD	6908	Osburn PD	4207	Wallace PD	13229
Hagerman PD	762	Parma PD	6042	Weiser PD	4960
Hailey PD	4419	Payette DPS	9782	Wendell PD	3251
Hevburn PD	5795	Pinehurst PD	1927	Wilder PD	7182
Homedale PD	6804	Pocatello PD	8021		

per 100,000 population


#### Arrest Rate for County Sheriff Offices in Idaho for 2000

per 100,000 population

Sheriff Office	Rate	Sheriff Office	Rate	Sheriff Office	Rate
Ada Co SO	7713	Cassia Co SO	5052	Lincoln Co SO	491
Adams Co SO	5524	Clark Co SO	1957	Madison Co SO	1312
Bannock Co SO	7466	Clearwater Co SO	1390	Minidoka Co SO	2347
Bear Lake Co SO	469	Custer Co SO	1750	Nez Perce Co SO	4524
Benewah Co SO	2592	Elmore Co SO	762	Oneida Co SO	5552
Bingham Co SO	2755	Franklin Co SO	3701	Owhyee Co SO	2982
Blaine Co SO	5366	Fremont Co SO	661	Pavette Co SO	3330
Boise Co SO	3847	Gem Co SO	2177	Power Co SO	6478
Bonner Co SO	3818	Goodina Co SO	1504	Shoshone Co SO	13051
Bonneville Co SO	4092	Idaho Co SO	3069	Teton Co SO	984
Boundary Co SO	1903	Jefferson Co SO	1510	Twin Falls Co SO	2899
Butte Co SO	3553	Jerome Co SO	2897	Vallev Co SO	5449
Camas Co SO	1615	Kootenai Co SO	4723	Washington Co SO	2201
Canvon Co SO	2090	Latah Co SO	2844	-	
Caribou Co SO	4155	Lewis Co SO	4871		

# Idaho Law Enforcement Employee Information

"Honor, integrity, and respect is never betrayed. I will always hold myself and others accountable for having the courage to do the right thing".... Law Enforcement Oath of Honor



#### Idaho Law Enforcement Employee Information

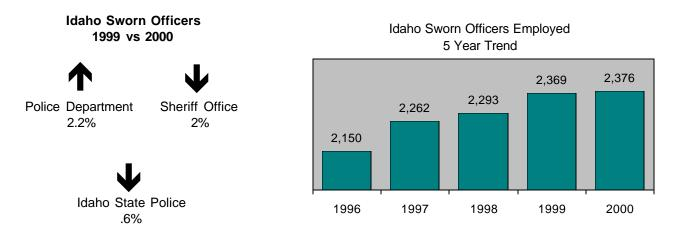
Total Sworn Officers	2,376
Change from 1999	.3%
Rate* per 1,000	1.9
<u> </u>	

The Uniform Crime Reporting (UCR) program collects annual data on law enforcement employees from participating agencies. Data is categorized as a law enforcement sworn officer or a civilian employee. Actual counts represents the number of positions filled as of October 31, 2000 and may not match the number of positions authorized for an agency.

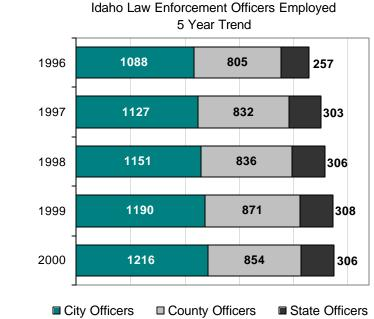
Law enforcement officers consists of all full-time, sworn personnel with full arrest powers, which includes the sheriff and deputies, constables, marshals, chiefs and members of the police force, and other officers whose duties are to enforce and preserve the public peace. Although full time civilian employees and jailers may be sworn personnel and are paid from law enforcement funds, if they do not engage in other law enforcement functions, such as patrol, they are not included in the sworn officer count.

Civilian employees include full time personnel such as radio dispatchers, records personnel, meter attendants, stenographers, mechanics, and jailers paid from law enforcement funds, whose duties serve as support for law enforcement officers.

In addition to the national UCR program and for Idaho law enforcement administrative purposes, a count of fulltime jail employees paid from a separate budget is provided separately in this section.



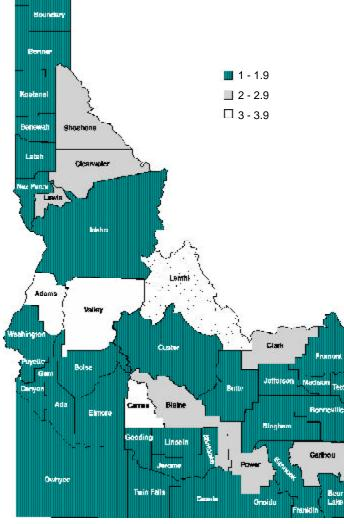
\* Population base (1,272,152) adjusted to reflect only the reporting jurisdictions.



✤ Average 2.1 sworn officers per 1,000 population in Idaho as of October 31, 2000.

➡ 46.7% of the reporting law enforcement agencies were below the Idaho statewide rate of 1.9 sworn officers per 1,000 population.

> Idaho Sworn Law Enforcement Officers for 2000 Rate Per 1,000 Population



1999 U.S. Regional Full-Time Sworn Officers Employed Rate per 1,000 Population 2.8 Midwestern 2.3 Northeastern 2.9

Western

The nation's law enforcement community employed an average of 2.5 full-time sworn officers for every 1,000 inhabitants as of October 31, 1999. Source: 1999 Crime in the United States, U.S. Department of Justice, Federal Bureau of Investigation.

1.8

Idaho Employee Information

Agency	Sw	/orn	Ci	vilian	То	otal	J	ail		Rate	per 1,000	popu	lation
								L .	Grand	_	<b>.</b>		
			<u>Male</u> 34	Female							Civilian		Total
Ada Co SO	103	9		89	137	98	113		401	1.6	1.8		5.8
Boise PD	238	13	6	44	244	57	0	-	301	1.4	0.3		1.6
Garden City PD	24	2	1	5	25	7	0	-	32	2.4	0.6		3
Meridian PD	39	2	0	6	39	8	0	0	47	1.2	0.2		1.3
Ada Co Total	404	26	41	144	445	170	113	53	781	1.4	0.6	0.6	2.6
Adams Co Total	7	5	0	0	7	5	6	2	20	3.5	0	2.3	5.8
Bannock Co SO	33	4	7	18	40	22	43	21	126	2.6	1.7	4.4	8.8
Chubbuck PD	17	1	2	7	19	8	0	0	27	1.9	0.9	0	2.8
Pocatello PD	81	3	3	27	84	30	0	0	114	1.6	0.6	0	2.2
Bannock Co Total	131	8	12	52	143	60	-	21	267	1.8	0.8	-	3.5
Beerlake Ce CO	_	0	1		~						4 7		2
Bear Lake Co SO	5	0	-	5	6	5	0	0	11	1.4	1.7	0	3
Montpelier PD	6	0	0	0	6	0	0	0	6	2.2	0	0	2.2
Bear Lake Co Total	11	0	1	5	12	5	0	0	17	1.7	0.9	0	2.7
Benewah Co SO	7	2	0	7	7	9	1	4	21	1.4	1.1	0.8	3.2
St. Maries PD	5	0	0	1	5	1	0	0	6	1.9	0.4	0	2.3
Benewah Co Total	12	2	0	8	12	10	1	4	27	1.5	0.9	0.5	2.9
Bingham Co SO	29	2	2	16	31	18	9	6	64	1.2	0.7	0.6	2.5
Aberdeen PD	5	0	1	2	6	2	0	0	8	2.7	1.6		4.3
Blackfoot PD	24	0	1	2	25	2	0	0	27	2.3	0.3		2.6
Shelley PD	7	0	0	0	23	0	0	0	7	1.8	0.3	0	1.8
Bingham Co Total	65	2	4	<b>20</b>	69	22	9	6	106	1.6	0.6	0.4	2.5
		2	7	20	03		_		100	1.0			2.5
Blaine Co SO	17	0	1	11	18	11	12	0	41	2.6	1.9	1.9	6.3
Bellevue Marshal	4	0	0	0	4	0	0	0	4	2.1	0	0	2.1
Hailey PD	10	0	2	0	12	0	0	0	12	1.6	0.3	0	1.9
Ketchum PD	11	1	2	9	13	10	0	0	23	4	3.7	0	7.7
Sun Valley PD	8	0	0	1	8	1	0	0	9	5.6	0.7	0	6.3
Blaine Co Total	50	1	5	21	55	22	12	0	89	2.7	1.4	0.6	4.7
Boise Co SO	9	2	1	5	10	7	2	1	20	1.8	1	0.5	3.2
Idaho City PD	1	0	0	0	1	0	0	0	1	2.2	0	0.5	2.2
Boise Co Total	10	2	1	5	11	7	2	1	21	1.8		0.4	3.1
Boise Co Total	10	2		5	- 11		2		21	1.0	0.9	0.4	3.1
Bonner Co SO	36	4	7	16	43	20	19	5	87	1.4	0.8	0.9	3.2
Ponderay PD	4	0	0	0	4	0	0	0	4	6.3	0	0	6.3
Priest River PD	3	2	0	1	3	3	0	0	6	2.9			3.4
Sandpoint PD	16	0	3	13	19	13			32	2.3			4.7
Bonner Co Total	59	6	10	30	69	36			129	1.8			3.5
Bonneville Co SO	45		А	24	40	24	20	10	405	4 5		1.6	2.0
	45	3 2	4	21	49	24	36		125	1.5	0.8		3.9
Idaho Falls PD	82	2	4	29	86	31	0		117	1.7	0.7		2.3
Bonneville Co Total	127	5	8	50	135	55	36	16	242	1.6	0.7	0.6	2.9
Boundary Co SO	9	0	0	8	9	8	8	0	25	1.2	1.1	1.1	3.4
Bonners Ferry PD	7	0	0	1	7	1	0	-	8	2.8	0.4		3.2
Boundary Co Total	16	0	0	9	16	9	8	0	33	1.6	0.9	0.8	3.3
Butte Co Total	4	0	1	4	5	4	0	0	9	1.4	1.7	0	3.1

Idaho Employee Information

2000 Crime In Idaho

Agency	Sw	vorn	Ci	vilian	Тс	otal	J	ail		Rate	oer 1,000	popu	lation
	Mala	Fomalo	Malo	Fomalo	Malo	Fomalo	Malo	Female	Grand Total	Sworn	Civilian	Jail	Total
Camas Co Total	3	0	0	3	3	3	0		6	3	3	0	6.1
Canyon Co SO	52	5	6	60	58	65		-	214	1.1	1.3		4.2
Caldwell PD	41	2	0	13	41	15	0	0	56	1.7	0.5	0	2.2
Nampa PD	70	4	1	26	71	30	0	0	101	1.4	0.5	0	1.9
Parma PD Wilder PD	4 4	0	0 0	0	4	0	0 0	0	4	2.3 2.7	0	0	2.3 2.7
Canyon Co Total	4 171	11	7	<b>99</b>	4 178	110	<b>68</b>	23	4 379	2.7 1.4	<b>0.8</b>	<b>0.7</b>	2.7
Carryon Co Totai	171			33	170	110	00	23	3/9	1.4	0.0	0.7	2.9
Caribou Co SO	8	0	0	6	8	6	0	0	14	2	1.5	0	3.6
Soda Springs PD	7	0	0	1	7	1	0	0	8	2.1	0.3	0	2.4
Caribou Co Total	15	0	0	7	15	7	0	0	22	2.1	1	0	3
Cassia Co Total	30	3	3	11	33	14	18	12	77	1.5	0.7	1.4	3.6
Clark Co Total	3	0	1	3	4	3	0	0	7	2.9	3.9	0	6.8
Clearwater Co SO	16	0	2	5	18	5	6	2	31	2.8	1.2	1.4	5.5
Orofino PD	5	1	2	1	5	2	0	0	7	2.0	0.3	0	2.2
Clearwater Co Total	21	1	2	6	23	7	6	2	38	2.5	0.9	0.9	4.3
Custer Co Total	6	1	0	4	6	5	0	0	11	1.6	0.9	0	2.5
Elmore Co SO	12	3	0	4	12	7	6	6	31	0.8	0.2	0.7	1.7
Mountain Home PD	21	3	9	0	30	3	0	0	33	2.2	0.8	0	3
Elmore Co Total	33	6	9	4	42	10	6	6	64	1.3	0.4	0.4	2.2
Franklin Ca SO	No D	 ) on ort											
Franklin Co SO Preston PD	<b>NO F</b> 6	Report 0	0	1	6	1	0	0	7	1.3	0.2	0	1.5
Franklin Co Total	6	0	0	1	6	1	0	0	7	1.3	0.2	0	1.5
									_			-	
Fremont Co SO	11	0	0	6	11	6	5	0	22	1.3	0.7	0.6	2.6
St. Anthony PD	7	0	0	0	7	0	0	0	7	2.1	0	0	2.1
Fremont Co Total	18	0	0	6	18	6	5	0	29	1.5	0.5	0.4	2.5
Gem Co SO	11	0	1	9	12	9	9	0	30	1.1	1	0.9	3.1
Emmett PD	12	0	0	9	12	-	9		13	2.2	0.2		2.4
Gem Co Total	23	Ő	1	10	24				43	1.5	0.7		2.8
Gooding Co SO	10	0	0	5	10	5	5	3	23	1.3	0.6	1	3
Gooding PD	5	0	0	0	5	0	0	0	5	1.5	0	0	1.5
Hagerman PD	2	0	0	0	2	0	0	0	2	3	0	0	3
Wendell PD	6	0	0	0	6	0	0	0	6	2.6	0	0	2.6
Gooding Co Total	23	0	0	5	23	5	5	3	36	1.6	0.4	0.6	2.5
Idaho Co SO	19	1	1	9	20	10	5	0	35	1.6	0.8	0.4	2.8
Grangeville PD	5	1	0	9	20 5	1	0	0	6	1.0	0.8	0.4	2.0 1.9
Idaho Co Total	24	2	1	9	25	11	5		41	1.7	0.6	-	2.6
loffereen Ca CO		4		4		0			07				4 7
Jefferson Co SO Rigby PD	13 7	4	1 0	4 0		8 0	4 0	1	27 7	1.1 2.3	0.3	0.3 0	1.7 2.3
Jefferson Co Total	20	4	1	4	21				7 34	2.3 1.3	-		2.3 <b>1.8</b>
	20	4		4	21	0	+		J4	1.3	0.5	0.5	1.0

Idaho Employee Information

2000 Crime In Idaho

Agency	Sw	/orn	Ci	vilian	Т	otal	J	ail		Rate	per 1,000	popu	lation
	Male	Female	Malo	Female	Malo	Fomalo	Malo	Fomalo	Grand Total	Sworn	Civilian	lail	Total
Jerome Co SO	12	2	0	4	12	<u>1 emale</u> 6	9	3	30	1.3	0.4	1.1	2.8
Jerome PD	14	1	1	1	15	2	0	0	17	1.9	0.4	0	
Jerome Co Total	26	3	1	5	27	8	9	3	47	1.6	0.3	0.7	
	20		•	J		Ŭ		J	1	1.0	0.0	0.7	2.0
Kootenai Co SO	67	4	6	23	73	27	47	25	172	1.4	0.6	1.4	3.4
Coeur d' Alene PD	53	5	2	11	55	16	0	0	71	1.7	0.4	0	
Post Falls PD	26	0	3	15	29	15	0	0	44	1.5	1	0	
Spirit Lake PD	4	1	0	0	4	1	0	0	5	3.6	0	0	-
Kootenai Co Total	150	10	11	49	161	59	47	25	292	1.2	0.6	0.7	
		-			-				-				
Latah Co SO	22	2	0	12	22	14	8	4	48	1.8	0.9	0.9	3.5
Moscow PD	30	2	5	6	35	8	0	0	43	1.5	0.5	0	2
Latah Co Total	52	4	5	18	57	22	8	4	91	1.6	0.7	0.3	2.6
Lemhi Co Total	No F	Report											
Lewis Co SO	6	0	0	5	6	5	5	0	16	2.3	1.9	1.9	6.2
Kamiah Marshal	4	0	0	0	4	0	0		4	2.3 3.4	0	0	
Lewis Co Total	10	0	0	5	10	5	5	0	20	2.7	1.3	1.3	
Lewis Co Total	10	0	0	5	10	5	5	U	20	2.1	1.3	1.3	5.5
Lincoln Co Total	4	1	0	1	4	2	0	0	6	1.9	0.4	0	2.3
				_									
Madison Co SO	14	1	1	5	15	6	15	3	39	1.5	0.6	1.8	
Rexburg PD	29	1 2	1 2	6 11	30	7	0 15	03	37	1.7	0.4	0	
Madison Co Total	43	2		11	45	13	15	3	76	1.6	0.5	0.7	2.8
Minidoka Co SO	14	0	0	8	14	8	0	0	22	1.2	0.7	0	1.9
Heyburn PD	7	0	0	1	7	1	0	0	8	2.4	0.3	0	-
Rupert PD	14	0	0	1	14	1	0	0	15	2.5	0.2	0	-
Minidoka Co Total	35	0 0	Ő	10	35	10	0	0	45	1.7	0.5	0	
Nez Perce Co SO	21	1	1	14	22	15	12	4	53	4.1	2.8	3	9.9
Lewiston PD	44	1	1	19	45	20	0	0	65	1.5	0.6	0	
Nez Perce Co Total	65	2	2	33	67	35	12	4	118	1.8	1	0.4	3.3
Oneida Co Total	6	1	0	5	6	6	1	0	13	1.7	1.2	0.2	3.2
Owyhee Co SO	11	0	0	8	11	8	5	1	25	1.4	1	0.7	3.1
Homedale PD	5	0	0	0	5	0	0		5	2	0	0	2
Owyhee Co Total	16	0	0	8	16	8	5	1	30	1.5	0.8	0.6	2.8
Payette Co SO	17	0	1	10	18	10	6	5	39	2	1.3	1.3	4.7
Fruitland PD	6	1	0	1	6	2	0		8	1.8			
New Plymouth PD	2	0	0	0	2	0	0		2	1.0			
Payette PD	2 11	0	1	1	12	1	0		13	1.4			
Pavette Co Total	36	1	2	12	38	13			62	1.0 1.8		<b>0.5</b>	
	30		2	12	30	13	0	5	02	1.0	0.7	0.5	3
Power Co SO	11	0	5	1	16	1	3	2	22	3.2	1.8	1.5	6.4
American Falls PD	9	0	2	0		0	0		11	2.2			
Power Co Total	20	0	7		27		3						

Idaho Employee Information

2000 Crime In Idaho

Agency	Swo	orn	Civilian		Total		J	ail	Rate per 1,000 population				
									Grand				
	Male	Female	Male	Female	Male	Female	Male	Female	Total	Sworn	Civilian	Jail	Total
Shoshone Co SO	15	0	0	9	15	9	7	2	33	2.3	1.4	1.4	5
Kellogg PD	7	0	0	1	7	1	0	0	8	2.9	0.4	0	3.3
Osburn PD	2	0	0	0	2	0	0	0	2	1.3	0	0	1.3
Pinehurst PD	3	0	0	0	3	0	0	0	3	1.8	0	0	1.8
Smelterville PD	1	0	0	0	1	0	0	0	1	1.5	0	0	1.5
Wallace PD	3	0	0	0	3	0	0	0	3	0.3	0	0	0.3
Shoshone Co Total	31	0	0	10	31	10	7	2	50	2.3	0.7	0.7	3.6
Teton Co Total	8	1	1	3	9	4	0	0	13	1.5	0.7	0	2.2
Twin Falls Co SO	41	3	5	15	46	18	21	6	91	2	0.9	1.3	4.2
Buhl PD	7	2		2	7	4	0	0	11				2.8
Filer PD	5	0		0	5	0	0	0	5				3.1
Kimberly PD	6	0	0	0	6	0	0	0	6	2.3	0	0	2.3
Twin Falls PD	54	1	2	13	56	14	0	0	70	1.6	0.4	0	2
Twin Falls Co Total	113	6	7	30	120	36	21	6	183	1.9	0.6	0.4	2.8
Valley Co SO	13	1	1	11	14	12	9	1	36	3.1	2.6	2.2	7.9
Cascade PD	4	0	0	1	4	1	0	0	5	4	1	0	5
McCall PD	9	1	0	2	9	3	0	0	12	4.8	1	0	5.8
Valley Co Total	26	2	1	14	27	16	9	1	53	3.7	2	1.3	6.9
Washington Co SO	9	0	1	7	10	7	7	1	25	1.9	1.7	1.7	5.4
Weiser PD	10	0	0	1	10	1	0	0	11	1.9	0.2	0	2.1
Washington Co Total	19	0	1	8	20	8	7	1	36	1.9	0.9	0.8	3.6
Sheriff Office Total	789	65	95	470	884	535	530	212	2,161	1.6	1	1.4	4
Police Department													
Total	1,163	53	53	273	1,216	326	0	0	1,542	1.7	0.4	0	2.1
Idaho State Police*	290	16	56	137	346	153	0	0	499	0.2	0.2	0	0.4
State Total	2,242	134	204	000	2,446	1,014	530	212	4,202	1.9	0.9	0.6	3.3

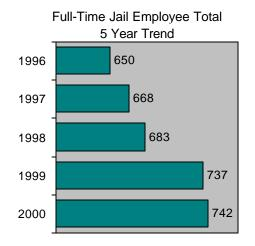
\*Effective July 1, 2000, the Idaho Legislature restructured operations of the Department of Law Enforcement, eliminating the designation and bringing the new organization under the unifying banner of Idaho State Police. It includes patrol, investigations, and support functions, as well as staffs of the Brand Board, Racing Commission, and Police Officer Standards and Training (POST) Academy.

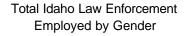
Police Department Sworn/Civilian Employed										
Year	Sworn	% of Total	Civilian	% of Total	Grand Total					
1996	1,088	79.8%	276	20.2%	1,364					
1997	1,127	79.4%	292	20.6%	1,419					
1998	1,151	79.4%	299	20.6%	1,450					
1999	1,190	78.8%	320	21.2%	1,510					
2000	1.216	78.9%	326	21.1%	1.542					

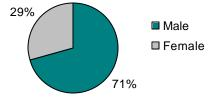
	Sheriff Office Sworn/Civilian Employed										
Year					Grand Total						
1996	805	63.5%	463	36.5%	1,268						
1997	832	62.6%	497	37.4%	1,329						
1998	836	61.2%	530	38.8%	1,366						
1999	871	62.1%	531	37.9%	1,402						
2000	854	60.2%	565	39.8%	1.419						

State Police Sworn/Civilian Employed Year % of Total Civilian % of Total Grand Total Sworn 1996 257 68.0% 121 32.0% 378 1997 303 172 36.2% 475 63.8% 36.9% 485 1998 306 63.1% 179 1999 308 37.4% 492 62.6% 184 306 2000 61.3% 193 38.7% 499 ▶ 1.6% increase of sworn/ civilian employees in Idaho compared to 1999.

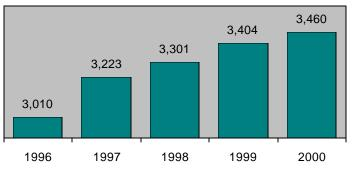
▶ 4.3% average increase of women serving in law enforcement over the past five years.







Idaho Law Enforcement Sworn/Civilian Employed 5 Year Trend



# APPENDIX

Glossary of Terms and Abbreviations

#### **GLOSSARY OF TERMS AND ABBREVIATIONS**

All terms and abbreviations in the publication are for Uniform Crime Reporting (UCR) purposes.

**Adjusted population base** - statewide population figure is adjusted to reflect only the crime reporting jurisdictions. Population base is used to calculate rates per capita.

Adult - a person 18 years of age or older.

**Agency** - an Idaho police department, sheriff's office or state police.

**Arrest** - a person physically apprehended, cited or served with a summons related to a reportable offense.

**Arrest Rate** - the number of arrests reported for each unit of population.

**B & E** - breaking and entering into a structure.

**Cleared** - a reported offense which was solved as a result of an arrest or by exceptional means.

**Clearance Rate** - the percentage of reported offenses cleared.

**Cleared by Arrest** - an offense is considered cleared (solved) by arrest when at least one person involved in the commission of the offense is arrested.

**Cleared by Exceptional Means** - an offense is considered cleared (solved) in those instances in which law enforcement has: 1) definitely established the identity of the offender, 2) enough information to support an arrest, 3) in their knowledge, the exact location of the offender so the subject could be taken into custody, and yet 4) reasons outside of their control precludes an arrest. Those reasons are limited to: 1) death of the offender, 2) prosecution declined, 3) extradition denied, 4) victim refused to cooperate, and 5) juvenile/no custody.

Co SO - county sheriff's office

**County Total** - represents all the reporting agencies within a designed geographic area.

**Crime Rate** - the number of offenses reported for each unit of population.

**Crimes Against Persons/Property/Society** -NIBRS offenses are divided into specific categories. Crimes Against Persons is based on those crimes whose victims are always "individual". Crimes Against Property is based on the main criminal objective to obtain money, property, or some other benefit. Crimes Against Society represents certain types of criminal activity prohibited by our society.

**Distribution** - percentage of variables related to each other within a specific grouping.

**DPS** - department of public safety.

**Ethnicity** - indicates ethnic origin, regardless of race, as either Hispanic (a person of Mexican, Puerto Rican, Cuban, Central or South American, or other Spanish culture or origin) or not Hispanic. Categories adopted from the Statistical Policy Handbook published by the Office of Federal Statistical Policy and Standards, U.S. Department of Commerce.

**Family Relationship** - a category to reflect the relationship of the victim to the offender in which members are related by blood or marriage. This category includes: spouse, child, parent, sibling, stepchild, stepparent, stepsibling, grandparent, grandchild, in-law, and other family.

**Group "A" Offenses** - 30 crime categories selected under the UCR NIBRS reporting method for which offense and arrest data is collected from participating law enforcement agencies.

**Group "A" Crime Rate** - the total Group "A" crime offenses reported divided by statewide adjusted population base multiplied by 100,000 inhabitants.

**Group "B" Offenses** - 11 additional categories selected under the UCR NIBRS reporting method for which only arrestee data is collected from participating law enforcement agencies.

**Incident** - one or more offenses committed by the same offender, or group of offenders acting in concert, at the same time and place. Acting in concert requires all offenders to be aware of and

consent to, or if nonconsenting, their actions assist in the commission of the crime.

**Intimate Relationship** - a category to reflect the relationship of the victim to the offender in which two individuals have or have had an intimate relationship with one another. This category includes: spouse, commonlaw spouse, ex-spouse, boy/girlfiend, and homosexual relationship.

**Jurisdiction** - geographical area designated to a specific law enforcement agency.

Juvenile - a person under 18 years of age.

**NIBRS** - National Incident Based Reporting System, which is a method of collecting UCR data based on Group A and Group B offenses.

**No Report** - refers to an agency that is not participating in the UCR program.

**Offender** - person who is suspected of committing a criminal offense.

**Offense** - type of crime committed during a reportable incident.

**Offense definitions** - based on the common-law definitions found in the Black's Law Dictionary, as well as those used in the UCR Handbook.

**Offense Total** - total number of reported Group A crimes.

**PD** - police department.

**Population** - number of persons living within a geographical area. Based on the April 2000 census, released by the Bureau of the Census, March 2001.

**Relationship of victim to offender(s)** - this reflects the number of relationships that are reported between a victim and offender(s) within the same incident. Up to ten relationships per victim can be reported.

**Summary-based** - represents eight crime classifications (murder, forcible rape, robbery, aggravated assault, burglary, larceny, motor vehicle theft, arson), which is recognized on the national level as "index crimes". The index crimes are

currently used to measure fluctuations and distribution of crime between reporting states.

**Summary Crime Rate** - represents the number of "summary-based" offenses per 100,000 inhabitants.

**UCR** - Uniform Crime Reporting, which is a national program designed to collect crime data from law enforcement agencies.

**Unfounded Offense** - a record of complaint which is found to be false or baseless after police investigation. The number of these complaints are not included in the actual number of offenses reported used in the tabulation of crime reporting.

Unk - Unknown

**Violent Crime** - refers to the grouping of the following offenses: 1) murder, 2) forcible rape, 3) robbery, and 4) aggravated assault.

**Special Supplement** 

# Idaho's Methamphetamine Initiative

#### IDAHO'S METHAMPHETAMINE INITIATIVE

The Arrestee Drug Abuse Monitoring (ADAM) program, funded by the National Institute of Justice, provides criminal justice system practitioners with a unique ability to examine voluminous drug use data collected at a variety of sites throughout our country. The broad range of specific user cohorts examined in this long-term study have enabled research analysts and policy makers to accurately assess current drug usage, as well as to gain an increased understanding of future trends. The 1999 ADAM Report made the following observation regarding methamphetamine use:

> "Methamphetamine use among ADAM arrestees is a phenomenon that appears to be concentrated mainly in the Western United States. Adult female methamphetamine rates ranged from zero in nine sites to 36% in San Diego; adult male methamphetamine use ranged from zero in five sites to 28% in Sacramento... The large number of sites that had virtually no presence of methamphetamine should not obscure the small but substantial number of sites that showed a high proportion of methamphetamine use."

National Institute of Justice, (2000) "1999 Annual Report on Drug Use Among Adult and Juvenile Arrestees" Washington, D.C.: National Institute of Justice

During the 1999 session of the Idaho Legislature, Governor Dirk Kempthorne recommended that significant additional funding be provided to the Idaho Department of Law Enforcement to dramatically increase its statewide efforts to fight the production and distribution of methamphetamine in our state. Concurrent with legislative approval of requested funding, key staff of the Idaho Department of Law Enforcement (which became the Idaho State Police on July 1, 1999) accelerated their efforts to develop a comprehensive strategy that would enlist criminal justice system agencies in creating and maintaining partnerships to attack this dangerous drug on all fronts. Utilizing successful models developed by other states as its springboard, Idaho developed additional partnerships with communities, business leaders, and citizen groups. The resulting Combined Agency Methamphetamine Partnership (CAMP) initiative was launched in October of 1999 with regional meetings that encouraged potential partner agencies to provide recommendations to be incorporated into the comprehensive plan of action. During its first full year of operation in calendar year 2000, the statewide methamphetamine initiative has enjoyed significant success on several fronts. Two key performance indicators for the Idaho State Police relate to identification/dismantling of clandestine methamphetamine laboratories in Idaho and methamphetamine cases currently under investigation. In regard to the former, the Idaho State Police participated in seizing 186 laboratories during 2000, an increase of approximately 9% over 1999's total of 171. Although this increase is modest in comparison to the five-year seizure trend, we believe our targeted efforts directly contributed to slowing the apparent rate of growth in 2000.

It is important to note that the 800% increase in seizures between 1995 and 2000 is not felt to represent an exponential increase in production activity; rather, the Idaho State Police believe that its combined enforcement, education, and community partnership campaign has successfully engaged all strata of citizens in Idaho in battling methamphetamine. The latter indicator, the number of methamphetamine cases actively under investigation, rose from 91 in calendar year 1999 to 141 in calendar year 2000. Although this dramatic increase in caseload strains available investigative resources, it is the inevitable result of effective enforcement program design.

A valuable collateral performance indicator was the relatively low street price of methamphetamine in Idaho at the end of calendar year 2000. The per-ounce price of this drug was \$1,000 to \$1,200 several years ago, and fell to approximately \$450-\$500 by the end of 2000. It is our belief that this cost differential represents a significant market glut of methamphetamine, and may be directly attributed to an increased supply of the drug from out of state sources. As intrastate production has been curtailed to a significant degree, the Idaho State Police has been able to redirect investigative resources toward targeting large-scale interstate traffickers and distribution networks. It is our anticipation that the effectiveness of these efforts may be measured by the cost per ounce of methamphetamine indicator described above. If our efforts in interrupting external lines of supply are effective, we would expect to see a concomitant rise in the street cost of methamphetamine during calendar year 2001.

A third key performance indicator used by the Idaho State Police relates to another of the several activities described in our statewide initiative. The Idaho Criminal Enforcement Team (ICE-T), which operates from Region 3 in Southwestern Idaho, has enjoyed significant success in serving drug warrants and interdicting drug traffickers since its inception. Although data from a single team's operations in a specific geographic area are statistically difficult to extrapolate into a statewide model, the Idaho State Police believe that careful expansion of this joint investiga tions-patrol concept into other regions of the state will yield similarly positive results.

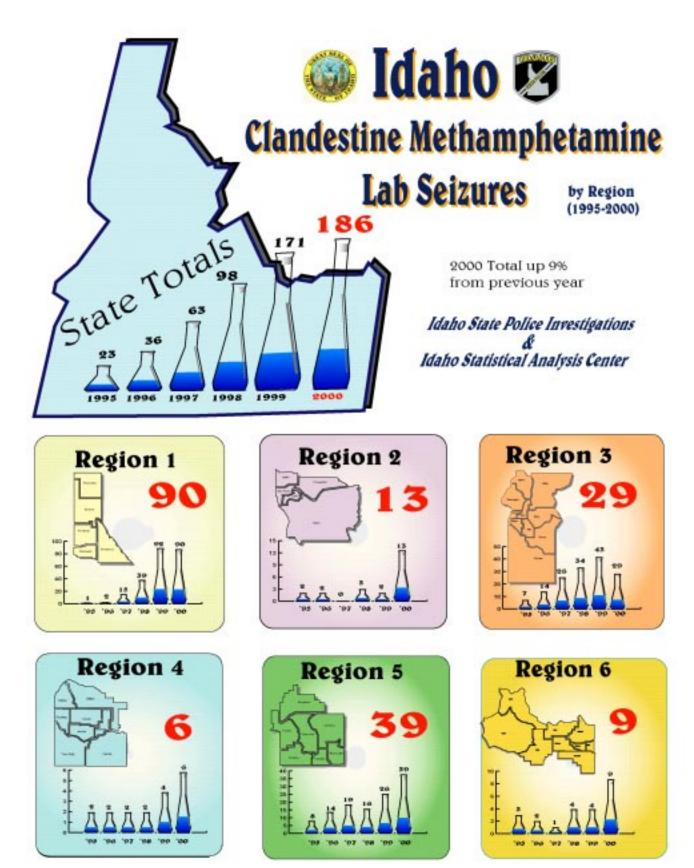
The education component of the statewide methamphetamine initiative has been a departure from our traditional focus on enforcement objectives, but has been quite successful during its first year. During calendar year 2000 Idaho State Police staff made 331 methamphetamine initiative presentations throughout the state of Idaho, providing well over 7,500 individuals with detailed information on the threat this drug represents to our citizens. An additional 18 presentations were made to staff of Idaho's health districts, the Division of Environmental Quality (DEQ), and Health and Welfare during this same period. As we move into 2001, the Idaho State Police will begin its efforts to place informational posters in employee break rooms at businesses, and neighborhood methamphetamine watch pamphlets in easily accessible locations.

Among the most critically needed of the statewide initiative's activities relates to the development of working partnerships throughout the State of Idaho. In addition to its many presentations to local law enforcement agencies during 2000, the Idaho State Police initiated dialogs with staff of other state agencies to discuss the environmental hazards associated with clandestine methamphetamine laboratory. This working group is currently developing a legislative package that would not only secure funding for the ongoing needs of law enforcement, but which would adequately address public safety issues surrounding the dismantling of laboratories and return of these properties to a habitable condition. During its first year of operation, the methamphetamine initiative successfully engaged concerned community members and retailers in development of strategies to address the sale of equipment used in the manufacture of methamphetamine, as well as sales of pseudoephedrine and other precursor ingredients.

As Idaho's statewide methamphetamine initiative enters its second year, the Idaho State Police will continue and expand its efforts to fundamentally involve the criminal justice system and our many private and public partners in becoming advocates for the elimination of methamphetamine production and use in our state. As we continue to focus on the essential tasks at hand, it is our hope that the active involvement of more Idaho communities and their citizens will further increase the momentum of this vital project. For, as Sir Robert Peel stated in the early years of the 19<sup>th</sup> century:

"The police are the public; the public are the police. The police are the only members of the public who are paid to give full-time attention to duties that are incumbent on every citizen in the interest of community welfare and existence."

#### Idaho's Methamphetamine Initiative



The methamphetamine lab seizures above are those in which the Idaho State Police have participated.