Montpelier Police Department

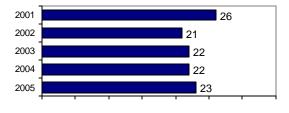
Population: 2,667 County: Bear Lake

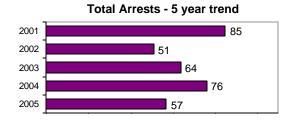
Arrests

Offenses

		Group "A" Offenses	# Reported	# Cleared	Adult	Juvenile
		Murder	0	0	0	0
Offense Overview		Negligent Manslaughter	0	0	0	0
 Offense total 	23	Forcible Rape	0	0	0	0
% change from 2004	4.5	Robbery	0	0	0	0
 # of cleared offenses 	15	Aggravated Assault	0	0	0	0
Percent cleared	65.2	Burglary	18	10	10	18
		Larceny	2	2	2	0
 Group "A" Crime Rate 		Motor Vehicle Theft	0	0	0	0
per 100,000 population	862.4	Arson	0	0	0	0
		Simple Assault	0	0	0	0
 Summary based reporting 		Intimidation	0	0	0	0
crime rate per 100,000		Bribery	0	0	0	0
population is calculated		Counterfeiting/Forgery	0	0	0	0
for other state crime		Vandalism	0	0	0	0
comparisons only.	749.9	Drug/Narcotics	2	2	2	0
		Drug Equipment	1	1	1	0
		Embezzlement	0	0	0	0
		Extortion/Blackmail	0	0	0	0
Arrest Overview		Fraud	0	0	0	0
 Arrest total 	57	Gambling	0	0	0	0
% change from 2004	-25.0	Kidnaping	0	0	0	0
 Adult arrest total 	36	Pornography	0	0	0	0
 Juvenile arrest total 	21	Prostitution	0	0	0	0
		Forcible Sodomy	0	0	0	0
 Arrest Rate per 		Sexual Assault w/Object	0	0	0	0
100,000 population	2137.2	Forcible Fondling	0	0	0	0
		Incest	0	0	0	0
		Statutory Rape	0	0	0	0
		Stolen Property	0	0	0	0
		Weapon Law Violation	0	0	0	0
		Total Group "A"	23	15	15	18

Total Offenses - 5 year trend





	Arrests		
Group "B" Arrests	Adult	Juvenile	
Bad Checks	0	0	
Curfew/Vagrancy	0	0	
Disorderly Conduct	0	0	
DUI	9	1	
Drunkenness	0	0	
Family Offense-nonviolent	5	0	
Liquor Law Violation	1	2	
Peeping Tom	0	0	
Runaways	0	0	
Trespass	0	0	
All Other Offenses	6	0	
Total Group "B"	21	3	

Bear Lake County Sheriff

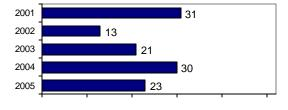
Population: 3,819 County: Bear Lake

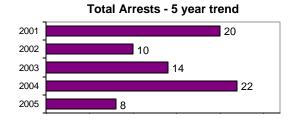
Arrests

Offenses

		Group "A" Offenses	# Reported	# Cleared	Adult	Juvenile
		Murder	0	0	0	0
Offense Overview		Negligent Manslaughter	0	0	0	0
 Offense total 	23	Forcible Rape	0	0	0	0
% change from 2004	-23.3	Robbery	0	0	0	0
 # of cleared offenses 	6	Aggravated Assault	0	0	0	0
Percent cleared	26.1	Burglary	2	0	0	0
		Larceny	3	0	0	0
 Group "A" Crime Rate 		Motor Vehicle Theft	1	0	0	0
per 100,000 population	602.3	Arson	0	0	0	0
		Simple Assault	2	2	2	0
 Summary based reporting 		Intimidation	0	0	0	0
crime rate per 100,000		Bribery	0	0	0	0
population is calculated		Counterfeiting/Forgery	0	0	0	0
for other state crime		Vandalism	7	1	2	0
comparisons only.	157.1	Drug/Narcotics	2	1	3	0
		Drug Equipment	1	1	0	0
		Embezzlement	0	0	0	0
		Extortion/Blackmail	0	0	0	0
Arrest Overview		Fraud	3	1	1	0
 Arrest total 	8	Gambling	0	0	0	0
 % change from 2004 	-63.6	Kidnaping	0	0	0	0
 Adult arrest total 	8	Pornography	0	0	0	0
 Juvenile arrest total 	0	Prostitution	0	0	0	0
		Forcible Sodomy	0	0	0	0
 Arrest Rate per 		Sexual Assault w/Object	2	0	0	0
100,000 population	209.5	Forcible Fondling	0	0	0	0
		Incest	0	0	0	0
		Statutory Rape	0	0	0	0
		Stolen Property	0	0	0	0
		Weapon Law Violation	0	0	0	0
		Total Group "A"	23	6	8	0

Total Offenses - 5 year trend





	Arrests		
Group "B" Arrests	Adult	Juvenile	
Bad Checks	0	0	
Curfew/Vagrancy	0	0	
Disorderly Conduct	0	0	
DUI	0	0	
Drunkenness	0	0	
Family Offense-nonviolent	0	0	
Liquor Law Violation	0	0	
Peeping Tom	0	0	
Runaways	0	0	
Trespass	0	0	
All Other Offenses	0	0	
Total Group "B"	0	0	

Bear Lake County Total

Population: 6.486 County: Bear Lake

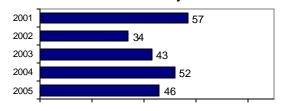
Arrests

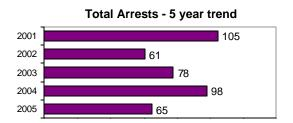
Offenses

			Offenses		Arrests	
		Group "A" Offenses	# Reported	# Cleared	Adult	Juvenile
		Murder	0	0	0	0
Offense Overview		Negligent Manslaughter	0	0	0	0
 Offense total 	46	Forcible Rape	0	0	0	0
% change from 2004	-11.5	Robbery	0	0	0	0
# of cleared offenses	21	Aggravated Assault	0	0	0	0
 Percent cleared 	45.7	Burglary	20	10	10	18
		Larceny	5	2	2	0
 Group "A" Crime Rate 		Motor Vehicle Theft	1	0	0	0
per 100,000 population	709.2	Arson	0	0	0	0
		Simple Assault	2	2	2	0
 Summary based reporting 		Intimidation	0	0	0	0
crime rate per 100,000		Bribery	0	0	0	0
population is calculated		Counterfeiting/Forgery	0	0	0	0
for other state crime		Vandalism	7	1	2	0
comparisons only.	400.9	Drug/Narcotics	4	3	5	0
		Drug Equipment	2	2	1	0
		Embezzlement	0	0	0	0
		Extortion/Blackmail	0	0	0	0
Arrest Overview		Fraud	3	1	1	0
 Arrest total 	65	Gambling	0	0	0	0
 % change from 2004 	-33.7	Kidnaping	0	0	0	0
 Adult arrest total 	44	Pornography	0	0	0	0
 Juvenile arrest total 	21	Prostitution	0	0	0	0
		Forcible Sodomy	0	0	0	0
 Arrest Rate per 		Sexual Assault w/Object	2	0	0	0
100,000 population	1002.2	Forcible Fondling	0	0	0	0
		Incest	0	0	0	0
		Statutory Rape	0	0	0	0
		Stolen Property	0	0	0	0
		Weapon Law Violation	0	0	0	0
		T-4-1 O !! A !!	40	04	00	40

Total Group "A"

Total Offenses - 5 year trend





	Arrests		
Group "B" Arrests	Adult	Juvenile	
Bad Checks	0	0	
Curfew/Vagrancy	0	0	
Disorderly Conduct	0	0	
DUI	9	1	
Drunkenness	0	0	
Family Offense-nonviolent	5	0	
Liquor Law Violation	1	2	
Peeping Tom	0	0	
Runaways	0	0	
Trespass	0	0	
All Other Offenses	6	0	
Total Group "B"	21	3	