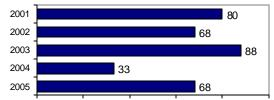
## **Aberdeen Police Department**

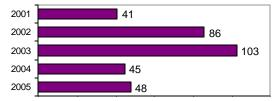
Population: 1,874 County: Bingham

		-	0#	enses	۸rr	ests
		Group "A" Offenses	# Reported	# Cleared	Adult	Juvenile
		Murder	# Reported			Juvernie
Offense Overview			0	0	0	0
		Negligent Manslaughter	0	0	0	0
Offense total	68	Forcible Rape	0	0	0	0
• % change from 2004	106.1	Robbery	0	0	0	0
• # of cleared offenses	14	Aggravated Assault	1	1	1	0
Percent cleared	20.6	Burglary	3	0	0	0
		Larceny	21	1	1	0
<ul> <li>Group "A" Crime Rate</li> </ul>		Motor Vehicle Theft	2	1	1	0
per 100,000 population	3628.6	Arson	0	0	0	0
		Simple Assault	15	2	2	0
<ul> <li>Summary based reporting</li> </ul>		Intimidation	0	0	0	0
crime rate per 100,000		Bribery	0	0	0	0
population is calculated		Counterfeiting/Forgery	2	0	0	0
for other state crime		Vandalism	14	0	0	0
comparisons only.	1440.8	Drug/Narcotics	3	3	2	0
		Drug Equipment	4	4	3	0
		Embezzlement	0	0	0	0
		Extortion/Blackmail	0	0	0	0
Arrest Overview		Fraud	2	2	2	0
<ul> <li>Arrest total</li> </ul>	48	Gambling	0	0	0	0
<ul> <li>% change from 2004</li> </ul>	6.7	Kidnaping	0	0	0	0
<ul> <li>Adult arrest total</li> </ul>	41	Pornography	0	0	0	0
<ul> <li>Juvenile arrest total</li> </ul>	7	Prostitution	0	0	0	0
		Forcible Sodomy	0	0	0	0
<ul> <li>Arrest Rate per</li> </ul>		Sexual Assault w/Object	0	0	0	0
100,000 population	2561.4	Forcible Fondling	1	0	0	0
<i>,</i>		Incest	0	0	0	0
		Statutory Rape	0	0	0	0
		Stolen Property	0	0	0	0
		Weapon Law Violation	0	0	0	0
		Total Group "A"	68	14	12	0

#### Total Offenses - 5 year trend



### Total Arrests - 5 year trend

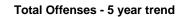


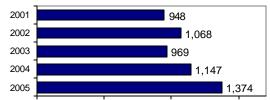
	Arrests		
Group "B" Arrests	Adult	Juvenile	
Bad Checks	0	0	
Curfew/Vagrancy	0	0	
Disorderly Conduct	6	0	
DUI	18	0	
Drunkenness	0	0	
Family Offense-nonviolent	0	0	
Liquor Law Violation	4	7	
Peeping Tom	0	0	
Runaways	0	0	
Trespass	1	0	
All Other Offenses	0	0	
Total Group "B"	29	7	

## **Blackfoot Police Department**

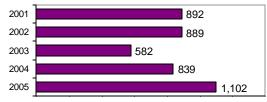
Population: County: 10,982 Bingham

			Offenses		Arrests	
		Group "A" Offenses	# Reported	# Cleared	Adult	Juvenile
		Murder	1	1	1	0
Offense Overview		Negligent Manslaughter	0	0	0	0
<ul> <li>Offense total</li> </ul>	1,374	Forcible Rape	7	3	1	0
<ul> <li>% change from 2004</li> </ul>	19.8	Robbery	5	2	1	2
<ul> <li># of cleared offenses</li> </ul>	489	Aggravated Assault	36	16	10	8
<ul> <li>Percent cleared</li> </ul>	35.6	Burglary	83	15	8	5
		Larceny	387	112	58	70
<ul> <li>Group "A" Crime Rate</li> </ul>		Motor Vehicle Theft	24	8	5	1
per 100,000 population	12511.4	Arson	1	1	0	1
		Simple Assault	283	135	79	53
<ul> <li>Summary based reporting</li> </ul>		Intimidation	17	5	2	2
crime rate per 100,000		Bribery	0	0	0	0
population is calculated		Counterfeiting/Forgery	27	4	4	0
for other state crime		Vandalism	216	33	11	30
comparisons only.	4953.6	Drug/Narcotics	93	67	66	17
		Drug Equipment	76	54	20	6
		Embezzlement	6	2	1	0
		Extortion/Blackmail	0	0	0	0
Arrest Overview		Fraud	49	6	5	1
<ul> <li>Arrest total</li> </ul>	1,102	Gambling	0	0	0	0
<ul> <li>% change from 2004</li> </ul>	31.3	Kidnaping	2	0	0	0
<ul> <li>Adult arrest total</li> </ul>	709	Pornography	0	0	0	0
<ul> <li>Juvenile arrest total</li> </ul>	393	Prostitution	0	0	0	0
		Forcible Sodomy	0	0	0	0
<ul> <li>Arrest Rate per</li> </ul>		Sexual Assault w/Object	0	0	0	0
100,000 population	10034.6	Forcible Fondling	28	7	1	3
		Incest	0	0	0	0
		Statutory Rape	8	3	6	0
		Stolen Property	6	5	1	2
		Weapon Law Violation	19	10	5	3
		Total Group "A"	1,374	489	285	204





Total Arrests - 5 year trend



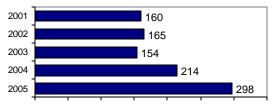
	Arrests		
Group "B" Arrests	Adult	Juvenile	
Bad Checks	20	2	
Curfew/Vagrancy	0	6	
Disorderly Conduct	41	36	
DUI	138	2	
Drunkenness	6	1	
Family Offense-nonviolent	1	0	
Liquor Law Violation	56	47	
Peeping Tom	0	0	
Runaways	0	11	
Trespass	15	12	
All Other Offenses	147	72	
Total Group "B"	424	189	

# **Shelley Police Department**

Population: 4,058 County: Bingham

			Offenses		Arr	ests
		Group "A" Offenses	# Reported	# Cleared	Adult	Juvenile
		Murder	0	0	0	0
Offense Overview		Negligent Manslaughter	0	0	0	0
<ul> <li>Offense total</li> </ul>	298	Forcible Rape	3	1	1	0
<ul> <li>% change from 2004</li> </ul>	39.3	Robbery	0	0	0	0
<ul> <li># of cleared offenses</li> </ul>	99	Aggravated Assault	1	0	0	0
Percent cleared	33.2	Burglary	22	2	3	0
		Larceny	78	18	5	18
<ul> <li>Group "A" Crime Rate</li> </ul>		Motor Vehicle Theft	8	2	1	0
per 100,000 population	7343.5	Arson	1	1	0	1
		Simple Assault	54	23	20	5
<ul> <li>Summary based reporting</li> </ul>		Intimidation	5	2	2	0
crime rate per 100,000		Bribery	0	0	0	0
population is calculated		Counterfeiting/Forgery	3	0	1	0
for other state crime		Vandalism	43	2	1	1
comparisons only.	2784.6	Drug/Narcotics	29	17	12	1
		Drug Equipment	33	21	12	2
		Embezzlement	0	0	0	0
		Extortion/Blackmail	0	0	0	0
Arrest Overview		Fraud	3	0	0	0
<ul> <li>Arrest total</li> </ul>	280	Gambling	0	0	0	0
<ul> <li>% change from 2004</li> </ul>	31.5	Kidnaping	0	0	0	0
<ul> <li>Adult arrest total</li> </ul>	199	Pornography	0	0	0	0
<ul> <li>Juvenile arrest total</li> </ul>	81	Prostitution	0	0	0	0
		Forcible Sodomy	0	0	0	0
<ul> <li>Arrest Rate per</li> </ul>		Sexual Assault w/Object	0	0	0	0
100,000 population	6900.0	Forcible Fondling	0	0	0	0
		Incest	0	0	0	0
		Statutory Rape	0	0	0	0
		Stolen Property	2	2	3	0
		Weapon Law Violation	13	8	1	1
		Total Group "A"	298	99	62	29

#### Total Offenses - 5 year trend



Total Arrests - 5 year trend

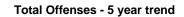


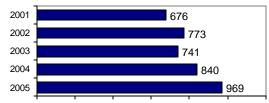
	Arrests		
Group "B" Arrests	Adult	Juvenile	
Bad Checks	25	1	
Curfew/Vagrancy	0	0	
Disorderly Conduct	8	16	
DUI	44	3	
Drunkenness	0	0	
Family Offense-nonviolent	5	0	
Liquor Law Violation	34	17	
Peeping Tom	0	0	
Runaways	0	3	
Trespass	0	1	
All Other Offenses	21	11	
Total Group "B"	137	52	

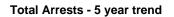
## **Bingham County Sheriff**

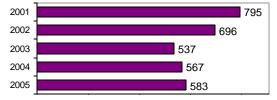
Population: County: 27,402 Bingham

			Offenses		Arre	ests
		Group "A" Offenses	# Reported	# Cleared	Adult	Juvenile
		Murder	3	1	0	0
Offense Overview		Negligent Manslaughter	0	0	0	0
<ul> <li>Offense total</li> </ul>	969	Forcible Rape	6	2	0	0
<ul> <li>% change from 2004</li> </ul>	15.4	Robbery	0	0	0	0
<ul> <li># of cleared offenses</li> </ul>	240	Aggravated Assault	23	7	4	2
<ul> <li>Percent cleared</li> </ul>	24.8	Burglary	89	8	7	0
		Larceny	235	34	14	21
<ul> <li>Group "A" Crime Rate</li> </ul>		Motor Vehicle Theft	40	8	2	6
per 100,000 population	3536.2	Arson	4	2	1	1
		Simple Assault	220	88	71	7
<ul> <li>Summary based reporting</li> </ul>		Intimidation	11	2	0	0
crime rate per 100,000		Bribery	0	0	0	0
population is calculated		Counterfeiting/Forgery	11	4	2	0
for other state crime		Vandalism	159	15	8	6
comparisons only.	1459.7	Drug/Narcotics	35	25		2
		Drug Equipment	35	24	16	3
		Embezzlement	0	0	0	0
		Extortion/Blackmail	0	0	0	0
Arrest Overview		Fraud	31	4	2	0
<ul> <li>Arrest total</li> </ul>	583	Gambling	0	0	0	0
<ul> <li>% change from 2004</li> </ul>	2.8	Kidnaping	3	1	2	0
<ul> <li>Adult arrest total</li> </ul>	433	Pornography	1	1	2	0
<ul> <li>Juvenile arrest total</li> </ul>	150	Prostitution	0	0	0	0
		Forcible Sodomy	0	0	0	0
Arrest Rate per		Sexual Assault w/Object	0	0	0	0
100,000 population	2127.6	Forcible Fondling	35	7	3	4
		Incest	0	0	0	0
		Statutory Rape	1	0	0	0
		Stolen Property	5	2	1	0
		Weapon Law Violation	22	5	1	0
		Total Group "A"	969	240	160	52









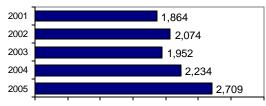
	Arrests		
Group "B" Arrests	Adult	Juvenile	
Bad Checks	1	0	
Curfew/Vagrancy	0	0	
Disorderly Conduct	21	5	
DUI	106	6	
Drunkenness	2	1	
Family Offense-nonviolent	1	0	
Liquor Law Violation	65	30	
Peeping Tom	0	0	
Runaways	0	9	
Trespass	17	8	
All Other Offenses	60	39	
Total Group "B"	273	98	

### **Bingham County Total**

Population: 44,316 County: Bingham

-	-		Offenses		Arr	ests
		Group "A" Offenses	# Reported	# Cleared	Adult	Juvenile
		Murder	4	2	1	0
Offense Overview		Negligent Manslaughter	0	0	0	0
<ul> <li>Offense total</li> </ul>	2,709	Forcible Rape	16	6	2	0
<ul> <li>% change from 2004</li> </ul>	21.3	Robbery	5	2	1	2
<ul> <li># of cleared offenses</li> </ul>	842	Aggravated Assault	61	24	15	10
Percent cleared	31.1	Burglary	197	25	18	5
		Larceny	721	165	78	109
<ul> <li>Group "A" Crime Rate</li> </ul>		Motor Vehicle Theft	74	19	9	7
per 100,000 population	6112.9	Arson	6	4	1	3
		Simple Assault	572	248	172	65
<ul> <li>Summary based reporting</li> </ul>		Intimidation	33	9	4	2
crime rate per 100,000		Bribery	0	0	0	0
population is calculated		Counterfeiting/Forgery	43	8	7	0
for other state crime		Vandalism	432	50	20	37
comparisons only.	2446.1	Drug/Narcotics	160			20
		Drug Equipment	148	103	51	11
		Embezzlement	6	2	1	0
		Extortion/Blackmail	0	0	0	0
Arrest Overview		Fraud	85	12	9	1
<ul> <li>Arrest total</li> </ul>	2,013	Gambling	0	0	0	0
<ul> <li>% change from 2004</li> </ul>	21.0	Kidnaping	5	1	2	0
Adult arrest total	1,382	Pornography	1	1	2	0
<ul> <li>Juvenile arrest total</li> </ul>	631	Prostitution	0	0	0	0
		Forcible Sodomy	0	0	0	0
Arrest Rate per	1510.4	Sexual Assault w/Object	0	0	0	0
100,000 population	4542.4	Forcible Fondling	64	14	4	/
		Incest	0	0	0	0
		Statutory Rape	9	3 9	6	0
		Stolen Property	13		5	2
		Weapon Law Violation	54	23	7	4
		Total Group "A"	2,709	842	519	285

#### Total Offenses - 5 year trend



#### Total Arrests - 5 year trend



	Arrests		
Group "B" Arrests	Adult	Juvenile	
Bad Checks	46	3	
Curfew/Vagrancy	0	6	
Disorderly Conduct	76	57	
DUI	306	11	
Drunkenness	8	2	
Family Offense-nonviolent	7	0	
Liquor Law Violation	159	101	
Peeping Tom	0	0	
Runaways	0	23	
Trespass	33	21	
All Other Offenses	228	122	
Total Group "B"	863	346	