Idaho City Police Department

N/A

N/A

Population: 500 County: Boise

Offense Overview

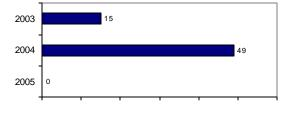
- Offense total
- % change from 2004
- # of cleared offenses
- Percent cleared
- Group "A" Crime Rate per 100,000 population
- Summary based reporting crime rate per 100,000 population is calculated for other state crime comparisons only.

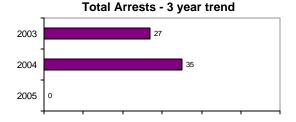
Arrest Overview

- Arrest total
- % change from 2004
- Adult arrest total
- · Juvenile arrest total
- Arrest Rate per 100,000 population

	Offenses		Arrests	
Group "A" Offenses	# Reported	# Cleared	Adult	Juvenile
Murder				
Negligent Manslaughter				
Forcible Rape				
Robbery				
Aggravated Assault				
Burglary				
Larceny				
Motor Vehicle Theft				
Arson				
Simple Assault				
Intimidation				
Bribery				
Counterfeiting/Forgery				
Vandalism				
Drug/Narcotics				
Drug Equipment				
Embezzlement				
Extortion/Blackmail				
Fraud				
Gambling				
Kidnaping				
Pornography				
Prostitution				
Forcible Sodomy				
Sexual Assault w/Object				
Forcible Fondling				
Incest				
Statutory Rape				
Stolen Property				_
Weapon Law Violation				0
Total Group "A"	0	0	0	0

Total Offenses - 3 year trend





Arrests		
Adult	Juvenile	
0	0	

Boise County Sheriff

Population: 7,051 County: Boise

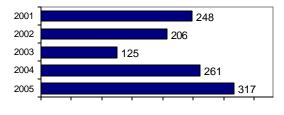
Arrests

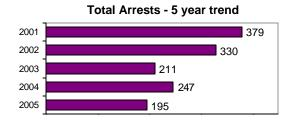
Offenses

					,	
		Group "A" Offenses	# Reported	# Cleared	Adult	Juvenile
		Murder	0	0	0	0
Offense Overview		Negligent Manslaughter	0	0	0	0
 Offense total 	317	Forcible Rape	2	0	0	0
% change from 2004	21.5	Robbery	1	0	0	0
# of cleared offenses	51	Aggravated Assault	16	6	5	0
 Percent cleared 	16.1	Burglary	48	2	1	0
		Larceny	81	3	2	0
 Group "A" Crime Rate 		Motor Vehicle Theft	7	0	0	0
per 100,000 population	4495.8	Arson	0	0	0	0
		Simple Assault	60	11	10	1
 Summary based reporting 		Intimidation	1	0	0	0
crime rate per 100,000		Bribery	0	0	0	0
population is calculated		Counterfeiting/Forgery	0	0	0	0
for other state crime		Vandalism	54	3	2	0
comparisons only.	2198.3	Drug/Narcotics	16	11	7	6
		Drug Equipment	16	14	6	1
		Embezzlement	1	0	0	0
		Extortion/Blackmail	0	0	0	0
Arrest Overview		Fraud	8	0	0	0
 Arrest total 	195	Gambling	0	0	0	0
 % change from 2004 	-21.1	Kidnaping	0	0	0	0
 Adult arrest total 	161	Pornography	0	0	0	0
 Juvenile arrest total 	34	Prostitution	0	0	0	0
		Forcible Sodomy	1	0	0	0
 Arrest Rate per 		Sexual Assault w/Object	0	0	0	0
100,000 population	2765.6	Forcible Fondling	3	1	1	0
		Incest	0	0	0	0
		Statutory Rape	0	o	0	0
		Stolen Property	1	0	0	0
		Weapon Law Violation	1	0	0	0

Total Group "A"

Total Offenses - 5 year trend





	Arrests		
Group "B" Arrests	Adult	Juvenile	
Bad Checks	0	0	
Curfew/Vagrancy	0	0	
Disorderly Conduct	0	0	
DUI	31	0	
Drunkenness	0	0	
Family Offense-nonviolent	0	0	
Liquor Law Violation	37	14	
Peeping Tom	0	0	
Runaways	0	0	
Trespass	2	0	
All Other Offenses	57	12	
Total Group "B"	127	26	

Boise County Total

Population: 7051 County: Boise

Arrests

0

0

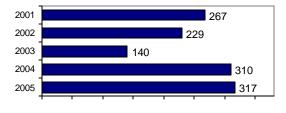
Offenses

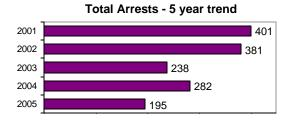
		Group "A" Offenses	# Reported	# Cleared	Adult	Juvenile
		Murder	0	0	0	0
Offense Overview		Negligent Manslaughter	0	0	0	0
 Offense total 	317	Forcible Rape	2	0	0	0
% change from 2004	2.3	Robbery	1	0	0	0
 # of cleared offenses 	51	Aggravated Assault	16	6	5	0
 Percent cleared 	16.1	Burglary	48	2	1	0
		Larceny	81	3	2	0
 Group "A" Crime Rate 		Motor Vehicle Theft	7	0	0	0
per 100,000 population	4495.8	Arson	0	0	0	0
		Simple Assault	60	11	10	1
 Summary based reporting 		Intimidation	1	0	0	0
crime rate per 100,000		Bribery	0	0	0	0
population is calculated		Counterfeiting/Forgery	0	0	0	0
for other state crime		Vandalism	54		2	0
comparisons only.	2198.3	Drug/Narcotics	16		7	6
		Drug Equipment	16	14	6	1
		Embezzlement	1	0	0	0
		Extortion/Blackmail	0	0	0	0
Arrest Overview		Fraud	8	0	0	0
 Arrest total 	195	Gambling	0	0	0	0
% change from 2004	-30.9	Kidnaping	0	0	0	0
 Adult arrest total 	161	Pornography	0	0	0	0
 Juvenile arrest total 	34	Prostitution	0	0	0	0
		Forcible Sodomy	1	0	0	0
 Arrest Rate per 		Sexual Assault w/Object	0	0	0	0
100,000 population	2765.6	Forcible Fondling	3] 1	1	0
		Incest	0	0	0	0
		Statutory Rape	0	0	0	0
		Stolen Property	1	0	0	0

Stolen Property Weapon Law Violation

Total Group "A"

Total Offenses - 5 year trend





	Arrests		
Group "B" Arrests	Adult	Juvenile	
Bad Checks	0	0	
Curfew/Vagrancy	0	0	
Disorderly Conduct	0	0	
DUI	31	0	
Drunkenness	0	0	
Family Offense-nonviolent	0	0	
Liquor Law Violation	37	14	
Peeping Tom	0	0	
Runaways	0	0	
Trespass	2	0	
All Other Offenses	57	12	
Total Group "B"	127	26	