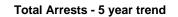
Bonners Ferry Police Department

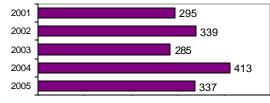
Population: County: 2,767 Boundary

			Offenses		Arrests	
		Group "A" Offenses	# Reported	# Cleared	Adult	Juvenile
		Murder	0	0	0	0
Offense Overview		Negligent Manslaughter	0	0	0	0
 Offense total 	224	Forcible Rape	0	0	0	0
 % change from 2004 	-5.5	Robbery	0	0	0	0
 # of cleared offenses 	159	Aggravated Assault	5	5	2	2
Percent cleared	71.0	Burglary	12	6	5	1
		Larceny	40	22	9	10
 Group "A" Crime Rate 		Motor Vehicle Theft	4	1	1	0
per 100,000 population	8095.4	Arson	0	0	0	0
		Simple Assault	43	25	19	2
 Summary based reporting 		Intimidation	6	5	2	0
crime rate per 100,000		Bribery	0	0	0	0
population is calculated		Counterfeiting/Forgery	4	1	1	0
for other state crime		Vandalism	18	8	0	1
comparisons only.	2204.6	Drug/Narcotics	41	40	44	6
		Drug Equipment	37	35	11	3
		Embezzlement	2	2	0	0
		Extortion/Blackmail	0	0	0	0
Arrest Overview		Fraud	4	1	3	0
 Arrest total 	337	Gambling	0	0	0	0
 % change from 2004 	-18.4	Kidnaping	0	0	0	0
 Adult arrest total 	250	Pornography	0	0	0	0
 Juvenile arrest total 	87	Prostitution	0	0	0	
		Forcible Sodomy	0	0	0	0
 Arrest Rate per 		Sexual Assault w/Object	0	0	0	0
100,000 population	12179.3	Forcible Fondling	0	0	0	0
		Incest	0	0	0	0
		Statutory Rape	0	0	0	0
		Stolen Property	3	3	2	0
		Weapon Law Violation	5	5	2	1
		Total Group "A"	224	159	101	26

Total Offenses - 5 year trend







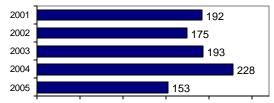
	Arrests		
Group "B" Arrests	Adult	Juvenile	
Bad Checks	1	0	
Curfew/Vagrancy	0	0	
Disorderly Conduct	7	0	
DUI	51	1	
Drunkenness	2	0	
Family Offense-nonviolent	0	0	
Liquor Law Violation	29	26	
Peeping Tom	0	0	
Runaways	0	3	
Trespass	1	4	
All Other Offenses	58	27	
Total Group "B"	149	61	

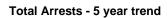
Boundary County Sheriff

Population: 7,896 County: Boundary

•			-			
			Offenses		Arrests	
		Group "A" Offenses	# Reported	# Cleared	Adult	Juvenile
		Murder	0	0	0	0
Offense Overview		Negligent Manslaughter	0	0	0	0
 Offense total 	153	Forcible Rape	0	0	0	0
 % change from 2004 	-32.9	Robbery	0	0	0	0
 # of cleared offenses 	119	Aggravated Assault	4	4	2	0
Percent cleared	77.8	Burglary	22	10	7	6
		Larceny	31	5	1	5
 Group "A" Crime Rate 		Motor Vehicle Theft	7	7	4	5
per 100,000 population	1937.7	Arson	0	0	0	0
		Simple Assault	29	30	15	1
 Summary based reporting 		Intimidation	3	4	2	0
crime rate per 100,000		Bribery	0	0	0	0
population is calculated		Counterfeiting/Forgery	0	0	0	0
for other state crime		Vandalism	10	9	3	1
comparisons only.	810.5	Drug/Narcotics	35	40	47	2
		Drug Equipment	2	2	2	1
		Embezzlement	0	0	0	0
		Extortion/Blackmail	0	0	0	0
Arrest Overview		Fraud	4	1	0	0
 Arrest total 	204	Gambling	0	0	0	0
 % change from 2004 	-8.1	Kidnaping	0	0	0	0
 Adult arrest total 	169	Pornography	0	0	0	0
 Juvenile arrest total 	35	Prostitution	0	0	0	0
		Forcible Sodomy	0	0	0	0
 Arrest Rate per 		Sexual Assault w/Object	0	0	0	0
100,000 population	2583.6	Forcible Fondling	2	3	1	0
		Incest	0	0	0	0
		Statutory Rape	1	1	0	0
		Stolen Property	2	2	2	0
		Weapon Law Violation	1	1	1	0
		Total Group "A"	153	119	87	21

Total Offenses - 5 year trend





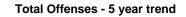


	Arrests		
Group "B" Arrests	Adult	Juvenile	
Bad Checks	0	0	
Curfew/Vagrancy	0	0	
Disorderly Conduct	1	0	
DUI	23	0	
Drunkenness	1	0	
Family Offense-nonviolent	4	0	
Liquor Law Violation	3	3	
Peeping Tom	0	0	
Runaways	0	9	
Trespass	0	0	
All Other Offenses	50	2	
Total Group "B"	82	14	

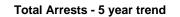
Boundary County Total

Population: County: 10,663 Boundary

			Offenses		Arrests	
		Group "A" Offenses	# Reported	# Cleared	Adult	Juvenile
		Murder	0	0	0	0
Offense Overview		Negligent Manslaughter	0	0	0	0
 Offense total 	377	Forcible Rape	0	0	0	0
 % change from 2004 	-18.9	Robbery	0	0	0	0
 # of cleared offenses 	278	Aggravated Assault	9	9	4	2
Percent cleared	73.7	Burglary	34	16	12	7
		Larceny	71	27	10	15
 Group "A" Crime Rate 		Motor Vehicle Theft	11	8	5	5
per 100,000 population	3535.6	Arson	0	0	0	0
		Simple Assault	72	55	34	3
 Summary based reporting 		Intimidation	9	9	4	0
crime rate per 100,000		Bribery	0	0	0	0
population is calculated		Counterfeiting/Forgery	4	1	1	0
for other state crime		Vandalism	28	17	3	2
comparisons only.	1172.3	Drug/Narcotics	76	80	91	8
		Drug Equipment	39	37	13	4
		Embezzlement	2	2	0	0
		Extortion/Blackmail	0	0	0	0
Arrest Overview		Fraud	8	2	3	0
 Arrest total 	541	Gambling	0	0	0	0
% change from 2004	-14.8	Kidnaping	0	0	0	0
Adult arrest total	419	Pornography	0	0	0	0
 Juvenile arrest total 	122	Prostitution	0	0	0	0
		Forcible Sodomy	0	0	0	0
Arrest Rate per	5070 0	Sexual Assault w/Object	0	0	0	0
100,000 population	5073.6	Forcible Fondling	2	3	1	0
		Incest	0	0	0	0
		Statutory Rape	1	1	0	0
		Stolen Property	5	5	4	0
		Weapon Law Violation	6	6	3	1
		Total Group "A"	377	278	188	47









	Arrests		
Group "B" Arrests	Adult	Juvenile	
Bad Checks	1	0	
Curfew/Vagrancy	0	0	
Disorderly Conduct	8	0	
DUI	74	1	
Drunkenness	3	0	
Family Offense-nonviolent	4	0	
Liquor Law Violation	32	29	
Peeping Tom	0	0	
Runaways	0	12	
Trespass	1	4	
All Other Offenses	108	29	
Total Group "B"	231	75	