Soda Springs Police Department

Population: 3,384 County: Caribou

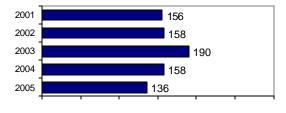
Arrests

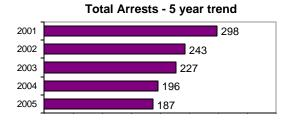
Offenses

| | | Group "A" Offenses | # Reported | # Cleared | Adult | Juvenile |
|---|--------|-------------------------|------------|-----------|-------|----------|
| | | Murder | 0 | 0 | 0 | 0 |
| Offense Overview | | Negligent Manslaughter | 0 | 0 | 0 | 0 |
| Offense total | 136 | Forcible Rape | 0 | 0 | 0 | 0 |
| % change from 2004 | -13.9 | Robbery | 1 | 0 | 0 | 0 |
| # of cleared offenses | 90 | Aggravated Assault | 4 | 4 | 3 | 1 |
| Percent cleared | 66.2 | Burglary | 9 | 5 | 5 | 2 |
| | | Larceny | 22 | 5 | 2 | 0 |
| Group "A" Crime Rate | | Motor Vehicle Theft | 1 | 0 | 0 | 0 |
| per 100,000 population | 4018.9 | Arson | 0 | 0 | 0 | 0 |
| | | Simple Assault | 22 | 16 | 16 | 1 |
| Summary based reporting | | Intimidation | 0 | 0 | 0 | 0 |
| crime rate per 100,000 | | Bribery | 0 | 0 | 0 | 0 |
| population is calculated | | Counterfeiting/Forgery | 1 | 1 | 0 | 0 |
| for other state crime | | Vandalism | 5 | 2 | 0 | 1 |
| comparisons only. | 1093.4 | Drug/Narcotics | 35 | 30 | 27 | 4 |
| | | Drug Equipment | 26 | 21 | 17 | 0 |
| | | Embezzlement | 0 | 0 | 0 | 0 |
| | | Extortion/Blackmail | 0 | 0 | 0 | 0 |
| Arrest Overview | | Fraud | 3 | 1 | 2 | 0 |
| Arrest total | 187 | Gambling | 0 | 0 | 0 | 0 |
| % change from 2004 | -4.6 | Kidnaping | 0 | 0 | 0 | 0 |
| Adult arrest total | 145 | Pornography | 0 | 0 | 0 | 0 |
| Juvenile arrest total | 42 | Prostitution | 1 | 1 | 0 | 0 |
| | | Forcible Sodomy | 0 | 0 | 0 | 0 |
| Arrest Rate per | | Sexual Assault w/Object | 0 | 0 | 0 | 0 |
| 100,000 population | 5526.0 | Forcible Fondling | 2 | 2 | 1 | 0 |
| | | Incest | 0 | 0 | 0 | 0 |
| | | Statutory Rape | 0 | 0 | 0 | 0 |
| | | Stolen Property | 1 | 0 | 0 | 0 |
| | | Weapon Law Violation | 3 | 2 | 2 | 0 |
| | | IT | | | | |

Total Group "A"

Total Offenses - 5 year trend





| | Arrests | | |
|---------------------------|---------|----------|--|
| Group "B" Arrests | Adult | Juvenile | |
| Bad Checks | 1 | 0 | |
| Curfew/Vagrancy | 0 | 2 | |
| Disorderly Conduct | 11 | 2 | |
| DUI | 25 | 0 | |
| Drunkenness | 0 | 0 | |
| Family Offense-nonviolent | 0 | 1 | |
| Liquor Law Violation | 17 | 12 | |
| Peeping Tom | 0 | 0 | |
| Runaways | 0 | 4 | |
| Trespass | 1 | 0 | |
| All Other Offenses | 15 | 12 | |
| Total Group "B" | 70 | 33 | |

Caribou County Sheriff

Population: 4,015 County: Caribou

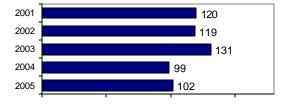
Arrests

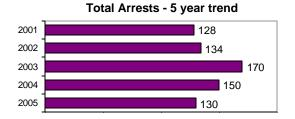
Offenses

| | | Group "A" Offenses | # Reported | # Cleared | Adult | Juvenile |
|---|--------|-------------------------|------------|-----------|-------|----------|
| | | Murder | 0 | 0 | 0 | 0 |
| Offense Overview | | Negligent Manslaughter | 0 | 0 | 0 | 0 |
| Offense total | 102 | Forcible Rape | 0 | 0 | 0 | 0 |
| % change from 2004 | 3.0 | Robbery | 0 | 0 | 0 | 0 |
| # of cleared offenses | 40 | Aggravated Assault | 5 | 3 | 1 | 0 |
| Percent cleared | 39.2 | Burglary | 15 | 1 | 0 | 2 |
| | | Larceny | 10 | 2 | 0 | 0 |
| Group "A" Crime Rate | | Motor Vehicle Theft | 1 | 1 | 0 | 0 |
| per 100,000 population | 2540.5 | Arson | 0 | 0 | 0 | 0 |
| | | Simple Assault | 18 | 10 | 11 | 0 |
| Summary based reporting | | Intimidation | 5 | 3 | 0 | 0 |
| crime rate per 100,000 | | Bribery | 0 | 0 | 0 | 0 |
| population is calculated | | Counterfeiting/Forgery | 2 | 2 | 1 | 0 |
| for other state crime | | Vandalism | 14 | 3 | 1 | 2 |
| comparisons only. | 772.1 | Drug/Narcotics | 9 | 8 | 1 | 2 |
| | | Drug Equipment | 5 | 4 | 3 | 1 |
| | | Embezzlement | 0 | 0 | 0 | 0 |
| | | Extortion/Blackmail | 0 | 0 | 0 | 0 |
| Arrest Overview | | Fraud | 8 | 0 | 0 | 0 |
| Arrest total | 130 | Gambling | 0 | 0 | 0 | 0 |
| % change from 2004 | -13.3 | Kidnaping | 0 | 0 | 0 | 0 |
| Adult arrest total | 98 | Pornography | 0 | 0 | 0 | 0 |
| Juvenile arrest total | 32 | Prostitution | 0 | 0 | 0 | 0 |
| | | Forcible Sodomy | 0 | 0 | 0 | 0 |
| Arrest Rate per | | Sexual Assault w/Object | 0 | 0 | 0 | 0 |
| 100,000 population | 3237.9 | Forcible Fondling | 10 | 3 | 2 | 0 |
| | | Incest | 0 | 0 | 0 | 0 |
| | | Statutory Rape | 0 | 0 | 0 | 0 |
| | | Stolen Property | 0 | 0 | 0 | 0 |
| | | Weapon Law Violation | 0 | 0 | 0 | 0 |

Total Group "A"

Total Offenses - 5 year trend





| | Arrests | | |
|---------------------------|---------|----------|--|
| Group "B" Arrests | Adult | Juvenile | |
| Bad Checks | 1 | 0 | |
| Curfew/Vagrancy | 0 | 0 | |
| Disorderly Conduct | 6 | 0 | |
| DUI | 7 | 0 | |
| Drunkenness | 0 | 0 | |
| Family Offense-nonviolent | 1 | 0 | |
| Liquor Law Violation | 14 | 10 | |
| Peeping Tom | 0 | 0 | |
| Runaways | 0 | 4 | |
| Trespass | 3 | 0 | |
| All Other Offenses | 46 | 11 | |
| Total Group "B" | 78 | 25 | |

Caribou County Total

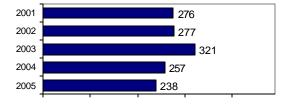
Population: 7,399 County: Caribou

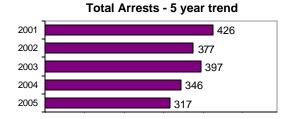
Arrests

Offenses

| | | Group "A" Offenses | # Reported | # Cleared | Adult | Juvenile |
|---|--------|--------------------------------------|------------|-------------|-------|----------|
| | | Murder | 0 | 0 | 0 | 0 |
| Offense Overview | | Negligent Manslaughter | 0 | 0 | 0 | 0 |
| Offense total | 238 | Forcible Rape | 0 | 0 | 0 | 0 |
| % change from 2004 | -7.4 | Robbery | 1 | 0 | 0 | 0 |
| # of cleared offenses | 130 | Aggravated Assault | 9 | 7 | 4 | 1 |
| Percent cleared | 54.6 | Burglary | 24 | 6 | 5 | 4 |
| | | Larceny | 32 | 7 | 2 | 0 |
| Group "A" Crime Rate | | Motor Vehicle Theft | 2 | 1 | 0 | 0 |
| per 100,000 population | 3216.7 | Arson | 0 | 0 | 0 | 0 |
| | | Simple Assault | 40 | 26 | 27 | 1 |
| Summary based reporting | | Intimidation | 5 | 3 | 0 | 0 |
| crime rate per 100,000 | | Bribery | 0 | 0 | 0 | 0 |
| population is calculated | | Counterfeiting/Forgery | 3 | 3 | 1 | 0 |
| for other state crime | | Vandalism | 19 | 5 | 1 | 3 |
| comparisons only. | 919.0 | Drug/Narcotics | 44 | 38 | 28 | 6 |
| | | Drug Equipment | 31 | 25 | 20 | 1 |
| | | Embezzlement | 0 | 0 | 0 | 0 |
| A | | Extortion/Blackmail | 0 | 0 | 0 | 0 |
| Arrest Overview | 0.47 | Fraud | 11 | 1 | 2 | 0 |
| Arrest total | 317 | Gambling | 0 | 0 | 0 | 0 |
| • % change from 2004 | -8.4 | Kidnaping | 0 | 0 | 0 | 0 |
| Adult arrest total | 243 | Pornography | 0 | 0 | 0 | 0 |
| Juvenile arrest total | 74 | Prostitution | 1 | 1 | 0 | 0 |
| A Arrest Date non | | Forcible Sodomy | 0 | 0 | 0 | 0 |
| Arrest Rate per Arrest Rate per | 4284.4 | Sexual Assault w/Object | 0 12 | 0 | 0 | 0 |
| 100,000 population | 4204.4 | Forcible Fondling | 12 | 5 | 0 | 0 |
| | | Incest | 0 | 0 | • | 0 |
| | | Statutory Rape | 0 | U O | 0 | 0 |
| | | Stolen Property | 1 | \frac{1}{2} | 0 | 0 |
| | | Weapon Law Violation Total Group "A" | 238 | 130 | 95 | 16 |
| | | Total Group A | 230 | 130 | 95 | 10 |

Total Offenses - 5 year trend





| | Arrests | | |
|---------------------------|---------|----------|--|
| Group "B" Arrests | Adult | Juvenile | |
| Bad Checks | 2 | 0 | |
| Curfew/Vagrancy | 0 | 2 | |
| Disorderly Conduct | 17 | 2 | |
| DUI | 32 | 0 | |
| Drunkenness | 0 | 0 | |
| Family Offense-nonviolent | 1 | 1 | |
| Liquor Law Violation | 31 | 22 | |
| Peeping Tom | 0 | 0 | |
| Runaways | 0 | 8 | |
| Trespass | 4 | 0 | |
| All Other Offenses | 61 | 23 | |
| Total Group "B" | 148 | 58 | |