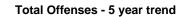

# **Orofino Police Department**

Population: County: Clearwater

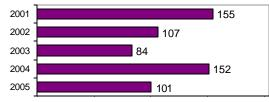
3,232

			Offenses		Arrests	
		Group "A" Offenses	# Reported	# Cleared	Adult	Juvenile
		Murder	0	0	0	0
Offense Overview		Negligent Manslaughter	0	0	0	0
<ul> <li>Offense total</li> </ul>	151	Forcible Rape	0	0	0	0
<ul> <li>% change from 2004</li> </ul>	4.9	Robbery	0	0	0	0
<ul> <li># of cleared offenses</li> </ul>	49	Aggravated Assault	3	3	2	1
Percent cleared	32.5	Burglary	7	0	0	0
		Larceny	41	9	5	0
<ul> <li>Group "A" Crime Rate</li> </ul>		Motor Vehicle Theft	0	0	0	0
per 100,000 population	4672.0	Arson	0	0	0	0
		Simple Assault	40	20	22	0
<ul> <li>Summary based reporting</li> </ul>		Intimidation	0	0	0	0
crime rate per 100,000		Bribery	0	0	0	0
population is calculated		Counterfeiting/Forgery	1	0	0	0
for other state crime		Vandalism	46	6	1	0
comparisons only.	1578.0	Drug/Narcotics	4	4	4	0
		Drug Equipment	6	6	7	2
		Embezzlement	0	0	0	0
		Extortion/Blackmail	0	0	0	0
Arrest Overview		Fraud	2	0	0	0
<ul> <li>Arrest total</li> </ul>	101	Gambling	0	0	0	0
<ul> <li>% change from 2004</li> </ul>	-33.6	Kidnaping	0	0	0	0
<ul> <li>Adult arrest total</li> </ul>	87	Pornography	0	0	0	0
<ul> <li>Juvenile arrest total</li> </ul>	14	Prostitution	0	0	0	0
		Forcible Sodomy	0	0	0	0
<ul> <li>Arrest Rate per</li> </ul>		Sexual Assault w/Object	0	0	0	0
100,000 population	3125.0	Forcible Fondling	0	0	0	0
		Incest	0	0	0	0
		Statutory Rape	0	0	0	0
		Stolen Property	1	1	2	0
		Weapon Law Violation	0	0	0	0
		Total Group "A"	151	49	43	3





Total Arrests - 5 year trend



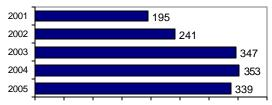
	Arrests		
Group "B" Arrests	Adult	Juvenile	
Bad Checks	0	0	
Curfew/Vagrancy	0	0	
Disorderly Conduct	5	0	
DUI	19	3	
Drunkenness	1	0	
Family Offense-nonviolent	1	0	
Liquor Law Violation	9	6	
Peeping Tom	0	0	
Runaways	0	1	
Trespass	1	0	
All Other Offenses	8	1	
Total Group "B"	44	11	

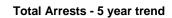
### **Clearwater County Sheriff**

Population: 5,377 County: Clearwater

			Offenses		Arrests	
		Group "A" Offenses	# Reported	# Cleared	Adult	Juvenile
		Murder	0	0	0	0
Offense Overview		Negligent Manslaughter	0	0	0	0
<ul> <li>Offense total</li> </ul>	339	Forcible Rape	0	0	0	0
<ul> <li>% change from 2004</li> </ul>	-4.0	Robbery	1	0	0	0
<ul> <li># of cleared offenses</li> </ul>	74	Aggravated Assault	15	5	3	1
Percent cleared	21.8	Burglary	27	9	8	1
		Larceny	83	7	3	0
<ul> <li>Group "A" Crime Rate</li> </ul>		Motor Vehicle Theft	1	0	0	0
per 100,000 population	6304.6	Arson	1	0	0	0
		Simple Assault	55	17	17	1
<ul> <li>Summary based reporting</li> </ul>		Intimidation	16	0	0	0
crime rate per 100,000		Bribery	0	0	0	0
population is calculated		Counterfeiting/Forgery	1	0	0	0
for other state crime		Vandalism	90	12	7	0
comparisons only.	2380.5	Drug/Narcotics	18	10	8	0
		Drug Equipment	20	14	15	0
		Embezzlement	0	0	0	0
		Extortion/Blackmail	0	0	0	0
Arrest Overview		Fraud	1	0	0	0
<ul> <li>Arrest total</li> </ul>	201	Gambling	0	0	0	0
<ul> <li>% change from 2004</li> </ul>	4.1	Kidnaping	0	0	0	0
Adult arrest total	156	Pornography	1	0	0	0
<ul> <li>Juvenile arrest total</li> </ul>	45	Prostitution	0	0	0	0
		Forcible Sodomy	0	0	0	0
Arrest Rate per	0700 (	Sexual Assault w/Object	0	0	0	0
100,000 population	3738.1	Forcible Fondling	1	0	0	0
		Incest	0	0	0	0
		Statutory Rape	2	0	0	0
		Stolen Property	0	0	0	0
		Weapon Law Violation	0	0	0	0
		Total Group "A"	339	74	61	3

### Total Offenses - 5 year trend







	Arrests		
Group "B" Arrests	Adult	Juvenile	
Bad Checks	0	0	
Curfew/Vagrancy	0	0	
Disorderly Conduct	0	0	
DUI	29	0	
Drunkenness	0	0	
Family Offense-nonviolent	3	0	
Liquor Law Violation	13	21	
Peeping Tom	0	0	
Runaways	0	4	
Trespass	1	1	
All Other Offenses	49	16	
Total Group "B"	95	42	

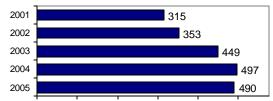
# **Clearwater County Total**

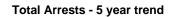
Population: County: Clearwater

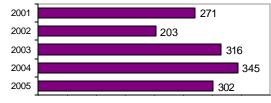
8,609

			Offenses		Arrests	
		Group "A" Offenses	# Reported	# Cleared	Adult	Juvenile
		Murder	0	0	0	0
Offense Overview		Negligent Manslaughter	0	0	0	0
<ul> <li>Offense total</li> </ul>	490	Forcible Rape	0	0	0	0
<ul> <li>% change from 2004</li> </ul>	-1.4	Robbery	1	0	0	0
<ul> <li># of cleared offenses</li> </ul>	123	Aggravated Assault	18	8	5	2
Percent cleared	25.1	Burglary	34	9	8	1
		Larceny	124	16	8	0
<ul> <li>Group "A" Crime Rate</li> </ul>		Motor Vehicle Theft	1	0	0	0
per 100,000 population	5691.7	Arson	1	0	0	0
		Simple Assault	95	37	39	1
<ul> <li>Summary based reporting</li> </ul>		Intimidation	16	0	0	0
crime rate per 100,000		Bribery	0	0	0	0
population is calculated		Counterfeiting/Forgery	2	0	0	0
for other state crime		Vandalism	136	18	8	0
comparisons only.	2079.2	Drug/Narcotics	22	14	12	0
		Drug Equipment	26	20	22	2
		Embezzlement	0	0	0	0
		Extortion/Blackmail	0	0	0	0
Arrest Overview		Fraud	3	0	0	0
<ul> <li>Arrest total</li> </ul>	302	Gambling	0	0	0	0
<ul> <li>% change from 2004</li> </ul>	-12.5	Kidnaping	0	0	0	0
<ul> <li>Adult arrest total</li> </ul>	243	Pornography	1	0	0	0
<ul> <li>Juvenile arrest total</li> </ul>	59	Prostitution	0	0	0	0
		Forcible Sodomy	0	0	0	0
<ul> <li>Arrest Rate per</li> </ul>		Sexual Assault w/Object	0	0	0	0
100,000 population	3508.0	Forcible Fondling	7	0	0	0
		Incest	0	0	0	0
		Statutory Rape	2	0	0	0
		Stolen Property	1	1	2	0
		Weapon Law Violation	0	0	0	0
		Total Group "A"	490	123	104	6

### Total Offenses - 5 year trend







	Arrests		
Group "B" Arrests	Adult	Juvenile	
Bad Checks	0	0	
Curfew/Vagrancy	0	0	
Disorderly Conduct	5	0	
DUI	48	3	
Drunkenness	1	0	
Family Offense-nonviolent	4	0	
Liquor Law Violation	22	27	
Peeping Tom	0	0	
Runaways	0	5	
Trespass	2	1	
All Other Offenses	57	17	
Total Group "B"	139	53	