Crimes Against Persons

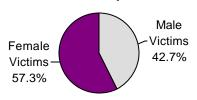
"Every victim of a personal crime is confronted with a brutal reality; the deliberate violation of one human being by another. This emotional assault can shake a victim's world to its foundation." Council on Domestic Violence

Statewide Profile

Data counts represent the number of victims within a reported incident.

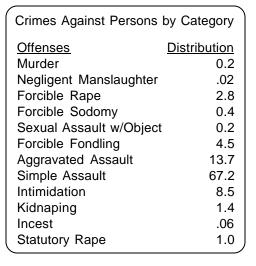
Crimes Against P	<u>ersons</u>
Offenses Reported	20,169
Change from 2004	-3.1%
Rate per 100,000*	1414.5
Total Arrests	8,229

Crimes Against Persons in 2005 Gender Comparison

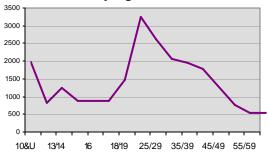


27.9% of victims of crimes against persons were under 18 years of age.

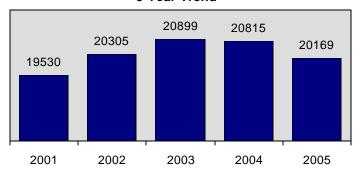
Most frequent month of crime occurence was July; least frequent was February.



Victims of Crimes Against Persons by Age in 2005



Total Crimes Against Persons 5 Year Trend



Victims by Age and Gender

Age	Murder	Neg. Man- Slaughter	Forc. Rape	Forcible Sodomy	Sex. Asslt. w/Object	Forc. Fondle	Kidnap	Agg. Assault	Simple Assault	Intimi- dation	Incest	Stat. Rape	Total
10 & Under													
Male	5	0		16	2	127	21	68	551	11	2		805
Female	4	1	38	13	10	288	39	61	353	19	4	3	833
11/12													
Male	0	0	0	3	0	18	3	48	289	9	0	0	370
Female	0	0	14	1	2	79	11	17	130	15	2	2	273
13/14													
Male	2	0	2	3	1	12	8		378	20	0		498
Female	0	0	49	1	2	121	17	27	300	29	0	32	578
15													
Male	0	0	0	1	0	6		48	222	15	0		296
Female	0	0	53	2	2	73	14	25	173	17	0	46	405
16													
Male	0	0	2	0	0	5			196	17	0		288
Female	0	0	47	1	0	47	3	22	194	37	2	57	410
17													
Male	1	0	0	1	0	6	0		207	23	0		305
Female	0	0	34	2	0	38	8	29	207	35	1	43	397
18/19													
Male	1	1	1	2	1	6	4		337	35	0		528
Female	0	0	73	0	1	20	17	80	501	85	0	0	777
20/24													
Male	6	0	1	5	0	5	9		809	68	0		1,213
Female	2	0	95	5	6	16	22	178	1,349	184	0	0	1,857
25/29													
Male	5	0	0	2	0	1	5		699	60	0		980
Female	0	0	57	3	2	10	24	152	1,092	133	1	0	1,474
30/34													
Male	3	1	0	3	0	4	9		552	58	0		782
Female	0	0	34	1	6	4	19	121	807	115	0	0	1,107
35/39		_			_	_					_		
Male	2	0	0	0	0	0			481	37	0		664
Female	2	1	22	2	4	2	8	120	818	128	0	0	1,107
40/44													
Male	1	1	0	0	0	1	7	110	415	72	0		607
Female	2	0	24	3	0	5	14	118	652	105	0	0	923
45/49													
Male	0	0	0	0	0	0		82	362	60	0		505
Female	0	0	10	2	0	1	1	70	433	86	0	0	603
50/54					0				470	0.4			000
Male	2	0	0	0	0	0			179	21	0		262
Female	0	0	5	1	0	2	4	36	237	52	0	0	337
55/59													
Male	1	0		0	0	0		50	111	31	0		194
Female	0	0	3	1	2	0	1	21	113	17	0	0	158
60/Over		_		_	_	_	_				_		
Male	0	0		0	0	0			122	30			183
Female	0	0	1	0	1	1	1	14	121	33	1	0	173
Unk Age													
Male	0	0	0	0	0	0		12	48	21	0	1 1	82
Female	0	0	0	0	0	8	2	5	46	29	0	3	93
Total													
Male	29	3			4	191	79						8,562
Female	10	2	559	38	38	715	205	1,096	7,526	1,119	11	186	11,505

Note: chart does not reflect 42 victim counts due to "gender unknown."

Victim Injury by Type

Up to five different types of injuries can be entered for each victim.

			Severe	Other			
Offense	Broken Bones	Internal	Lacerations	Major	Loss of Teeth	Unconscious	Minor
Forcible Rape	1	14	0	8	0	6	105
Forcible Sodomy	0	1	0	0	0	1	13
Sexual Assault w/Object	0	0	0	1	0	0	7
Forcible Fondling	1	3	0	0	1	1	76
Aggravated Assault	189	114	359	407	32	106	522
Kidnaping/Abduction	3	4	3	13	0	2	47
Total	194	136	362	429	33	116	770

Type of Weapon Used in Commission of Crime

Up to three different types of injuries can be entered for each offense.

	Hand	Rifle/	Other	Firearm		Blunt			Fire/			
Offense	Gun	Shotgun	Firearm	(unk type)	Knife	Object	Vehicle	Personal	Explosive	Drug	Asphyx.	Other
Murder	9	5	2	5	2	3	0	5	1	0	0	1
Neg. Manslaughter	2	1	0	0	0	0	1	0	0	0	1	0
Forcible Rape	2	0	0	0	7	0	0	500	0	4	0	7
Forcible Sodomy	0	0	0	0	0	0	0	68	0	0	0	0
Sexual Assault w/Obj	0	0	0	0	0	1	0	35	0	0	0	2
Forcible Fondling	1	0	0	0	0	0	0	681	0	0	0	10
Aggravated Assault	197	81	33	51	470	269	177	603	7	12	3	414
Kidnaping/Abduction	12	4	0	2	8	0	0	124	0	0	0	29
Total	223	91	35	58	487	273	178	2,016	8	16	4	463

Idaho Victims by Race/Ethnicity

			American					
			Indian/				Non	
Offense	White	Black	Alaskan Native	Asian	Unk	Hispanic	Hispanic	Unk
Murder	39	2	0	0	0	11	29	1
Negligent Manslaughter	5	0	0	0	0	1	4	0
Forcible Rape	536	5	4	3	19	41	491	35
Forcible Sodomy	73	0	0	1	1	7	66	2
Sexual Assault w/Object	41	1	0	0	1	0	41	2
Forcible Fondling	812	5	9	0	87	77	726	110
Aggravated Assault	2,614	33	22	14	89	341	2,295	136
Simple Assault	12,642	150	198	49	522	1,253	11,473	835
Intimidation	1,544	14	11	5	144	109	1,440	169
Kidnaping/Abduction	257	2	5	1	19	25	230	29
Incest	12	0	0	0	1	1	11	1
Statutory Rape	187	0	0	0	4	19	163	9
Total	18,762	212	249	73	887	1,885	16,969	1,329

Crimes Against Persons page 22 2005 Crime In Idaho


Relationship of Victim to Offender(s) by Offense

Count represents the victim's relationship to single or multiple offenders within each incident.

Relationship	Murder	Neg. Man- Slaughter	Forc. Rape	Forcible Sodomy	Sex. Asslt. w/Object	Forc. Fondle	Kidnap	Agg. Asslt.	Simple Asslt.	Intimi- dation	Incest	Stat. Rape
Spouse	4	0	12	0	1	3	21	259	2,221	108	1	0
Common-law Spouse	0	0	1	0	0	0	8	81	554	19	0	0
Parent	1	0	0	0	0	1	2	70	556	17	0	0
Sibling	0	0	11	10	3	65	3	76	416	20	6	0
Child	6	1	16	1	2	128	39	109	947	31	5	1
Grandparent	0	0	0	0	0	0	0	0	24	2	0	0
Grandchild	0	0	3	0	1	23	3	2	26	4	0	0
In-Law	0	0	2	0	0	0	4	16	90	20	0	0
Stepparent	0	0	0	0	0	1	1	10	67	5	0	0
Stepchild	0	0	12	4	0	58	1	20	153	7	1	0
Stepsibling	0	0	1	2	1	39	0	8	24	1	0	0
Other Family	2	0	18	9	4	88	5	41	234	17	2	0
Acquaintance	18	1	173	9	10	240	64	596	3,022	460	3	1
Friend	2	1	62	14	6	87	18	102	455	38	0	1
Neighbor	0	0	12	0	0	42	1	63	261	62	0	0
Babysittee	0	0	2	3	0	21	0	2	27	0	3	0
Boy/Girlfriend	1	1	71	5	3	39	31	335	1,893	192	0	0
Child of Boy/Girlfriend	0	1	6	0	0	22	0	16	87	2	0	1
Homosexual Relation	0	0	0	0	0	1	1	8	43	2	0	0
Ex-Spouse	0	0	7	0	0	1	20	35	255	98	0	0
Employee	0	0	3	0	0	7	0	3	26	0	0	0
Employer	0	0	0	0	0	0	0	4	15	12	0	0
Otherwise Known	4	0	84	21	6	76	12	443	1,582	390	0	0
Unknown	17	4	94	8	7	56	71	615	1,433	284	0	4
Stranger	6	0	45	3	5	22	61	553	1,110	129	0	0
Victim is Offender	0	0	1	0	0	9	2	107	1,703	43	0	0

Crimes Against Persons page 23 2005 Crime In Idaho

Relational Category



Data counts indicate those relationships in which two individuals now have or have had an intimate relationship with one another.

Intimate Partner Violence						
Victim Type	Reported	Distribution				
Spouse	2,631	41.5				
Boy/Girlfriend	2,578	40.6				
Common-law Spouse	663	10.5				
Ex-Spouse	416	6.6				
Homosexual Relation	55	0.9				



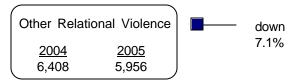
Data counts indicate those relationships in which the offender is identified as having a parental, guardian, or caretaker role with the victim.

Violence Ag	gainst Childre	n
Victim Type	Reported	Distribution
Child	1,286	71.6
Stepchild	256	14.2
Child of Boy/Girlfriend	135	7.5
Grandchild	62	3.5
Babysittee	58	3.2



Data counts indicate those relationships in which the victim and the offender are related by blood or marriage. Excluded are those relationships listed in another category.

	Family Violence	
Victim Type	Reported	Distribution
Parent	649	32.5
Sibling	610	30.5
Other Family	421	21.1
In-Law	134	6.7
Stepparent	84	4.2
Stepsibling	76	3.8
Grandparent	26	1.3



Data counts indicate those relationships that are not classified under the other categories listed above.

Other Relational Violence						
Victim Type	Reported	Distribution				
Acquaintance	4,644	82.1				
Friend	797	13.4				
Neighbor	445	7.5				
Employee/Employer	70	1.2				

Crimes Against Persons 2005 Crime In Idaho page 24

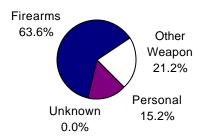
Murder

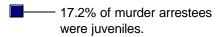
Definition - The willful killing of one human being by another -

<u>Murder</u>	
Offenses Reported	41
Change from 2004	36.7%
Rate per 100,000*	2.9
Total Arrests	29

The classification of this offense is based solely on police investigation as opposed to the determination of a court, medical examiner, coroner, jury, or other judicial body. Deaths caused by negligence, suicide, accident, or justifiable homicide are not included in the offense of murder. Attempts and assaults to murder are classified as aggravated assaults and not as murder.

Murder Incidents by Type of Weapons Used in 2005





63.4% of murder incidents occurred at a residence.

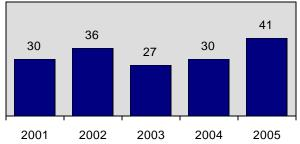
at a residence.	

Delationship of Victim to Offender(s)		Ethr Non Hisp Unki
Relationship of Victim to Offender(s)		
Acquaintance	43.9%	
Family Relationship (excluding relationships		
identified in another category)	22%	
Intimate Partner	12.2%	
Otherwise Known	9.8%	

Arrestee Information				
	Ad	lult	Juv	enile
Race	Male	Female	Male	Female
White	21	2	5	0
Black	1	0	0	0
Indian	0	0	0	0
Asian	0	0	0	0
Unknown	0	0	0	0
Ethnicity				
Non Hispanic	17	1	2	0
Hispanic	5	1	3	0
Unknown	0	0	0	0



4.9%



Forcible Sex Offenses

Offenses Reported 1,597
Change from 2004
Rate per 100,000* 112.0
Total Arrests 332

33.4% of forcible sex offense arrestees were juveniles.

31.2% of victims of forcible sex offenses were 10 years of age or younger.

Forcible Sex Offenses Category		
<u>Offenses</u>	<u>Distribution</u>	
Forcible Rape	35.5	
Forcible Sodomy	4.7	
Sexual Assault w/Object	2.7	
Forcible Fondling	57.1	

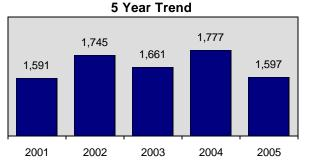
Reference to definition term "a victim being incapable of giving consent" is due to his/her temporary or permanent mental or physical incapacity.

Relationship of Victim to Offender(s)

Family Relationship (excluding relationships	
identified in another category)	31.6%
Acquaintance	27.1%
Otherwise Known	11.7%
Friend	10.6%
Intimate Partner	9.0%

Arrestee Information				
Adult Juvenile			enile	
Race	Male	Female	Male	Female
White	200	6	94	12
Black	5	0	0	0
Indian	3	0	1	0
Asian	2	0	0	0
Unknown	8	0	4	0
Ethnicity				
Non Hispanic	175	3	82	10
Hispanic	31	0	9	2
Unknown	12	0	8	0

Total Forcible Sex Offenses



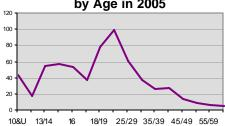
Forcible Rape

Definition

- The carnal knowledge of a person, forcible and/or against that person's will; or not forcible or against the person's will where the victim is incapable of giving consent -

Attempts to rape are included in this category. Statutory rape (without force) is not included, having a classification of its own.

Victims of Forcible Rape by Age in 2005



Arrestee Information				
	Adult Juvenile			enile
Race	Male	Female	Male	Female
White	75	0	13	0
Black	2	0	0	0
Indian	3	0	1	0
Asian	2	0	0	0
Unknown	1	0	0	0
Ethnicity				
Non Hispanic	70	0	14	0
Hispanic	11	0	0	0
Unknown	2	0	0	0

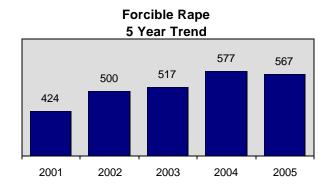
<u>Forcible Rape</u>	
Offenses Reported	567
Change from 2004	-1.7%
Rate per 100,000*	39.8
Total Arrests	97

42.5% of rape victims were under 18 years of age.

71.4% of rapes occured at a residence.

Relationship of Victim to Offender(s)	·
Acquaintance	30.5%
Otherwise Known	14.8%
Intimate Partner	16.0%
Friend	10.9%
Family Relationship (excluding relationships	
identified in another category)	11.1%
	,

14.4% of forcible rape arrestees were juveniles.

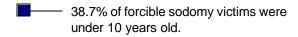


Forcible Sodomy

Definition - The oral or anal sexual intercourse with another person, forcible and/or against that person's will; or not forcible or against the person's will where the victim is incapable of giving consent -

Forcible Sodomy

Offenses Reported	75
Change from 2004	-15.7%
Rate per 100,000*	5.3
Total Arrests	18



83.3% of forcible sodomy offense arrestees were juveniles.

	Arrestee	e Informati	ion	·	
	Adult		Juv	Juvenile	
Race	Male	Female	Male	Female	
White	3	0	13	2	
Black	0	0	0	0	
Indian	0	0	0	0	
Asian	0	0	0	0	
Unknown	0	0	0	0	
Ethnicity					
Non Hispanic	2	0	13	1	
Hispanic	1	0	0	1	
Unknown	0	0	0	0	

Relationship of Victim to Offender(s)	
Family Relationship	34.7%
Acquaintance	12%
Otherwise Known	28%
Friend	18.7%
Boy/girlfriend	6.7%

Sexual Assault with an Object

Definition - To use an object or instrument (anything other than the offender's genitalia) to unlawfully penetrate the genital or anal opening of the body of another person, forcible and/or against that person's will; or not forcible or against the person's will where the victim is incapable of giving consent -

Sexual Assault w/Object

Offenses Reported	43
Change from 2004	-41.1%
Rate per 100,000*	3.0
Total Arrests	9

44.2% of sexual assault with an object victims were under 18 years old.

55.6% of sexual assault with an object arrestees were juveniles.

Relationship of Victim to Offender(s)	
Family Relationship	
AcquaintanceOtherwise Known	23.3% 14%
Friend	14%

Arrestee Information				
	Ac	lult	Juv	enile
Race	Male	Female	Male	Female
White	1	1	5	0
Black	1	0	0	0
Indian	0	0	0	0
Asian	0	0	0	0
Unknown	1	0	0	0
Ethnicity				
Non Hispanic	2	1	5	0
Hispanic	0	0	0	0
Unknown	1	0	0	0

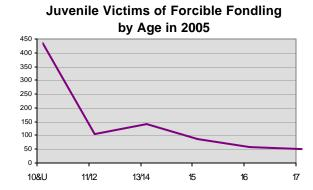
^{*} Adjusted population base: 1,425,914.

Forcible Fondling

Definition - The touching of the private body parts of another person for the purpose of sexual gratification, forcible and/or against that person's will; or not forcible or against the person's will where the victim is incapable of giving consent -

Forcible Fond	ling
Offenses Reported	912
Change from 2004	-12.1%
Rate per 100,000*	64.0
Total Arrests	208

This offense is an element of forcible rape, forcible sodomy, and sexual assault with an object; therefore, only reported when it is the sole forcible sex offense committed against a victim.



45.5% of forcible fondling victims were 10 years of age or younger.

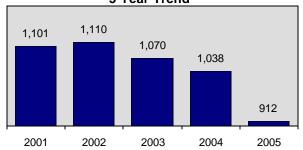


37% of forcible fondling arrestees were juveniles.

	Arrestee	e Informatio	n	`
	Ac	dult	Juv	enile
Race	Male	Female	Male	Female
White	121	2	63	10
Black	2	0	0	0
Indian	0	0	0	0
Asian	0	0	0	0
Unknown	6	0	4	0
Ethnicity				
Non Hispanic	101	2	50	9
Hispanic	19	0	9	1
Unknown	9	0	8	0

Relationship of Victim to Offender(s)	
Family Relationship (excluding relationships	
identified in another category)	49.1%
Acquaintance	26.3%
Otherwise Known	8.3%
Friend	9.5%
Neighbor	4.6%

Forcible Fondling 5 Year Trend



Aggravated Assault

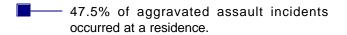
Definition

- An unlawful attack by one person upon another wherein the offender uses a weapon or displays it in a threatening manner, or the victim suffers obvious severe or aggravated bodily injury involving apparent broken bones, loss of teeth, possible internal injury, severe laceration, or loss of consciousness -

Aggravated Ass	<u>ault</u>
Offenses Reported	2,768
Change from 2004	6.7%
Rate per 100,000*	194.1
Total Arrests	1,246

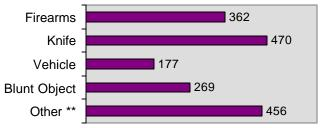
It is not necessary that a victim sustain an injury from an aggravated assault when the weapon used has the potential to cause serious personal injury. Attempted murders are included in this category.

Arrestee Information				
	Ac	lult	Juv	enile
Race	Male	Female	Male	Female
White	820	121	173	35
Black	32	4	2	3
Indian	20	1	3	0
Asian	5	4	1	1
Unknown	16	1	2	2
Ethnicity				
Non Hispanic	718	113	142	36
Hispanic	148	10	29	2
Unknown	27	8	10	3



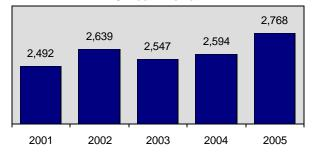
17.8% of aggravated assault arrestees were juveniles.

Aggravated Assault Incidents by Type of Weapons Used in 2005



Relationship of Victim to Offender(s)	
Acquaintance	21.5%
Intimate Partner	25.9%
Stranger	20%
Otherwise Known	16%
Family Relationship (excluding relationships	
identified in another category)	12.7%

Aggravated Assault 5 Year Trend



^{*} Adjusted population base: 1,425,914. **Other excludes personal (hand, fist, feet, etc.) weapon.

Simple Assault Definition

- An unlawful physical attack by one person upon another where neither the offender displays a weapon, nor the victim suffers obvious severe or aggravated bodily injury involving apparent broken bones, loss of teeth, possible internal injury, severe laceration, or loss of consciousness -

Simple Assault	
Offenses Reported	13,553
Change from 2004	-4.5%
Rate per 100,000*	950.5
Total Arrests	6,230

54.5% of simple assaults occurred at a residence.

	Arrestee	Information	on	
	Ad	lult	Juv	enile
Race	Male	Female	Male	Female
White	3,561	1,079	797	329
Black	93	19	22	11
Indian	80	41	30	12
Asian	16	6	5	4
Unknown	76	20	18	11
Ethnicity				
Non Hispanic	3,109	1,015	735	293
Hispanic .	558	113	98	48
Unknown	159	37	39	26

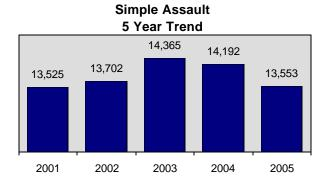
	Relationship of Victim to Offender(s)	
	Intimate Partner	36.6%
	Acquaintance	22.3%
ı	Family Relationship (excluding relationships	
	identified in another category)	18.7%
	Otherwise Known	11.7%
	Victim/Offender	12.6%

Simple Assault Victims by Age in 2005 2500 1500 1000

18/19 25/29 35/39 45/49 55/59

13/14

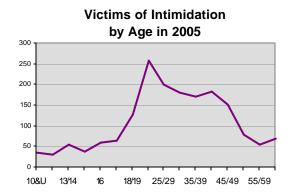
19.9% of simple assault arrestees were juveniles.



Intimidation

Definition

- To unlawfully place another person in reasonable fear of bodily harm through the use of threatening words and/or other conduct, but without displaying a weapon or subjecting the victim to actual physical attack -



<u>Intimidation</u>	
Offenses Reported	1,714
Change from 2004	1,714 -2.9%
Rate per 100,000*	120.2
Total Arrests	270)

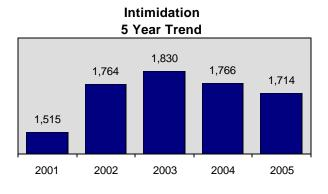
Intimidation can be made in person, by telephone, or in writing. Stalking incidents and bomb threats are included in this category.

Arrestee Information					
	Adult		Juv	Juvenile	
Race	Male	Female	Male	Female	
White	177	30	38	12	
Black	2	0	0	0	
Indian	3	0	0	0	
Asian	1	0	0	0	
Unknown	5	1	1	0	
Ethnicity					
Non Hispanic	161	25	34	11	
Hispanic	19	3	4	1	
Unknown	8	3	1	0	

Relationship of Victim to Offender(s)	
Acquaintance	26.8%
Otherwise Known	22.8%
Intimate Partner	24.4%
Family Relationship (excluding relationships	
identified in another category)	7.2%
Stranger	7.5%

56.6% of intimidation incidents occurred at a residence.

18.9% of intimidation arrestees were juveniles.



Kidnaping/Abduction

Definition

- The unlawful seizure, transportation, and/or detention of a person against his/her will, or a minor without the consent of his/her custodial parent(s) or legal guardian -

Kidnaping/Abduction

Reported Offenses	284
Change from 2004	20.3%
Rate per 100,000*	19.9
Total Arrests	77

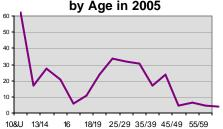
Although the object of a kidnap may be to obtain money or property, kidnaping is a crime against persons. This offense includes not only kidnaping and abduction, but hostage taking as well. This category is intended to capture information on only the persons actually kidnaped or abducted, not those persons or organizations paying ransoms. Therefore, for each offense of kidnaping, the victims are only the persons taken or detained against their will.

45.1% of kidnaping/abduction victims were under 18 years old.

46.5% of incidents of kidnaping/abduction were from a residence.

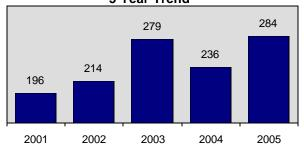
Arrestee Information					
	Adult		Juv	Juvenile	
Race	Male	Female	Male	Female	
White	54	4	10	1	
Black	2	0	0	0	
Indian	2	0	0	0	
Asian	0	0	0	0	
Unknown	3	1	0	0	
Ethnicity					
Non Hispanic	50	4	8	1	
Hispanic	9	0	2	0	
Unknown	2	1	0	0	

Kidnaping/Abduction Victims by Age in 2005



Relationship of Victim to Offender(s)	
Intimate Partner	28.5%
Acquaintance	22.5%
Child/Stepchild/Grandchild	
Otherwise Known	6.3%
Stranger	21.5%

Kidnaping/Abduction 5 Year Trend



Nonforcible Sex Offenses

Incest

Offenses Reported
Change from 2004
Rate per 100,000*
Total Arrests

13
-35.0%
0.9
35.0%

Incest

Definition - Nonforcible sexual intercourse with persons who are related to each other within the degrees wherein marriage is prohibited by law -

Arrestee Information					
	Adult		Juv	Juvenile	
Race	Male	Female	Male	Female	
White	2	0	1	0	
Black	0	0	0	0	
Indian	0	0	0	0	
Asian	0	0	0	0	
Unknown	0	0	0	0	
Ethnicity					
Non Hispanic	1	0	1	0	
Hispanic	1	0	0	0	
Unknown	0	0	0	0	

Statutory Rape

Offenses Reported 194
Change from 2004 -0.5%
Rate per 100,000* 13.6
Total Arrests 41

Statutory Rape

Definition - Nonforcible sexual intercourse with a person who is under the statutory age of consent -

Statutory age of consent in Idaho is 18 years of age.

Arrestee Information				
	Adult		Juvenile	
Race	Male	Female	Male	Female
White	37	2	0	0
Black	1	0	0	0
Indian	1	0	0	0
Asian	0	0	0	0
Unknown	0	0	0	0
Ethnicity				
Non Hispanic	29	1	0	0
Hispanic .	7	1	0	0
Unknown	3	0	0	0

^{*} Adjusted population base: 1,425,914.