Crimes Against Society

"If one would discern the centers of dominance in any society, one need only look to its definitions of "virtue" and "vice" or "legal" and "criminal", for in the strength to set standards resides the strength to maintain control."

Freda Adler

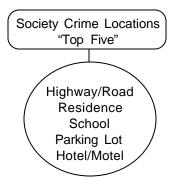
Statewide Profile

Data counts represent each offense within a reported crime incident.

Crimes Against Society

Offenses Reported 13,825
Change from 2004 -4.2%
Rate per 100,000* 969.6
Total Arrests 8,746

"Crimes Against Society" represent society's prohibition against engaging in certain types of activity. For reporting purposes under the UCR/NIBRS rules and guidelines, all victims of crimes against society are classified as "society" victims. Individual data on persons directly and/or indirectly affected by a crime against society, such as pornography, is not collected.

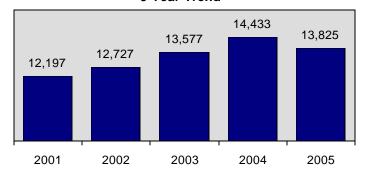


Crimes Against Society Ca	tegory
<u>Offenses</u> Dist	tribution
Drug/Narcotic Violation	46.8
Drug Equipment Violation	43.5
Gambling Offenses	.04
Pornography/Obscene Materia	0.3
Prostitution Offenses	.06
Weapon Law Violations	9.3

56.1% of society crime incidents indicated suspect(s) used alcohol and/or drugs during commission of crime.

Type of Criminal A	Activity
<u>Activity</u>	<u>Distribution</u>
Possessing/Concealing	81.8
Using/Consuming	14.0
Distributing/Selling	3.9
Cultivation/Manufacturing	0.7
Buying/Receiving	.05
Transporting/Importing	0.8
Operating/Promoting	0.3
Exploiting Children	.08

Total Crimes Against Society 5 Year Trend



* Adjusted population base: 1,425,914.

Drug/Narcotic Violations

Definition

- The unlawful cultivation, manufacture, distribution, sale, purchase, use, possession, transportation, or importation of any controlled drug or narcotic substance -

Drug/Narcotic Violations

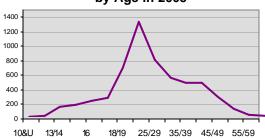
Offenses Reported	6,464
Change from 2004	-3.0%
Rate per 100,000*	453.3
Total Arrests	5,485

36.2% of adult drug/narcotic arrests were between the ages of 18-24 years of age.

59.5% of drug/narcotic violation incidents indicated suspect(s) used alcohol and/or drugs during commission of crime.

Type of Criminal Act	tivity
<u>Activity</u>	<u>Distribution</u>
Possessing/Concealing	78.3
Using/Consuming	14.2
Distributing/Selling	7.7
Cultivating/Manufacturing	1.2
Buying/Receiving	0.8
Transporting/Importing	0.7
Operating/Promoting	.09
Exploiting Children	.02

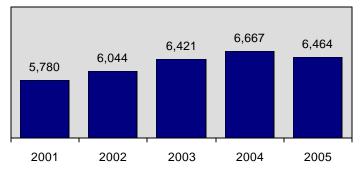
Drug/Narcotic Arrests by Age in 2005



Arrestee Information				
	Ac	lult	Juv	enile
Race White	Male 3,316	Female 1,117	Male 566	Female 190
Black Indian	68 55	10 15	3 9	2 2
Asian Unknown	9 77	2	2 24	0
Ethnicity				
Non Hispanic Hispanic	2,958 444	1,035 79	498 72	173 16
Unknown	123	44	34	9

14.6% of drug/narcotic arrestees were juveniles.

Drug/Narcotics Violations 5 Year Trend

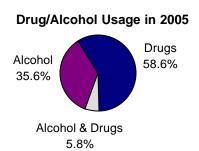


* Adjusted population base: 1,425,914.

Usage of Drugs and/or Alcohol

12.8% of the total Group "A" incidents reported in 2004 indicated drug and/or alcohol usage during the commission of a crime.

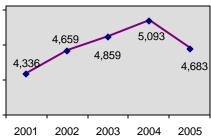
14.3% increase from last years' suspected drug and/or alcohol usage during the commission of Group "A" incidents.



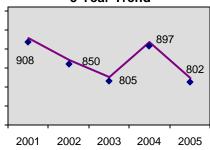
Reported Group "A" Incidents in which the Offender(s) was Suspected of Using Drugs and/or Alcohol in the Commission of the Crime

	Suspected of	Suspected of	Suspected of Using	Total Incidents of	Suspected
Group "A" Offenses	Using Alcohol	Using Drugs	Drugs and Alcohol	Suspected Usage	Usage %
Murder	3	3	0	6	14.6%
Forcible Rape	84	15	1	100	17.6%
Robbery	15	7	2	24	9.1%
Aggravated Assault	409	83	26	518	18.7%
Burglary/B & E	72	51	4	127	1.7%
Larceny/Theft Offenses	179	134	7	320	1.2%
Motor Vehicle Theft	23	28	2	53	1.9%
Arson	8	3	1	12	4.3%
Simple Assault	1,760	199	35	1,994	14.7%
Intimidation	60	12	3	75	4.4%
Bribery	0	0	0	0	0.0%
Counterfeiting/Forgery	3	30	1	34	1.7%
Destruction of Property	298	57	13	368	2.9%
Drug/Narcotic	493	3,081	273	3,847	59.5%
Drug Equipment	471	2,875	264	3,610	60.1%
Embezzlement	1	1	0	2	0.7%
Extortion/Blackmail	0	1	0	1	11.1%
Fraud Offenses	24	22	1	47	1.7%
Gambling Offenses	0	0	0	0	0.0%
Kidnaping/Abduction	14	11	4	29	10.2%
Pornography	1	0	0	1	2.1%
Prostitution	2	1	1	4	50.0%
Forcible Sodomy	3	0	0	3	4.0%
Sexual Assault w/Obj.	7	1	0	8	18.6%
Forcible Fondling	32	3	1	36	3.9%
Incest	1	0	1	2	15.4%
Statutory Rape	14	6	3	23	11.9%
Stolen Property	16	65	5	86	12.9%
Weapon Law	151	125	21	297	23.0%

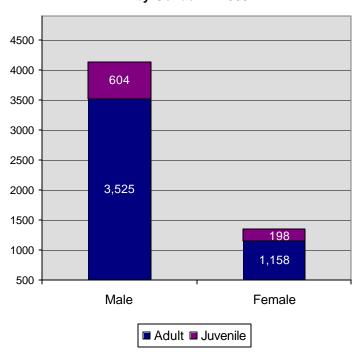
Adult Drug/Narcotic Arrests 5 Year Trend



Juvenile Drug/Narcotics Arrests 5 Year Trend



Drug/Narcotic Arrests by Gender in 2005



Drugs Seized in Idaho

Type of Drug	2005 Measurements *	2004 Measurements *
"Crack"	20.9 grams; 2.31 lbs.	115.2 grams
Cocaine	7.6 lbs; 2.4 fluid oz	1,964.4 grams
Hashish	6.5 grams	5 grams
Heroin	382.1 grams; 7 du	1,019.9 grams
Marijuana	157.6 lbs.; 3,720 plants	933.2 lbs.; 1,348 plants
LSD	100 grams	25 grams
Amphetamines &		
Methamphetamines	49.8 lbs.; .26.2 fluid oz	86.4 lbs.; .5 gallons; 210 du
Morphine	2.2 lbs.; 3.0 milliliters; 63 du	18.3 grams; 41 du
Opium	120.7 grams	1.6 grams; 2 du
PCP	0 seized	0 seized
Barbituates	40 grams; 20 du	27.4 grams; 60 du
Other Hallucinogens	2.2 lbs.	24.1 lbs.; 98 du
Other Narcotics	256.7 grams; 3 fluid oz	140.6 grams; 250 milliliters; 3,954 du
Other Stimulants	1.0 lbs.; 75 du	186.3 grams; 140 du
Other Depressants	0.7 grams; 59.5 du	10 grams; 206 du
Other Drugs 382.6 grams; 10 milliliters; 2,524 du		234.2 grams; 180 milliliters; 4,762 du
Unknown Drug Type	1.9 lbs.; 200 milliliters; 727.2 du	3.4 lbs.; 1,039 du

^{*} du represents dosage units.

Drug Equipment Violations

Definition

 The unlawful manufacture, sale, purchase, possession, or transportation of equipment or devices utilized in preparing and/or using drugs or narcotics -

Drug Equipment Violations

Offenses Reported 6,009
Change from 2004
Rate per 100,000*
421.4
Total Arrests 2,655

This offense includes the operation of "meth labs." Seized materials used to produce any illegal controlled substance would be classified under drug equipment violation.

Estimated Value of Drug Equipment Seized	
2001	\$ 194,363
2002	127,308
2003	74,964
2004	92,975
2005	65,833

Type of Criminal Ac	tivity
<u>Activity</u>	<u>Distribution</u>
Possessing/Concealing	86.6
Using/Consuming	13.0
Cultivating/Manufacturing	0.3
Distributing/Selling	0.5
Transporting/Importing	0.8
Operating/Promoting	0.1
Buying/Receiving	0.2

60.1% of drug equipment incidents indicated suspect(s) used alcohol and/or drugs during commission of crime.

Arrestee Information				
	Ac	lult	Juv	enile
Race	Male	Female	Male	Female
White	1,613	595	230	72
Black	15	3	1	0
Indian	24	13	7	3
Asian	4	0	1	1
Unknown	45	15	8	5
Ethnicity				
Non Hispanic	1,450	561	215	73
Hispanic	180	38	22	0
Unknown	71	27	10	8

12.4% of drug equipment arrestees were juveniles.

Gambling Offenses

Definition

- Unlawfully bet or wager money or something else of value; assist, promote, or operate a game
of chance for money or some other stakes; possess or transmit wagering information;
manufacture, sell, purchase, possess, or transport gambling equipment, devices, or goods;
or tamper with the outcome of a sporting event or contest to gain a gambling advantage -

Gambling Offenses

Offenses Reported 9
Change from 2004
Rate per 100,000*
O.4
Total Arrests 1

Gambling Offenses by Cat	tegory
Classification	Reported
Operating/Promoting/Assisting	3
Gambling Equipment	2

* Adjusted population base: 1,425,914.

Pornography/Obscene Material

Definition

- The violation of laws or ordinances prohibiting the manufacturing, publishing, sale, purchase, or possession of sexually explicit material, i.e., literature, photographs, etc. -

Pornography/Obscene Material Offenses Reported 48 Change from 2004 45.5% Rate per 100,000* 3.4 Total Arrests 11

18.8% of pornography/obscene material incidents were classified as computer crime.

	Type of Criminal Activity			
	<u>Activity</u>	Distribution		
	Possessing/Concealing	50.0		
	Distributing/Selling	14.6		
	Exploiting Children	22.9		
	Using/Consuming	12.5		
	Cultivating/Manufacturing	2.1		
	Operating/Promoting	4.2		
	Buying/Receiving	2.1		
	Transporting	4.2		
ļ				

Arrestee Information					
	Adult		Juv	Juvenile	
<u>Race</u>	Male	Female	Male	Female	
White	8	3	0	0	
Black	0	0	0	0	
Indian	0	0	0	0	
Asian	0	0	0	0	
Unknown	0	0	0	0	
Ethnicity					
Non Hispanic	8	3	0	0	
Hispanic	0	0	0	0	
Unknown	0	0	0	0	

Prostitution Offenses

Definition

- To unlawfully engage in or promote sexual activities for profit -

Prostitution Offenses

Offenses Reported	8
Change from 2004	-20.0%
Rate per 100,000*	0.6
Total Arrests	4

These offenses are categorized under two types of criminal activity: 1) Prostitution, which is to unlawfully engage in sexual relations for profit. 2) Assisting/promoting prostitution, which is defined as to solicit customers or transport persons for prostitution purposes; to own, manage, or operate a dwelling or other establishment for the purpose of providing a place where prostitution is performed; or to otherwise assist or promote prostitution.

Prostitution Offenses	by Category
Classification	<u>Reported</u>
Prostitution	5
Assisting/Promote	3

Arrestee Information					
	Adult		Juv	Juvenile	
Race	Male	Female	Male	Female	
White	4	0	0	0	
Black	0	0	0	0	
Indian	0	0	0	0	
Asian	0	0	0	0	
Unknown	0	0	0	0	
Ethnicity					
Non Hispanic	4	0	0	0	
Hispanic	0	0	0	0	
Unknown	0	0	0	0	

^{*} Adjusted population base: 1,425,914.

Weapon Law Violations

Definition

- The violation of laws or ordinances prohibiting the manufacturing, sale, purchase, transportation, possession, concealment, or use of firearms, cutting instruments, explosives, incendiary devices, or other deadly weapons -

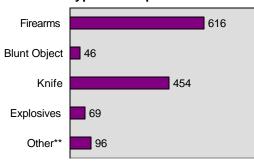
Weapon Law Violations Offenses Reported 1,291 Change from 2004 -6.8%

Change from 2004 -6.8% Rate per 100,000* 90.5 Total Arrests 590

48.1% of the weapons identified in weapon law violations were firearms, of which 15% were classified as automatic.

32.5% of weapon law violation arrestees were juveniles.

Weapons Law Violations by Type of Weapon in 2005

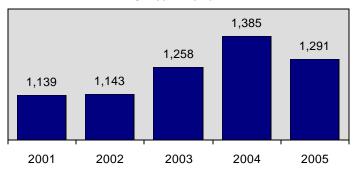


Type of Criminal Activity				
Activity	<u>Distribution</u>			
Possessing/Concealing	78.2			
Using/Consuming	22.3			
Operating/Promoting	1.6			
Transporting/Importing	1.1			
Cultivating/Manufacturing	0.2			
Distributing/Selling	0.2			
Buying/Receiving	0.1			

Weapon Law Arrests by Age in 2005

Arrestee Information					
	Adult		Juv	Juvenile	
Race	Male	Female	Male	Female	
White	348	28	165	18	
Black	4	0	1	1	
Indian	9	1	4	0	
Asian	0	0	1	0	
Unknown	8	0	2	0	
Ethnicity					
Non Hispanic	293	28	148	16	
Hispanic	63	1	18	2	
Unknown	13	0	7	1	
Age Unknown: 0					

Weapon Law Violations 5 Year Trend



^{*} Adjusted population base: 1,425,914. **Other excludes personal (hand, fist, feet, etc.) weapon.