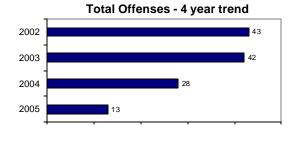
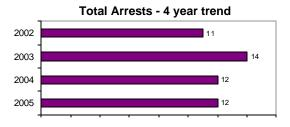
Challis Police Department

Population: 875 County: Custer

	_		Offe	enses	Arre	ests
		Group "A" Offenses	# Reported	# Cleared	Adult	Juvenile
		Murder	0	0	0	0
Offense Overview		Negligent Manslaughter	0	0	0	0
 Offense total 	13	Forcible Rape	0	0	0	0
% change from 2004	23.1	Robbery	0	0	0	0
 # of cleared offenses 	3	Aggravated Assault	0	0	0	0
 Percent cleared 	23.1	Burglary	1	0	0	0
		Larceny	3	0	0	0
 Group "A" Crime Rate 		Motor Vehicle Theft	0	0	0	0
per 100,000 population	1485.7	Arson	0	0	0	0
		Simple Assault	3	2	2	0
 Summary based reporting 		Intimidation	1	0	0	0
crime rate per 100,000		Bribery	0	0	0	0
population is calculated		Counterfeiting/Forgery	0	0	0	0
for other state crime		Vandalism	5	1	0	1
comparisons only.	457.1	Drug/Narcotics	0	0	0	0
		Drug Equipment	0	0	0	0
		Embezzlement	0	0	0	0
		Extortion/Blackmail	0	0	0	0
Arrest Overview		Fraud	0	0	0	0
 Arrest total 	12	Gambling	0	0	0	0
% change from 2004	0.0	Kidnaping	0	0	0	0
 Adult arrest total 	3	Pornography	0	0	0	0
 Juvenile arrest total 	9	Prostitution	0	0	0	0
		Forcible Sodomy	0	0	0	0
 Arrest Rate per 		Sexual Assault w/Object	0	0	0	0
100,000 population	1371.4	Forcible Fondling	0	0	0	0
		Incest	0	O	0	0
		Statutory Rape	0	0	0	0
		Stolen Property	0	0	0	0
		Weapon Law Violation	0	0	0	0
		Total Group "A"	13	3	2	1





Agency/County Information

	Arrests		
Group "B" Arrests	Adult	Juvenile	
Bad Checks	0	0	
Curfew/Vagrancy	0	0	
Disorderly Conduct	0	0	
DUI	0	0	
Drunkenness	0	0	
Family Offense-nonviolent	0	0	
Liquor Law Violation	1	4	
Peeping Tom	0	0	
Runaways	0	0	
Trespass	0	0	
All Other Offenses	0	4	
Total Group "B"	1	8	

Custer County Sheriff

Population: 3,345 County: Custer

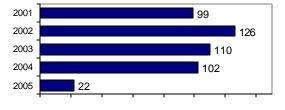
Arrests

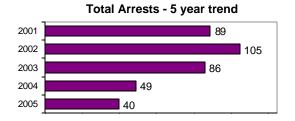
Offenses

		Group "A" Offenses	# Reported	# Cleared	Adult	Juvenile
		Murder	0	0	0	0
Offense Overview		Negligent Manslaughter	0	0	0	0
 Offense total 	22	Forcible Rape	0	0	0	0
% change from 2004	-78.4	Robbery	0	0	0	0
 # of cleared offenses 	4	Aggravated Assault	0	0	0	0
 Percent cleared 	18.2	Burglary	1	0	0	0
		Larceny	4	1	0	1
 Group "A" Crime Rate 		Motor Vehicle Theft	2	0	0	0
per 100,000 population	657.7	Arson	0	0	0	0
		Simple Assault	3	1	1	0
 Summary based reporting 		Intimidation	7	1	1	0
crime rate per 100,000		Bribery	0	0	0	0
population is calculated		Counterfeiting/Forgery	1	0	0	0
for other state crime		Vandalism	2	0	0	0
comparisons only.	209.3	Drug/Narcotics	0	0	0	0
		Drug Equipment	0	0	0	0
		Embezzlement	1	1	1	0
		Extortion/Blackmail	0	0	0	0
Arrest Overview		Fraud	0	0	0	0
 Arrest total 	40	Gambling	0	0	0	0
 % change from 2004 	-18.4	Kidnaping	0	0	0	0
 Adult arrest total 	25	Pornography	0	0	0	0
 Juvenile arrest total 	15	Prostitution	0	0	0	0
		Forcible Sodomy	0	0	0	0
 Arrest Rate per 		Sexual Assault w/Object	0	0	0	0
100,000 population	1195.8	Forcible Fondling	1	0	0	0
		Incest	0	0	0	0
		Statutory Rape	0	0	0	0
		Stolen Property	0	0	0	0
		Weapon Law Violation	0	0	0	0

Total Group "A"

Total Offenses - 5 year trend





	Arrests		
Group "B" Arrests	Adult	Juvenile	
Bad Checks	0	0	
Curfew/Vagrancy	0	0	
Disorderly Conduct	0	0	
DUI	6	1	
Drunkenness	0	0	
Family Offense-nonviolent	0	0	
Liquor Law Violation	11	10	
Peeping Tom	0	0	
Runaways	0	0	
Trespass	0	0	
All Other Offenses	5	3	
Total Group "B"	22	14	

Custer County Total

Population: 4,220 County: Custer

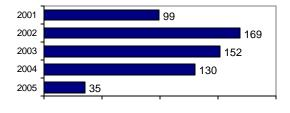
Arrests

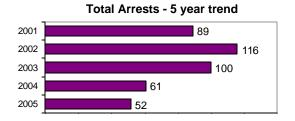
Offenses

		Group "A" Offenses	# Reported	# Cleared	Adult	Juvenile
		Murder	0	0	0	0
Offense Overview		Negligent Manslaughter	0	0	0	0
 Offense total 	35	Forcible Rape	0	0	0	0
% change from 2004	-73.1	Robbery	0	0	0	0
 # of cleared offenses 	7	Aggravated Assault	0	0	0	0
 Percent cleared 	20.0	Burglary	2	0	0	0
		Larceny	7	1	0	1
 Group "A" Crime Rate 		Motor Vehicle Theft	2	0	0	0
per 100,000 population	829.4	Arson	0	0	0	0
		Simple Assault	6	3	3	0
 Summary based reporting 		Intimidation	8	1	1	0
crime rate per 100,000		Bribery	0	0	0	0
population is calculated		Counterfeiting/Forgery	1	0	0	0
for other state crime		Vandalism	7	1	0	1
comparisons only.	260.7	Drug/Narcotics	0	0	0	0
		Drug Equipment	0	0	0	0
		Embezzlement	1	1	1	0
		Extortion/Blackmail	0	0	0	0
Arrest Overview		Fraud	0	0	0	0
 Arrest total 	52	Gambling	0	0	0	0
% change from 2004	-14.8	Kidnaping	0	0	0	0
 Adult arrest total 	28	Pornography	0	0	0	0
 Juvenile arrest total 	24	Prostitution	0	0	0	0
		Forcible Sodomy	0	0	0	0
 Arrest Rate per 		Sexual Assault w/Object	0	0	0	0
100,000 population	1232.2	Forcible Fondling	1	0	0	0
		Incest	0	0	0	0
		Statutory Rape	0	0	0	0
		Stolen Property	0	0	0	0
		Weapon Law Violation	0	0	0	0

Total Group "A"

Total Offenses - 5 year trend





	Arrests		
Group "B" Arrests	Adult	Juvenile	
Bad Checks	0	0	
Curfew/Vagrancy	0	0	
Disorderly Conduct	0	0	
DUI	6	1	
Drunkenness	0	0	
Family Offense-nonviolent	0	0	
Liquor Law Violation	12	14	
Peeping Tom	0	0	
Runaways	0	0	
Trespass	0	0	
All Other Offenses	5	7	
Total Group "B"	23	22	