Mountain Home Police Department

Population: 11,721 County: Elmore

Offense	Overview	

 Offense total 	1,090
% change from 2004	-11.3
# of cleared offenses	401
 Percent cleared 	36.8

- Group "A" Crime Rate per 100,000 population 9299.5
- Summary based reporting crime rate per 100,000 population is calculated for other state crime comparisons only.
 3916.0


Arrest Overview

•	Arrest total	562
•	% change from 2004	-17.0
•	Adult arrest total	402
•	Juvenile arrest total	160

• Arrest Rate per 100,000 population 4794.8

	Offe	enses	Arr	ests
Group "A" Offenses	# Reported	# Cleared	Adult	Juvenile
Murder	1	1	1	0
Negligent Manslaughter	0	0	0	0
Forcible Rape	5	3	2	0
Robbery	1	0	0	0
Aggravated Assault	50	29	18	3
Burglary	58	8	3	4
Larceny	317	93	21	44
Motor Vehicle Theft	23	6	1	1
Arson	4	3	1	3
Simple Assault	156	98	42	6
Intimidation	55	21	1	0
Bribery	0	0	0	0
Counterfeiting/Forgery	22	9	3	0
Vandalism	228	49	4	2
Drug/Narcotics	41	28	28	0
Drug Equipment	40	29	10	2
Embezzlement	7	3	1	0
Extortion/Blackmail	0	0	0	0
Fraud	39	5	2	0
Gambling	0	0	0	0
Kidnaping	1	0	0	0
Pornography	0	0	0	0
Prostitution	0	0	0	0
Forcible Sodomy	0	0	0	0
Sexual Assault w/Object	0	0	0	0
Forcible Fondling	13	5	0	1
Incest	0	0	0	0
Statutory Rape	3	0	0	0
Stolen Property	12	3	2	1
Weapon Law Violation	14	8	3	2
Total Group "A"	1,090	401	143	69

Total Offenses - 5 year trend



Total Arrests - 5 year trend



	Arrests		
Group "B" Arrests	Adult	Juvenile	
Bad Checks	1	0	
Curfew/Vagrancy	2	29	
Disorderly Conduct	8	2	
DUI	64	1	
Drunkenness	0	0	
Family Offense-nonviolent	13	0	
Liquor Law Violation	27	22	
Peeping Tom	0	0	
Runaways	0	16	
Trespass	7	1	
All Other Offenses	137	20	
Total Group "B"	259	91	

Elmore County Sheriff

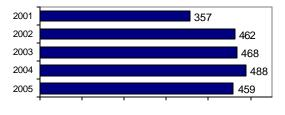
Population: 17,900 County: Elmore

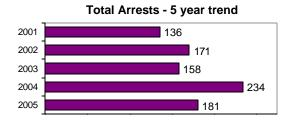
Arrests

Offenses

		Group "A" Offenses	# Reported	# Cleared	Adult	Juvenile
		Murder	0	0	0	0
Offense Overview		Negligent Manslaughter	0	0	0	0
 Offense total 	459	Forcible Rape	2	1	0	0
% change from 2004	-5.9	Robbery	1	1	0	0
 # of cleared offenses 	136	Aggravated Assault	16	6	1	0
 Percent cleared 	29.6	Burglary	36	5	5	0
		Larceny	102	7	3	1
 Group "A" Crime Rate 		Motor Vehicle Theft	23	6	2	0
per 100,000 population	2564.2	Arson	2	0	0	0
		Simple Assault	72	33	27	0
 Summary based reporting 		Intimidation	6	2	2	0
crime rate per 100,000		Bribery	0	0	0	0
population is calculated		Counterfeiting/Forgery	8	0	0	0
for other state crime		Vandalism	90	9	2	0
comparisons only.	1016.8	Drug/Narcotics	26	24	26	1
		Drug Equipment	27	25	11	0
		Embezzlement	0	0	0	0
		Extortion/Blackmail	0	0	0	0
Arrest Overview		Fraud	22	1	1	0
 Arrest total 	181	Gambling	0	0	0	0
% change from 2004	-22.6	Kidnaping	3	3	2	0
 Adult arrest total 	169	Pornography	1	1	0	0
 Juvenile arrest total 	12	Prostitution	0	0	0	0
		Forcible Sodomy	0	0	0	0
 Arrest Rate per 		Sexual Assault w/Object	0	0	0	0
100,000 population	1011.2	Forcible Fondling	7	4	2	0
		Incest	0	0	0	0
		Statutory Rape	2 5	0	0	0
		Stolen Property	5	4	4	0
		Weapon Law Violation	8	4	1	0
		Total Group "A"	459	136	89	2

Total Offenses - 5 year trend





	Arrests		
Group "B" Arrests	Adult	Juvenile	
Bad Checks	0	0	
Curfew/Vagrancy	0	0	
Disorderly Conduct	5	0	
DUI	31	1	
Drunkenness	0	0	
Family Offense-nonviolent	0	0	
Liquor Law Violation	8	2	
Peeping Tom	0	0	
Runaways	0	4	
Trespass	1	0	
All Other Offenses	35	3	
Total Group "B"	80	10	

Elmore County Total

Population: 29,621 County: Elmore

Offense Overview Offense total Market	1,549 -9.8
J	• • • • • • • • • • • • • • • • • • • •
• # of cleared offenses	537
Percent cleared	34.7
 Group "A" Crime Rate 	
per 100,000 population	5229.4
 Summary based reporting 	
crime rate per 100.000	
population is calculated	
for other state crime	
comparisons only.	2164.0
companisons only.	Z 107.0

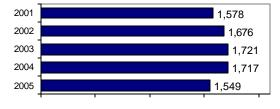
Arrest	Overview

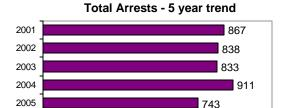
est total	743
change from 2004	-18.4
ult arrest total	571
enile arrest total	172
	est total change from 2004 ult arrest total renile arrest total

• Arrest Rate per 100,000 population 2508.4

	Offe	enses	Arre	ests
Group "A" Offenses	# Reported	# Cleared	Adult	Juvenile
Murder	1	1	1	0
Negligent Manslaughter	0	0	0	0
Forcible Rape	7	4	2	0
Robbery	2	1	0	0
Aggravated Assault	66	35	19	3
Burglary	94	13	8	4
Larceny	419	100	24	45
Motor Vehicle Theft	46	12	3	1
Arson	6	3	1	3
Simple Assault	228	131	69	6
Intimidation	61	23	3	0
Bribery	0	0	0	0
Counterfeiting/Forgery	30	9	3	0
Vandalism	318	58	6	2
Drug/Narcotics	67	52	54	1
Drug Equipment	67	54	21	2
Embezzlement	7	3	1	0
Extortion/Blackmail	0	0	0	0
Fraud	61	6	3	0
Gambling	0	0	0	0
Kidnaping	4	3	2	0
Pornography	1	1	0	0
Prostitution	0	0	0	0
Forcible Sodomy	0	0	0	0
Sexual Assault w/Object	0	0	0	0
Forcible Fondling	20	9	2	1
Incest	0	0	0	0
Statutory Rape	5	0	0	0
Stolen Property	17	7	6	1
Weapon Law Violation	22	12	4	2
Total Group "A"	1,549	537	232	71

Total Offenses - 5 year trend





Agency/County Information

	Arrests		
Group "B" Arrests	Adult	Juvenile	
Bad Checks	1	0	
Curfew/Vagrancy	2	29	
Disorderly Conduct	13	2	
DUI	95	2	
Drunkenness	0	0	
Family Offense-nonviolent	13	0	
Liquor Law Violation	35	24	
Peeping Tom	0	0	
Runaways	0	20	
Trespass	8	1	
All Other Offenses	172	23	
Total Group "B"	339	101	