# **Gooding Police Department**

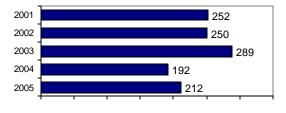
Population: 3,398 County: Gooding

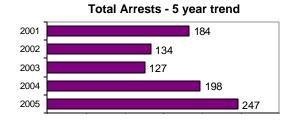
Arrests

Offenses

		Group "A" Offenses	# Reported	# Cleared	Adult	Juvenile
		Murder	0	0	0	0
Offense Overview		Negligent Manslaughter	0	0	0	0
<ul> <li>Offense total</li> </ul>	212	Forcible Rape	5	2	1	0
<ul> <li>% change from 2004</li> </ul>	10.4	Robbery	1	0	0	0
<ul> <li># of cleared offenses</li> </ul>	78	Aggravated Assault	4	2	2	0
<ul> <li>Percent cleared</li> </ul>	36.8	Burglary	1	1	1	0
		Larceny	43	9	4	6
<ul> <li>Group "A" Crime Rate</li> </ul>		Motor Vehicle Theft	6	2	1	2
per 100,000 population	6239.0	Arson	0	0	0	0
		Simple Assault	73	35	27	8
<ul> <li>Summary based reporting</li> </ul>		Intimidation	2	0	1	0
crime rate per 100,000		Bribery	0	0	0	0
population is calculated		Counterfeiting/Forgery	1	0	0	0
for other state crime		Vandalism	37	4	1	3
comparisons only.	1765.7	Drug/Narcotics	13	11	9	3
		Drug Equipment	7	6	4	0
		Embezzlement	0	0	0	0
		Extortion/Blackmail	0	0	0	0
Arrest Overview		Fraud	7	1	0	1
<ul> <li>Arrest total</li> </ul>	247	Gambling	0	0	0	0
<ul><li>% change from 2004</li></ul>	24.7	Kidnaping	5	2	2	0
<ul> <li>Adult arrest total</li> </ul>	193	Pornography	0	0	0	0
<ul> <li>Juvenile arrest total</li> </ul>	54	Prostitution	0	0	0	0
		Forcible Sodomy	0	0	0	0
<ul> <li>Arrest Rate per</li> </ul>		Sexual Assault w/Object	0	0	0	0
100,000 population	7269.0	Forcible Fondling	4	1	1	1
		Incest	0	0	0	0
		Statutory Rape	0	0	0	0
		Stolen Property	0	0	0	0
		Weapon Law Violation	3	2	2	0
		Total Group "A"	212	78	56	24

### Total Offenses - 5 year trend



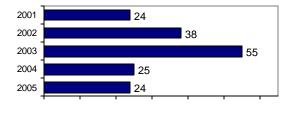


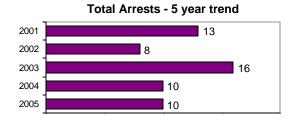
	Arrests		
Group "B" Arrests	Adult	Juvenile	
Bad Checks	0	0	
Curfew/Vagrancy	0	0	
Disorderly Conduct	7	1	
DUI	27	0	
Drunkenness	1	0	
Family Offense-nonviolent	0	0	
Liquor Law Violation	4	3	
Peeping Tom	0	0	
Runaways	0	0	
Trespass	1	0	
All Other Offenses	97	26	
Total Group "B"	137	30	

# **Hagerman Police Department**

Population: 864
County: Gooding

		•			_	
			Offe	enses		ests
		Group "A" Offenses	# Reported	# Cleared	Adult	Juvenile
		Murder	0	0	0	0
Offense Overview		Negligent Manslaughter	0	0	0	0
<ul> <li>Offense total</li> </ul>	24	Forcible Rape	0	0	0	0
<ul><li>% change from 2004</li></ul>	-4.0	Robbery	0	0	0	0
<ul><li># of cleared offenses</li></ul>	10	Aggravated Assault	0	0	0	0
<ul> <li>Percent cleared</li> </ul>	41.7	Burglary	5	0	0	0
		Larceny	1	0	0	0
<ul> <li>Group "A" Crime Rate</li> </ul>		Motor Vehicle Theft	0	0	0	0
per 100,000 population	2777.8	Arson	0	0	0	_
		Simple Assault	7	4	5	0
<ul> <li>Summary based reporting</li> </ul>		Intimidation	0	0	0	0
crime rate per 100,000		Bribery	0	0	0	0
population is calculated		Counterfeiting/Forgery	0	0	0	0
for other state crime		Vandalism	4	0	0	0
comparisons only.	694.4	Drug/Narcotics	3	3	3	0
		Drug Equipment	4	3	1	0
		Embezzlement	0	0	0	0
		Extortion/Blackmail	0	0	0	0
Arrest Overview		Fraud	0	0	0	0
<ul> <li>Arrest total</li> </ul>	10	Gambling	0	0	0	0
<ul><li>% change from 2004</li></ul>	0.0	Kidnaping	0	0	0	0
<ul> <li>Adult arrest total</li> </ul>	10	Pornography	0	0	0	0
<ul> <li>Juvenile arrest total</li> </ul>	0	Prostitution	0	0	0	0
		Forcible Sodomy	0	0	0	0
<ul> <li>Arrest Rate per</li> </ul>		Sexual Assault w/Object	0	0	0	0
100,000 population	1157.4	Forcible Fondling	0	0	0	0
		Incest	0	0	0	0
		Statutory Rape	0	0	0	0
		Stolen Property	0	0	0	0
		Weapon Law Violation	0	0	0	0
		Total Group "A"	24	10	9	0



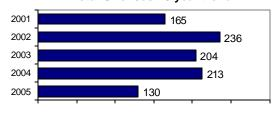


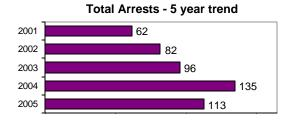
	Arrests		
Group "B" Arrests	Adult	Juvenile	
Bad Checks	0	0	
Curfew/Vagrancy	0	0	
Disorderly Conduct	0	0	
DUI	1	0	
Drunkenness	0	0	
Family Offense-nonviolent	0	0	
Liquor Law Violation	0	0	
Peeping Tom	0	0	
Runaways	0	0	
Trespass	0	0	
All Other Offenses	0	0	
Total Group "B"	1	0	

# **Wendell Police Department**

Population: 2.412 County: Gooding

	_		Offe	enses	Arr	ests
		Group "A" Offenses	# Reported	# Cleared	Adult	Juvenile
		Murder	0	0	0	0
Offense Overview		Negligent Manslaughter	0	0	0	0
<ul> <li>Offense total</li> </ul>	130	Forcible Rape	2	1	1	0
<ul><li>% change from 2004</li></ul>	-39.0	Robbery	0	0	0	0
<ul> <li># of cleared offenses</li> </ul>	43	Aggravated Assault	8	4	4	0
<ul> <li>Percent cleared</li> </ul>	33.1	Burglary	4	0	1	0
		Larceny	28	3	2	0
<ul> <li>Group "A" Crime Rate</li> </ul>		Motor Vehicle Theft	4	0	0	0
per 100,000 population	5389.7	Arson	0	0	0	0
		Simple Assault	19	9	5	0
<ul> <li>Summary based reporting</li> </ul>		Intimidation	10	3	2	0
crime rate per 100,000		Bribery	0	0	0	0
population is calculated		Counterfeiting/Forgery	7	4	4	0
for other state crime		Vandalism	22	2	0	0
comparisons only.	1907.1	Drug/Narcotics	6	6	6	0
		Drug Equipment	5	4	1	0
		Embezzlement	0	0	0	0
		Extortion/Blackmail	0	0	0	0
Arrest Overview		Fraud	8	3	2	0
<ul> <li>Arrest total</li> </ul>	113	Gambling	0	0	0	0
<ul><li>% change from 2004</li></ul>	-16.3	Kidnaping	1	1	1	0
<ul> <li>Adult arrest total</li> </ul>	98	Pornography	0	0	0	0
<ul> <li>Juvenile arrest total</li> </ul>	15	Prostitution	0	0	0	0
		Forcible Sodomy	0	0	0	0
<ul> <li>Arrest Rate per</li> </ul>		Sexual Assault w/Object	0	0	0	0
100,000 population	4684.9	Forcible Fondling	1	1	1	0
		Incest	0	0	0	0
		Statutory Rape	2	0	0	0
		Stolen Property	1	0	0	0
		Weapon Law Violation	2	2	1	0
		Total Group "A"	130	43	31	0



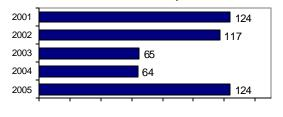


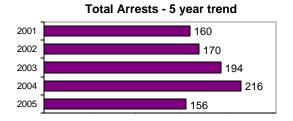
	Arrests		
Group "B" Arrests	Adult	Juvenile	
Bad Checks	1	0	
Curfew/Vagrancy	0	0	
Disorderly Conduct	2	0	
DUI	25	0	
Drunkenness	1	0	
Family Offense-nonviolent	0	0	
Liquor Law Violation	8	3	
Peeping Tom	0	0	
Runaways	0	0	
Trespass	1	0	
All Other Offenses	29	12	
Total Group "B"	67	15	

# **Gooding County Sheriff**

Population: 8,041 County: Gooding

0						
			Offe	enses	Arr	ests
		Group "A" Offenses	# Reported	# Cleared	Adult	Juvenile
		Murder	0	0	0	0
Offense Overview		Negligent Manslaughter	0	0	0	0
<ul> <li>Offense total</li> </ul>	124	Forcible Rape	2	0	0	0
<ul><li>% change from 2004</li></ul>	93.8	Robbery	1	0	3	2
<ul> <li># of cleared offenses</li> </ul>	51	Aggravated Assault	7	5	5	1
<ul> <li>Percent cleared</li> </ul>	41.1	Burglary	0	0	0	0
		Larceny	25	6	5	1
<ul> <li>Group "A" Crime Rate</li> </ul>		Motor Vehicle Theft	9	4	1	2
per 100,000 population	1542.1	Arson	1	1	0	1
		Simple Assault	38	17	18	1
<ul> <li>Summary based reporting</li> </ul>		Intimidation	1	0	0	0
crime rate per 100,000		Bribery	0	0	0	0
population is calculated		Counterfeiting/Forgery	0	0	0	0
for other state crime		Vandalism	9	4	3	1
comparisons only.	559.6	Drug/Narcotics	6	4	3	0
		Drug Equipment	11	8	3	1
		Embezzlement	0	0	0	0
		Extortion/Blackmail	0	0	0	0
Arrest Overview		Fraud	3	0	0	0
<ul> <li>Arrest total</li> </ul>	156	Gambling	0	0	0	0
<ul><li>% change from 2004</li></ul>	-27.8	Kidnaping	0	0	0	0
<ul> <li>Adult arrest total</li> </ul>	138	Pornography	0	0	0	0
<ul> <li>Juvenile arrest total</li> </ul>	18	Prostitution	0	0	0	0
		Forcible Sodomy	0	0	0	0
<ul> <li>Arrest Rate per</li> </ul>		Sexual Assault w/Object	0	0	0	0
100,000 population	1940.1	Forcible Fondling	10	2	2	0
		Incest	0	0	0	0
		Statutory Rape	0	0	0	0
		Stolen Property	0	0	0	0
		Weapon Law Violation	1	0	0	0
		Total Group "A"	124	51	43	10





	Arrests		
Group "B" Arrests	Adult	Juvenile	
Bad Checks	0	0	
Curfew/Vagrancy	1	0	
Disorderly Conduct	3	0	
DUI	35	3	
Drunkenness	0	0	
Family Offense-nonviolent	1	0	
Liquor Law Violation	4	3	
Peeping Tom	0	0	
Runaways	0	0	
Trespass	0	0	
All Other Offenses	51	2	
Total Group "B"	95	8	

Group "A" Offenses

Aggravated Assault

Forcible Rape

Negligent Manslaughter

Murder

Robbery

Prostitution

Incest

Forcible Sodomy

Forcible Fondling

Statutory Rape

Stolen Property

Total Group "A"

Sexual Assault w/Object

Weapon Law Violation

# **Gooding County Total**

Population: 14,715 County: Gooding

Adult

Arrests

Juvenile

Offenses

# Cleared

# Reported

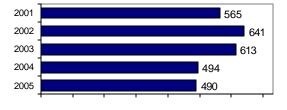
Offense Overview	
Offense total	490
<ul><li>% change from 2004</li></ul>	-0.8
<ul> <li># of cleared offenses</li> </ul>	182
<ul> <li>Percent cleared</li> </ul>	37.1
Group "A" Crime Rate per 100,000 population	3329.9
<ul> <li>Summary based reporting crime rate per 100,000 population is calculated for other state crime</li> </ul>	
comparisons only.	1066.9

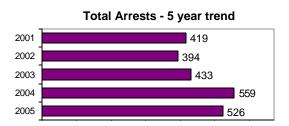
Burglary	10	1	
Larceny	97	18	
Motor Vehicle Theft	19	6	
Arson	1	1	
Simple Assault	137	65	
Intimidation	13	3	
Bribery	0	0	
Counterfeiting/Forgery	8	4	
Vandalism	72	10	
Drug/Narcotics	28	24	
Drug Equipment	27	21	
Embezzlement	0	0	
Extortion/Blackmail	0	0	
Fraud	18	4	
Gambling	0	0	
Kidnaping	6	3	
Pornography	0	0	

#### **Arrest Overview**

<ul> <li>Arrest total</li> </ul>	526
<ul><li>% change from 2004</li></ul>	-5.9
<ul> <li>Adult arrest total</li> </ul>	439
<ul> <li>Juvenile arrest total</li> </ul>	87

• Arrest Rate per 100,000 population 3574.6





	Arrests		
Group "B" Arrests	Adult	Juvenile	
Bad Checks	1	0	
Curfew/Vagrancy	1	0	
Disorderly Conduct	12	1	
DUI	88	3	
Drunkenness	2	0	
Family Offense-nonviolent	1	0	
Liquor Law Violation	16	9	
Peeping Tom	0	0	
Runaways	0	0	
Trespass	2	0	
All Other Offenses	177	40	
Total Group "B"	300	53	