Cottonwood Police Department

Population: 1,054 County: Idaho

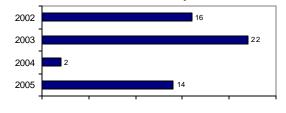
Arrests

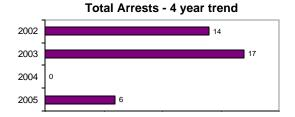
Offenses

		Group "A" Offenses	# Reported	# Cleared	Adult	Juvenile
		Murder	0	0	0	0
Offense Overview		Negligent Manslaughter	0	0	0	0
 Offense total 	14	Forcible Rape	1	1	0	0
% change from 2004	600.0	Robbery	0	0	0	0
 # of cleared offenses 	7	Aggravated Assault	0	0	0	0
 Percent cleared 	50.0	Burglary	1	0	0	0
		Larceny	4	1	0	0
 Group "A" Crime Rate 		Motor Vehicle Theft	0	0	0	0
per 100,000 population	1328.3	Arson	1	0	0	0
		Simple Assault	0	0	0	0
 Summary based reporting 		Intimidation	1	1	1	0
crime rate per 100,000		Bribery	0	0	0	0
population is calculated		Counterfeiting/Forgery	0	0	0	0
for other state crime		Vandalism	2	1	1	0
comparisons only.	664.1	Drug/Narcotics	1	0	0	0
		Drug Equipment	0	0	0	0
		Embezzlement	0	0	0	0
		Extortion/Blackmail	0	0	0	0
Arrest Overview		Fraud	1	1	1	0
 Arrest total 	6	Gambling	0	0	0	0
% change from 2004	300.0	Kidnaping	0	0	0	0
 Adult arrest total 	5	Pornography	0	0	0	0
 Juvenile arrest total 	1	Prostitution	0	0	0	0
		Forcible Sodomy	0	0	0	0
 Arrest Rate per 		Sexual Assault w/Object	0	0	0	0
100,000 population	569.3	Forcible Fondling	0	0	0	0
		Incest	0	0	0	0
		Statutory Rape	2	2	0	0
		Stolen Property	0	0	0	0
		Weapon Law Violation	0	0	0	0
		IT (I O A	4.4	_		

Total Group "A"

Total Offenses - 4 year trend





	Arrests		
Group "B" Arrests	Adult	Juvenile	
Bad Checks	0	0	
Curfew/Vagrancy	0	0	
Disorderly Conduct	1	0	
DUI	0	0	
Drunkenness	0	0	
Family Offense-nonviolent	0	0	
Liquor Law Violation	0	0	
Peeping Tom	0	0	
Runaways	0	0	
Trespass	0	0	
All Other Offenses	1	1	
Total Group "B"	2	1	

Grangeville Police Department

Population: 3,237 County: Idaho

 Offense total 	374
% change from 2004	-5.1
 # of cleared offenses 	210
 Percent cleared 	56.1

- Group "A" Crime Rate per 100,000 population 11553.9
- Summary based reporting crime rate per 100,000 population is calculated for other state crime comparisons only.
 3738.0

Arrest Overview

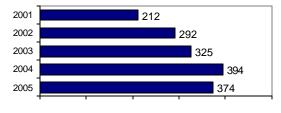
Offense Overview

453
-4.4
314
139

Arrest Rate per 100,000 population 13994.4

	Offenses		Arrests	
Group "A" Offenses	# Reported	# Cleared	Adult	Juvenile
Murder	0	0	0	0
Negligent Manslaughter	0	0	0	0
Forcible Rape	2	1	0	1
Robbery	0	0	0	0
Aggravated Assault	8	7	7	1
Burglary	12	4	0	3
Larceny	90	35	9	16
Motor Vehicle Theft	8	5	4	3
Arson	1	0	0	0
Simple Assault	119	88	70	24
Intimidation	7	4	0	0
Bribery	0	0	0	0
Counterfeiting/Forgery	5	3	2	0
Vandalism	77	25	14	16
Drug/Narcotics	7	7	4	2
Drug Equipment	11	10	5	0
Embezzlement	0	0	1	0
Extortion/Blackmail	1	1	1	0
Fraud	1	0	0	0
Gambling	0	0	0	0
Kidnaping	6	6	3	1
Pornography	2	2	3	0
Prostitution	0	0	0	0
Forcible Sodomy	0	0	0	0
Sexual Assault w/Object	0	0	0	0
Forcible Fondling	8	5	2	2
Incest	0	0	0	0
Statutory Rape	0	0	0	0
Stolen Property	3	3	1	0
Weapon Law Violation	6	4	2	0
Total Group "A"	374	210	128	69

Total Offenses - 5 year trend



Total Arrests - 5 year trend



	Arrests		
Group "B" Arrests	Adult	Juvenile	
Bad Checks	14	0	
Curfew/Vagrancy	0	12	
Disorderly Conduct	31	24	
DUI	20	3	
Drunkenness	2	0	
Family Offense-nonviolent	4	0	
Liquor Law Violation	16	0 5	
Peeping Tom	0	0	
Runaways	0	2	
Trespass	8	0	
All Other Offenses	91	24	
Total Group "B"	186	70	

Idaho County Sheriff

Population: 11,727 County: Idaho

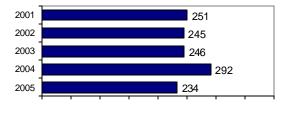
Arrests

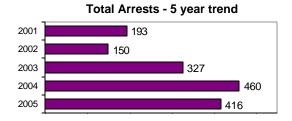
П

Offenses

			One	511303	7111	5313
		Group "A" Offenses	# Reported	# Cleared	Adult	Juvenile
		Murder	0	0	0	0
Offense Overview		Negligent Manslaughter	0	0	0	0
 Offense total 	234	Forcible Rape	0	0	0	0
% change from 2004	-19.9	Robbery	0	0	0	0
 # of cleared offenses 	126	Aggravated Assault	16	15	14	1
 Percent cleared 	53.8	Burglary	16	4	4	0
		Larceny	43	9	5	2
 Group "A" Crime Rate 		Motor Vehicle Theft	6	1	0	2 0
per 100,000 population	1995.4	Arson	1	1	1	0
		Simple Assault	42	31	27	2
 Summary based reporting 		Intimidation	2	1	1	0
crime rate per 100,000		Bribery	0	0	0	0
population is calculated		Counterfeiting/Forgery	0	0	0	0
for other state crime		Vandalism	35	9	4	1
comparisons only.	699.2	Drug/Narcotics	28	22	32	0
		Drug Equipment	27	20	8	2
		Embezzlement	0	0	0	0
		Extortion/Blackmail	0	0	0	0
Arrest Overview		Fraud	2	0	0	0
 Arrest total 	416	Gambling	0	0	0	0
% change from 2004	-9.6	Kidnaping	1	1	2	0
 Adult arrest total 	382	Pornography	0	0	0	0
 Juvenile arrest total 	34	Prostitution	0	0	0	0
		Forcible Sodomy	0	0	0	0
 Arrest Rate per 		Sexual Assault w/Object	0	0	0	0
100,000 population	3547.4	Forcible Fondling	1	1	1	0
		Incest	0	0	0	0
		Statutory Rape	6	4	1	0
		Stolen Property	3	2	2	0
		Weapon Law Violation	5	5	1	0
		Total Group "A"	234	126	103	8

Total Offenses - 5 year trend





	Arrests		
Group "B" Arrests	Adult	Juvenile	
Bad Checks	0	0	
Curfew/Vagrancy	0	0	
Disorderly Conduct	35	0	
DUI	80	3	
Drunkenness	1	0	
Family Offense-nonviolent	0	0	
Liquor Law Violation	43	20	
Peeping Tom	0	0	
Runaways	0	0	
Trespass	7	0	
All Other Offenses	113	3	
Total Group "B"	279	26	

Idaho County Total

Population: 16,018 County: Idaho

Arrests

0

0

0

1

3

Offenses

		Group "A" Offenses	# Reported	# Cleared	Adult	Juvenile
		Murder	0	0	0	0
Offense Overview		Negligent Manslaughter	0	0	0	0
 Offense total 	622	Forcible Rape	3	2	0	1
% change from 2004	-9.6	Robbery	0	0	0	0
# of cleared offenses	343	Aggravated Assault	24	22	21	2
Percent cleared	55.1	Burglary	29	8	4	3
		Larceny	137	45	14	18
 Group "A" Crime Rate 		Motor Vehicle Theft	14	6	4	3
per 100,000 population	3883.1	Arson	3	1	1	0
		Simple Assault	161	119	97	26
 Summary based reporting 		Intimidation	10	6	2	0
crime rate per 100,000		Bribery	0	0	0	0
population is calculated		Counterfeiting/Forgery	5	3	2	0
for other state crime		Vandalism	114	35	19	17
comparisons only.	1311.0	Drug/Narcotics	36	29	36	2
		Drug Equipment	38	30	13	2
		Embezzlement	0	0	1	0
		Extortion/Blackmail	1	1	1	0
Arrest Overview		Fraud	4	1	1	0
 Arrest total 	875	Gambling	0	0	0	0
% change from 2004	-6.3	Kidnaping	7	7	5	1
 Adult arrest total 	701	Pornography	2	2	3	0
 Juvenile arrest total 	174	Prostitution	0	0	0	0
		Forcible Sodomy	0	0	0	0
 Arrest Rate per 		Sexual Assault w/Object	0	0	0	0
100,000 population	5462.6	Forcible Fondling	9	6	3	2
		Incest	0	0	0	0

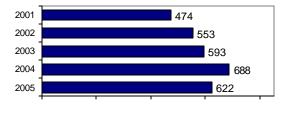
Statutory Rape

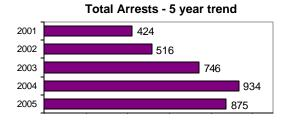
Stolen Property

Total Group "A"

Weapon Law Violation

Total Offenses - 5 year trend





	Arrests		
Group "B" Arrests	Adult	Juvenile	
Bad Checks	14	0	
Curfew/Vagrancy	0	12	
Disorderly Conduct	67	24	
DUI	100	6	
Drunkenness	3	0	
Family Offense-nonviolent	4	0	
Liquor Law Violation	59	25	
Peeping Tom	0	0	
Runaways	0	2	
Trespass	15	0	
All Other Offenses	205	28	
Total Group "B"	467	97	

622