Moscow Police Department

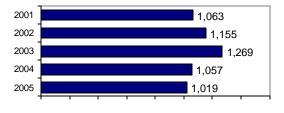
Population: 22,463 County: Latah

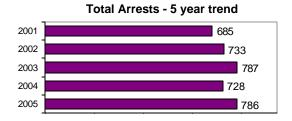
Arrests

Offenses

		Group "A" Offenses	# Reported	# Cleared	Adult	Juvenile
		Murder	0	0	0	0
Offense Overview		Negligent Manslaughter	0	0	0	0
 Offense total 	1,019	Forcible Rape	3	1	0	0
 % change from 2004 	-3.6	Robbery	2	0	0	0
 # of cleared offenses 	289	Aggravated Assault	13	10	8	1
 Percent cleared 	28.4	Burglary	77	17	20	4
		Larceny	436	90	74	18
 Group "A" Crime Rate 		Motor Vehicle Theft	17	1	2	0
per 100,000 population	4536.3	Arson	1	0	0	0
		Simple Assault	82	53	49	2
 Summary based reporting 		Intimidation	0	0	1	0
crime rate per 100,000		Bribery	0	0	0	0
population is calculated		Counterfeiting/Forgery	18	3	1	2
for other state crime		Vandalism	220	19	12	3
comparisons only.	2444.0	Drug/Narcotics	62	47	60	
		Drug Equipment	53	36	15	1
		Embezzlement	4	2	0	0
		Extortion/Blackmail	0	0	0	0
Arrest Overview		Fraud	19	1	0	0
 Arrest total 	786	Gambling	0	0	0	0
% change from 2004	8.0	Kidnaping	0	0	0	0
 Adult arrest total 	714	Pornography	0	0	0	0
 Juvenile arrest total 	72	Prostitution	0	0	0	0
		Forcible Sodomy	0	0	0	0
 Arrest Rate per 		Sexual Assault w/Object	1	1	1	0
100,000 population	3499.1	Forcible Fondling	1	0	0	0
		Incest	0	0	0	0
		Statutory Rape	0	0	0	0
		Stolen Property	0	0	0	0
		Weapon Law Violation	10	8	3	5
		Total Group "A"	1,019	289	246	44

Total Offenses - 5 year trend





	Arrests		
Group "B" Arrests	Adult	Juvenile	
Bad Checks	0	0	
Curfew/Vagrancy	0	0	
Disorderly Conduct	40	0	
DUI	162	2	
Drunkenness	0	0	
Family Offense-nonviolent	0	0	
Liquor Law Violation	218	22	
Peeping Tom	1	0	
Runaways	0	0	
Trespass	7	0	
All Other Offenses	40	4	
Total Group "B"	468	28	

Latah County Sheriff

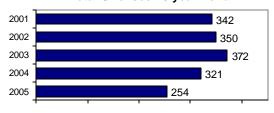
Population: 13,611 County: Latah

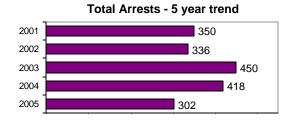
		Group "A" Offenses
		Murder
Offense Overview		Negligent Manslaughter
 Offense total 	254	Forcible Rape
% change from 2004	-20.9	Robbery
 # of cleared offenses 	99	Aggravated Assault
 Percent cleared 	39.0	Burglary
		Larceny
 Group "A" Crime Rate 		Motor Vehicle Theft
per 100,000 population	1866.1	Arson
		Simple Assault
 Summary based reporting 		Intimidation
crime rate per 100,000		Bribery
population is calculated		Counterfeiting/Forgery
for other state crime		Vandalism
comparisons only.	764.1	Drug/Narcotics
		Drug Equipment
		Embezzlement
		Extortion/Blackmail
Arrest Overview		Fraud
 Arrest total 	302	Gambling
% change from 2004	-27.8	Kidnaping
 Adult arrest total 	259	Pornography
 Juvenile arrest total 	43	Prostitution

2218.8

	Offenses		Arrests	
Group "A" Offenses	# Reported	# Cleared	Adult	Juvenile
Murder	0	0	0	0
Negligent Manslaughter	0	0	0	0
Forcible Rape	0	0	0	0
Robbery	0	0	0	0
Aggravated Assault	11	6	5	1
Burglary	37	6	4	5
Larceny	48	3	2	0
Motor Vehicle Theft	6	1	0	0
Arson	2	2	2	0
Simple Assault	34	25	20	7
Intimidation	0	0	0	0
Bribery	0	0	0	0
Counterfeiting/Forgery	0	0	0	0
Vandalism	56	10	7	4
Drug/Narcotics	30	24	19	2
Drug Equipment	27	19	11	0
Embezzlement	0	0	0	0
Extortion/Blackmail	0	0	0	0
Fraud	0	0	0	0
Gambling	0	0	0	0
Kidnaping	0	0	0	0
Pornography	0	0	0	0
Prostitution	0	0	0	0
Forcible Sodomy	0	0	0	0
Sexual Assault w/Object	0	0	0	0
Forcible Fondling	3	3	2	1
Incest	0	0	0	0
Statutory Rape	0	0	0	0
Stolen Property	0	0	0	0
Weapon Law Violation	0	0	0	0
Total Group "A"	254	99	72	20

Total Offenses - 5 year trend





	Arrests		
Group "B" Arrests	Adult	Juvenile	
Bad Checks	11	0	
Curfew/Vagrancy	0	0	
Disorderly Conduct	0	0	
DUI	84	3	
Drunkenness	1	0	
Family Offense-nonviolent	0	0	
Liquor Law Violation	25	9	
Peeping Tom	0	0	
Runaways	0	7	
Trespass	0	0	
All Other Offenses	66	4	
Total Group "B"	187	23	

 Arrest Rate per 100,000 population

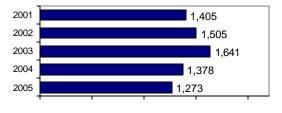
Latah County Total

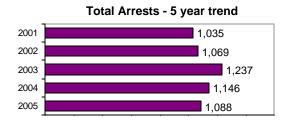
Population: 36,074 County: Latah

		Group "A" Offenses	# Rep
		Murder	
Offense Overview		Negligent Manslaughter	
 Offense total 	1,273	Forcible Rape	
% change from 2004	-7.6	Robbery	
# of cleared offenses	388	Aggravated Assault	
 Percent cleared 	30.5	Burglary	
		Larceny	
 Group "A" Crime Rate 		Motor Vehicle Theft	
per 100,000 population	3528.9	Arson	
		Simple Assault	
 Summary based reporting 		Intimidation	
crime rate per 100,000		Bribery	
population is calculated		Counterfeiting/Forgery	
for other state crime		Vandalism	
comparisons only.	1810.2	Drug/Narcotics	
		Drug Equipment	
		Embezzlement	
		Extortion/Blackmail	
Arrest Overview		Fraud	
 Arrest total 	1,088	Gambling	
% change from 2004	-5.1	Kidnaping	
Adult arrest total	973	Pornography	
 Juvenile arrest total 	115	Prostitution	
		Forcible Sodomy	
Arrest Rate per	00400	Sexual Assault w/Object	
100,000 population	3016.0	Forcible Fondling	
		Incest	
		Statutory Rape	
		Stolen Property	

	Offenses		Arrests	
Group "A" Offenses	# Reported	# Cleared	Adult	Juvenile
Murder	0	0	0	0
Negligent Manslaughter	0	0	0	0
Forcible Rape	3	1	0	0
Robbery	2	0	0	0
Aggravated Assault	24	16	13	2
Burglary	114	23	24	9
Larceny	484	93	76	18
Motor Vehicle Theft	23	2	2	0
Arson	3	2	2	0
Simple Assault	116	78	69	9
Intimidation	0	0	1	0
Bribery	0	0	0	0
Counterfeiting/Forgery	18	3	1	2
Vandalism	276	29	19	7
Drug/Narcotics	92	71	79	10
Drug Equipment	80	55	26	1
Embezzlement	4	2	0	0
Extortion/Blackmail	0	0	0	0
Fraud	19	1	0	0
Gambling	0	0	0	0
Kidnaping	0	0	0	0
Pornography	0	0	0	0
Prostitution	0	0	0	0
Forcible Sodomy	0	0	0	0
Sexual Assault w/Object	1	1	1	0
Forcible Fondling	4	3	2	1
Incest	0	0	0	0
Statutory Rape	0	0	0	0
Stolen Property	0	0	0	0
Weapon Law Violation	10	8	3	5
Total Group "A"	1,273	388	318	64

Total Offenses - 5 year trend





	Arrests	
Group "B" Arrests	Adult	Juvenile
Bad Checks	11	0
Curfew/Vagrancy	0	0
Disorderly Conduct	40	0
DUI	246	5
Drunkenness	1	0
Family Offense-nonviolent	0	0
Liquor Law Violation	243	31
Peeping Tom	1	0
Runaways	0	7
Trespass	7	0
All Other Offenses	106	8
Total Group "B"	655	51