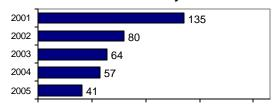
Heyburn Police Department

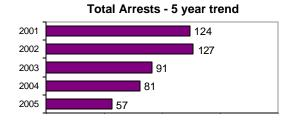
Population: 2,853 County: Minidoka

Arrests

Offenses

		Group "A" Offenses	# Reported	# Cleared	Adult	Juvenile
		Murder	0	0	0	0
Offense Overview		Negligent Manslaughter	0	0	0	0
 Offense total 	41	Forcible Rape	0	0	0	0
% change from 2004	-28.1	Robbery	0	0	0	0
 # of cleared offenses 	18	Aggravated Assault	4	3	3	0
 Percent cleared 	43.9	Burglary	8	0	0	0
		Larceny	8	1	1	0
 Group "A" Crime Rate 		Motor Vehicle Theft	0	0	0	0
per 100,000 population	1437.1	Arson	0	0	0	0
		Simple Assault	10	9	8	1
 Summary based reporting 		Intimidation	0	0	0	0
crime rate per 100,000		Bribery	0	0	0	0
population is calculated		Counterfeiting/Forgery	1	1	2	0
for other state crime		Vandalism	6	0	0	0
comparisons only.	701.0	Drug/Narcotics	1	1	1	0
		Drug Equipment	1	1	1	0
		Embezzlement	0	0	0	0
		Extortion/Blackmail	0	0	0	0
Arrest Overview		Fraud	0	0	0	0
 Arrest total 	57	Gambling	0	0	0	0
% change from 2004	-29.6	Kidnaping	0	0	0	0
 Adult arrest total 	55	Pornography	0	0	0	0
 Juvenile arrest total 	2	Prostitution	0	0	0	0
		Forcible Sodomy	0	0	0	0
 Arrest Rate per 		Sexual Assault w/Object	1	1	2	0
100,000 population	1997.9	Forcible Fondling	0	0	0	0
		Incest	0	0	0	0
		Statutory Rape	0	0	0	0
		Stolen Property	0	0	0	0
		Weapon Law Violation	1	1	0	1
		Total Group "A"	41	18	18	2





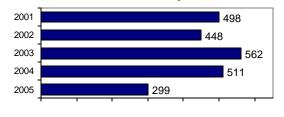
	Arrests			
Group "B" Arrests	Adult	Juvenile		
Bad Checks	0	0		
Curfew/Vagrancy	0	0		
Disorderly Conduct	0	0		
DUI	11	0		
Drunkenness	1	0		
Family Offense-nonviolent	1	0		
Liquor Law Violation	0	0		
Peeping Tom	0	0		
Runaways	0	0		
Trespass	1	0		
All Other Offenses	23	0		
Total Group "B"	37	0		

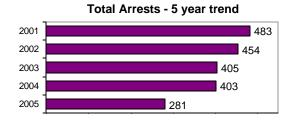
Rupert Police Department

Population: 5,439 County: Minidoka

•	_					
			Offe	enses	Arre	ests
		Group "A" Offenses	# Reported	# Cleared	Adult	Juvenile
		Murder	0	0	0	0
Offense Overview		Negligent Manslaughter	0	0	0	0
 Offense total 	299	Forcible Rape	1	1	0	0
% change from 2004	-41.5	Robbery	0	0	0	0
# of cleared offenses	193	Aggravated Assault	4	3	2	1
Percent cleared	64.5	Burglary	15	4	1	3
		Larceny	52	25	9	9
 Group "A" Crime Rate 		Motor Vehicle Theft	2	1	0	1
per 100,000 population	5497.3	Arson	0	0	0	0
		Simple Assault	100	67	34	15
 Summary based reporting 		Intimidation	17	13	6	1
crime rate per 100,000		Bribery	0	0	0	0
population is calculated		Counterfeiting/Forgery	5	4	6	0
for other state crime		Vandalism	35	17	5	5
comparisons only.	1360.5	Drug/Narcotics	28	27	29	4
		Drug Equipment	24	22	4	1
		Embezzlement	0	0	0	0
		Extortion/Blackmail	1	0	0	0
Arrest Overview		Fraud	5	2	0	0
 Arrest total 	281	Gambling	0	0	0	0
% change from 2004	-30.3	Kidnaping	0	0	0	0
 Adult arrest total 	199	Pornography	0	0	0	0
 Juvenile arrest total 	82	Prostitution	0	0	0	0
		Forcible Sodomy	0	0	0	0
 Arrest Rate per 		Sexual Assault w/Object	0	0	0	0
100,000 population	5166.4	Forcible Fondling	6	3	1	0
		Incest	0	0	0	0
		Statutory Rape	1	1	1	0
		Stolen Property	0	0	0	0
		Weapon Law Violation	3	3	1	1

Total Group "A"



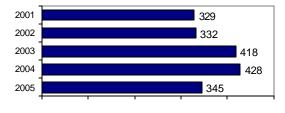


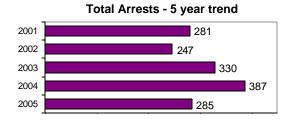
	Arrests		
Group "B" Arrests	Adult	Juvenile	
Bad Checks	3	0	
Curfew/Vagrancy	1	4	
Disorderly Conduct	3	4	
DUI	15	0	
Drunkenness	1	0	
Family Offense-nonviolent	6	0	
Liquor Law Violation	16	12	
Peeping Tom	0	0	
Runaways	0	6	
Trespass	0	3	
All Other Offenses	55	12	
Total Group "B"	100	41	

Minidoka County Sheriff

Population: 11,432 County: Minidoka

			Offe	enses	Arr	ests
		Group "A" Offenses	# Reported	# Cleared	Adult	Juvenile
		Murder	0	0	0	0
Offense Overview		Negligent Manslaughter	0	0	0	0
 Offense total 	345	Forcible Rape	2	1	0	0
 % change from 2004 	-19.4	Robbery	0	0	1	0
 # of cleared offenses 	123	Aggravated Assault	7	3	2	1
Percent cleared	35.7	Burglary	51	6	6	0
		Larceny	104	17	14	3
 Group "A" Crime Rate 		Motor Vehicle Theft	12	3	1	1
per 100,000 population	3017.8	Arson	2	1	0	0
		Simple Assault	76	48	33	14
 Summary based reporting 		Intimidation	3	1	1	0
crime rate per 100,000		Bribery	0	0	0	0
population is calculated		Counterfeiting/Forgery	2	1	1	0
for other state crime		Vandalism	38	5	2	4
comparisons only.	1557.0	Drug/Narcotics	19	18	18	2
		Drug Equipment	14	12	8	1
		Embezzlement	1	1	1	0
		Extortion/Blackmail	0	0	0	0
Arrest Overview		Fraud	5	1	2	0
Arrest total	285	Gambling	0	0	0	0
% change from 2004	-26.4	Kidnaping	0	0	0	0
Adult arrest total	228	Pornography	1	0	0	0
 Juvenile arrest total 	57	Prostitution	0	0	0	0
A Arrest Date non		Forcible Sodomy	1	1	0	Ŭ
Arrest Rate per Arrest Rate per	2493.0	Sexual Assault w/Object	0	0	0	0
100,000 population	2493.0	Forcible Fondling	5	2	0	2
		Incest	0	0	0	0
		Statutory Rape Stolen Property	1	1	0	0
		Weapon Law Violation	1	0	0	1
		Total Group "A"	345	123	90	29
		Total Gloup /	070	120	30	23





	Arrests		
Group "B" Arrests	Adult	Juvenile	
Bad Checks	2	0	
Curfew/Vagrancy	0	0	
Disorderly Conduct	4	0	
DUI	24	1	
Drunkenness	0	0	
Family Offense-nonviolent	0	0	
Liquor Law Violation	7	6	
Peeping Tom	0	0	
Runaways	0	4	
Trespass	20	7	
All Other Offenses	81	10	
Total Group "B"	138	28	

Minidoka County Total

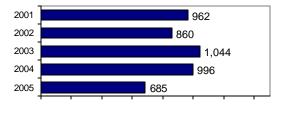
Population: 19,724 County: Minidoka

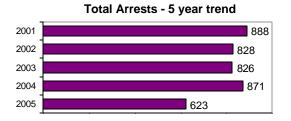
Arrests

Offenses

			0		, ,,,	
		Group "A" Offenses	# Reported	# Cleared	Adult	Juvenile
		Murder	0	0	0	0
Offense Overview		Negligent Manslaughter	0	0	0	0
 Offense total 	685	Forcible Rape	3	2	0	0
% change from 2004	-31.2	Robbery	0	0	1	0
 # of cleared offenses 	334	Aggravated Assault	15	9	7	2
 Percent cleared 	48.8	Burglary	74	10	7	3
		Larceny	164	43	24	12 2
 Group "A" Crime Rate 		Motor Vehicle Theft	14	4	1	2
per 100,000 population	3472.9	Arson	2	1	0	0
		Simple Assault	186	124	75	30
 Summary based reporting 		Intimidation	20	14	7	1
crime rate per 100,000		Bribery	0	0	0	0
population is calculated		Counterfeiting/Forgery	8	6	9	0
for other state crime		Vandalism	79	22	7	9
comparisons only.	1379.0	Drug/Narcotics	48	46	48	6
		Drug Equipment	39	35	13	2
		Embezzlement	1	1	1	0
		Extortion/Blackmail	1	0	0	0
Arrest Overview		Fraud	10	3	2	0
 Arrest total 	623	Gambling	0	0	0	0
% change from 2004	-28.5	Kidnaping	0	0	0	0
 Adult arrest total 	482	Pornography	1	0	0	0
 Juvenile arrest total 	141	Prostitution	0	0	0	0
		Forcible Sodomy	1	1	0	0
 Arrest Rate per 		Sexual Assault w/Object	1	1	2	0
100,000 population	3158.6	Forcible Fondling	11	5	1	2
		Incest	0	0	0	0
		Statutory Rape	2	2	1	0
		Stolen Property	0	0	0	0
		Weapon Law Violation	5	5	1	3
		T . I O "A"	005	00.4		

Total Group "A"





	Arrests		
Group "B" Arrests	Adult	Juvenile	
Bad Checks	5	0	
Curfew/Vagrancy	1	4	
Disorderly Conduct	7	4	
DUI	50	1	
Drunkenness	2	0	
Family Offense-nonviolent	7	0	
Liquor Law Violation	23	18	
Peeping Tom	0	0	
Runaways	0	10	
Trespass	21	10	
All Other Offenses	159	22	
Total Group "B"	275	69	