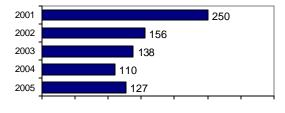
Kellogg Police Department

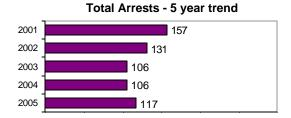
Population: 2,276 County: Shoshone

Arrests

Offenses

		Group "A" Offenses	# Reported	# Cleared	Adult	Juvenile
		Murder	0	0	0	0
Offense Overview		Negligent Manslaughter	0	0	0	0
 Offense total 	127	Forcible Rape	0	0	0	0
% change from 2004	15.5	Robbery	0	0	0	0
 # of cleared offenses 	47	Aggravated Assault	5	4	4	0
 Percent cleared 	37.0	Burglary	5	1	1	0
		Larceny	42	5	3	2
 Group "A" Crime Rate 		Motor Vehicle Theft	1	0	0	0
per 100,000 population	5580.0	Arson	0	0	0	0
		Simple Assault	29	22	21	0
 Summary based reporting 		Intimidation	0	0	0	0
crime rate per 100,000		Bribery	0	0	0	0
population is calculated		Counterfeiting/Forgery	0	0	0	0
for other state crime		Vandalism	33	7	7	0
comparisons only.	2328.6	Drug/Narcotics	7	6	6	0
		Drug Equipment	1	1	1	0
		Embezzlement	0	0	0	0
		Extortion/Blackmail	0	0	0	0
Arrest Overview		Fraud	4	1	1	0
 Arrest total 	117	Gambling	0	0	0	0
% change from 2004	10.4	Kidnaping	0	0	0	0
 Adult arrest total 	100	Pornography	0	0	0	0
 Juvenile arrest total 	17	Prostitution	0	0	0	0
		Forcible Sodomy	0	0	0	0
 Arrest Rate per 		Sexual Assault w/Object	0	0	0	0
100,000 population	5140.6	Forcible Fondling	0	0	0	0
		Incest	0	0	0	0
		Statutory Rape	0	0	0	0
		Stolen Property	0	0	0	0
		Weapon Law Violation	0	0	0	0
		Total Group "A"	127	47	44	2





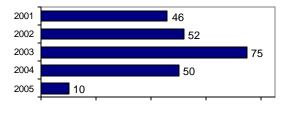
	Arrests		
Group "B" Arrests	Adult	Juvenile	
Bad Checks	0	0	
Curfew/Vagrancy	0	5	
Disorderly Conduct	4	0	
DUI	8	0	
Drunkenness	3	0	
Family Offense-nonviolent	0	0	
Liquor Law Violation	19	4	
Peeping Tom	0	0	
Runaways	0	0	
Trespass	0	0	
All Other Offenses	22	6	
Total Group "B"	56	15	

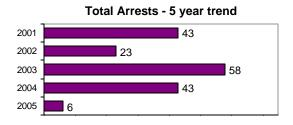
Osburn Police Department

Population: 1,471 County: Shoshone

		Murder
Offense Overview		Neglige
 Offense total 	10	Forcible
% change from 2004	-80.0	Robbery
 # of cleared offenses 	3	Aggrava
 Percent cleared 	30.0	Burglary
		Larceny
 Group "A" Crime Rate 		Motor V
per 100,000 population	679.8	Arson
		Simple /
 Summary based reporting 		Intimida
crime rate per 100,000		Bribery
population is calculated		Counter
for other state crime		Vandali
comparisons only.	136.0	Drug/Na
		Drug Ed
		Embezz
		Extortio
Arrest Overview		Fraud
 Arrest total 	6	Gamblir
% change from 2004	-86.0	Kidnapi
 Adult arrest total 	4	Pornogr
 Juvenile arrest total 	2	Prostitut
		Forcible
 Arrest Rate per 		Sexual .
100,000 population	407.9	Forcible
		Incest
		Statutor
		Stolen F

	Offenses		Arrests	
Group "A" Offenses	# Reported	# Cleared	Adult	Juvenile
Murder	0	0	0	0
Negligent Manslaughter	0	0	0	0
Forcible Rape	0	0	0	0
Robbery	0	0	0	0
Aggravated Assault	0	0	0	0
Burglary	1	0	0	0
Larceny	1	0	0	0
Motor Vehicle Theft	0	0	0	0
Arson	0	0	0	0
Simple Assault	5	2	1	2
Intimidation	0	0	0	0
Bribery	0	0	0	0
Counterfeiting/Forgery	0	0	0	0
Vandalism	2	0	0	0
Drug/Narcotics	0	0	0	0
Drug Equipment	0	0	0	0
Embezzlement	0	0	0	0
Extortion/Blackmail	0	0	0	0
Fraud	1	1	1	0
Gambling	0	0	0	0
Kidnaping	0	0	0	0
Pornography	0	0	0	0
Prostitution	0	0	0	0
Forcible Sodomy	0	0	0	0
Sexual Assault w/Object	0	0	0	0
Forcible Fondling	0	0	0	0
Incest	0	0	0	0
Statutory Rape	0	0	0	0
Stolen Property	0	0	0	0
Weapon Law Violation	0	0	0	0
Total Group "A"	10	3	2	2





	Arrests			
Group "B" Arrests	Adult	Juvenile		
Bad Checks	0	0		
Curfew/Vagrancy	0	0		
Disorderly Conduct	0	0		
DUI	0	0		
Drunkenness	0	0		
Family Offense-nonviolent	0	0		
Liquor Law Violation	0	0		
Peeping Tom	0	0		
Runaways	0	0		
Trespass	0	0		
All Other Offenses	2	0		
Total Group "B"	2	0		

Pinehurst Police Department

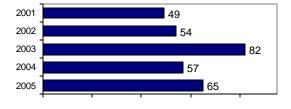
Population: 1,599 County: Shoshone

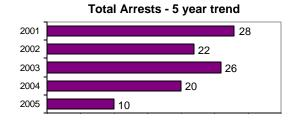
Arrests

Offenses

		Group "A" Offenses	# Reported	# Cleared	Adult	Juvenile
		Murder	0	0	0	0
Offense Overview		Negligent Manslaughter	0	0	0	0
 Offense total 	65	Forcible Rape	0	0	0	0
% change from 2004	14.0	Robbery	0	0	0	0
 # of cleared offenses 	8	Aggravated Assault	0	0	0	0
 Percent cleared 	12.3	Burglary	12	0	0	0
		Larceny	33	1	0	0
 Group "A" Crime Rate 		Motor Vehicle Theft	2	0	0	0
per 100,000 population	4065.0	Arson	1	0	0	0
		Simple Assault	3	2	2	0
 Summary based reporting 		Intimidation	1	1	0	0
crime rate per 100,000		Bribery	0	0	0	0
population is calculated		Counterfeiting/Forgery	0	0	0	0
for other state crime		Vandalism	8	1	1	0
comparisons only.	3001.9	Drug/Narcotics	2	1	1	0
		Drug Equipment	2	2	1	0
		Embezzlement	0	0	0	0
		Extortion/Blackmail	0	0	0	0
Arrest Overview		Fraud	1	0	0	0
 Arrest total 	10	Gambling	0	0	0	0
% change from 2004	-50.0	Kidnaping	0	0	0	0
 Adult arrest total 	10	Pornography	0	0	0	0
 Juvenile arrest total 	0	Prostitution	0	0	0	0
		Forcible Sodomy	0	0	0	0
 Arrest Rate per 		Sexual Assault w/Object	0	0	0	0
100,000 population	625.4	Forcible Fondling	0	0	0	0
		Incest	0	0	0	0
		Statutory Rape	0	0	0	0
		Stolen Property	0	0	0	0
		Weapon Law Violation	0	0	0	0

Total Group "A"





	Arrests			
Group "B" Arrests	Adult	Juvenile		
Bad Checks	0	0		
Curfew/Vagrancy	0	0		
Disorderly Conduct	0	0		
DUI	0	0		
Drunkenness	1	0		
Family Offense-nonviolent	3	0		
Liquor Law Violation	0	0		
Peeping Tom	0	0		
Runaways	0	0		
Trespass	1	0		
All Other Offenses	0	0		
Total Group "B"	5	0		

Shoshone County Sheriff

Population: 7,811 County: Shoshone

Offense Overview Offense total Market State Stat	338 -47.7
# of cleared offenses	106
• Percent cleared	31.4
 Group "A" Crime Rate per 100,000 population 	4327.2
 Summary based reporting crime rate per 100,000 population is calculated for other state crime comparisons only. 	2061.2
Arrest Overview Arrest total Market Control Arrest Total	351 - 51.3

Adult arrest total

 Arrest Rate per 100,000 population

· Juvenile arrest total

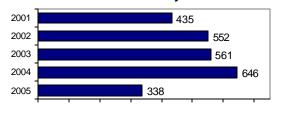
	Offenses		Arrests	
Group "A" Offenses	# Reported	# Cleared	Adult	Juvenile
Murder	0	0	0	0
Negligent Manslaughter	0	0	0	0
Forcible Rape	4	1	0	1
Robbery	1	1	1	0
Aggravated Assault	32	14	12	2
Burglary	42	8	6	7
Larceny	71	8	4	1
Motor Vehicle Theft	9	1	1	0
Arson	2	1	0	0
Simple Assault	46	22	17	3
Intimidation	4	2	1	0
Bribery	0	0	0	0
Counterfeiting/Forgery	9	1	1	0
Vandalism	35	6	3	1
Drug/Narcotics	30	18	19	3
Drug Equipment	32	17	5	1
Embezzlement	0	0	0	0
Extortion/Blackmail	0	0	0	0
Fraud	1	1	0	0
Gambling	0	0	0	0
Kidnaping	1	0	0	0
Pornography	0	0	0	0
Prostitution	0	0	0	0
Forcible Sodomy	0	0	0	0
Sexual Assault w/Object	0	0	0	0
Forcible Fondling	13	3	3	0
Incest	0	0	0	0
Statutory Rape	1	0	0	0
Stolen Property	2	1	0	0
Weapon Law Violation	3	1	1	0
Total Group "A"	338	106	74	19

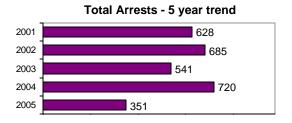
Total Offenses - 5 year trend

299

4493.7

52



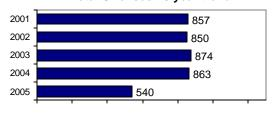


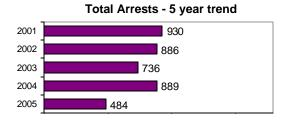
	Arrests		
Group "B" Arrests	Adult	Juvenile	
Bad Checks	0	0	
Curfew/Vagrancy	0	0	
Disorderly Conduct	4	0	
DUI	47	0	
Drunkenness	0	0	
Family Offense-nonviolent	1	0	
Liquor Law Violation	34	16	
Peeping Tom	0	0	
Runaways	0	4	
Trespass	2	0	
All Other Offenses	137	13	
Total Group "B"	225	33	

Shoshone County Total

Population: 13,157 County: Shoshone

			Offe	enses	Arr	ests
		Group "A" Offenses	# Reported	# Cleared	Adult	Juvenile
		Murder	0	0	0	0
Offense Overview		Negligent Manslaughter	0	0	0	0
 Offense total 	540	Forcible Rape	4	1	0	1
 % change from 2004 	-37.4	Robbery	1	1	1	0
 # of cleared offenses 	164	Aggravated Assault	37	18	16	2
 Percent cleared 	30.4	Burglary	60	9	7	7
		Larceny	147	14	7	3
 Group "A" Crime Rate 		Motor Vehicle Theft	12	1	1	0
per 100,000 population	4104.3	Arson	3	1	0	0
		Simple Assault	83	48	41	5
 Summary based reporting 		Intimidation	5	3	1	0
crime rate per 100,000		Bribery	0	0	0	0
population is calculated		Counterfeiting/Forgery	9	1	1	0
for other state crime		Vandalism	78	14	11	1
comparisons only.	2006.5	Drug/Narcotics	39	25	26	3
		Drug Equipment	35	20	7	1
		Embezzlement	0	0	0	0
		Extortion/Blackmail	0	0	0	0
Arrest Overview		Fraud	7	3	2	0
Arrest total	484	Gambling	0	0	0	0
% change from 2004	-45.6	Kidnaping .	1	0	0	0
Adult arrest total	413	Pornography	0	0	0	0
 Juvenile arrest total 	71	Prostitution	0	0	0	0
A		Forcible Sodomy	0	0	0	0
Arrest Rate per	0070.7	Sexual Assault w/Object	0	0	0	0
100,000 population	3678.7	Forcible Fondling	13	3	3	0
		Incest	0	0	0	0
		Statutory Rape	1	0	0	0
		Stolen Property	2	1	0	0
		Weapon Law Violation	540	1 164	125	23
		Total Group "A"	540	164	125	23





	Arrests				
Group "B" Arrests	Adult	Juvenile			
Bad Checks	0	0			
Curfew/Vagrancy	0	5			
Disorderly Conduct	8	0			
DUI	55	0			
Drunkenness	4	0			
Family Offense-nonviolent	4	0			
Liquor Law Violation	53	20			
Peeping Tom	0	0			
Runaways	0	4			
Trespass	3	0			
All Other Offenses	161	19			
Total Group "B"	288	48			