Statewide Arrest Profile

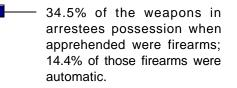
"The generality of men are naturally apt to be swayed by fear rather than reverence, and to refrain from evil because of the punishment that it brings rather than because of its own foulness." Aristotle

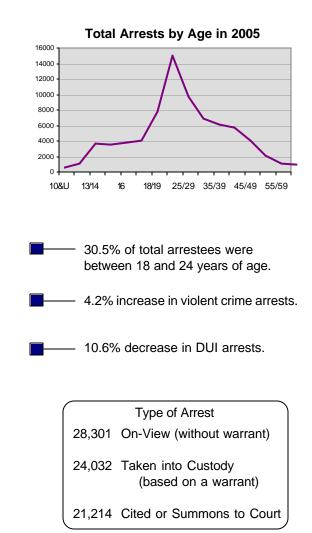
Statewide Arrests

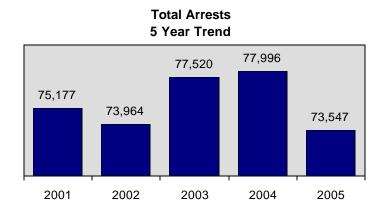
Total Arrests	3
Reported Arrests	77,547
Change from 2004	-5.7%
Rate per 100,000*	5157.9

The term "arrest" is defined as a physical arrest, citation or served summons. This data represents the number of persons arrested, not on charges lodged; therefore, each reporting jurisdiction submits one set of arrest data for each person per single apprehension. One set of arrest data will clear single or multiple offenses in the same incident and/or multiple incidents. Arrests on warrants issued by another jurisdiction are reported by the originating agency, not the arresting agency.

All persons arrested for the commission of a Group "A" or Group "B" crime are included in this count. Group "B" crime, which is only reported on the arrest level, encompasses offenses which are not under the Group "A" category. Excluded from this count are any traffic related arrests, with the exception of DUI, Hit and Run (of a person), and Vehicular Manslaughter.







* Adjusted population base: 1,425,914.

	Gr	oup A	AI16313			
	2005	% Adult	% Juvenile	Rate per 100,000	2004	Percent
Group "A" Arrests	Reporting	Arrests	Arrests	Population*	Reporting	Change
Murder	29	82.8%	17.2%	2.2	25	16.0%
Negligent Manslaughter	1	0.0%	100.0%	0.1	5	-80.0%
Forcible Sex Offenses:						
Forcible Rape	97	85.6%	14.4%	7.2	117	-17.1%
Forcible Sodomy	18	16.7%	83.3%	1.3	22	-18.2%
Sexual Assault with Object	9	44.4%	55.6%	0.7	21	-57.1%
Forcible Fondling	208	63.0%	37.0%	15.3	282	-26.2%
Aggravated Assault	1,246	82.2%	17.8%	91.9	1,148	8.5%
Simple Assault	6,230	80.1%	19.9%	459.7	6,690	-6.9%
Intimidation	270	81.1%	18.9%	19.9	266	1.5%
Kidnaping/Abduction	77	85.7%	14.3%	5.7	75	2.7%
Nonforcible Sex Offenses:						
Incest	3	66.7%	33.3%	0.2	4	-25.0%
Statutory Rape	41	100.0%	0.0%	3.0	73	-43.8%
Crimes Against Persons Total	8,229	80.1%	19.9%	607.1	8,728	-5.7%
Crimes Against Property:						
Robbery	80	80.0%	20.0%	5.9	99	-19.2%
Burglary/Breaking & Entering	1,077	60.8%	39.2%	79.5	1,000	7.7%
Larceny/Theft Offenses	5,268	57.6%	42.4%	388.7	5,692	-7.4%
Motor Vehicle Theft	358	61.2%	38.8%	26.4	375	-4.5%
Arson	79	25.3%	74.7%	5.8	122	-35.2%
Destruction of Property	1,791	40.3%	59.7%	132.1	1,505	19.0%
Counterfeiting/Forgery	309	92.9%	7.1%	22.8	385	-19.7%
Fraud Offenses	297	88.2%	11.8%	21.9	305	-2.6%
Embezzlement	67	83.6%	16.4%	4.9	100	-33.0%
Extortion/Blackmail	2	100.0%	0.0%	0.1	2	0.0%
Bribery	0	0.0%	0.0%	0.0	2	-100.0%
Stolen Property Offenses	367	78.2%	21.8%	27.1	345	6.4%
Crimes Against Property Total	9,695	57.8%	42.2%	715.3	9,932	-2.4%
	-,				- /	
Crimes Against Society:	E 405	05 404	44.007	40.4 7	5 000	0.40/
Drug/Narcotic Violations	5,485	85.4%	14.6%	404.7	5,990	-8.4%
Drug Equipment Violations	2,655	87.6%	12.4%	195.9	2,603	2.0%
Gambling Offenses	1	100.0%	0.0%	0.1	63	0.0%
Pornography/Obscene Material	11	100.0%	0.0%	0.8	14	-21.4%
Prostitution Offenses	4	100.0%	0.0%	0.3	4	0.0%
Weapon Law Violations	590	87.8%	32.5%	43.5	658	-10.3%
Crimes Against Society Total	8,746	84.9%	15.1%	645.3	9,332	-6.3%
Total Group "A" Arrests	26,670	73.6%	26.4%	1967.7	27,992	-4.7%

Group "A" Arrests

Group "B" Arrests

	2005	% Adult	% Juvenile	Rate per 100,000	2004	Percent
Group "B" Arrests	Reporting	Arrests	Arrests	Population*	Reporting	Change
Bad Checks	284	92.6%	7.4%	2.1	327	-13.1%
Curfew/Loitering/Vagrancy	628	1.3%	98.7%	4.7	733	-14.3%
Disorderly Conduct	2,259	73.6%	26.4%	16.9	2,358	-4.2%
DUI	9,074	97.7%	2.3%	67.9	10,135	-10.5%
Drunkenness	187	87.7%	12.3%	1.4	183	2.2%
Nonviolent Family Offenses	436	95.9%	4.1%	3.3	458	-4.8%
Liquor Law Violations	5,317	67.1%	32.9%	39.8	5,791	-8.2%
Peeping Tom	3	100.0%	0.0%	0.0	15	-80.0%
Runaway	1,972	0.0%	100.0%	14.8	2,169	-9.1%
Trespass of Real Property	808	75.9%	24.1%	6.1	871	-7.2%
All Other Offenses	25,909	87.8%	12.2%	194.0	26,964	-3.9%
Total Group "B" Arrests	46,877	81.7%	18.3%	3458.6	50,004	-6.3%

Weapons in Possession of Arrestees

The following depicts weapon(s) in the possession of the arrestee at the time of arrest.

				Other	Unknown			
Arrested For:	Handgun	Rifle	Shotgun	Firearm	Firearm	Knife	Club	Total
Murder	1	0	0	0	0	1	0	2
Negligent Manslaughter	0	0	0	0	0	0	0	0
Forcible Rape	0	0	0	0	0	1	0	1
Robbery	3	2	0	1	1	6	4	17
Aggravated Assault	30	9	3	10	11	76	15	154
Burglary/Breaking & Entering	2	1	0	0	0	6	0	9
Larceny/Theft Offenses	2	2	0	0	1	24	0	29
Motor Vehicle Theft	1	0	0	0	0	4	0	5
Arson	0	0	0	0	0	0	0	0
Simple Assault	5	1	0	2	1	28	8	45
Intimidation	0	0	0	0	0	1	1	2
Bribery	0	0	0	0	0	0	0	0
Counterfeiting/Forgery	0	0	0	0	0	1	0	1
Destruction of Property	4	0	0	1	3	10	2	20
Drug/Narcotic Violations	68	6	6	4	7	126	11	228
Drug Equipment Violations	14	1	1	1	1	47	4	69
Embezzlement	0	0	0	0	0	0	0	0
Extortion/Blackmail	0	0	0	0	0	0	0	0
Fraud Offenses	0	0	0	0	0	0	1	1
Gambling Offenses	0	0	0	0	0	0	0	0
Kidnaping/Abduction	3	1	1	0	1	5	1	12
Pornography/Obscene Material	0	0	0	0	0	1	0	1
Prostitution Offenses	0	0	0	0	0	0	0	0
Forcible Sodomy	0	0	0	0	0	0	0	0
Sexual Assault with Object	0	0	0	0	0	0	0	0
Forcible Fondling	0	0	0	0	0	0	0	0
Stolen Property Offenses	2	2	0	2	0	10	0	16
Weapon Law Violations	66	9	6	14	12	150	15	272
Bad Checks	0	0	0	0	0	0	0	0
Curfew/Loitering/Vagrancy	0	0	0	0	0	4	1	5
Disorderly Conduct	3	2	0	0	1	11	5	22
DUI	14	6	2	0	1	36	2	61
Drunkenness	0	0	0	0	0	1	0	1
Nonviolent Family Offenses	0	0	0	0	0	6	0	6
Liquor Law Violations	2	0	0	0	1	5	0	8
Peeping Tom	0	0	0	0	0	0	0	0
Runaway	0	0	0	0	0	0	0	0
Trespass of Real Property	0	0	0	1	0	3	0	4
All Other Offenses	13	0	1	2	4	103	1	124
Total	233	42	20	38	45	666	71	1,115

Jurisdictional Residency of Arrestees

This information identifies if arrestee resides within the locality where the crime was committed.

Crimes Against:	Resident	Non-Resident	Unknown
Persons	6,614	1,557	58
Property	6,709	2,885	101
Society	6,263	2,403	80
Group "B" Arrests	33,616	12,864	397
Total	53,202	19,709	636
Percentage of Total Arrests	68.6%	25.4%	0.8%

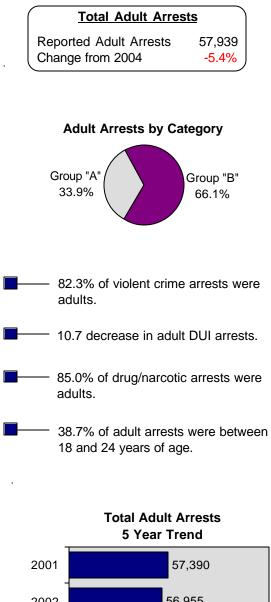
Arrestees By Race & Ethnicity

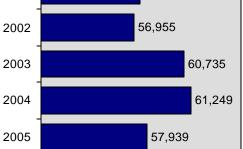
			American Indian/				Non	
Offense	White	Black	Alaskan Native	Asian	Unk	Hispanic	Hispanic	Unk
Murder	28	1	0	0	0	9	20	0
Negligent Manslaughter	1	0	0	0	0	1	0	0
Forcible Rape	88	2	4	2	1	11	84	2
Robbery	70	2	7	1	0	18	62	0
Aggravated Assault	1,149	41	24	11	21	189	1,009	48
Burglary/Breaking & Entering	1,015	14	22	5	21	116	904	57
Larceny/Theft Offenses	4,914	92	105	31	126	609	4,448	211
Motor Vehicle Theft	348	4	4	0	2	37	310	11
Arson	75	1	1	0	2	3	73	3
Simple Assault	5,766	145	163	31	125	817	5,152	261
Intimidation	257	2	3	1	7	27	231	12
Bribery	0	0	0	0	0	0	0	0
Counterfeiting/Forgery	290	6	3	3	7	27	269	13
Destruction of Property	1,682	30	38	5	36	223	1,490	78
Drug/Narcotic Violations	5,189	83	81	13	119	611	4,664	210
Drug Equipment Violations	2,510	19	47	6	73	240	2,299	116
Embezzlement	57	3	2	2	3	2	60	5
Extortion/Blackmail	2	0	0	0	0	1	1	0
Fraud Offenses	280	5	6	1	5	23	260	14
Gambling Offenses	1	0	0	0	0	0	1	0
Kidnaping/Abduction	69	2	2	0	4	11	63	3
Pornography/Obscene Material	11	0	0	0	0	0	11	0
Prostitution Offenses	4	0	0	0	0	0	4	0
Forcible Sodomy	18	0	0	0	0	2	16	0
Sexual Assault with Object	7	1	0	0	1	0	8	1
Forcible Fondling	196	2	0	0	10	29	162	17
Incest	3	0	0	0	0	1	2	0
Statutory Rape	39	1	1	0	0	8	30	3
Stolen Property Offenses	347	5	9	1	5	46	311	10
Weapon Law Violations	559	6	14	1	10	84	485	21
Bad Checks	265	5	5	1	8	20	245	19
Curfew/Loitering/Vagrancy	582	5	4	8	29	112	479	37
Disorderly Conduct	2,044	38	82	10	85	369	1,751	139
DUI	8,472	85	237	30	250	1,194	7,466	414
Drunkenness	150	0	23	0	14	16	154	17
Nonviolent Family Offenses	413	7	3	3	10	48	370	18
Liquor Law Violations	4,869	44	156	12	236	651	4,341	325
Peeping Tom	3	0	0	0	0	0	3	0
Runaway	1,885	36	18	17	16	236	1,674	62
Trespass of Real Property	750	18	24	7	9	104	682	22
All Other Offenses	24,201	473	623	111	501	3,406	21,426	1,077
Total	68,609	1,178	1,711	313	1,736	9,301	61,020	3,226

Adult Arrests

Adult Arrests by Gender

Offense	Male	Female
Murder	22	2
Negligent Manslaughter	0	0
Forcible Rape	83	0
Robbery	56	8
Aggravated Assault	893	131
Burglary/Breaking & Entering	544	111
Larceny/Theft Offenses	1,894	1,141
Motor Vehicle Theft	166	53
Arson	18	2
Simple Assault	3,826	1,165
Intimidation	188	31
Bribery	0	0
Counterfeiting/Forgery	172	115
Destruction of Property	623	98
Drug/Narcotic Violations	3,525	1,158
Drug Equipment Violations	1,701	626
Embezzlement	23	33
Extortion/Blackmail	2	0
Fraud Offenses	161	101
Gambling Offenses	1	0
Kidnaping/Abduction	61	5
Pornography/Obscene Material	8	3
Prostitution Offenses	4	0
Forcible Sodomy	3	0
Sexual Assault with Object	3	1
Forcible Fondling	129	2
Incest	2	0
Statutory Rape	39	2
Stolen Property Offenses	227	60
Weapon Law Violations	369	29
Bad Checks	140	123
Curfew/Loitering/Vagrancy	6	2
Disorderly Conduct	1,360	303
DUI	7,009	1,855
Drunkenness	140	24
Nonviolent Family Offenses	261	157
Liquor Law Violations	2,792	778
Peeping Tom	3	0
Runaway	n/a	n/a
Trespass of Real Property	487	126
All Other Offenses	17,552	5,201
Total	44,493	13,446





Adult Arrests by Age

Offenses	18/19	20/24	25/29	30/34	35/39	40/44	45/49	50/54	55/59	60+	unk.	Total
Murder	0	9	2	6	0	2	4	0	0	1	0	24
Negligent Manslaughter	0	0	0	0	0	0	0	0	0	0	0	0
Forcible Rape	17	30	12	7	7	3	4	3	0	0	0	83
Robbery	15	18	12	1	6	5	4	2	1	0	0	64
Aggravated Assault	84	190	192	150	131	107	73	48	23	12	14	1,024
Burglary/B & E	137	182	83	106	68	35	22	5	5	2	10	655
Larceny/Theft Offenses	647	706	395	326	259	276	178	107	63	62	16	3,035
Motor Vehicle Theft	42	50	59	18	26	12	4	2	1	1	4	219
Arson	1	3	1	1	3	2	6	3	0	0	0	20
Simple Assault	317	1,003	952	694	659	570	388	197	92	77	42	4,991
Intimidation	9	48	46	19	32	18	17	20	6	2	2	219
Bribery	0	0	0	0	0	0	0	0	0	0	0	0
Counterfeiting/Forgery	33	77	50	48	33	18	20	4	1	2	1	287
Destruction of Property	126	208	142	72	52	56	29	16	10	9	1	721
Drug/Narcotic Offenses	675	1,309	789	534	465	465	276	114	33	10	13	4,683
Drug Equipment Offenses	396	655	387	268	238	218	101	41	13	2	8	2,327
Embezzlement	10	13	12	3	8	4	4	1	0	0	1	56
Extortion/Blackmail	0	0	2	0	0	0	0	0	0	0	0	2
Fraud Offenses	29	59	49	30	36	21	15	16	4	2	1	262
Gambling Offenses	0	0	1	0	0	0	0	0	0	0	0	1
Kidnaping/Abduction	4	13	17	8	4	9	8	2	0	0	1	66
Pornography	1	3	1	1	3	0	1	0	0	1	0	11
Prostitution Offenses	0	0	0	0	1	1	1	1	0	0	0	4
Forcible Sodomy	0	0	2	0	1	0	0	0	0	0	0	3
Sexual Assault w/Object	1	2	0	0	1	0	0	0	0	0	0	4
Forcible Fondling	13	22	18	12	16	16	11	4	9	6	4	131
Incest	1	0	1	0	0	0	0	0	0	0	0	2
Statutory Rape	14	13	6	4	1	1	1	0	0	0	1	41
Stolen Property Offenses	46	79	58	31	31	21	13	5	3	0	0	287
Weapon Law Violations	58	114	72	32	34	25	30	14	6	9	4	398
Bad Checks	17	60	42	36	30	28	23	12	10	5	0	263
Curfew/Loitering/Vagrancy	0	4	1	0	0	1	0	1	1	0	0	8
Disorderly Conduct	202	500	259	179	143	142	107	52	35	18	26	1,663
DUI	509	1,915	1,470	1,027	980	971	839	544	279	227	103	8,864
Drunkenness	10	32	19	27	19	20	20	11	2	1	3	164
Nonviolent Family Offenses	20	85	71	73	58	62	25	17	3	3	1	418
Liquor Law Violations	1,589	1,111	204	121	133	146	102	65	36	35	28	3,570
Peeping Tom	0	1	1	1	0	0	0	0	0	0	0	3
Trespass of Real Property	90	131	80	61	47	82	51	37	19	12	3	613
All Other Offenses	2,517	6,151	4,088	2,806	2,359	2,152	1,451	626	277	230	96	22,753
Total	7,630	14,796	9,596	6,702	5,884	5,489	3,828	1,970	932	729		57,939

Juvenile Arrests

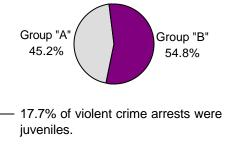
Juvenile Arrests by Gender

Offense	Male	Female
Murder	5	0
Negligent Manslaughter	1	0
Forcible Rape	14	0
Robbery	15	1
Aggravated Assault	181	41
Burglary/Breaking & Entering	392	30
Larceny/Theft Offenses	1,329	904
Motor Vehicle Theft	104	35
Arson	50	9
Simple Assault	872	367
Intimidation	39	12
Bribery	0	0
Counterfeiting/Forgery	16	6
Destruction of Property	978	92
Drug/Narcotic Violations	604	198
Drug Equipment Violations	247	81
Embezzlement	6	5
Extortion/Blackmail	0	0
Fraud Offenses	19	16
Gambling Offenses	0	0
Kidnaping/Abduction	10	1
Pornography/Obscene Material	0	0
Prostitution Offenses	0	0
Forcible Sodomy	13	2
Sexual Assault with Object	5	0
Forcible Fondling	67	10
Incest	1	0
Statutory Rape	0	0
Stolen Property Offenses	66	14
Weapon Law Violations	173	19
Bad Checks	19	2
Curfew/Loitering/Vagrancy	388	232
Disorderly Conduct	429	167
DUI	167	43
Drunkenness	14	9
Nonviolent Family Offenses	12	6
Liquor Law Violations	1,154	593
Peeping Tom	0	0
Runaway	767	1,205
Trespass of Real Property	156	39
All Other Offenses	2,077	1,079
Total	10,390	5,218

Total Juvenile Arres	<u>ts</u>
Reported Juvenile Arrests	15,608 - <mark>6.8%</mark>
Change from 2004	-6.8%

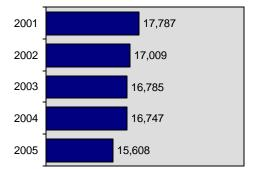
Under the UCR guidelines, a juvenile is counted as "arrested" when the circumstances are such that if the juvenile were an adult, an arrest would have been reported. Any situation involving a juvenile, in lieu of an actual arrest, is summoned, cited, or notified to appear before a juvenile court or similar authority for a violation of the law is reported as an arrest.





- 43.3% of juvenile arrestees were between 13-15 years of age.
- 29.1% of juveniles arrested were handled within department (e.g., released to parents; released with warning) and not referred to other authorities, such as juvenile court.
 - 32.9% of liquor law violations arrests were juveniles; down 10.6%.

Total Juvenile Arrests 5 Year Trend



Juvenile Arrests by Age

Offenses	10 & Under	11-12	13-14	15	16	17	Total
Murder	0	0	1	0	0	4	5
Negligent Manslaughter	0	0	0	1	0	0	1
Forcible Rape	0	0	0	0	8	6	14
Robbery	0	0	1	5	9	1	16
Aggravated Assault	6	16	54	54	52	40	222
Burglary/B & E	15	32	93	93	92	97	422
Larceny/Theft Offenses	75	208	623	461	436	430	2,233
Motor Vehicle Theft	2	3	25	29	38	42	139
Arson	19	19	16	3	1	1	59
Simple Assault	105	177	319	227	219	192	1,239
Intimidation	2	6	8	10	15	10	51
Bribery	0	0	0	0	0	0	0
Counterfeiting/Forgery	1	0	2	3	5	11	22
Destruction of Property	83	130	291	234	182	150	1,070
Drug/Narcotic Violations	1	18	141	160	222	260	802
Drug Equipment Violations	0	8	50	62	86	122	328
Embezzlement	0	0	1	0	4	6	11
Extortion/Blackmail	0	0	0	0	0	0	0
Fraud Offenses	1	1	4	7	5	17	35
Gambling Offenses	0	0	0	0	0	0	0
Kidnaping/Abduction	0	2	1	3	3	2	11
Pornography	0	0	0	0	0	0	0
Prostitution Offenses	0	0	0	0	0	0	0
Forcible Sodomy	2	5	4	0	3	1	15
Sexual Assault w/Object	1	2	1	1	0	0	5
Forcible Fondling	8	13	25	11	9	11	77
Incest	0	1	0	0	0	0	1
Statutory Rape	0	0	0	0	0	0	0
Stolen Property Offenses	1	5	16	21	15	22	80
Weapon Law Violations	4	26	58	35	34	35	192
Bad Checks	3	0	0	0	0	18	21
Curfew/Loitering/Vagrancy	0	20	147	153	153	147	620
Disorderly Conduct	23	60	183	114	111	105	596
DUI	1	0	3	11	53	142	210
Drunkenness	0	0	3	10	6	4	23
Nonviolent Family Offenses	1	0	3	2	4	8	18
Liquor Law Violations	1	10	175	336	505	720	1,747
Peeping Tom	0	0	0	0	0	0	0
Runaways	15	73	537	487	460	400	1,972
Trespass of Real Property	5	15	46	44	34	51	195
All Other Offenses	38	109	634	720	802	853	3,156
Total	413	959	3,465	3,297	3,566	3,908	15,608

Adult/Juvenile Arrests
5 Year Trend

	2001		2002		2003		2004		2005	
Offense	Adult	Juvenile								
Murder	21	1	30	3	20	4	24	1	24	5
Neg. Manslaughter	3	1	1	0	2	0	5	0	0	1
Forcible Rape	98	21	99	18	106	20	92	25	83	14
Robbery	72	19	111	24	94	17	91	8	64	16
Aggravated Assault	873	222	900	219	876	230	919	229	1,024	222
Burglary/B&E	641	570	649	446	674	432	608	392	655	422
Larceny/Theft	3,056	3,064	3,240	3,092	3,295	2,937	3,158	2,534	3,035	2,233
Motor Vehicle Theft	225	189	233	183	260	185	213	162	219	139
Arson	25	67	26	86	40	80	40	82	20	59
Simple Assault	5,430	1,330	5,085	1,341	5,433	1,342	5,236	1,454	4,991	1,239
Intimidation	225	74	220	68	263	64	229	37	219	51
Bribery	1	0	1	0	1	0	2	0	0	0
Counterfeiting/Forgery	462	66	412	44	383	45	340	45	287	22
Destruction of Property	786	818	785	966	790	725	771	734	721	1,070
Drug/Narcotic Viol.	4,336	908	4,659	850	4,859	805	5,093	897	4,683	802
Drug Equipment Viol.	1,834	437	1,810	376	2,032	348	2,245	358	2,327	328
Embezzlement	123	15	78	3	73	2	92	8	56	11
Extortion/Blackmail	0	1	3	3	1	1	2	0	2	0
Fraud Offenses	308	48	326	51	326	48	274	31	262	35
Gambling Offenses	0	0	0_0	0	0	.0	62	1	1	0
Kidnaping/Abduction	41	3	42	0	65	5	73	2	66	11
Pornography	12	0	11	3	14	2	14	0	11	0
Prostitution Offenses	2	0	2	0	4	0	4	0	4	0
Forcible Sodomy	9	7	7	5	6	15	10	12	3	15
Sexual Assault w/Object	4	1	10	6	9	5	12		4	5
Forcible Fondling	205	125	212	108	189	114	172	110	131	77
Incest	3	0	2	0	1	0	2	2	2	1
Statutory Rape	53	0	57	0	61	0	73	0	41	0
Stolen Property	239	88	221	79	269	92	271	74	287	80
Weapon Law Violations	411	191	428	188	387	201	441	217	398	192
Bad Checks	401	3	366	6	402	5	323	4	263	21
Curfew/Loiter/Vagrancy	8	865	14	768	11	781	19	714	8	620
Disorderly Conduct	1,503	663	1,636	595	1,716	646	1,718	640	1,663	596
DUI	9,610	287	9,725	300	10,000	231	9,926	209	8,864	210
Drunkenness	214	26	203	22	174	28	149	34	164	23
Nonviolent Family	490	48	386	30	538	7	441	17	418	18
Liquor Law Violations	3,775	1,911	3,444	1,792	3,730	1,788	3,836	1,955	3,570	1,747
Peeping Tom	10	6	12	1,702	7	1,700	12	3	3	0
Runaway	n/a	2,350	n/a	2,108	n/a	2,106	n/a	2,169	0	1,972
Trespass	756	2,000	734	166	774	2,100	686	185	613	1,372
All Other Offenses	21,125	3,159	20,775	3,059	22,850	3,261	23,571		22,753	3,156
Total	56,186	18,788	57,390	17,787	56,955	17,009	60,735	16,785		15,608
	00,100	10,100	01,000	,	00,000	,000	00,100	10,100	51,000	.0,000
Total Arrests		74,974		75,177		73,964		77,520		73,547