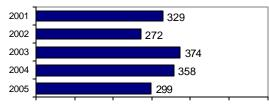
# **Buhl Police Department**

Population: County:

4,068 Twin Falls

			Offe	enses	Arr	ests
		Group "A" Offenses	# Reported	# Cleared	Adult	Juvenile
		Murder	0	0	0	0
Offense Overview		Negligent Manslaughter	0	0	0	0
<ul> <li>Offense total</li> </ul>	299	Forcible Rape	2	1	2	0
<ul> <li>% change from 2004</li> </ul>	-16.5	Robbery	0	0	0	0
<ul> <li># of cleared offenses</li> </ul>	93	Aggravated Assault	9	6	2	0
Percent cleared	31.1	Burglary	16	2	3	4
		Larceny	67	6	5	7
<ul> <li>Group "A" Crime Rate</li> </ul>		Motor Vehicle Theft	6	1	0	1
per 100,000 population	7350.0	Arson	0	0	0	0
		Simple Assault	31	12	10	6
<ul> <li>Summary based reporting</li> </ul>		Intimidation	3	0	1	0
crime rate per 100,000		Bribery	0	0	0	0
population is calculated		Counterfeiting/Forgery	3	0	0	0
for other state crime		Vandalism	67	2	1	77
comparisons only.	2458.2	Drug/Narcotics	42	33	35	8
		Drug Equipment	29	26	6	0
		Embezzlement	0	0	0	0
		Extortion/Blackmail	0	0	0	0
Arrest Overview		Fraud	10	1	2	0
Arrest total	319	Gambling	0	0	0	0
% change from 2004	8.9	Kidnaping	6	1	0	0
Adult arrest total	170	Pornography	0	0	0	0
<ul> <li>Juvenile arrest total</li> </ul>	149	Prostitution	0	0	0	0
		Forcible Sodomy	0	0	0	0
Arrest Rate per	7044 7	Sexual Assault w/Object	0	0	0	0
100,000 population	7841.7	Forcible Fondling	1	1	0	0
		Incest	0	0	0	0
		Statutory Rape	0	0	0	0
		Stolen Property	3	0	0	1
		Weapon Law Violation	4	1	0 67	2
		Total Group "A"	299	93	67	106

### Total Offenses - 5 year trend



#### Total Arrests - 5 year trend



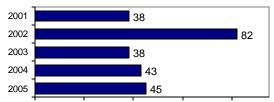
	Arrests		
Group "B" Arrests	Adult	Juvenile	
Bad Checks	0	0	
Curfew/Vagrancy	0	3	
Disorderly Conduct	0	0	
DUI	32	1	
Drunkenness	0	0	
Family Offense-nonviolent	0	0	
Liquor Law Violation	16	4	
Peeping Tom	0	0	
Runaways	0	17	
Trespass	0	0	
All Other Offenses	55	18	
Total Group "B"	103	43	

# **Filer Police Department**

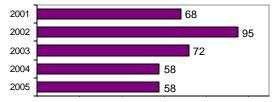
Population: 1,763 County: Twin Falls

			Offe	enses	Arr	ests
		Group "A" Offenses	# Reported	# Cleared	Adult	Juvenile
		Murder	0	0	0	0
Offense Overview		Negligent Manslaughter	0	0	0	0
<ul> <li>Offense total</li> </ul>	45	Forcible Rape	0	0	0	0
<ul> <li>% change from 2004</li> </ul>	4.7	Robbery	0	0	0	0
<ul> <li># of cleared offenses</li> </ul>	26	Aggravated Assault	4	2	1	0
Percent cleared	57.8	Burglary	5	0	0	0
		Larceny	5	0	0	0
<ul> <li>Group "A" Crime Rate</li> </ul>		Motor Vehicle Theft	2	0	0	0
per 100,000 population	2552.5	Arson	0	0	0	0
		Simple Assault	5	3	2	1
<ul> <li>Summary based reporting</li> </ul>		Intimidation	1	1	0	1
crime rate per 100,000		Bribery	0	0	0	0
population is calculated		Counterfeiting/Forgery	1	1	1	0
for other state crime		Vandalism	1	0	0	0
comparisons only.	907.5	Drug/Narcotics	7	7	6	1
		Drug Equipment	8	8	4	0
		Embezzlement	0	0	0	0
		Extortion/Blackmail	0	0	0	0
Arrest Overview		Fraud	1	0	0	0
<ul> <li>Arrest total</li> </ul>	58	Gambling	0	0	0	0
<ul> <li>% change from 2004</li> </ul>	0.0	Kidnaping	0	0	0	0
<ul> <li>Adult arrest total</li> </ul>	35	Pornography	0	0	0	0
<ul> <li>Juvenile arrest total</li> </ul>	23	Prostitution	0	0	0	0
		Forcible Sodomy	0	0	0	0
<ul> <li>Arrest Rate per</li> </ul>		Sexual Assault w/Object	0	0	0	0
100,000 population	3289.8	Forcible Fondling	2	1	1	0
		Incest	0	0	0	0
		Statutory Rape	0	0	0	0
		Stolen Property	0	0	0	0
		Weapon Law Violation	3	3	1	3
		Total Group "A"	45	26	16	6

### Total Offenses - 5 year trend



#### Total Arrests - 5 year trend



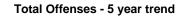
	Ai	rrests
Group "B" Arrests	Adult	Juvenile
Bad Checks	2	0
Curfew/Vagrancy	0	4
Disorderly Conduct	0	0
DUI	8	1
Drunkenness	0	0
Family Offense-nonviolent	0	0
Liquor Law Violation	4	0
Peeping Tom	0	0
Runaways	0	0
Trespass	0	0
All Other Offenses	5	12
Total Group "B"	19	17

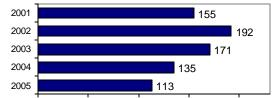
# **Kimberly Police Department**

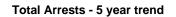
Population: County:

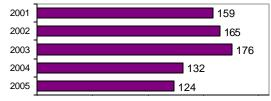
2,743 Twin Falls

			Offe	enses		ests
		Group "A" Offenses	# Reported	# Cleared	Adult	Juvenile
		Murder	0	0	0	0
Offense Overview		Negligent Manslaughter	0	0	0	0
<ul> <li>Offense total</li> </ul>	113	Forcible Rape	0	0	0	0
<ul> <li>% change from 2004</li> </ul>	-16.3	Robbery	0	0	0	0
<ul> <li># of cleared offenses</li> </ul>	68	Aggravated Assault	5	5	3	4
Percent cleared	60.2	Burglary	11	2	2	0
		Larceny	23	12	2	6
<ul> <li>Group "A" Crime Rate</li> </ul>		Motor Vehicle Theft	2	1	1	0
per 100,000 population	4119.6	Arson	0	0	0	0
		Simple Assault	31	19	12	4
<ul> <li>Summary based reporting</li> </ul>		Intimidation	1	1	0	0
crime rate per 100,000		Bribery	0	0	0	0
population is calculated		Counterfeiting/Forgery	0	0	0	0
for other state crime		Vandalism	18	7	1	4
comparisons only.	1494.7	Drug/Narcotics	4	4	4	0
		Drug Equipment	7	7	1	2
		Embezzlement	0	0	0	0
		Extortion/Blackmail	0	0	0	0
Arrest Overview		Fraud	1	1	1	0
<ul> <li>Arrest total</li> </ul>	124	Gambling	0	0	0	0
<ul> <li>% change from 2004</li> </ul>	-6.1	Kidnaping	1	1	0	2
<ul> <li>Adult arrest total</li> </ul>	72	Pornography	1	1	0	0
<ul> <li>Juvenile arrest total</li> </ul>	52	Prostitution	0	0	0	0
		Forcible Sodomy	0	0	0	0
<ul> <li>Arrest Rate per</li> </ul>		Sexual Assault w/Object	0	0	0	0
100,000 population	4520.6	Forcible Fondling	6	5	2	3
		Incest	0	0	0	0
		Statutory Rape	1	1	0	0
		Stolen Property	0	0	0	0
		Weapon Law Violation	1	1	0	0
		Total Group "A"	113	68	29	25










	Ai	rrests
Group "B" Arrests	Adult	Juvenile
Bad Checks	0	0
Curfew/Vagrancy	0	0
Disorderly Conduct	2	0
DUI	17	1
Drunkenness	0	0
Family Offense-nonviolent	0	0
Liquor Law Violation	2	3
Peeping Tom	0	0
Runaways	0	5
Trespass	1	0
All Other Offenses	21	18
Total Group "B"	43	27

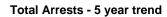
## **Twin Falls Police Department**


Population: 38,587 County: Twin Falls

		•				
				enses		ests
		Group "A" Offenses	# Reported	# Cleared	Adult	Juvenile
		Murder	5	3	3	1
Offense Overview		Negligent Manslaughter	1	1	0	1
<ul> <li>Offense total</li> </ul>	4,431	Forcible Rape	21	8	0	0
<ul> <li>% change from 2004</li> </ul>	-12.3	Robbery	22	6	6	2
<ul> <li># of cleared offenses</li> </ul>	1,231	Aggravated Assault	94	37	33	1
Percent cleared	27.8	Burglary	371	27	15	7
		Larceny	1,473	311	178	143
<ul> <li>Group "A" Crime Rate</li> </ul>		Motor Vehicle Theft	156	10	4	1
per 100,000 population	11483.1	Arson	23	4	1	0
		Simple Assault	511	210	102	13
<ul> <li>Summary based reporting</li> </ul>	3	Intimidation	143	42	12	5
crime rate per 100,000		Bribery	0	0	0	0
population is calculated		Counterfeiting/Forgery	109	24	10	1
for other state crime		Vandalism	719	61	9	11
comparisons only.	5610.7	Drug/Narcotics	212	188	183	27
		Drug Equipment	218	188	117	10
		Embezzlement	4	0	0	0
		Extortion/Blackmail	2	0	0	0
Arrest Overview		Fraud	146	19	8	1
<ul> <li>Arrest total</li> </ul>	1,710	Gambling	0	0	0	0
<ul> <li>% change from 2004</li> </ul>	-16.3	Kidnaping	23	7	6	0
<ul> <li>Adult arrest total</li> </ul>	1,318	Pornography	3	2	1	0
<ul> <li>Juvenile arrest total</li> </ul>	392	Prostitution	0	0	0	0
		Forcible Sodomy	0	0	0	0
<ul> <li>Arrest Rate per</li> </ul>		Sexual Assault w/Object	2	0	0	0
100,000 population	4431.5	Forcible Fondling	55	16	2	1
		Incest	0	0	0	0
		Statutory Rape	8	3	1	0
		Stolen Property	48	35	28	4
		Weapon Law Violation	62	29	18	5
		Total Group "A"	4,431	1,231	737	234

### Total Offenses - 5 year trend








	Arrests		
Group "B" Arrests	Adult	Juvenile	
Bad Checks	1	0	
Curfew/Vagrancy	0	33	
Disorderly Conduct	23	8	
DUI	170	4	
Drunkenness	5	0	
Family Offense-nonviolent	13	0	
Liquor Law Violation	62	42	
Peeping Tom	0	0	
Runaways	0	41	
Trespass	19	5	
All Other Offenses	288	25	
Total Group "B"	581	158	

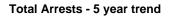
# **Twin Falls County Sheriff**

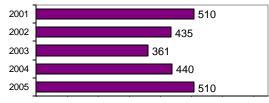
Population: County: 22,521 Twin Falls

	•		Offe	enses	Arr	ests
		Group "A" Offenses	# Reported	# Cleared	Adult	Juvenile
		Murder	0	0	0	0
Offense Overview		Negligent Manslaughter	0	0	0	0
<ul> <li>Offense total</li> </ul>	784	Forcible Rape	4	2	0	0
<ul> <li>% change from 2004</li> </ul>	-1.1	Robbery	2	1	2	0
<ul> <li># of cleared offenses</li> </ul>	248	Aggravated Assault	46	21	20	0
Percent cleared	31.6	Burglary	147	10	16	2
		Larceny	155	11	17	1
<ul> <li>Group "A" Crime Rate</li> </ul>		Motor Vehicle Theft	26	3	2	3
per 100,000 population	3481.2	Arson	5	0	0	0
		Simple Assault	103	50	44	4
<ul> <li>Summary based reporting</li> </ul>		Intimidation	15	4	4	0
crime rate per 100,000		Bribery	0	0	0	0
population is calculated		Counterfeiting/Forgery	4	0	0	0
for other state crime		Vandalism	80	9	3	3
comparisons only.	1709.5	Drug/Narcotics	73			7
		Drug Equipment	68	62	22	1
		Embezzlement	0	0	0	0
		Extortion/Blackmail	0	0	0	0
Arrest Overview		Fraud	13		2	1
<ul> <li>Arrest total</li> </ul>	510	Gambling	0	0	0	0
% change from 2004	15.9	Kidnaping	3	1	0	0
Adult arrest total	462	Pornography	3	0	0	0
<ul> <li>Juvenile arrest total</li> </ul>	48	Prostitution	0	0	0	0
		Forcible Sodomy	1	1	0	0
Arrest Rate per	0004.0	Sexual Assault w/Object	0	0	0	0
100,000 population	2264.6	Forcible Fondling	15	2	3	3
		Incest	0	0	0	0
		Statutory Rape	2	0	0	0
		Stolen Property	13	/	8	0
		Weapon Law Violation	6	3	2	0
		Total Group "A"	784	248	213	25

### Total Offenses - 5 year trend







	Arrests	
Group "B" Arrests	Adult	Juvenile
Bad Checks	1	0
Curfew/Vagrancy	0	0
Disorderly Conduct	8	0
DUI	160	4
Drunkenness	0	0
Family Offense-nonviolent	5	0
Liquor Law Violation	31	15
Peeping Tom	0	0
Runaways	0	1
Trespass	2	0
All Other Offenses	42	3
Total Group "B"	249	23

### **Twin Falls County Total**

Population: 69.682 County:

Twin Falls Offenses Arrests Group "A" Offenses # Reported # Cleared Adult Juvenile Murder Offense Overview Negligent Manslaughter Offense total 5,672 Forcible Rape • % change from 2004 -11.1 Robbery • # of cleared offenses 1.666 Aggravated Assault Percent cleared 29.4 Burglary Larcenv 1,723 • Group "A" Crime Rate Motor Vehicle Theft per 100,000 population 8139.8 Arson Δ Simple Assault Summary based reporting Intimidation crime rate per 100.000 Briberv population is calculated Counterfeiting/Forgery for other state crime Vandalism 3884.8 comparisons only. Drug/Narcotics Drug Equipment Embezzlement Extortion/Blackmail Fraud Gambling **B.3** Kidnaping Pornography Prostitution Forcible Sodomy Sexual Assault w/Object Forcible Fondling 4.9 JU,UUU pop Incest 


Statutory Rape


Stolen Property


Total Group "A"

Weapon Law Violation

### Total Offenses - 5 year trend







	Arrests		
Group "B" Arrests	Adult	Juvenile	
Bad Checks	4	0	
Curfew/Vagrancy	0	40	
Disorderly Conduct	33	8	
DUI	387	11	
Drunkenness	5	0	
Family Offense-nonviolent	18	0	
Liquor Law Violation	115	64	
Peeping Tom	0	0	
Runaways	0	64	
Trespass	22	5	
All Other Offenses	411	76	
Total Group "B"	995	268	

1,666

5.672

### **Arrest Overview**

<ul> <li>Arrest total</li> </ul>	2,72
<ul> <li>% change from 2004</li> </ul>	-8
<ul> <li>Adult arrest total</li> </ul>	2,05
<ul> <li>Juvenile arrest total</li> </ul>	66
<ul> <li>Arrest Rate per 100.000 population</li> </ul>	2004
ruu,uuu population	3904

1,062