Cascade Police Department

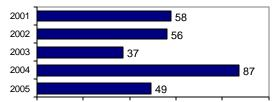
Population: County:

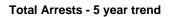
....

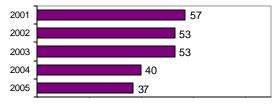
1,002 Valley

			Offenses		Arrests	
		Group "A" Offenses	# Reported	# Cleared	Adult	Juvenile
		Murder	0	0	0	0
Offense Overview		Negligent Manslaughter	0	0	0	0
 Offense total 	49	Forcible Rape	0	0	0	0
 % change from 2004 	-43.7	Robbery	0	0	0	0
 # of cleared offenses 	13	Aggravated Assault	1	0	0	0
Percent cleared	26.5	Burglary	1	0	0	0
		Larceny	11	2	2	0
 Group "A" Crime Rate 		Motor Vehicle Theft	2	1	1	0
per 100,000 population	4890.2	Arson	0	0	0	0
		Simple Assault	7	2	1	1
 Summary based reporting 		Intimidation	0	0	0	0
crime rate per 100,000		Bribery	0	0	0	0
population is calculated		Counterfeiting/Forgery	0	0	0	0
for other state crime		Vandalism	11	0	0	0
comparisons only.	1497.0	Drug/Narcotics	3	3	3	0
		Drug Equipment	8	4	2	0
		Embezzlement	0	0	0	0
		Extortion/Blackmail	0	0	0	0
Arrest Overview		Fraud	2	0	0	0
 Arrest total 	37	Gambling	0	0	0	0
 % change from 2004 	-7.5	Kidnaping	0	0	0	0
 Adult arrest total 	36	Pornography	0	0	0	0
 Juvenile arrest total 	1	Prostitution	0	0	0	0
		Forcible Sodomy	0	0	0	0
 Arrest Rate per 		Sexual Assault w/Object	0	0	0	0
100,000 population	3692.6	Forcible Fondling	1	0	0	0
		Incest	0	0	0	0
		Statutory Rape	1	0	0	0
		Stolen Property	1	1	1	0
		Weapon Law Violation	0	0	0	0
		Total Group "A"	49	13	10	1

Total Offenses - 5 year trend







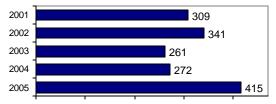
	Arrests		
Group "B" Arrests	Adult	Juvenile	
Bad Checks	0	0	
Curfew/Vagrancy	0	0	
Disorderly Conduct	0	0	
DUI	11	0	
Drunkenness	0	0	
Family Offense-nonviolent	0	0	
Liquor Law Violation	2	0	
Peeping Tom	0	0	
Runaways	0	0	
Trespass	0	0	
All Other Offenses	13	0	
Total Group "B"	26	0	

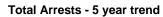
McCall Police Department

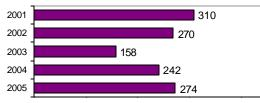
Population: 2,363 County: Valley

	_		Offe	enses	Arr	ests
		Group "A" Offenses	# Reported	# Cleared	Adult	Juvenile
		Murder	0	0	0	0
Offense Overview		Negligent Manslaughter	0	0	0	0
 Offense total 	415	Forcible Rape	8	0	0	0
 % change from 2004 	52.6	Robbery	3	0	1	0
 # of cleared offenses 	87	Aggravated Assault	23	6	6	0
Percent cleared	21.0	Burglary	34	1	1	0
		Larceny	121	10	11	0
 Group "A" Crime Rate 		Motor Vehicle Theft	7	0	0	0
per 100,000 population	17562.4	Arson	1	0	0	0
		Simple Assault	69	12	10	1
 Summary based reporting 	1	Intimidation	20	0	0	0
crime rate per 100,000		Bribery	0	0	0	0
population is calculated		Counterfeiting/Forgery	5	0	0	0
for other state crime		Vandalism	31	5	4	0
comparisons only.	8336.9	Drug/Narcotics	34	20	18	3
		Drug Equipment	41	29	20	0
		Embezzlement	0	0	0	0
		Extortion/Blackmail	0	0	0	0
Arrest Overview		Fraud	8	0	0	0
Arrest total	274	Gambling	0	0	0	0
% change from 2004	13.2	Kidnaping	0	0	0	0
Adult arrest total	238	Pornography	0	0	0	0
 Juvenile arrest total 	36	Prostitution	0	0	0	0
		Forcible Sodomy	0	0	0	0
Arrest Rate per		Sexual Assault w/Object	0	0	0	0
100,000 population	11595.4	Forcible Fondling	2	1	0	0
		Incest	0	0	0	0
		Statutory Rape	0	0	0	0
		Stolen Property	2	1	1	0
		Weapon Law Violation	6	2	2	0
		Total Group "A"	415	87	74	4

Total Offenses - 5 year trend





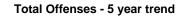


	Arrests		
Group "B" Arrests	Adult	Juvenile	
Bad Checks	2	0	
Curfew/Vagrancy	0	3	
Disorderly Conduct	2	0	
DUI	79	2	
Drunkenness	0	0	
Family Offense-nonviolent	0	0	
Liquor Law Violation	29	8	
Peeping Tom	0	0	
Runaways	0	2	
Trespass	0	1	
All Other Offenses	52	16	
Total Group "B"	164	32	

Valley County Sheriff


Population: County: 4,810 Valley

			Offenses		Arrests	
		Group "A" Offenses	# Reported	# Cleared	Adult	Juvenile
		Murder	0	0	0	0
Offense Overview		Negligent Manslaughter	0	0	0	0
 Offense total 	330	Forcible Rape	2	1	0	1
 % change from 2004 	23.6	Robbery	1	1	0	0
 # of cleared offenses 	63	Aggravated Assault	13	4	3	1
Percent cleared	19.1	Burglary	37	4	2	8
		Larceny	72	2	1	0
 Group "A" Crime Rate 		Motor Vehicle Theft	1	0	0	0
per 100,000 population	6860.7	Arson	1	1	0	2
		Simple Assault	47	17	16	1
 Summary based reporting 		Intimidation	23	1	1	0
crime rate per 100,000		Bribery	0	0	0	0
population is calculated		Counterfeiting/Forgery	3	0	0	0
for other state crime		Vandalism	42	7	3	0
comparisons only.	2640.3	Drug/Narcotics	25	9	7	0
		Drug Equipment	33	10	9	0
		Embezzlement	1	0	0	0
		Extortion/Blackmail	0	0	0	0
Arrest Overview		Fraud	10	0	0	0
 Arrest total 	344	Gambling	0	0	0	0
 % change from 2004 	12.1	Kidnaping	1	0	0	0
 Adult arrest total 	322	Pornography	0	0	0	0
 Juvenile arrest total 	22	Prostitution	0	0	0	0
		Forcible Sodomy	1	0	0	0
 Arrest Rate per 		Sexual Assault w/Object	1	1	0	0
100,000 population	7151.8	Forcible Fondling	2	0	0	0
		Incest	0	0	0	0
		Statutory Rape	1	0	0	0
		Stolen Property	6	3	2	0
		Weapon Law Violation	7	2	3	0
		Total Group "A"	330	63	47	13





Total Arrests - 5 year trend




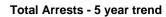
	Arrests		
Group "B" Arrests	Adult	Juvenile	
Bad Checks	0	0	
Curfew/Vagrancy	0	0	
Disorderly Conduct	0	0	
DUI	61	2	
Drunkenness	4	0	
Family Offense-nonviolent	0	0	
Liquor Law Violation	2	1	
Peeping Tom	0	0	
Runaways	0	2	
Trespass	3	0	
All Other Offenses	205	4	
Total Group "B"	275	9	

Valley Count	y Tota	al		Popul Cou	ation: inty:	8,175 Valley
Ŭ	•		Offe	enses	Arr	ests
		Group "A" Offenses	# Reported	# Cleared	Adult	Juvenile
		Murder	0	0	0	0
Offense Overview		Negligent Manslaughter	0	0	0	0
 Offense total 	794	Forcible Rape	10	1	0	1
 % change from 2004 	26.8	Robbery	4	1	1	0
 # of cleared offenses 	163	Aggravated Assault	37	10	9	1
Percent cleared	20.5	Burglary	72	5	3	8
		Larceny	204	14	14	0
 Group "A" Crime Rate 		Motor Vehicle Theft	10	1	1	0
per 100,000 population	9712.5	Arson	2	1	0	2
		Simple Assault	123	31	27	3
 Summary based reporting 		Intimidation	43	1	1	0
crime rate per 100,000		Bribery	0	0	0	0
population is calculated		Counterfeiting/Forgery	8	0	0	0
for other state crime		Vandalism	84	12	7	0
comparisons only.	4146.8	Drug/Narcotics	62	32	28	3
		Drug Equipment	82	43	31	0
		Embezzlement	1	0	0	0
		Extortion/Blackmail	0	0	0	0
Arrest Overview		Fraud	20	0	0	0
 Arrest total 	655	Gambling	0	0	0	0
 % change from 2004 	11.2	Kidnaping	1	0	0	0
 Adult arrest total 	596	Pornography	0	0	0	0
 Juvenile arrest total 	59	Prostitution	0	0	0	0
		Forcible Sodomy	1	0	0	0
 Arrest Rate per 		Sexual Assault w/Object	1	1	0	0
100,000 population	8012.2	Forcible Fondling	5	1	0	0
		Incest	0	0	0	0
		Statutory Rape	2	0	0	0
		Stolen Property	9	5	4	0
		Weapon Law Violation	13	4	5	0

Total Group "A"

Total Offenses - 5 year trend







	Arrests		
Group "B" Arrests	Adult	Juvenile	
Bad Checks	2	0	
Curfew/Vagrancy	0	3	
Disorderly Conduct	2	0	
DUI	151	4	
Drunkenness	4	0	
Family Offense-nonviolent	0	0	
Liquor Law Violation	33	9	
Peeping Tom	0	0	
Runaways	0	4	
Trespass	3	1	
All Other Offenses	270	20	
Total Group "B"	465	41	

163

131

18

794