Agency 2007 Crime Report

Montpelier Police Department

Population: 2,460 County: Bear Lake

 Offense total 	96
 % change from 2006 	860.0
 # of cleared offenses 	45
Percent cleared	46.9

- Group "A" Crime Rate per 100,000 population 3902.4
- Summary based reporting crime rate per 100,000 population is calculated for other state crime comparisons only.

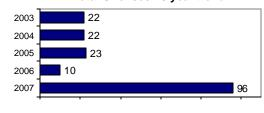
Arrest Overview

 Arrest total 	84
% change from 2006	58.5
 Adult arrest total 	73
 Juvenile arrest total 	11

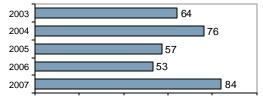
• Arrest Rate per 100,000 population 3414.6

	Offe	enses	Arre	ests
Group "A" Offenses	# Reported	# Cleared	Adult	Juvenile
Murder	0	0	0	0
Negligent Manslaughter	0	0	0	0
Forcible Rape	0	0	0	0
Robbery	0	0	0	0
Aggravated Assault	1	1	1	0
Burglary	10	1	1	0
Larceny	24	4	3	0
Motor Vehicle Theft	2	2	0	1
Arson	0	0	0	0
Simple Assault	25	19	12	0
Intimidation	0	0	0	0
Bribery	0	0	0	0
Counterfeiting/Forgery	0	0	1	0
Vandalism	8	3	2	0
Drug/Narcotics	8	6	4	0
Drug Equipment	7	7	3	0
Embezzlement	0	0	0	0
Extortion/Blackmail	0	0	0	0
Fraud	3	1	1	0
Gambling	0	0	0	0
Kidnapping	0	0	0	0
Pornography	0	0	0	0
Prostitution	0	0	0	0
Forcible Sodomy	0	0	0	0
Sexual Assault w/Object	0	0	0	0
Forcible Fondling	4	0	0	0
Incest	0	0	0	0
Statutory Rape	0	0	0	0
Stolen Property	2	0	0	0
Weapon Law Violation	2	1	0	0
Total Group "A"	96	45	28	1

Total Offenses - 5 year trend



Total Arrests - 5 year trend



	Arrests	
Group "B" Arrests	Adult	Juvenile
Bad Checks	0	0
Curfew/Vagrancy	0	0
Disorderly Conduct	3	0
DUI	16	0
Drunkenness	1	0
Family Offense-nonviolent	0	0
Liquor Law Violation	11	4
Peeping Tom	1	0
Runaways	0	0
Trespass	0	0
All Other Offenses	13	6
Total Group "B"	45	10

Agency 2007 Crime Report

Bear Lake County Sheriff

1108.7

Population: 3,698 County: Bear Lake

Arrests

Offense Overview	
 Offense total 	84
% change from 2006	5.0
# of cleared offenses	13
 Percent cleared 	15.5
Group "A" Crime Rate per 100,000 population	2271.5
 Summary based reporting crime rate per 100,000 population is calculated for other state crime 	

	Offe	enses	Arre	ests
Group "A" Offenses	# Reported	# Cleared	Adult	Juvenile
Murder	0	0	0	0
Negligent Manslaughter	0	0	0	0
Forcible Rape	2	0	0	0
Robbery	0	0	0	0
Aggravated Assault	1	0	0	0
Burglary	12	0	0	0
Larceny	24	1	1	0
Motor Vehicle Theft	1	1	0	0
Arson	1	0	0	0
Simple Assault	9	4	3	0
Intimidation	2	0	0	0
Bribery	0	0	0	0
Counterfeiting/Forgery	1	1	1	0
Vandalism	15	0	0	0
Drug/Narcotics	3	3	6	0
Drug Equipment	2	2	1	0
Embezzlement	0	0	0	0
Extortion/Blackmail	0	0	0	0
Fraud	2	0	0	0
Gambling	0	0	0	0
Kidnapping	0	0	0	0
Pornography	0	0	0	0
Prostitution	0	0	0	0
Forcible Sodomy	0	0	0	0
Sexual Assault w/Object	0	0	0	0
Forcible Fondling	7	0	0	0
Incest	0	0	0	0
Statutory Rape	0	0	0	0
Stolen Property	1	0	0	0
Weapon Law Violation	1	1	1	0

Offenses

Arrest Overview

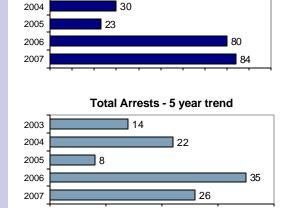
2003

comparisons only.

 Arrest total 	26
% change from 2006	-25.7
 Adult arrest total 	26
 Juvenile arrest total 	0

· Arrest Rate per 100,000 population 703.1

Total Offenses - 5 year trend



	Arrests	
Group "B" Arrests	Adult	Juvenile
Bad Checks	1	0
Curfew/Vagrancy	0	0
Disorderly Conduct	0	0
DUI	5	0
Drunkenness	0	0
Family Offense-nonviolent	0	0
Liquor Law Violation	0	0
Peeping Tom	0	0
Runaways	0	0
Trespass	1	0
All Other Offenses	6	0
Total Group "B"	13	0

page 98

Total Group "A"

2007 Crime In Idaho

Agency 2007 Crime Report

Bear Lake County Total

Population: 6,158 County: Bear Lake

Offense Overview Offense total % change from 2006 # of cleared offenses Percent cleared	180 100.0 58 32.2
 Group "A" Crime Rate per 100,000 population 	2923.0
 Summary based reporting crime rate per 100,000 population is calculated for other state crime comparisons only. 	1266.6

	Offe	nses	Arre	ests
Group "A" Offenses	# Reported	# Cleared	Adult	Juvenile
Murder	0	0	0	0
Negligent Manslaughter	0	0	0	0
Forcible Rape	2	0	0	0
Robbery	0	0	0	0
Aggravated Assault	2	1	1	0
Burglary	22	1	1	0
Larceny	48	5	4	0
Motor Vehicle Theft	3	3	0	1
Arson	1	0	0	0
Simple Assault	34	23	15	0
Intimidation	2	0	0	0
Bribery	0	0	0	0
Counterfeiting/Forgery	1	1	2	0
Vandalism	23	3	2	0
Drug/Narcotics	11	9	10	0
Drug Equipment	9	9	4	0
Embezzlement	0	0	0	0
Extortion/Blackmail	0	0	0	0
Fraud	5	1	1	0
Gambling	0	0	0	0
Kidnapping	0	0	0	0
Pornography	0	0	0	0
Prostitution	0	0	0	0
Forcible Sodomy	0	0	0	0
Sexual Assault w/Object	0	0	0	0
Forcible Fondling	11	0	0	0
Incest	0	0	0	0
Statutory Rape	0	0	0	0
Stolen Property	3	0	0	0
Weapon Law Violation	3	2	1	0
Total Group "A"	180	58	41	1

Arrest Overview

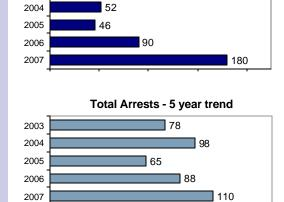
2003

2007

 Arrest total 	110
% change from 2006	25.0
 Adult arrest total 	99
 Juvenile arrest total 	11

· Arrest Rate per 100,000 population 1786.3

Total Offenses - 5 year trend



	Arrests	
Group "B" Arrests	Adult	Juvenile
Bad Checks	1	0
Curfew/Vagrancy	0	0
Disorderly Conduct	3	0
DUI	21	0
Drunkenness	1	0
Family Offense-nonviolent	0	0
Liquor Law Violation	11	4
Peeping Tom	1	0
Runaways	0	0
Trespass	1	0
All Other Offenses	19	6
Total Group "B"	58	10