Aberdeen Police Department

Population: 1,805 County: Bingham

Offense Overview

 Offense total 	46
% change from 2006	-4.2
# of cleared offenses	10
 Percent cleared 	21.7

- Group "A" Crime Rate per 100,000 population 2548.5
- Summary based reporting crime rate per 100,000 population is calculated for other state crime comparisons only.
 997.2

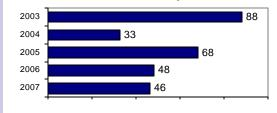
Arrest Overview

 Arrest total 	26
% change from 2006	-3.7
 Adult arrest total 	21
 Juvenile arrest total 	5

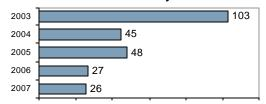
Arrest Rate per 100,000 population 1440.4

		enses		ests
Group "A" Offenses	# Reported	# Cleared	Adult	Juvenile
Murder	0	0	0	0
Negligent Manslaughter	0	0	0	0
Forcible Rape	0	0	0	0
Robbery	0	0	0	0
Aggravated Assault	3	2	1	1
Burglary	5	0	0	0
Larceny	8	0	0	0
Motor Vehicle Theft	2	1	0	0
Arson	0	0	0	0
Simple Assault	12	4	2	1
Intimidation	3	3	1	0
Bribery	0	0	0	0
Counterfeiting/Forgery	0	0	0	0
Vandalism	10	0	0	0
Drug/Narcotics	0	0	0	0
Drug Equipment	0	0	0	0
Embezzlement	0	0	0	0
Extortion/Blackmail	0	0	0	0
Fraud	0	0	0	0
Gambling	0	0	0	0
Kidnapping	0	0	0	0
Pornography	0	0	0	0
Prostitution	0	0	0	0
Forcible Sodomy	0	0	0	0
Sexual Assault w/Object	0	0	0	0
Forcible Fondling	1	0	0	0
Incest	0	0	0	0
Statutory Rape	1	0	0	0
Stolen Property	1	0	0	0
Weapon Law Violation	0	0	0	0
Total Group "A"	46	10	4	2

Total Offenses - 5 year trend



Total Arrests - 5 year trend



	Arrests		
Group "B" Arrests	Adult	Juvenile	
Bad Checks	0	0	
Curfew/Vagrancy	0	0	
Disorderly Conduct	4	0	
DUI	7	1	
Drunkenness	0	0	
Family Offense-nonviolent	0	0	
Liquor Law Violation	5	2	
Peeping Tom	0	0	
Runaways	0	0	
Trespass	0	0	
All Other Offenses	1	0	
Total Group "B"	17	3	

Agency/County Information

page 103

Blackfoot Police Department

Population: 11,084 County: Bingham

Offense Overview

 Offense total 	1,312
% change from 2006	0.0
# of cleared offenses	617
 Percent cleared 	47.0

- Group "A" Crime Rate per 100,000 population 11836.9
- Summary based reporting crime rate per 100,000 population is calculated for other state crime comparisons only.
 3978.7

Arrest Overview

2003

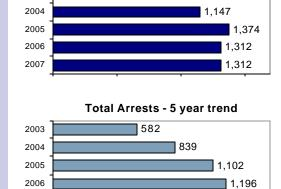
2007

•	Arrest total	1,201
•	% change from 2006	0.4
•	Adult arrest total	780
•	Juvenile arrest total	421

Arrest Rate per 100,000 population 10835.4

	Offenses		Arre	ests
Group "A" Offenses	# Reported	# Cleared	Adult	Juvenile
Murder	0	0	0	0
Negligent Manslaughter	0	0	0	0
Forcible Rape	7	3	0	0
Robbery	1	0	0	0
Aggravated Assault	20	15	11	2
Burglary	72	20	13	7
Larceny	321	75	38	37
Motor Vehicle Theft	19	10	8	10
Arson	1	1	0	1
Simple Assault	293	212	99	42
Intimidation	23	10	8	1
Bribery	0	0	0	0
Counterfeiting/Forgery	14	4	3	2
Vandalism	339	129	145	117
Drug/Narcotics	68	60	71	17
Drug Equipment	55	52	16	7
Embezzlement	4	1	1	0
Extortion/Blackmail	0	0	0	0
Fraud	36	10	5	0
Gambling	0	0	0	0
Kidnapping	1	0	0	0
Pornography	2	0	0	0
Prostitution	0	0	0	0
Forcible Sodomy	0	0	0	0
Sexual Assault w/Object	0	0	0	0
Forcible Fondling	29	13	4	3
Incest	0	0	0	0
Statutory Rape	1	0	0	0
Stolen Property	0	0	0	0
Weapon Law Violation	6	2	0	0
Total Group "A"	1,312	617	422	246

Total Offenses - 5 year trend



	Arrests	
Group "B" Arrests	Adult	Juvenile
Bad Checks	5	0
Curfew/Vagrancy	0	1
Disorderly Conduct	42	60
DUI	87	5
Drunkenness	12	0
Family Offense-nonviolent	3	0
Liquor Law Violation	36	17
Peeping Tom	0	0
Runaways	0	12
Trespass	17	4
All Other Offenses	156	76
Total Group "B"	358	175

Agency/County Information

page 104

1,201

2007 Crime In Idaho

Shelley Police Department

Population: 4,249 County: Bingham

Offense Overview

 Offense total 	192
% change from 2006	3.2
# of cleared offenses	83
 Percent cleared 	43.2

Group "A" Crime Rate

per 100,000 population 4518.7

 Summary based reporting crime rate per 100,000 population is calculated for other state crime comparisons only.
 1341.5

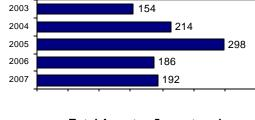
Arrest Overview

 Arrest total 	110
% change from 2006	-19.1
 Adult arrest total 	75
 Juvenile arrest total 	35

• Arrest Rate per 100,000 population 2588.8

	Offenses		Arr	ests
Group "A" Offenses	# Reported	# Cleared	Adult	Juvenile
Murder	1	1	1	0
Negligent Manslaughter	0	0	0	0
Forcible Rape	0	0	0	0
Robbery	0	0	0	0
Aggravated Assault	3	2	2	0
Burglary	6	3	1	3
Larceny	43	13	2	13
Motor Vehicle Theft	4	0	0	0
Arson	0	0	0	0
Simple Assault	52	35	14	5
Intimidation	0	0	0	0
Bribery	0	0	0	0
Counterfeiting/Forgery	0	0	0	0
Vandalism	43	3	1	0
Drug/Narcotics	12	10	6	1
Drug Equipment	13	10	6	0
Embezzlement	0	0	0	0
Extortion/Blackmail	0	0	0	0
Fraud	0	0	0	0
Gambling	0	0	0	0
Kidnapping	0	0	0	0
Pornography	2	1	0	0
Prostitution	0	0	0	0
Forcible Sodomy	0	0	0	0
Sexual Assault w/Object	0	0	0	0
Forcible Fondling	8	4	2	0
Incest	0	0	0	0
Statutory Rape	0	0	0	0
Stolen Property	0	0	0	0
Weapon Law Violation	5	1	0	1
Total Group "A"	192	83	35	23

Total Offenses - 5 year trend



	Total Arrests - 5 year trend
2003	185
2004	213
2005	280
2006	136
2007	110
-	, , , , , , , , , , , , , , , , , , ,

i		
	Ar	rests
Group "B" Arrests	Adult	Juvenile
Bad Checks	1	0
Curfew/Vagrancy	0	0
Disorderly Conduct	3	3
DUI	12	0
Drunkenness	0	0
Family Offense-nonviolent	0	0
Liquor Law Violation	9	2
Peeping Tom	0	0
Runaways	0	1
Trespass	0	0
All Other Offenses	15	6
Total Group "B"	40	12

Agency/County Information

page 105

2007 Crime In Idaho

Bingham County Sheriff

Population: 27,435 County: Bingham

Offense Overview

 Offense total 	936
% change from 2006	4.2
# of cleared offenses	361
 Percent cleared 	38.6

- Group "A" Crime Rate per 100,000 population 3411.7
- Summary based reporting crime rate per 100,000 population is calculated for other state crime comparisons only.
 1181.0

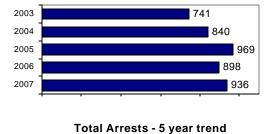
Arrest Overview

 Arrest total 	743
• % change from 2006	29.9
 Adult arrest total 	576
. Juvenile arrest total	167

Arrest Rate per 100,000 population 2708.2

	Offenses		Arrests	
Group "A" Offenses	# Reported	# Cleared	Adult	Juvenile
Murder	0	0	0	0
Negligent Manslaughter	0	0	0	0
Forcible Rape	7	2	2	0
Robbery	0	0	0	0
Aggravated Assault	15	13	8	1
Burglary	73	8	5	0
Larceny	209	27	15	11
Motor Vehicle Theft	20	3	3	1
Arson	0	0	0	0
Simple Assault	217	141	86	11
Intimidation	16	9	3	2
Bribery	0	0	0	0
Counterfeiting/Forgery	10	2	3	0
Vandalism	142	19	18	7
Drug/Narcotics	54	48	47	6
Drug Equipment	55	47	18	3
Embezzlement	1	1	1	0
Extortion/Blackmail	0	0	0	0
Fraud	28	2	1	0
Gambling	0	0	0	0
Kidnapping	4	2	2	0
Pornography	0	0	0	0
Prostitution	0	0	0	0
Forcible Sodomy	0	0	0	0
Sexual Assault w/Object	0	0	0	0
Forcible Fondling	52	25	3	6
Incest	0	0	0	0
Statutory Rape	5	4	3	0
Stolen Property	5	4	3	0
Weapon Law Violation	23	4	3	0
Total Group "A"	936	361	224	48

Total Offenses - 5 year trend



	Total Arrests o year trend
2003	537
2004	567
2005	583
2006	572
2007	743

	Ar	rests
Group "B" Arrests	Adult	Juvenile
Bad Checks	0	0
Curfew/Vagrancy	0	0
Disorderly Conduct	36	5
DUI	170	8
Drunkenness	3	6
Family Offense-nonviolent	1	0
Liquor Law Violation	69	46
Peeping Tom	0	0
Runaways	0	12
Trespass	13	2
All Other Offenses	60	40
Total Group "B"	352	119

Agency/County Information

page 106

2007 Crime In Idaho

Bingham County Total

Population: 44,573 County: Bingham

Offense Ove	rvie	•w
-------------	------	----

 Offense total 	2,486
% change from 2006	1.7
 # of cleared offenses 	1,071
 Percent cleared 	43.1

- Group "A" Crime Rate per 100,000 population 5577.4
- Summary based reporting crime rate per 100,000 population is calculated for other state crime comparisons only.
 1884.5

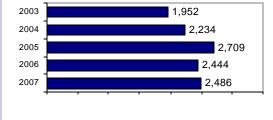
Arrest Overview

•	Arrest total	2,080
•	% change from 2006	7.7
•	Adult arrest total	1,452
•	Juvenile arrest total	628

• Arrest Rate per 100,000 population 4666.5

	Offenses		Arre	ests
Group "A" Offenses	# Reported # Cleared		Adult	Juvenile
Murder	1	1	1	0
Negligent Manslaughter	0	0	0	0
Forcible Rape	14	5	2	0
Robbery	1	0	0	0
Aggravated Assault	41	32	22	4
Burglary	156	31	19	10
Larceny	581	115	55	61
Motor Vehicle Theft	45	14	11	11
Arson	1	1	0	1
Simple Assault	574	392	201	59
Intimidation	42	22	12	3
Bribery	0	0	0	0
Counterfeiting/Forgery	24	6	6	2
Vandalism	534	151	164	124
Drug/Narcotics	134	118	124	24
Drug Equipment	123	109	40	10
Embezzlement	5	2	2	0
Extortion/Blackmail	0	0	0	0
Fraud	64	12	6	0
Gambling	0	0	0	0
Kidnapping	5	2	2	0
Pornography	4	1	0	0
Prostitution	0	0	0	0
Forcible Sodomy	0	0	0	0
Sexual Assault w/Object	0	0	0	0
Forcible Fondling	90	42	9	9
Incest	0	0	0	0
Statutory Rape	7	4	3	0
Stolen Property	6	4	3	0
Weapon Law Violation	34	7	3	1
Total Group "A"	2,486	1,071	685	319

Total Offenses - 5 year trend



Total Arrests - 5 year trend

2003	1,407
2004	1,664
2005	2,013
2006	1,931
2007	2,080
-	· · · · · · · · · · · · · · · · · · ·

	Arrests		
Group "B" Arrests	Adult	Juvenile	
Bad Checks	6	0	
Curfew/Vagrancy	0	1	
Disorderly Conduct	85	68	
DUI	276	14	
Drunkenness	15	6	
Family Offense-nonviolent	4	0	
Liquor Law Violation	119	67	
Peeping Tom	0	0	
Runaways	0	25	
Trespass	30	6	
All Other Offenses	232	122	
Total Group "B"	767	309	

Agency/County Information

page 107

2007 Crime In Idaho