Agency 2007 Crime Report

Bonners Ferry Police Department

Population: 2,736 County: Boundary

Offense Overview

 Offense total 	184
% change from 2006	-10.2
# of cleared offenses	144
 Percent cleared 	78.3

- Group "A" Crime Rate per 100,000 population 6725.1
- Summary based reporting crime rate per 100,000 population is calculated for other state crime comparisons only. 2375.7

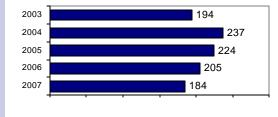
Arrest Overview

Allost Officer	
 Arrest total 	294
% change from 2006	-14.5
 Adult arrest total 	216
 Juvenile arrest total 	78
· Arrest Data per	

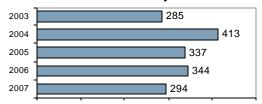
Arrest Rate per 100,000 population 10745.6

	Offe	enses		ests
Group "A" Offenses	# Reported	# Cleared	Adult	Juvenile
Murder	0	0	0	0
Negligent Manslaughter	0	0	0	0
Forcible Rape	0	0	1	0
Robbery	0	0	0	0
Aggravated Assault	3	3	3	0
Burglary	26	24	36	0
Larceny	33	22	15	13
Motor Vehicle Theft	2	0	0	0
Arson	1	0	0	0
Simple Assault	28	20	11	3
Intimidation	3	0	0	0
Bribery	0	0	0	0
Counterfeiting/Forgery	0	0	0	0
Vandalism	18	7	3	1
Drug/Narcotics	32	32	27	12
Drug Equipment	29	28	10	2
Embezzlement	2	2	2	0
Extortion/Blackmail	0	0	0	0
Fraud	2	1	0	0
Gambling	0	0	0	0
Kidnapping	0	0	0	0
Pornography	0	0	0	0
Prostitution	0	0	0	0
Forcible Sodomy	3	3	0	0
Sexual Assault w/Object	0	0	0	0
Forcible Fondling	0	0	0	0
Incest	0	0	0	0
Statutory Rape	0	0	0	0
Stolen Property	0	0	0	0
Weapon Law Violation	2	2	1	0
Total Group "A"	184	144	109	31

Total Offenses - 5 year trend



Total Arrests - 5 year trend



	Arrests	
Group "B" Arrests	Adult	Juvenile
Bad Checks	1	0
Curfew/Vagrancy	0	6
Disorderly Conduct	2	0
DUI	39	2
Drunkenness	1	0
Family Offense-nonviolent	2	0
Liquor Law Violation	9	17
Peeping Tom	0	0
Runaways	0	2
Trespass	2	4
All Other Offenses	51	16
Total Group "B"	107	47

Agency/County Information

page 125

2007 Crime In Idaho

Agency 2007 Crime Report

Boundary County Sheriff

Population: 8,279 County: Boundary

Offense Overview

 Offense total 	165
% change from 2006	-8.3
# of cleared offenses	75
 Percent cleared 	45.5

- Group "A" Crime Rate per 100,000 population 1993.0
- Summary based reporting crime rate per 100,000 population is calculated for other state crime comparisons only.

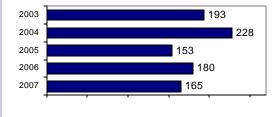
Arrest Overview

 Arrest total 	117
% change from 2006	-26.4
 Adult arrest total 	104
 Juvenile arrest total 	13

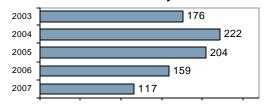
Arrest Rate per 100,000 population 1413.2

	Offe	enses	Arre	ests
Group "A" Offenses	# Reported	# Cleared	Adult	Juvenile
Murder	0	0	0	0
Negligent Manslaughter	0	0	0	0
Forcible Rape	1	1	0	0
Robbery	1	1	1	0
Aggravated Assault	4	3	3	0
Burglary	21	1	1	0
Larceny	36	9	2	0
Motor Vehicle Theft	4	1	0	0
Arson	0	0	0	0
Simple Assault	26	16	8	0
Intimidation	5	2	0	0
Bribery	0	0	0	0
Counterfeiting/Forgery	1	0	0	0
Vandalism	18	4	1	0
Drug/Narcotics	21	19	21	0
Drug Equipment	5	5	4	0
Embezzlement	0	0	0	0
Extortion/Blackmail	0	0	0	0
Fraud	8	1	2	0
Gambling	0	0	0	0
Kidnapping	0	0	0	0
Pornography	0	0	0	0
Prostitution	0	0	0	0
Forcible Sodomy	1	1	0	1
Sexual Assault w/Object	1	1	1	0
Forcible Fondling	11	9	0	1
Incest	0	0	0	0
Statutory Rape	0	0	0	0
Stolen Property	0	0	0	0
Weapon Law Violation	1	1	1	0
Total Group "A"	165	75	45	2

Total Offenses - 5 year trend



Total Arrests - 5 year trend



	Arrests	
Group "B" Arrests	Adult	Juvenile
Bad Checks	0	0
Curfew/Vagrancy	0	0
Disorderly Conduct	1	0
DUI	25	0
Drunkenness	1	0
Family Offense-nonviolent	1	0
Liquor Law Violation	0	0
Peeping Tom	0	0
Runaways	0	9
Trespass	0	0
All Other Offenses	31	2
Total Group "B"	59	11

Agency/County Information

page 126

2007 Crime In Idaho

Agency 2007 Crime Report

Boundary County Total

Population: 11,015 County: Boundary

Offense O	verview
044	4-4-1

Offense total	349
% change from 2006	-9.4
# of cleared offenses	219
 Percent cleared 	62.8

- Group "A" Crime Rate per 100,000 population 3168.4
- Summary based reporting crime rate per 100,000 population is calculated for other state crime comparisons only.

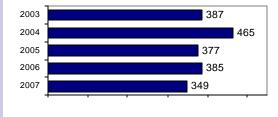
Arrest Overview

 Arrest total 	411
% change from 2006	-18.3
 Adult arrest total 	320
 Juvenile arrest total 	91

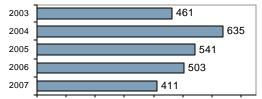
• Arrest Rate per 100,000 population 3731.3

	Offenses		Arr	ests
Group "A" Offenses	# Reported	# Cleared	Adult	Juvenile
Murder	0	0	0	0
Negligent Manslaughter	0	0	0	0
Forcible Rape	1	1	1	0
Robbery	1	1	1	0
Aggravated Assault	7	6	6	0
Burglary	47	25	37	0
Larceny	69	31	17	13
Motor Vehicle Theft	6	1	0	0
Arson	1	0	0	0
Simple Assault	54	36	19	3
Intimidation	8	2	0	0
Bribery	0	0	0	0
Counterfeiting/Forgery	1	0	0	0
Vandalism	36	11	4	1
Drug/Narcotics	53	51	48	12
Drug Equipment	34	33	14	2
Embezzlement	2	2	2	0
Extortion/Blackmail	0	0	0	0
Fraud	10	2	2	0
Gambling	0	0	0	0
Kidnapping	0	0	0	0
Pornography	0	0	0	0
Prostitution	0	0	0	0
Forcible Sodomy	4	4	0	1
Sexual Assault w/Object	1	1	1	0
Forcible Fondling	11	9	0	1
Incest	0	0	0	0
Statutory Rape	0	0	0	0
Stolen Property	0	0	0	0
Weapon Law Violation	3	3	2	0
Total Group "A"	349	219	154	33

Total Offenses - 5 year trend



Total Arrests - 5 year trend



	Arrests	
Group "B" Arrests	Adult	Juvenile
Bad Checks	1	0
Curfew/Vagrancy	0	6
Disorderly Conduct	3	0
DUI	64	2
Drunkenness	2	0
Family Offense-nonviolent	3	0
Liquor Law Violation	9	17
Peeping Tom	0	0
Runaways	0	11
Trespass	2	4
All Other Offenses	82	18
Total Group "B"	166	58

Agency/County Information

page 127

2007 Crime In Idaho