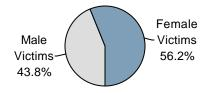
# CRIMES AGAINST PERSONS

# **Statewide Profile**

Data counts represent the number of victims within a reported incident.

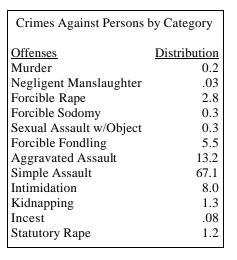
Crimes Against	Persons Persons
Offenses Reported	20,834
Change from 2006	1.8%
Rate per 100,000*	1391.0
Total Arrests	8,552

# Crimes Against Persons in 2007 Gender Comparison

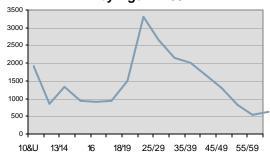


28.2% of victims of crimes against persons were under 18 years of age.

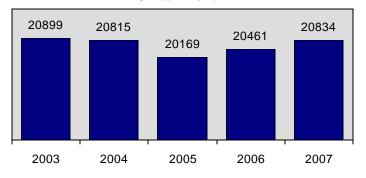
Most frequent month of crime occurrence was July; least frequent was March.



# Victims of Crimes Against Persons by Age in 2007



# Total Crimes Against Persons 5 Year Trend



# 2007 Crimes Against Persons

# Victims by Age and Gender

					·								
Age	Murder	Neg. Man- Slaughter	Forc. Rape	Forcible Sodomy	Sex. Asslt. w/Object	Forc. Fondle	Kidnap	Agg. Assault	Simple Assault	Intimi- dation	Incest	Stat. Rape	Total
10 & Under													
Male	1	0	0	14	3	160	15	88	547	33	1	1	863
Female	o	0	21	16	10	384	31	43	326	46	5	6	888
11/12		U	21	10	10	304	01	70	320	70		0	000
Male		0	_	2	1	24	0	46	200	10		_	378
	0	0	0	3	1	24	8	46	280	16	0	0	
Female	0	1	8	4	1	76	9	18	160	6	0	3	286
13/14													
Male	0	0	1	4	0	22	4	53	402	31	1	2	520
Female	0	0	57	3	2	146	21	22	311	33	4	47	646
15													
Male	0	0	1	0	0	17	1	38	229	28	0	3	317
Female	0	1	59	2	2	73	7	22	210	22	2	52	452
16				_	_								
Male	0	0	1	2	0	12	1	40	195	16	0	0	267
Female	2	0	73	2	2	71	3	31	185	24	0	82	475
17	_												
Male	0	0	1	0	0	14	3	54	205	18	0	1	296
Female	0	0	49	0	3	49	11	27	240	30	2	47	458
18/19													
Male	3	0	1	0	0	4	9	153	349	25	0	0	544
Female	l o	0	69	3	6	18	20	88	497	82	1	l 0	784
20/24	Ů	Ů											
Male	6	1	0	1	3	6	4	280	944	71	0	0	1,316
Female	1	Ó	94	4	4	19	32	216		144	0		
	- 1	U	94	4	4	19	32	210	1,305	144	U	U	1,819
25/29	_					_							
Male	7	1	0	0	1	0	4	189	834	50	0	0	1,086
Female	0	0	49	4	10	7	21	177	1,015	123	0	0	1,406
30/34													
Male	6	0	0	2	0	0	6	152	591	56	0	0	813
Female	1	0	36	2	0	7	20	123	849	125	о	l o	1,163
35/39													
Male	0	0	0	0	0	2	2	149	557	60	0	0	770
Female	2	0	21	1	2	3	11	132	765	117	0		1,054
40/44		U	21	'	2	J	11	132	703	117	0	0	1,034
				0				400	400	40	_		040
Male	0	0	0	2	0	0	1	102	466	42	0	0	613
Female	3	0	19	2	7	5	4	114	629	114	0	0	897
45/49													
Male	6	0	0	0	0	0	3	103	369	56	0	0	537
Female	1	0	13	1	2	3	4	69	435	59	0	0	587
50/54													
Male	1	1	0	0	0	0	0	47	200	38	0	0	287
Female		0	3	0	1	1	2	43	249	56	Ö		356
55/59	1	U	3	U		<u>'</u>		73	273	30			330
	0	_	0	0	^	0	1	20	107	20	^	^	100
Male	0	0	0	0	0	0	4	30	127	32	0		193
Female	0	0	4	0	0	1	2	21	121	27	0	0	176
60/Over													
Male	3	0	1	1	1	0	0	39	171	37	0	0	253
Female	3	0	5	0	0	2	4	18	133	26	0	0	191
Unk Age													
Male	2	0	0	0	0	2	1	11	32	0	0	0	48
Female	0	0	0	0	0	1	1	6	18				26
	U	0	J	U	U	, i	1	0	10		"	U	20
Total	25		_	00	_	000	22	4	0.400	000	_	_	0.404
Male	35	3	6	29	9	263	66	1,574	6,498		2		9,101
Female	14	2	580	44	52	866	203	1,170	7,448	1,034	14	237	11,664

Note: chart does not reflect 56 victim counts due to "gender unknown".

# **Victim Injury by Type**

Up to five different types of injuries can be entered for each victim.

			Severe	Other			
Offense	Broken Bones	Internal	Lacerations	Major	Loss of Teeth	Unconscious	Minor
Forcible Rape	0	12	0	6	0	2	124
Forcible Sodomy	0	0	0	1	0	0	17
Sexual Assault w/Object	0	1	0	2	0	0	9
Forcible Fondling	0	3	0	2	0	0	92
Aggravated Assault	180	190	278	343	39	90	599
Kidnapping/Abduction	4	9	7	8	0	3	55
Total	184	215	285	362	39	95	896

# **Type of Weapon Used in Commission of Crime**

Up to three different types of injuries can be entered for each offense.

	Hand	Rifle/	Other	Firearm		Blunt			Fire/			
Offense	Gun	Shotgun	Firearm	(unk type)	Knife	Object	Vehicle	Personal	Explosive	Drug	Asphyx.	Other
Murder	10	5	1	6	5	3	2	5	0	1	0	1
Neg. Manslaughter	2	1	1	0	1	0	0	1	0	0	0	1
Forcible Rape	3	0	0	1	6	2	0	545	0	1	0	7
Forcible Sodomy	0	0	0	0	0	0	0	64	0	0	0	0
Sexual Assault w/Obj	0	0	0	0	1	7	0	44	0	0	0	4
Forcible Fondling	0	0	0	0	1	0	0	819	0	0	0	18
Aggravated Assault	183	72	24	57	463	343	180	792	2	8	7	235
Kidnapping/Abduction	8	5	0	1	11	5	2	144	0	0	0	13
Total	206	83	26	65	488	360	184	2,414	2	10	7	279

# **Idaho Victims by Race/Ethnicity**

			American					
			Indian/				Non	
Offense	White	Black	Alaskan Native	Asian	Unk	Hispanic	Hispanic	Unk
Murder	45	0	1	0	3	7	37	5
Negligent Manslaughter	5	0	0	0	1	0	5	1
Forcible Rape	557	4	3	2	20	46	509	31
Forcible Sodomy	63	0	0	0	7	6	59	5
Sexual Assault w/Object	59	1	0	0	1	1	58	2
Forcible Fondling	1,043	4	4	2	85	103	924	111
Aggravated Assault	2,560	40	27	12	110	301	2,267	181
Simple Assault	12,885	154	168	65	706	1,251	11,613	1,114
Intimidation	1,448	13	11	4	191	80	1,332	255
Kidnapping/Abduction	256	0	4	2	7	44	207	18
Incest	15	0	0	0	1	1	11	4
Statutory Rape	233	3	0	2	7	27	201	17
Total	19,169	219	218	89	1,139	1,867	17,223	1,744

# Relationship of Victim to Offender (s) by Offense

Count represents the victim's relationship to single or multiple offenders within each incident.

					onigio oi i							
Relationship	Murder	Neg. Man- Slaughter	Forc. Rape		Sex. Asslt. w/Object	Forc. Fondle	Kidnap	Agg. Asslt.	Simple Asslt.	Intimi- dation	Incest	Stat. Rape
Spouse	5	0	16	1	1	1	23	284	1,950	97	0	0
Common-law Spouse	0	0	0	0	1	0	2	50	381	5	0	0
Parent	1	0	1	0	0	0	4	57	526	30	0	0
Sibling	1	0	9	8	1	69	4	63	410	13	5	0
Child	3	2	6	4	3	182	18	103	893	27	5	0
Grandparent	0	0	0	0	0	1	0	4	41	0	0	0
Grandchild	0	0	1	0	0	41	3	2	47	3	0	0
In-Law	2	0	0	0	1	9	3	23	100	13	0	1
Stepparent	0	0	1	1	0	6	0	15	77	7	0	0
Stepchild	0	0	11	2	3	82	2	21	166	2	1	0
Stepsibling	0	0	0	0	0	23	0	1	17	0	2	0
Other Family	1	1	6	8	5	153	4	49	283	24	3	1
Acquaintance	27	1	259	19	33	313	64	857	3,809	525	1	64
Friend	4	2	60	9	6	93	19	104	501	71	0	23
Neighbor	0	0	10	3	1	47	3	73	260	69	0	1
Babysittee	0	0	3	1	1	16	0	1	24	0	0	0
Boy/Girlfriend	4	0	80	2	3	65	44	364	2,179	220	0	116
Child of Boy/Girlfriend	0	0	3	2	1	19	4	13	58	1	0	4
Homosexual Relation	0	0	0	0	0	6	0	11	29	1	0	0
Ex-Spouse	0	0	10	0	0	0	14	32	269	94	0	0
Employee	0	0	2	0	0	3	1	4	52	9	0	1
Employer	0	0	0	0	0	0	0	4	30	9	0	0
Otherwise Known	11	0	36	6	3	73	17	299	1,311	152	0	9
Unknown	9	0	103	10	4	86	45	509	1,191	266	0	26
Stranger	7	0	58	1	5	28	79	683	1,559	177	0	1
Victim is Offender	0	0	0	0	0	11	0	126	1,812	49	0	0

# **Relational Category**

up 8.6%

up 9.1%

Intimate Partr	ner Violence	
<u>2006</u>	<u>2007</u>	dowr
6,252	6,244	0.1%

Data counts indicate those relationships in which two individuals now have or have had an intimate relationship with one another.

Intimate Partner Violence							
Victim Type	Reported	<u>Distribution</u>					
Spouse	2,377	38.1					
Boy/Girlfriend	2,962	47.4					
Common-law Spouse	439	7.0					
Ex-Spouse	419	6.7					
Homosexual Relation	47	0.8					

Violence Against Children					
<u>2006</u>	<u>2007</u>				
1,639	1,780				

Data counts indicate those relationships in which the offender is identified as having a parental, guardian, or caretaker role with the victim.

Violence Against Children							
Victim Type	Reported	<b>Distribution</b>					
Child	1,246	70.0					
Stepchild	290	16.3					
Child of Boy/Girlfriend	101	5.7					
Grandchild	97	5.4					
Babysittee	46	2.6					

	iolence	Family Violence				
up 3.4%	<u>2007</u>	<u>2006</u>				
	2,087	2,018				

Data counts indicate those relationships in which the victim and the offender are related by blood or marriage. Excluded are those relationships listed in another category.

Family Violence								
Victim Type Parent Sibling Other Family In-Law Stepparent Stepsibling Grandparent	Reported 619 583 538 151 107 43 46	Distribution 29.7 27.9 25.8 7.2 5.1 2.1 2.2						

Other Relationa	al Violence
<u>2006</u>	<u>2007</u>
6,746	7,360

Data counts indicate those relationships that are not classified under the other categories listed above.

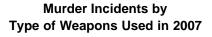
Other Relational Violence			
Victim Type Acquaintance Friend Neighbor Employee/Employer	Reported 5,908 872 466 114	Distribution 80.3 11.8 6.3 1.5	

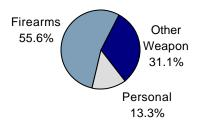
# Murder

Definition - The willful killing of one human being by another-

<u>Murder</u>	
Offenses Reported	55
Change from 2006	57.1%
Rate per 100,000*	3.7
Total Arrests	41

The classification of this offense is based solely on police investigation as opposed to the determination of a court, medical examiner, coroner, jury, or other judicial body. Deaths caused by negligence, suicide, accident, or justifiable homicide are not included in the offense of murder. Attempts and assaults to murder are classified as aggravated assaults and not as murder.



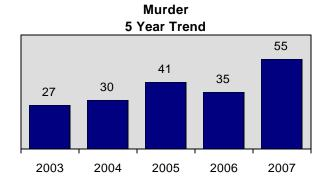


Relationship of Victim to Offender(s)	
Acquaintance	50.9%
Family Relationship (excluding relationships	
identified in another category)	
Intimate Partner	16.4%
Stranger	12.7%
Friend	10.9%

52.7% of murder incidents occurred at a residence.

12.2% of murder arrestees were juveniles.

Arrestee Information				
	Adult		Juv	enile
Race White	Male 26	Female 8	Male 5	Female 0
Black Indian	1 0	0	0	0
Asian	0	1	0	0
Unknown	0	0	0	0
Ethnicity				
Non Hispanic Hispanic	16 10	6	4	0
Unknown	1	2	0	0



# **Forcible Sex Offenses**

### **Forcible Sex Offenses**

Offenses Reported 1,855
Change from 2006 2.3%
Rate per 100,000\* 123.8
Total Arrests 426

32.9% of forcible sex offense arrestees were juveniles.

Relationship of Victim to Offender(s)	
Family Relationship (excluding relationships	
identified in another category)	25.1%
Acquaintance	33.6%
Otherwise Known	6.4%
Friend	9.1%
Intimate Partner	10.0%

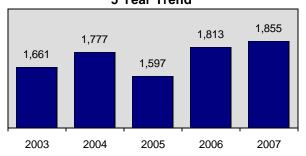
Reference to definition term "a victim being incapable of giving consent" is due to his/her temporary or permanent mental or physical incapacity.

32.8% of victims of forcible sex offenses were 10 years of age or younger.

Forcible Sex Offenses Category			
Offenses Forcible Rape Forcible Sodomy Sexual Assault w/Object Forcible Fondling	Distribution 31.6 3.8 3.3 61.3		
Folcible Foliding	01.3		

Arrestee Information				
	A	dult	Juv	enile
Race White Black Indian Asian Unknown	Male 257 5 3 0 6	Female 15 0 0 0 0 0	Male 126 0 1 0 5	Female 7 0 0 0 1
Ethnicity Non Hispanic Hispanic Unknown	213 47 11	13 2 0	111 14 7	7 0 1

### Total Forcible Sex Offenses 5 Year Trend



# 2007 Forcible Sex Offenses

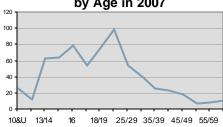
# **Forcible Rape**

Definition

- The carnal knowledge of a person, forcible and/or against that person's will; or not forcible or against the person's will where the victim is incapable of giving consent -

Attempts to rape are included in this category. Statutory rape (without force) is not included, having a classification of its own.

# Victims of Forcible Rape by Age in 2007



46.2% of rape victims were under 18 years of age.

Total Arrests

**Forcible Rape** 

586

0.9%

39.1

122

Offenses Reported

Change from 2006

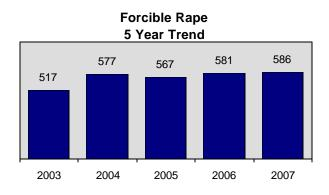
Rate per 100,000\*

Arrestee Information				
	Adult		Juvenile	
Race White	Male 84	Female 2	Male 26	Female
Black	4	0	0	0
Indian Asian	2	0	0	0
Unknown	1	0	3	0
<u>Ethnicity</u>				
Non Hispanic	68	2	20	0
Hispanic Unknown	20 3	0	2	0

Relationship of Victim to Offender(s)	
Acquaintance	44.2%
Otherwise Known	6.1%
Intimate Partner	18.1%
Friend	10.2%
Family Relationship (excluding relationships	
identified in another category)	6.0%
	6.0%

23.8% of forcible rape arrestees were juveniles.

72.9% of rapes occurred at a residence.



# 2007 Idaho Group "A" Crime

# **Forcible Sodomy**

Definition - The oral or anal sexual intercourse with another person, forcible and/or against that person's will; or not forcible or against the person's will where the victim is incapable of giving consent -

### Forcible Sodomy

Offenses Reported 70 Change from 2006 -26.3% Rate per 100,000\* 4.7 Total Arrests 20

55.0% of forcible sodomy offense arrestees were juveniles.

Relationship of Victim to Offender(s)	
Family RelationshipAcquaintance	34.3% 27.1%
Otherwise KnownFriend	8.6% 12.9%
Stranger	1.4%

Arrestee Information				
	Adult		Juvenile	
Race	Male	Female	Male	Female
White	8	1	10	0
Black	0	0	0	0
Indian	6	0	0	0
Asian	0	0	0	0
Unknown	0	0	1	0
<u>Ethnicity</u>				
Non Hispanic	8	1	8	0
Hispanic	0	0	2	0
Unknown	0	0	1	0

42.9% of forcible sodomy victims were under 10 years old.

# **Sexual Assault with an Object**

Definition - To use an object or instrument (anything other than the offender's genitalia) to unlawfully penetrate the genital or anal opening of the body of another person, forcible and/or against that person's will; or not forcible or against the person's will where the victim is incapable of giving consent -

# Sexual Assault w/Object

Offenses Reported 61 Change from 2006 -1.6% Rate per 100,000\* 4.1 Total Arrests 11

36.4% of sexual assault with an object arrestees were juveniles.

Relationship of Victim to Offender(s)	
Family Relationship Acquaintance Otherwise Known Friend	24.6% 54.1% 4.9% 9.8%

Arrestee Information				
	Adult		Juv	enile
Race	Male	Female	Male	Female
White	6	1	3	1
Black	0	0	0	0
Indian	0	0	0	0
Asian	0	0	0	0
Unknown	0	0	0	0
Ethnicity				
Non Hispanic	6	1	2	1
Hispanic	0	0	0	0
Unknown	0	0	1	0

39.3% of sexual assault with an object victims were under 18 years old.

# 2007 Forcible Sex Offenses

# **Forcible Fondling**

Definition - The touching of the private body parts of another person for the purpose of sexual gratification, forcible and/or against that person's will; or not forcible or against the person's will where the victim is incapable of giving consent -

### **Forcible Fondling**

Offenses Reported 1,138
Change from 2006 5.9%
Rate per 100,000\* 78.0
Total Arrests 273

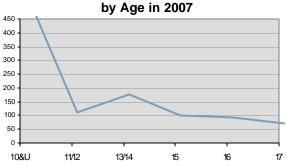
This offense is an element of forcible rape, forcible sodomy, and sexual assault with an object; therefore, only reported when it is the sole forcible sex offense committed against a victim.

47.8% of forcible fondling victims were 10 years of age or younger.

Relationship of Victim to Offender(s)	
	40.00/
Family Relationship	49.8%
Acquaintance Otherwise Known	27.5% 6.4%
	8.2%
Friend	5.7%
Doy/gillillellu	J.1 /0

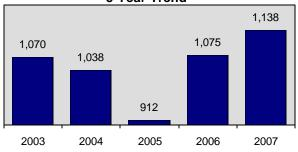
35.2% of forcible fondling arrestees were juveniles.

# Juvenile Victims of Forcible Fondling



Arrestee Information				
	Adult		Juv	enile
Race White Black Indian Asian Unknown	Male 159 1 1 0 5	Female 11 0 0 0 0 0	Male 87 0 1 0	Female 6 0 0 0 1
Ethnicity Non Hispanic Hispanic Unknown	131 27 8	9 2 0	81 5 3	6 0 1

# Forcible Fondling 5 Year Trend



# **Aggravated Assault**

### Definition

- An unlawful attack by one person upon another wherein the offender uses a weapon or displays it in a threatening manner, or the victim suffers obvious severe or aggravated bodily injury involving apparent broken bones, loss of teeth, possible internal injury, severe laceration, or loss of consciousness -

### **Aggravated Assault**

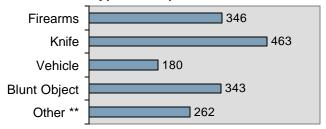
Offenses Reported 2,749
Change from 2006 2.3%
Rate per 100,000\* 183.5
Total Arrests 1,304

48.1% of aggravated assault incidents occurred at a residence.

14.6% of aggravated assault arrestees were juveniles.

Arrestee Information				
	Adult		Juv	enile
Race White Black Indian Asian Unknown	Male 909 31 17 3 12	Female 133 3 5 0	Male 146 4 3 1	Female 26 2 0 0 1
Ethnicity Non Hispanic Hispanic Unknown	794 137 41	123 13 6	126 21 14	25 2 2

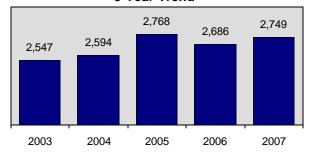
# Aggravated Assault Incidents by Type of Weapons Used in 2007



It is not necessary that a victim sustain an injury from an aggravated assault when the weapon used has the potential to cause serious personal injury. Attempted murders are included in this category.

Relationship of Victim to Offender(s)	
Acquaintance	31.2%
Intimate Partner	27.0%
Stranger	24.8%
Otherwise Known	11.0%
Family Relationship (excluding relationships	
identified in another category)	12.8%

# Aggravated Assault 5 Year Trend



\* Adjusted population base: 1,497,812. \*\*Other excludes personal (hand, fist, feet, etc.) weapon.

# **Simple Assault**

### Definition

- An unlawful physical attack by one person upon another where neither the offender displays a weapon, nor the victim suffers obvious severe or aggravated bodily injury involving apparent broken bones, loss of teeth, possible internal injury, severe laceration, or loss of consciousness -

### **Simple Assault**

Offenses Reported 13,978
Change from 2006 0.4%
Rate per 100,000\* 933.2
Total Arrests 6,356

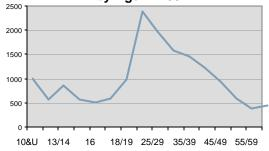
51.7% of simple assaults occurred at a residence.

Relationship of Victim to Offender(s)	
Intimate Partner	
Acquaintance	27.2%
Family Relationship (excluding relationships	

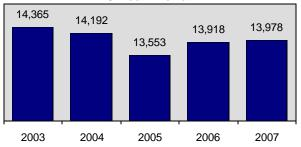
20.5% of simple assault arrestees were juveniles.

Arrestee Information				
	Adult		Juv	enile
Race White Black Indian Asian Unknown	Male 3,564 98 72 20 48	Female 1,159 13 26 5 33	Male 836 29 21 3	Female 348 3 17 2 9
Ethnicity Non Hispanic Hispanic Unknown	3,120 527 155	1,064 105 67	744 128 49	313 53 13

# Simple Assault Victims by Age in 2007



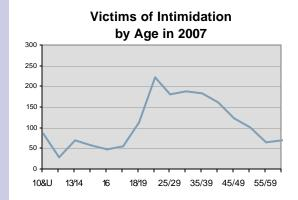
# Simple Assault 5 Year Trend



# Intimidation

### Definition

- To unlawfully place another person in reasonable fear of bodily harm through the use of threatening words and/or other conduct, but without displaying a weapon or subjecting the victim to actual physical attack-



<u>Intimidation</u>	
Offenses Reported	1,667
Change from 2006	9.3%
Rate per 100,000*	111.3
Total Arrests	278

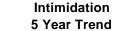
Intimidation can be made in person, by telephone, or in writing. Stalking incidents and bomb threats are included in this category.

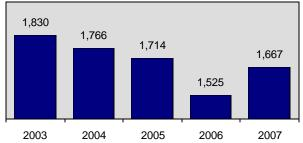
Arrestee Information				
	Adult		Juv	enile
Race White Black Indian Asian Unknown	Male 174 5 2 0 3	Female 39 0 0 0 0 0	Male 47 0 1 0 0	Female 6 0 1 0 0 0
Ethnicity Non Hispanic Hispanic Unknown	156 19 9	31 4 4	43 3 2	7 0 0

Relationship of Victim to Offender(s)	
Acquaintance	31.5%
Otherwise Known	9.1%
Intimate Partner	25.0%
Family Relationship (excluding relationships	
identified in another category)	7.1%
Stranger	10.6%

19.8% of intimidation arrestees were juveniles.

55.6% of intimidation incidents occurred at a residence.





# **Kidnapping/Abduction**

### Definition

- The unlawful seizure, transportation, and/or detention of a person against his/her will, or a minor without the consent of his/her custodial parent(s) or legal guardian -

# Kidnapping/AbductionReported Offenses269Change from 200612.6%Rate per 100,000\*18.0Total Arrests72

42.4% of kidnapping/abduction victims were under 18 years old.

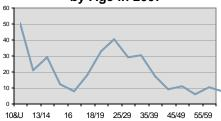
Arrestee Information				
	Adult		Juv	enile
Race White Black Indian Asian Unknown	Male 55 2 1 1 2	Female 5 0 0 0 0 0	Male 6 0 0 0	Female 0 0 0 0 0
Ethnicity Non Hispanic Hispanic Unknown	39 17 5	5 0 0	3 3 0	0 0 0

45.0% of incidents of kidnapping/abduction were from a residence.

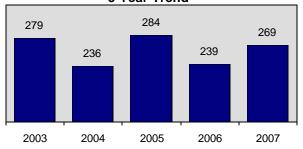
Although the object of a kidnap may be to obtain money or property, kidnapping is a crime against persons. This offense includes not only kidnapping and abduction, but hostage taking as well. This category is intended to capture information on only the persons actually kidnapped or abducted, not those persons or organizations paying ransoms. Therefore, for each offense of kidnapping, the victims are only the persons taken or detained against their will.

Relationship of Victim to Offender(s)	
Intimate Partner	30.9% 23.8% 8.6% 6.3% 29.4%

# Kidnapping/Abduction Victims by Age in 2007



### Kidnapping/Abduction 5 Year Trend



# **Nonforcible Sex Offenses**

### Incest

Offenses Reported 16 Change from 2006 14.3% Rate per 100,000\* 1.1 Total Arrests 1

Relationship of Victim to Offender(s)	
Sibling Child Other Family Member	31.3% 18.8% 50.0%

### **Incest**

Definition - Nonforcible sexual intercourse with persons who are related to each other within the degrees wherein marriage is prohibited by law -

Arrestee Information							
	Adult		Juvenile				
Race White Black Indian Asian	Male 1 0 0	Female 0 0 0 0 0 0	0 0 0	Female 0 0 0 0			
Unknown  Ethnicity Non Hispanic Hispanic Unknown	0 0 0	0 0 0	0 0 0	0 0 0 0			

### **Statutory Rape**

Offenses Reported 245 Change from 2006 6.1% Rate per 100,000\* 16.4 Total Arrests 74

# **Statutory Rape**

Definition - Nonforcible sexual intercourse with a person who is under the statutory age of consent -

Arrestee Information							
	Adult		Juvenile				
Race	Male	Female	Male	Female			
White	67	1	0	0			
Black	2	0	0	0			
Indian	0	0	0	0			
Asian	1	0	0	0			
Unknown	3	0	0	0			
<u>Ethnicity</u>							
Non Hispanic	52	1	0	0			
Hispanic	9	0	0	0			
Unknown	12	0	0	0			

Statutory age of consent in Idaho is 18 years of age.

<sup>\*</sup> Adjusted population base: 1,497,812.