Agency 2007 Crime Report

Challis Police Department

Population: 868 County: Custer

Offense Overview

 Offense total 	35
% change from 2006	51.4
# of cleared offenses	18
 Percent cleared 	51.4

- Group "A" Crime Rate per 100,000 population 4032.3
- Summary based reporting crime rate per 100,000 population is calculated for other state crime comparisons only.
 1612.9

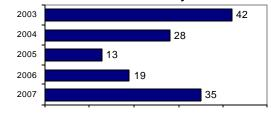
Arrest Overview

 Arrest total 	45
% change from 2006	28.6
 Adult arrest total 	31
 Juvenile arrest total 	14

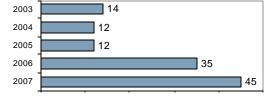
• Arrest Rate per 100,000 population 5184.3

	Offe	enses		ests
Group "A" Offenses	# Reported	# Cleared	Adult	Juvenile
Murder	0	0	0	0
Negligent Manslaughter	0	0	0	0
Forcible Rape	0	0	0	0
Robbery	0	0	0	0
Aggravated Assault	1	1	1	0
Burglary	5	3	3	0
Larceny	8	1	1	0
Motor Vehicle Theft	0	0	0	0
Arson	0	0	0	0
Simple Assault	12	8	9	2
Intimidation	0	0	0	0
Bribery	0	0	0	0
Counterfeiting/Forgery	0	0	0	0
Vandalism	5	2	0	2
Drug/Narcotics	0	0	0	0
Drug Equipment	1	1	1	0
Embezzlement	0	0	0	0
Extortion/Blackmail	0	0	0	0
Fraud	0	0	0	0
Gambling	0	0	0	0
Kidnapping	0	0	0	0
Pornography	0	0	0	0
Prostitution	0	0	0	0
Forcible Sodomy	0	0	0	0
Sexual Assault w/Object	0	0	0	0
Forcible Fondling	1	0	0	0
Incest	0	0	0	0
Statutory Rape	0	0	0	0
Stolen Property	0	0	0	0
Weapon Law Violation	2	2	0	1
Total Group "A"	35	18	15	5

Total Offenses - 5 year trend



Total Arrests - 5 year trend



	Arrests	
Group "B" Arrests	Adult	Juvenile
Bad Checks	0	0
Curfew/Vagrancy	0	0
Disorderly Conduct	0	0
DUI	5	0
Drunkenness	0	0
Family Offense-nonviolent	0	0
Liquor Law Violation	5	5
Peeping Tom	0	0
Runaways	0	0
Trespass	0	1
All Other Offenses	6	3
Total Group "B"	16	9

Agency 2007 Crime Report

Custer County Sheriff

Population: 3,308 County: Custer

Offense Overview Offense total % change from 2006 # of cleared offenses Percent cleared	22 29.4 22 100.0
 Group "A" Crime Rate per 100,000 population 	665.1
 Summary based reporting crime rate per 100,000 population is calculated for other state crime 	

Arrest	Overview	
. ^	ot total	

comparisons only.


Arrest total
% change from 2006
Adult arrest total
Juvenile arrest total
6

Arrest Rate per 100,000 population 1995.2

	Offe	enses	Arre	ests
Group "A" Offenses	# Reported	# Cleared	Adult	Juvenile
Murder	0	0	0	0
Negligent Manslaughter	0	0	0	0
Forcible Rape	1	1	0	0
Robbery	0	0	0	0
Aggravated Assault	2	2	3	0
Burglary	4	4	2	3
Larceny	1	1	1	0
Motor Vehicle Theft	0	0	0	0
Arson	0	0	0	0
Simple Assault	6	6	6	0
Intimidation	0	0	0	0
Bribery	0	0	0	0
Counterfeiting/Forgery	0	0	0	0
Vandalism	1	1	0	1
Drug/Narcotics	7	7	8	0
Drug Equipment	0	0	0	0
Embezzlement	0	0	0	0
Extortion/Blackmail	0	0	0	0
Fraud	0	0	0	0
Gambling	0	0	0	0
Kidnapping	0	0	0	0
Pornography	0	0	0	0
Prostitution	0	0	0	0
Forcible Sodomy	0	0	0	0
Sexual Assault w/Object	0	0	0	0
Forcible Fondling	0	0	0	0
Incest	0	0	0	0
Statutory Rape	0	0	0	0
Stolen Property	0	0	0	0
Weapon Law Violation	0	0	0	0
Total Group "A"	22	22	20	4

Total Offenses - 5 year trend

241.8



Total Arrests - 5 year trend			
2003	86		
2004	49		
2005	40		
2006	38		
2007	66		
-	 		

	Arrests	
Group "B" Arrests	Adult	Juvenile
Bad Checks	0	0
Curfew/Vagrancy	0	0
Disorderly Conduct	2	0
DUI	7	1
Drunkenness	0	0
Family Offense-nonviolent	0	0
Liquor Law Violation	16	1
Peeping Tom	0	0
Runaways	0	0
Trespass	1	0
All Other Offenses	14	0
Total Group "B"	40	2

Agency/County Information

page 145

2007 Crime In Idaho

Agency 2007 Crime Report

Custer County Total

Population: 4,176 County: Custer

Offense Overview	
 Offense total 	57
% change from 2006	58.3
# of cleared offenses	40
 Percent cleared 	70.2
• Group "A" Crime Rate per 100,000 population	1364.9
 Summary based reporting crime rate per 100,000 population is calculated for other state crime comparisons only. 	ng 526.8
companisons only.	320.0

	Offe	enses	Arre	ests
Group "A" Offenses	# Reported	# Cleared	Adult	Juvenile
Murder	0	0	0	0
Negligent Manslaughter	0	0	0	0
Forcible Rape	1	1	0	0
Robbery	0	0	0	0
Aggravated Assault	3	3	4	0
Burglary	9	7	5	3
Larceny	9	2	2	0
Motor Vehicle Theft	0	0	0	0
Arson	0	0	0	0
Simple Assault	18	14	15	2
Intimidation	0	0	0	0
Bribery	0	0	0	0
Counterfeiting/Forgery	0	0	0	0
Vandalism	6	3	0	3
Drug/Narcotics	7	7	8	0
Drug Equipment	1	1	1	0
Embezzlement	0	0	0	0
Extortion/Blackmail	0	0	0	0
Fraud	0	0	0	0
Gambling	0	0	0	0
Kidnapping	0	0	0	0
Pornography	0	0	0	0
Prostitution	0	0	0	0
Forcible Sodomy	0	0	0	0
Sexual Assault w/Object	0	0	0	0
Forcible Fondling	1	0	0	0
Incest	0	0	0	0
Statutory Rape	0	0	0	0
Stolen Property	0	0	0	0
Weapon Law Violation	2	2	0	1
Total Group "A"	57	40	35	9

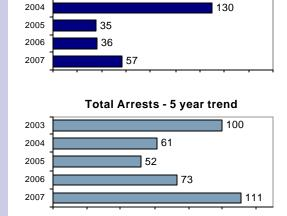
Arrest Overview

2003

 Arrest total 	111
% change from 2006	52.1
 Adult arrest total 	91
 Juvenile arrest total 	20

 Arrest Rate per 100,000 population 2658.0

Total Offenses - 5 year trend



	Arrests	
Group "B" Arrests	Adult	Juvenile
Bad Checks	0	0
Curfew/Vagrancy	0	0
Disorderly Conduct	2	0
DUI	12	1
Drunkenness	0	0
Family Offense-nonviolent	0	0
Liquor Law Violation	21	6
Peeping Tom	0	0
Runaways	0	0
Trespass	1	1
All Other Offenses	20	3
Total Group "B"	56	11

Agency/County Information

page 146

2007 Crime In Idaho