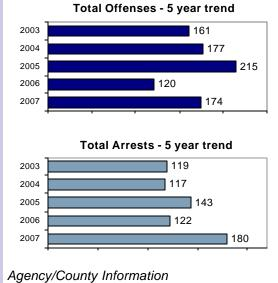
Agency 2007 Crime Report

Preston Police Department

Population: 5,147 County: Franklin

			Offenses		Arrests	
		Group "A" Offenses	# Reported	# Cleared	Adult	Juvenile
		Murder	0	0	0	0
Offense Overview		Negligent Manslaughter	0	0	0	0
 Offense total 	174	Forcible Rape	2	2	1	0
 % change from 2006 	45.0	Robbery	0	0	0	0
 # of cleared offenses 	87	Aggravated Assault	7	6	5	0
 Percent cleared 	50.0	Burglary	10	0	1	0
		Larceny	54	16	5	13
 Group "A" Crime Rate 		Motor Vehicle Theft	1	1	1	0
per 100,000 population	3380.6	Arson	0	0	0	0
		Simple Assault	25	24	14	3
 Summary based reportir 	ng	Intimidation	8	8	3	2
crime rate per 100,000		Bribery	0	0	0	0
population is calculated		Counterfeiting/Forgery	1	1	1	0
for other state crime		Vandalism	53	19	4	13
comparisons only.	1437.7	Drug/Narcotics	2	2	3	0
		Drug Equipment	1	1	2	0
		Embezzlement	0	0	0	0
		Extortion/Blackmail	0	0	0	0
Arrest Overview		Fraud	3	0	0	0
 Arrest total 	180	Gambling	0	0	0	0
 % change from 2006 	47.5	Kidnapping	0	0	0	0
 Adult arrest total 	118	Pornography	0	0	0	0
 Juvenile arrest total 	62	Prostitution	0	0	0	0
		Forcible Sodomy	0	0	0	0
 Arrest Rate per 		Sexual Assault w/Object	0	0	0	0
100,000 population	3497.2	Forcible Fondling	1	1	1	0
		Incest	1	1	1	0
		Statutory Rape	4	4	3	0
		Stolen Property	0	0	0	0
		Weapon Law Violation	1	1	1	0
		Total Group "A"	174	87	46	31



	Arrests		
Group "B" Arrests	Adult	Juvenile	
Bad Checks	1	0	
Curfew/Vagrancy	0	9	
Disorderly Conduct	15	5	
DUI	17	1	
Drunkenness	2	0	
Family Offense-nonviolent	1	0	
Liquor Law Violation	14	5	
Peeping Tom	0	0	
Runaways	0	3	
Trespass	4	2	
All Other Offenses	18	6	
Total Group "B"	72	31	

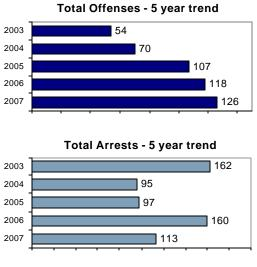
page 150

Agency 2007 Crime Report

Franklin County Sheriff

Population: 7,573 County: Franklin

	•	1	044		A	
				enses	Arrests	
		Group "A" Offenses	# Reported	# Cleared	Adult	Juvenile
		Murder	0	0	0	0
Offense Overview		Negligent Manslaughter	0	0	0	0
 Offense total 	126	Forcible Rape	2	1	0	1
 % change from 2006 	6.8	Robbery	0	0	0	0
 # of cleared offenses 	49	Aggravated Assault	12	11	6	1
 Percent cleared 	38.9	Burglary	8	4	4	0
		Larceny	24	4	0	3
 Group "A" Crime Rate 		Motor Vehicle Theft	1	0	0	0
per 100,000 population	1663.8	Arson	0	0	0	0
		Simple Assault	17	12	6	3
 Summary based reporting 	ng	Intimidation	0	0	0	0
crime rate per 100,000	-	Bribery	0	0	0	0
population is calculated		Counterfeiting/Forgery	0	0	0	0
for other state crime		Vandalism	40	6	2	0
comparisons only.	620.6	Drug/Narcotics	4	2	2	3
. ,		Drug Equipment	5	5	3	0
		Embezzlement	1	1	1	0
		Extortion/Blackmail	0	0	0	0
Arrest Overview		Fraud	8	1	0	0
 Arrest total 	113	Gambling	0	0	0	0
 % change from 2006 	-29.4	Kidnapping	0	0	0	0
 Adult arrest total 	90	Pornography	0	0	0	0
 Juvenile arrest total 	23	Prostitution	0	0	0	0
		Forcible Sodomy	0	0	0	0
 Arrest Rate per 		Sexual Assault w/Object	0	0	0	0
100,000 population	1492.1	Forcible Fondling	4	2	2	0
		Incest	0	0	0	0
		Statutory Rape	0	0	0	0
		Stolen Property	0	0	0	0
		Weapon Law Violation	0	0	0	0
		Total Group "A"	126	49	26	11
			. 20	10	_0	



Agency/County Information

	Arrests		
Group "B" Arrests	Adult	Juvenile	
Bad Checks	0	0	
Curfew/Vagrancy	0	0	
Disorderly Conduct	1	0	
DUI	22	0	
Drunkenness	1	0	
Family Offense-nonviolent	4	0	
Liquor Law Violation	9	5	
Peeping Tom	0	0	
Runaways	0	6	
Trespass	7	0	
All Other Offenses	20	1	
Total Group "B"	64	12	

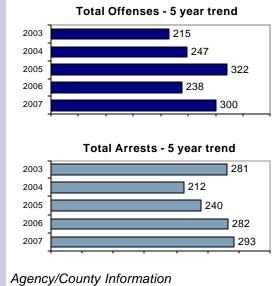
page 151

Agency 2007 Crime Report

Franklin County Total

12,720 Population: County: Franklin

Offense Overview Group "A" Offenses # Reported # Cleared Adult Juvenile 0ffense Overview 300 Negligent Manslaughter 0							
Murder 0 0 0 Offense total 300 Forcible Rape 4 3 1 * Offense total 300 Forcible Rape 4 3 1 * % change from 2006 26.1 Robbery 0 0 0 0 * # of cleared offenses 136 Aggravated Assault 19 17 11 1 * Percent cleared 45.3 Burglary 18 4 5 0 • Group "A" Crime Rate per 100,000 population 2358.5 Arson 0 0 0 0 0 • Summary based reporting crime rate per 100,000 Intimidation 8 8 3 2 6 13 or other state crime Vandalism 93 25 6 13 1 0 for other state crime Urg/Narcotics 6 4 5 3 3 comparisons only. 951.3 Drug/Narcotics 6 4 5 3 drug Equipment				Offenses			
Offense Overview Negligent Manslaughter 0 0 0 • Offense total 300 Forcible Rape 4 3 1 • % change from 2006 26.1 Robbery 0 0 0 0 • # of cleared offenses 136 Aggravated Assault 19 17 11 1 • Percent cleared 45.3 Burglary 18 4 5 0 • Group "A" Crime Rate Motor Vehicle Theft 2 1 1 0 per 100,000 population 2358.5 Arson 0 0 0 0 • Summary based reporting crime rate per 100,000 Bribery 0 0 0 0 0 oppulation is calculated Counterfeiting/Forgery 1 1 1 0 for other state crime Vandalism 93 25 6 13 comparisons only. 951.3 Drug/Narcotics 6 4 5 3 Drug/Narcotics 6 4 5<				# Reported	# Cleared	Adult	Juvenile
• Offense total 300 Forcible Rape 4 3 1 1 • % change from 2006 26.1 Robbery 0 0 0 0 • # of cleared offenses 136 Aggravated Assault 19 17 11 1 • Percent cleared 45.3 Burglary 18 4 5 0 • Group "A" Crime Rate Motor Vehicle Theft 2 1 1 0 • Group "A" Crime Rate Motor Vehicle Theft 2 1 1 0 • Summary based reporting Intimidation 8 8 3 20 6 • Summary based reporting Intimidation 8 8 3 2 6 • for other state crime Vandalism 93 25 6 13 0			Murder	0	0	0	0
• % change from 2006 26.1 Robbery 0 0 0 # of cleared offenses 136 Aggravated Assault 19 17 11 11 Percent cleared 45.3 Burglary 18 4 5 0 Group "A" Crime Rate per 100,000 population 2358.5 Motor Vehicle Theft 2 1 1 0 • Summary based reporting crime rate per 100,000 Intimidation 8 8 3 20 6 • Summary based reporting crime rate per 100,000 Bribery 0 <t< td=""><td>Offense Overview</td><td></td><td></td><td>0</td><td>0</td><td>0</td><td>0</td></t<>	Offense Overview			0	0	0	0
• # of cleared offenses 136 Aggravated Assault 19 17 11 1 • Percent cleared 45.3 Burglary 18 4 5 0 • Group "A" Crime Rate per 100,000 population Motor Vehicle Theft 2 1 1 0 • Summary based reporting crime rate per 100,000 Intimidation 8 8 3 22 • Summary based reporting crime rate per 100,000 Bribery 0 0 0 0 • for other state crime comparisons only. 951.3 Drug/Narcotics 6 4 5 3 Drug Equipment 6 6 5 0 0 0 0 • Arrest Overview Fraud 11 1 0 0 0 0 • Arrest total 293 Gambling 0 0 0 0 0 • Arrest Rate per 100,000 population 2303.5 Forcible Sodomy 0 0 0 0 • Arrest Rate per 6 5 3 3 0 0 0 0 • Arrest Rate per <td> Offense total </td> <td>300</td> <td>Forcible Rape</td> <td>4</td> <td>3</td> <td>1</td> <td>1</td>	 Offense total 	300	Forcible Rape	4	3	1	1
• Percent cleared 45.3 Burglary 18 4 5 0 • Group "A" Crime Rate per 100,000 population 2358.5 Motor Vehicle Theft 2 1 1 0 • Summary based reporting crime rate per 100,000 Intimidation 8 8 3 20 6 • Summary based reporting crime rate per 100,000 Intimidation 8 8 3 20 6 • Summary based reporting crime rate per 100,000 Bribery 0 0 0 0 0 population is calculated for other state crime comparisons only. 951.3 Drug/Narcotics 6 4 5 3 Drug Equipment 6 6 5 0 0 0 0 • Arrest Overview Fraud 11 1 0 0 0 0 • Arrest total 293 Gambling 0 0 0 0 0 0 • Adult arrest total 208 Pornography 0 0 0 0 0 0 0 • Arrest Rate per 100,000 population 2303.5 Forcible Fondling	 % change from 2006 	26.1	Robbery	0	0	0	0
• Group "A" Crime Rate per 100,000 population 2358.5 Larceny 78 20 5 16 • Summary based reporting crime rate per 100,000 population is calculated for other state crime comparisons only. 951.3 Motor Vehicle Theft 2 1 1 0 • Summary based reporting crime rate per 100,000 population is calculated for other state crime comparisons only. 951.3 Drug/Narcotics 6 4 5 3 Drug Equipment 6 6 5 0 0 0 0 Arrest Overview Fraud 11 1 0 0 0 0 • Arrest total 293 Gambling 0 0 0 0 0 • Arrest total 293 Fraud 11 1 0 0 0 • Arrest total 293 Sexual Assault w/Object 0 0 0 0 0 • Auut arrest total 208 Porositution 0 0 0 0 0 0 0 • Arrest Rate per 100,000 population 2303.5 Forcible Fondling 5 3 3 0 0 <	 # of cleared offenses 	136	Aggravated Assault	19	17	11	1
 Group "A" Crime Rate per 100,000 population 2358.5 Summary based reporting crime rate per 100,000 population is calculated for other state crime comparisons only. 951.3 Drug/Narcotics Drug Equipment Gembling Traud T T<!--</td--><td> Percent cleared </td><td>45.3</td><td>Burglary</td><td>18</td><td>4</td><td>5</td><td>0</td>	 Percent cleared 	45.3	Burglary	18	4	5	0
per 100,000 population 2358.5 Arson 0 0 0 0 • Summary based reporting crime rate per 100,000 population is calculated for other state crime Intimidation 8 8 3 2 • Counterfeiting/Forgery 0 0 0 0 0 0 rooppulation is calculated for other state crime Counterfeiting/Forgery 1 1 1 0 comparisons only. 951.3 Drug/Narcotics 6 4 5 3 Drug Equipment 6 66 5 0 0 0 0 Arrest Overview Fraud 11 1 0 0 0 0 Arrest total 293 Gambling 0 0 0 0 0 * Arrest total 208 Pornography 0 0 0 0 0 • Artrest Rate per Sexual Assault w/Object 0 0 0 0 0 0 • Arrest Rate per Sexual Assault w/Object 0 0 0 0 0 0 0 <t< td=""><td></td><td></td><td>Larceny</td><td>78</td><td>20</td><td>5</td><td>16</td></t<>			Larceny	78	20	5	16
Summary based reporting crime rate per 100,000 population is calculated for other state crime comparisons only.Simple Assault4236206Vandalism8832for other state crime comparisons only.951.3Drug/Narcotics6453Drug Equipment Extortion/Blackmail6650Arrest Overview • Arrest totalFraud1110• Arrest total293 • Change from 2006Gambling000• Arrest Rate per 100,000 population2303.5Forcible Fondling Forcible Fondling5330• Arrest Rate per 100,000 population2303.5Forcible Fondling Forcible Fondling1110• Arrest Rate per 100,000 population2303.5Forcible Fondling Incest5330• Arrest Rate per 100,000 population2303.5Forcible Fondling Incest1110• Arrest Rate per 100,000 population2303.5Forcible Fondling Incest1110• Arrest Rate per 100,000 population0000	 Group "A" Crime Rate 		Motor Vehicle Theft	2	1	1	0
 Summary based reporting crime rate per 100,000 population is calculated for other state crime comparisons only. 951.3 Drug/Narcotics Gambling Midnapping Counterfeiting/Forgery 1 1 1 0 0	per 100,000 population	2358.5	Arson	0	0	0	0
crime rate per 100,000 population is calculated for other state crime comparisons only.Bribery Counterfeiting/Forgery Vandalism000Vandalism9325613comparisons only.951.3Drug/Narcotics6453Drug Equipment6650Embezzlement1110Arrest OverviewFraud11100• Arrest total293Gambling000• Adult arrest total208Pornography000• Arrest Rate per 100,000 population2303.5Forcible Fondling Incest533• Could Could arrest • Could Could arrest1110• Arrest Rate per • Cocible Fondling5330• Arrest Rate per • Ocible Fondling5330• Ocible Fondling • Ocible Fondling5330• Ocible Fondling • Ocible Fondling0000• Ocible Fondling • Ocible Fondling1100• Ocible Fondling • Ocible Fondling1100• Ocible			Simple Assault	42	36	20	6
population is calculated for other state crime comparisons only.Counterfeiting/Forgery Vandalism1110Vandalism9325613Drug/Narcotics6453Drug Equipment6650Embezzlement1110Arrest OverviewFraud1110• Arrest total293Gambling000• Adult arrest total208Pornography000• Arrest Rate per 100,000 population2303.5Forcible Fondling000• Arrest Rate per 100,000 population2303.5Forcible Fondling300• Arrest Nate per 100,000 population2303.5Forcible Fondling Neape3000• Arrest Nate per 100,000 population111000• Arrest Nate per 100,000 population11100• Arrest Nate per 100,000 population111 <td> Summary based reportir </td> <td>ng</td> <td>Intimidation</td> <td>8</td> <td>8</td> <td>3</td> <td>2</td>	 Summary based reportir 	ng	Intimidation	8	8	3	2
for other state crime comparisons only. Vandalism 93 25 6 13 comparisons only. 951.3 Drug/Narcotics 6 4 5 3 Drug Equipment 6 6 5 0 Extortion/Blackmail 0 0 0 0 Arrest Overview Fraud 11 1 0 0 Arrest total 293 Gambling 0 0 0 0 % change from 2006 3.9 Kidnapping 0 0 0 0 0 Adult arrest total 208 Pornography 0	crime rate per 100,000		Bribery	0	0	0	0
comparisons only.951.3Drug/Narcotics6453Drug Equipment6650Embezzlement1110Arrest OverviewFraud1110• Arrest total293Gambling000• Arrest total293Gambling000• Adult arrest total208Pornography000• Auterile arrest total85Prostitution000• Arrest Rate per 100,000 population2303.5Forcible Sodomy000• Comporting533000• Arrest Rate per 100,000 population2303.5Forcible Fondling5330• Marcest11100000• Arrest Rate per 100,000 population2303.5Forcible Fondling5330• Marcest11100000• Arrest Rate per 	population is calculated		Counterfeiting/Forgery	1	1	1	0
Drug Equipment 6 6 5 0 Arrest Overview Embezzlement 1 1 1 0 0 Arrest Overview Fraud 11 1 0 0 0 • Arrest total 293 Gambling 0 0 0 0 • Arrest total 293 Gambling 0 0 0 0 • Arrest total 293 Fraud 0 0 0 0 0 • Adult arrest total 208 Pornography 0 0 0 0 0 • Juvenile arrest total 85 Prostitution 0 0 0 0 0 • Arrest Rate per Sexual Assault w/Object 0 0 0 0 0 100,000 population 2303.5 Forcible Fondling 5 3 3 0 Incest 1 1 1 0 0 0 0 Veapon Law Violation 1	for other state crime		Vandalism	93	25	6	13
Embezzlement1110Arrest OverviewFraud11100Arrest total293Gambling000% change from 20063.9Kidnapping000Adult arrest total208Pornography000Juvenile arrest total85Prostitution000• Arrest Rate per 100,000 population2303.5Forcible Sodomy000• Arrest Rate per 100,000 population2303.5Forcible Fondling Incest5330• Arrest Rate per 100,000 population2303.5Forcible Fondling Incest5330• Mathematical90000000• Arrest Rate per 100,000 population2303.5Forcible Fondling Incest5330• Mathematical900000000• Arrest Rate per 100,000 population2303.5Forcible Fondling Nappe5330• Mathematical900000000• Arrest Rate per 100,000 population1110• Arrest Rate per 100,000 population1110• Arrest Rate per 100,000 population1110• Arrest Rate per 100,000 population1110• Arrest Rate per 100,000 population11 <t< td=""><td>comparisons only.</td><td>951.3</td><td>Drug/Narcotics</td><td>6</td><td>4</td><td>5</td><td>3</td></t<>	comparisons only.	951.3	Drug/Narcotics	6	4	5	3
Arrest OverviewExtortion/Blackmail000• Arrest total293Gambling000• Arrest total293Gambling000• & change from 20063.9Kidnapping000• Adult arrest total208Pornography000• Juvenile arrest total85Prostitution000• Arrest Rate per 100,000 population2303.5Forcible Sodomy000• Arrest Rate per 100,000 population2303.5Forcible Fondling Incest5330• Mathematical Statutory Rape Stolen Property4430• Weapon Law Violation1110				6	6	5	0
Arrest OverviewFraud11100• Arrest total293Gambling0000• % change from 20063.9Kidnapping0000• Adult arrest total208Pornography0000• Juvenile arrest total85Prostitution0000• Arrest Rate per 100,000 population2303.5Forcible Sodomy0000• Arrest Rate per 100,000 population2303.5Forcible Fondling Incest5330• Arrest Rate per 100,000 population2303.5Forcible Fondling Naturory Rape4430• Arrest Rate per 100,000 population2303.5Forcible Fondling Naturory Rape1110• Arrest Rate per 100,000 population111000• Arrest Rate per 100,000 population2303.5Forcible Fondling Naturory Rape5330• Arrest Rate per 100,000 population111000• Arrest Rate per 100,000 population1110• Arrest Rate per 100,000 population00000• Arrest Rate per 100,000 population00000• Arrest Rate per 100,000 population1110• Arrest Rate per 100,000 population0000• Arr			Embezzlement	1	1	1	0
• Arrest total 293 Gambling 0 0 0 • % change from 2006 3.9 Kidnapping 0 0 0 0 • Adult arrest total 208 Pornography 0 0 0 0 0 • Juvenile arrest total 85 Prostitution 0 0 0 0 0 • Arrest Rate per Sexual Assault w/Object 0 0 0 0 0 100,000 population 2303.5 Forcible Fondling 5 3 3 0 Incest 1 1 1 0 0 0 0 Veapon Law Violation 1 1 1 0 0 0			Extortion/Blackmail	0	0	0	0
 % change from 2006 3.9 Adult arrest total 208 Juvenile arrest total 85 Prostitution 0 Forcible Sodomy 0 O Arrest Rate per 2033.5 Forcible Fondling 5 Incest 1 Statutory Rape 4 Stolen Property 0 O O O O 	Arrest Overview		Fraud	11	1	0	0
 Adult arrest total 208 Juvenile arrest total 85 Prostitution 0 Forcible Sodomy 0 O Arrest Rate per 2303.5 Forcible Fondling 5 O Statutory Rape 4 Stolen Property 0 O O O 	 Arrest total 	293	Gambling	0	0	0	0
 Juvenile arrest total 85 Prostitution 0 Forcible Sodomy 0 Arrest Rate per 2100,000 population 2303.5 Forcible Fondling 5 Incest 1 Incest 1 Statutory Rape 4 Stolen Property 0 Weapon Law Violation 1 Incest 1 				0	0	0	0
 Arrest Rate per 100,000 population 2303.5 Forcible Sodomy Sexual Assault w/Object O O	 Adult arrest total 	208		0	0	0	0
 Arrest Rate per Sexual Assault w/Object 0 <li0< li=""> <li0< li=""> <li0< li=""> 0 0<td> Juvenile arrest total </td><td>85</td><td>Prostitution</td><td>0</td><td>0</td><td>0</td><td>0</td></li0<></li0<></li0<>	 Juvenile arrest total 	85	Prostitution	0	0	0	0
100,000 population 2303.5 Forcible Fondling 5 3 3 0 Incest 1 1 1 1 0 Statutory Rape 4 4 3 0 Stolen Property 0 0 0 Weapon Law Violation 1 1 1 0			Forcible Sodomy	0	0	0	0
Incest1110Statutory Rape4430Stolen Property0000Weapon Law Violation1110	 Arrest Rate per 			0	0	0	0
Statutory Rape4430Stolen Property0000Weapon Law Violation1110	100,000 population	2303.5	Forcible Fondling	5	3	3	0
Stolen Property0000Weapon Law Violation1110				1	1	1	0
Weapon Law Violation 1 1 1 0				4	4	3	0
				0	0	0	0
Total Group "A" 300 136 72 42				1	1	1	0
			Total Group "A"	300	136	72	42



	Arrests		
Group "B" Arrests	Adult	Juvenile	
Bad Checks	1	0	
Curfew/Vagrancy	0	9	
Disorderly Conduct	16	5	
DUI	39	1	
Drunkenness	3	0	
Family Offense-nonviolent	5	0	
Liquor Law Violation	23	10	
Peeping Tom	0	0	
Runaways	0	9	
Trespass	11	2	
All Other Offenses	38	7	
Total Group "B"	136	43	

page 152