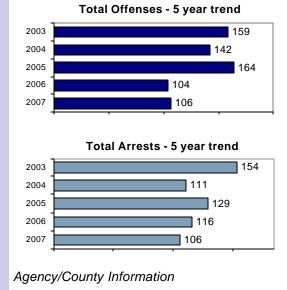
### Agency 2007 Crime Report

# **St. Anthony Police Department**

Population: 3,383 County: Fremont

| -  |        | •                       |            |           |         |          |
|--|--------|-------------------------|------------|-----------|---------|----------|
|  |        |                         | Offenses   |           | Arrests |          |
|  |        | Group "A" Offenses      | # Reported | # Cleared | Adult   | Juvenile |
|  |        | Murder                  | 0          | 0         | 0       | 0        |
| Offense Overview                           |        | Negligent Manslaughter  | 0          | 0         | 0       | 0        |
| <ul> <li>Offense total</li> </ul>          | 106    | Forcible Rape           | 0          | 0         | 0       | 0        |
| <ul> <li>% change from 2006</li> </ul>     | 1.9    | Robbery                 | 0          | 0         | 0       | 0        |
| <ul> <li># of cleared offenses</li> </ul>  | 57     | Aggravated Assault      | 6          | 4         | 4       | 0        |
| <ul> <li>Percent cleared</li> </ul>        | 53.8   | Burglary                | 8          | 5         | 2       | 2        |
|  |        | Larceny                 | 38         | 12        | 4       | 6        |
| <ul> <li>Group "A" Crime Rate</li> </ul>   |        | Motor Vehicle Theft     | 0          | 0         | 0       | 0        |
| per 100,000 population                     | 3133.3 | Arson                   | 0          | 0         | 0       | 0        |
|  |        | Simple Assault          | 13         | 10        | 9       | 1        |
| <ul> <li>Summary based reportir</li> </ul> | ng     | Intimidation            | 4          | 2         | 1       | 0        |
| crime rate per 100,000                     |        | Bribery                 | 0          | 0         | 0       | 0        |
| population is calculated                   |        | Counterfeiting/Forgery  | 0          | 0         | 0       | 0        |
| for other state crime                      |        | Vandalism               | 16         | 6         | 2       | 4        |
| comparisons only.                          | 1537.1 | Drug/Narcotics          | 5          | 5         | 4       | 0        |
|  |        | Drug Equipment          | 5          | 5         | 3       | 0        |
|  |        | Embezzlement            | 0          | 0         | 0       | 0        |
|  |        | Extortion/Blackmail     | 0          | 0         | 0       | 0        |
| Arrest Overview                            |        | Fraud                   | 1          | 1         | 1       | 0        |
| <ul> <li>Arrest total</li> </ul>           | 106    | Gambling                | 0          | 0         | 0       | 0        |
| <ul> <li>% change from 2006</li> </ul>     | -8.6   | Kidnapping              | 0          | 0         | 0       | 0        |
| <ul> <li>Adult arrest total</li> </ul>     | 82     | Pornography             | 0          | 0         | 0       | 0        |
| <ul> <li>Juvenile arrest total</li> </ul>  | 24     | Prostitution            | 0          | 0         | 0       | 0        |
|  |        | Forcible Sodomy         | 0          | 0         | 0       | 0        |
| <ul> <li>Arrest Rate per</li> </ul>        |        | Sexual Assault w/Object | 0          | 0         | 0       | 0        |
| 100,000 population                         | 3133.3 | Forcible Fondling       | 4          | 3         | 0       | 0        |
|  |        | Incest                  | 0          | 0         | 0       | 0        |
|  |        | Statutory Rape          | 2          | 2         | 1       | 0        |
|  |        | Stolen Property         | 1          | 1         | 0       | 0        |
|  |        | Weapon Law Violation    | 3          | 1         | 0       | 0        |
|  |        | Total Group "A"         | 106        | 57        | 31      | 13       |



|                           | Arrests |          |  |
|---------------------------|---------|----------|--|
| Group "B" Arrests         | Adult   | Juvenile |  |
| Bad Checks                | 1       | 0        |  |
| Curfew/Vagrancy           | 0       | 2        |  |
| Disorderly Conduct        | 4       | 2        |  |
| DUI                       | 23      | 0        |  |
| Drunkenness               | 0       | 0        |  |
| Family Offense-nonviolent | 0       | 0        |  |
| Liquor Law Violation      | 12      | 1        |  |
| Peeping Tom               | 0       | 0        |  |
| Runaways                  | 0       | 2        |  |
| Trespass                  | 0       | 0        |  |
| All Other Offenses        | 11      | 4        |  |
| Total Group "B"           | 51      | 11       |  |

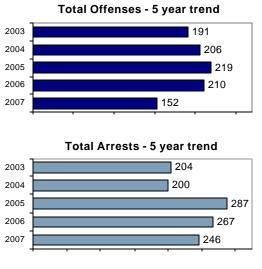
page 153

#### Agency 2007 Crime Report

## **Fremont County Sheriff**

Population: 9,125 County: Fremont

|   |        |                         |            |           |         | Fremont  |
|---|--------|-------------------------|------------|-----------|---------|----------|
|   |        |                         | Offenses   |           | Arrests |          |
|   |        | Group "A" Offenses      | # Reported | # Cleared | Adult   | Juvenile |
|   |        | Murder                  | 0          | 0         | 0       | 0        |
| Offense Overview                          |        | Negligent Manslaughter  | 0          | 0         | 0       | 0        |
| <ul> <li>Offense total</li> </ul>         | 152    | Forcible Rape           | 0          | 0         | 0       | 0        |
| <ul> <li>% change from 2006</li> </ul>    | -27.6  | Robbery                 | 0          | 0         | 0       | 0        |
| <ul> <li># of cleared offenses</li> </ul> | 87     | Aggravated Assault      | 7          | 7         | 7       | 1        |
| <ul> <li>Percent cleared</li> </ul>       | 57.2   | Burglary                | 13         | 2         | 3       | 1        |
|   |        | Larceny                 | 39         | 3         | 2       | 0        |
| <ul> <li>Group "A" Crime Rate</li> </ul>  |        | Motor Vehicle Theft     | 4          | 2         | 1       | 1        |
| per 100,000 population                    | 1665.8 | Arson                   | 0          | 0         | 0       | 0        |
|   |        | Simple Assault          | 36         | 34        | 20      | 8        |
| <ul> <li>Summary based reporti</li> </ul> | ng     | Intimidation            | 0          | 0         | 0       | 0        |
| crime rate per 100,000                    |        | Bribery                 | 0          | 0         | 0       | 0        |
| population is calculated                  |        | Counterfeiting/Forgery  | 0          | 0         | 0       | 0        |
| for other state crime                     |        | Vandalism               | 16         | 5         | 4       | 1        |
| comparisons only.                         | 690.4  | Drug/Narcotics          | 18         | 17        | 14      | 4        |
|   |        | Drug Equipment          | 15         | 15        | 7       | 1        |
|   |        | Embezzlement            | 0          | 0         | 0       | 0        |
|   |        | Extortion/Blackmail     | 0          | 0         | 0       | 0        |
| Arrest Overview                           |        | Fraud                   | 0          | 0         | 0       | 0        |
| <ul> <li>Arrest total</li> </ul>          | 246    | Gambling                | 0          | 0         | 0       | 0        |
| <ul> <li>% change from 2006</li> </ul>    | -7.9   | Kidnapping              | 0          | 0         | 0       | 0        |
| <ul> <li>Adult arrest total</li> </ul>    | 206    | Pornography             | 0          | 0         | 0       | 0        |
| <ul> <li>Juvenile arrest total</li> </ul> | 40     | Prostitution            | 0          | 0         | 0       | 0        |
|   |        | Forcible Sodomy         | 0          | 0         | 0       | 0        |
| <ul> <li>Arrest Rate per</li> </ul>       |        | Sexual Assault w/Object | 0          | 0         | 0       | 0        |
| 100,000 population                        | 2695.9 | Forcible Fondling       | 1          | 0         | 0       | 0        |
|   |        | Incest                  | 0          | 0         | 0       | 0        |
|   |        | Statutory Rape          | 1          | 1         | 0       | 0        |
|   |        | Stolen Property         | 1          | 0         | 0       | 0        |
|   |        | Weapon Law Violation    | 1          | 1         | 1       | 0        |
|   |        | Total Group "A"         | 152        | 87        | 59      | 17       |



Agency/County Information

#### Arrests Group "B" Arrests Adult Juvenile Bad Checks 1 0 0 Curfew/Vagrancy 0 **Disorderly Conduct** 0 0 DUI 56 1 Drunkenness 0 0 Family Offense-nonviolent 1 1 6 Liquor Law Violation 40 Peeping Tom 0 0 Runaways 0 0 Trespass 1 0 All Other Offenses 48 15 Total Group "B" 147 23

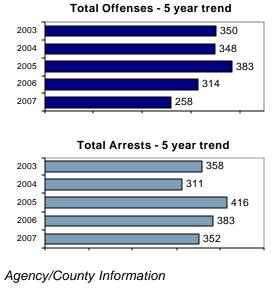
page 154

### Agency 2007 Crime Report

# Fremont County Total

Population: 12,508 County: Fremont

|  |        |                         | Offenses   |           | Arrests |          |
|--|--------|-------------------------|------------|-----------|---------|----------|
|  |        | Group "A" Offenses      | # Reported | # Cleared | Adult   | Juvenile |
|  |        | Murder                  | 0          | 0         | 0       | 0        |
| Offense Overview                           |        | Negligent Manslaughter  | 0          | 0         | 0       | 0        |
| <ul> <li>Offense total</li> </ul>          | 258    | Forcible Rape           | 0          | 0         | 0       | 0        |
| <ul> <li>% change from 2006</li> </ul>     | -17.8  | Robbery                 | 0          | 0         | 0       | 0        |
| <ul> <li># of cleared offenses</li> </ul>  | 144    | Aggravated Assault      | 13         | 11        | 11      | 1        |
| <ul> <li>Percent cleared</li> </ul>        | 55.8   | Burglary                | 21         | 7         | 5       | 3        |
|  |        | Larceny                 | 77         | 15        | 6       | 6        |
| <ul> <li>Group "A" Crime Rate</li> </ul>   |        | Motor Vehicle Theft     | 4          | 2         | 1       | 1        |
| per 100,000 population                     | 2062.7 | Arson                   | 0          | 0         | 0       | 0        |
|  |        | Simple Assault          | 49         | 44        | 29      | 9        |
| <ul> <li>Summary based reportir</li> </ul> | ng     | Intimidation            | 4          | 2         | 1       | 0        |
| crime rate per 100,000                     |        | Bribery                 | 0          | 0         | 0       | 0        |
| population is calculated                   |        | Counterfeiting/Forgery  | 0          | 0         | 0       | 0        |
| for other state crime                      |        | Vandalism               | 32         | 11        | 6       | 5        |
| comparisons only.                          | 919.4  | Drug/Narcotics          | 23         | 22        | 18      | 4        |
|  |        | Drug Equipment          | 20         | 20        | 10      | 1        |
|  |        | Embezzlement            | 0          | 0         | 0       | 0        |
|  |        | Extortion/Blackmail     | 0          | 0         | 0       | 0        |
| Arrest Overview                            |        | Fraud                   | 1          | 1         | 1       | 0        |
| <ul> <li>Arrest total</li> </ul>           | 352    | Gambling                | 0          | 0         | 0       | 0        |
| <ul> <li>% change from 2006</li> </ul>     | -8.1   | Kidnapping              | 0          | 0         | 0       | 0        |
| <ul> <li>Adult arrest total</li> </ul>     | 288    | Pornography             | 0          | 0         | 0       | 0        |
| <ul> <li>Juvenile arrest total</li> </ul>  | 64     | Prostitution            | 0          | 0         | 0       | 0        |
|  |        | Forcible Sodomy         | 0          | 0         | 0       | 0        |
| <ul> <li>Arrest Rate per</li> </ul>        |        | Sexual Assault w/Object | 0          | 0         | 0       | 0        |
| 100,000 population                         | 2814.2 | Forcible Fondling       | 5          | 3         | 0       | 0        |
|  |        | Incest                  | 0          | 0         | 0       | 0        |
|  |        | Statutory Rape          | 3          | 3         | 1       | 0        |
|  |        | Stolen Property         | 2          | 1         | 0       | 0        |
|  |        | Weapon Law Violation    | 4          | 2         | 1       | 0        |
|  |        | Total Group "A"         | 258        | 144       | 90      | 30       |



|                           | Arrests |          |  |
|---------------------------|---------|----------|--|
| Group "B" Arrests         | Adult   | Juvenile |  |
| Bad Checks                | 2       | 0        |  |
| Curfew/Vagrancy           | 0       | 2        |  |
| Disorderly Conduct        | 4       | 2        |  |
| DUI                       | 79      | 1        |  |
| Drunkenness               | 0       | 0        |  |
| Family Offense-nonviolent | 1       | 1        |  |
| Liquor Law Violation      | 52      | 7        |  |
| Peeping Tom               | 0       | 0        |  |
| Runaways                  | 0       | 2        |  |
| Trespass                  | 1       | 0        |  |
| All Other Offenses        | 59      | 19       |  |
| Total Group "B"           | 198     | 34       |  |

page 155