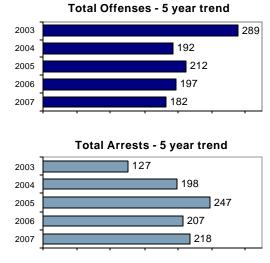
## **Gooding Police Department**

Population: 3,267 County: Gooding

				enses	Arre	ests
		Group "A" Offenses	# Reported	# Cleared	Adult	Juvenile
		Murder	0	0	0	0
Offense Overview		Negligent Manslaughter	0	0	0	0
<ul> <li>Offense total</li> </ul>	182	Forcible Rape	4	2	2	0
<ul> <li>% change from 2006</li> </ul>	-7.6	Robbery	0	0	0	0
<ul> <li># of cleared offenses</li> </ul>	86	Aggravated Assault	7	7	6	0
<ul> <li>Percent cleared</li> </ul>	47.3	Burglary	9	2	2	0
		Larceny	44	8	4	5
<ul> <li>Group "A" Crime Rate</li> </ul>		Motor Vehicle Theft	8	2	2	0
per 100,000 population	5570.9	Arson	0	0	0	0
		Simple Assault	33	31	21	3
<ul> <li>Summary based reporti</li> </ul>	ng	Intimidation	1	1	1	0
crime rate per 100,000		Bribery	0	0	0	0
population is calculated		Counterfeiting/Forgery	0	0	0	0
for other state crime		Vandalism	35	10	4	6
comparisons only.	2203.9	Drug/Narcotics	11	9	7	0
		Drug Equipment	10	8	2	4
		Embezzlement	0	0	0	0
		Extortion/Blackmail	0	0	0	0
Arrest Overview		Fraud	9	0	0	0
<ul> <li>Arrest total</li> </ul>	218	Gambling	0	0	0	0
<ul> <li>% change from 2006</li> </ul>	5.3	Kidnapping	0	0	0	0
<ul> <li>Adult arrest total</li> </ul>	189	Pornography	0	0	0	0
<ul> <li>Juvenile arrest total</li> </ul>	29	Prostitution	0	0	0	0
		Forcible Sodomy	0	0	0	0
Arrest Rate per		Sexual Assault w/Object	0	0	0	0
100,000 population	6672.8	Forcible Fondling	8	5	5	0
		Incest	0	0	0	0
		Statutory Rape	0	0	0	0
		Stolen Property	2	1	0	0
		Weapon Law Violation	1	0	0	0
		Total Group "A"	182	86	56	18



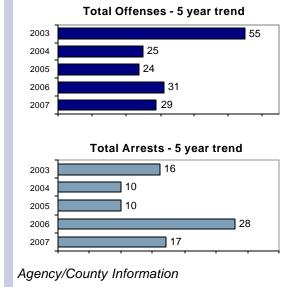
Agency/County	Information
---------------	-------------

	Arrests		
Group "B" Arrests	Adult Juver		
Bad Checks	0	0	
Curfew/Vagrancy	1	0	
Disorderly Conduct	11	3	
DUI	42	2	
Drunkenness	1	0	
Family Offense-nonviolent	0	0	
Liquor Law Violation	14	2	
Peeping Tom	0	0	
Runaways	0	1	
Trespass	1	0	
All Other Offenses	63	3	
Total Group "B"	133	11	

# Hagerman Police Department

Population: 763 County: Gooding

-		•				
			Offenses		Arrests	
		Group "A" Offenses	# Reported	# Cleared	Adult	Juvenile
		Murder	0	0	0	0
Offense Overview		Negligent Manslaughter	0	0	0	0
<ul> <li>Offense total</li> </ul>	29	Forcible Rape	0	0	0	0
<ul> <li>% change from 2006</li> </ul>	-6.5	Robbery	0	0	0	0
<ul> <li># of cleared offenses</li> </ul>	11	Aggravated Assault	5	4	3	0
<ul> <li>Percent cleared</li> </ul>	37.9	Burglary	2	0	0	0
		Larceny	1	1	1	0
<ul> <li>Group "A" Crime Rate</li> </ul>		Motor Vehicle Theft	0	0	0	0
per 100,000 population	3800.8	Arson	0	0	0	0
		Simple Assault	9	3	2	0
<ul> <li>Summary based reportin</li> </ul>	g	Intimidation	3	0	0	0
crime rate per 100,000		Bribery	0	0	0	0
population is calculated		Counterfeiting/Forgery	0	0	0	0
for other state crime		Vandalism	2	0	0	0
comparisons only.	1048.5	Drug/Narcotics	2	2	0	1
		Drug Equipment	1	1	0	0
		Embezzlement	0	0	0	0
		Extortion/Blackmail	0	0	0	0
Arrest Overview		Fraud	4	0	0	0
<ul> <li>Arrest total</li> </ul>	17	Gambling	0	0	0	0
<ul> <li>% change from 2006</li> </ul>	-39.3	Kidnapping	0	0	0	0
<ul> <li>Adult arrest total</li> </ul>	16	Pornography	0	0	0	0
<ul> <li>Juvenile arrest total</li> </ul>	1	Prostitution	0	0	0	0
		Forcible Sodomy	0	0	0	0
Arrest Rate per		Sexual Assault w/Object	0	0	0	0
100,000 population	2228.0	Forcible Fondling	0	0	0	0
		Incest	0	0	0	0
		Statutory Rape	0	0	0	0
		Stolen Property	0	0	0	0
		Weapon Law Violation	0	0	0	0
		Total Group "A"	29	11	6	1



	Arrests		
Group "B" Arrests	Adult	Juvenile	
Bad Checks	0	0	
Curfew/Vagrancy	0	0	
Disorderly Conduct	1	0	
DUI	3	0	
Drunkenness	1	0	
Family Offense-nonviolent	0	0	
Liquor Law Violation	0	0	
Peeping Tom	0	0	
Runaways	0	0	
Trespass	0	0	
All Other Offenses	5	0	
Total Group "B"	10	0	

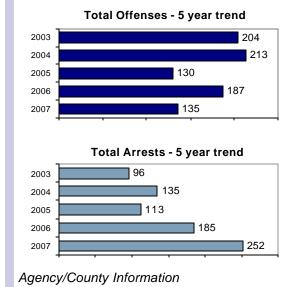
page 160

2007 Crime In Idaho

## Wendell Police Department

Population: 2,448 County: Gooding

			Offe	enses	Arr	ests
		Group "A" Offenses	# Reported	# Cleared	Adult	Juvenile
		Murder	0	0	0	0
Offense Overview		Negligent Manslaughter	0	0	0	0
<ul> <li>Offense total</li> </ul>	135	Forcible Rape	0	0	0	0
<ul> <li>% change from 2006</li> </ul>	-27.8	Robbery	0	0	0	0
<ul> <li># of cleared offenses</li> </ul>	67	Aggravated Assault	4	4	2	4
<ul> <li>Percent cleared</li> </ul>	49.6	Burglary	8	3	2	1
		Larceny	23	0	0	0
<ul> <li>Group "A" Crime Rate</li> </ul>		Motor Vehicle Theft	10	3	1	1
per 100,000 population	5514.7	Arson	1	0	0	0
		Simple Assault	36	27	13	8
<ul> <li>Summary based reportir</li> </ul>	ng	Intimidation	2	0	0	0
crime rate per 100,000		Bribery	0	0	0	0
population is calculated		Counterfeiting/Forgery	0	0	0	0
for other state crime		Vandalism	22	5	1	5
comparisons only.	1879.1	Drug/Narcotics	10	10	13	1
		Drug Equipment	12	12	0	1
		Embezzlement	0	0	0	0
		Extortion/Blackmail	0	0	0	0
Arrest Overview		Fraud	3	0	0	0
<ul> <li>Arrest total</li> </ul>	252	Gambling	0	0	0	0
<ul> <li>% change from 2006</li> </ul>	36.2	Kidnapping	0	0	0	0
<ul> <li>Adult arrest total</li> </ul>	210	Pornography	0	0	0	0
<ul> <li>Juvenile arrest total</li> </ul>	42	Prostitution	0	0	0	0
		Forcible Sodomy	0	0	0	0
<ul> <li>Arrest Rate per</li> </ul>		Sexual Assault w/Object	0	0	0	0
100,000 population	10294.1	Forcible Fondling	1	1	1	0
		Incest	0	0	0	0
		Statutory Rape	0	0	0	0
		Stolen Property	0	0	0	0
		Weapon Law Violation	3	2	0	0
		Total Group "A"	135	67	33	21



	Arrests		
Group "B" Arrests	Adult	Juvenile	
Bad Checks	0	0	
Curfew/Vagrancy	1	0	
Disorderly Conduct	2	0	
DUI	42	0	
Drunkenness	0	0	
Family Offense-nonviolent	1	0	
Liquor Law Violation	9	3	
Peeping Tom	0	0	
Runaways	0	1	
Trespass	0	0	
All Other Offenses	122	17	
Total Group "B"	177	21	

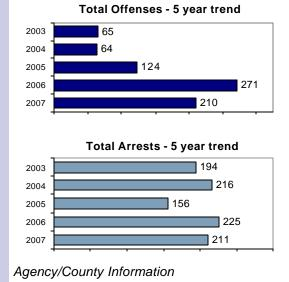
page 161

# **Gooding County Sheriff**

Population: County:

8,018 Gooding

		÷	enses	Arr	ests
	Group "A" Offenses	# Reported	# Cleared	Adult	Juvenile
	Murder	1	0	0	0
Offense Overview	Negligent Manslaughter	0	0	0	0
Offense total 210	Forcible Rape	2	0	0	0
• % change from 2006 -22.5	Robbery	0	0	0	0
• # of cleared offenses 103	Aggravated Assault	15	14	10	1
Percent cleared 49.0	Burglary	15	2	1	0
	Larceny	30	9	17	4
<ul> <li>Group "A" Crime Rate</li> </ul>	Motor Vehicle Theft	12	2	1	1
per 100,000 population 2619.1	Arson	0	0	0	0
	Simple Assault	50	35	22	6
<ul> <li>Summary based reporting</li> </ul>	Intimidation	3	1	1	0
crime rate per 100,000	Bribery	0	0	0	0
population is calculated	Counterfeiting/Forgery	1	1	1	0
for other state crime	Vandalism	17	6	3	1
comparisons only. 935.4	Drug/Narcotics	25	16	16	0
	Drug Equipment	10	8	2	0
	Embezzlement	0	0	0	0
	Extortion/Blackmail	0	0	0	0
Arrest Overview	Fraud	7	0	0	0
Arrest total 211	Gambling	0	0	0	0
• % change from 2006 -6.2	Kidnapping	3	2	4	0
Adult arrest total     184	Pornography	0	0	0	0
Juvenile arrest total 27	Prostitution	0	0	0	0
	Forcible Sodomy	0	0	0	0
<ul> <li>Arrest Rate per</li> </ul>	Sexual Assault w/Object	0	0	0	0
100,000 population 2631.6	Forcible Fondling	13	4	1	0
	Incest	0	0	0	0
	Statutory Rape	0	0	0	0
	Stolen Property	4	2	0	0
	Weapon Law Violation	2	1	1	0
	Total Group "A"	210	103	80	13



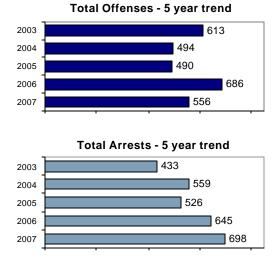
	Arrests		
Group "B" Arrests	Adult	Juvenile	
Bad Checks	0	0	
Curfew/Vagrancy	0	0	
Disorderly Conduct	1	0	
DUI	40	0	
Drunkenness	0	0	
Family Offense-nonviolent	0	0	
Liquor Law Violation	8	3	
Peeping Tom	0	0	
Runaways	0	1	
Trespass	3	3	
All Other Offenses	52	7	
Total Group "B"	104	14	

# **Gooding County Total**

Population:

14,496 County: Gooding

	Offenses		Arre	ests	
	Group "A" Offenses	# Reported	# Cleared	Adult	Juvenile
	Murder	1	0	0	0
Offense Overview	Negligent Manslaughter	0	0	0	0
Offense total     556	Forcible Rape	6	2	2	0
• % change from 2006 -19.0	Robbery	0	0	0	0
• # of cleared offenses 267	Aggravated Assault	31	29	21	5
Percent cleared 48.0	Burglary	34	7	5	1
	Larceny	98	18	22	9
<ul> <li>Group "A" Crime Rate</li> </ul>	Motor Vehicle Theft	30	7	4	2
per 100,000 population 3835.5	Arson	1	0	0	0
	Simple Assault	128	96	58	17
<ul> <li>Summary based reporting</li> </ul>	Intimidation	9	2	2	0
crime rate per 100,000	Bribery	0	0	0	0
population is calculated	Counterfeiting/Forgery	1	1	1	0
for other state crime	Vandalism	76	21	8	12
comparisons only. 1386.6	Drug/Narcotics	48	37	36	2
	Drug Equipment	33	29	4	5
	Embezzlement	0	0	0	0
	Extortion/Blackmail	0	0	0	0
Arrest Overview	Fraud	23	0	0	0
Arrest total     698	Gambling	0	0	0	0
• % change from 2006 8.2	Kidnapping	3	2	4	0
Adult arrest total     599	Pornography	0	0	0	0
Juvenile arrest total     99	Prostitution	0	0	0	0
	Forcible Sodomy	0	0	0	0
<ul> <li>Arrest Rate per</li> </ul>	Sexual Assault w/Object	0	0	0	0
100,000 population 4815.1	Forcible Fondling	22	10	7	0
	Incest	0	0	0	0
	Statutory Rape	0	0	0	0
	Stolen Property	6	3	0	0
	Weapon Law Violation	6	3	1	0
	Total Group "A"	556	267	175	53



Agency/County Information

#### Arrests Group "B" Arrests Adult Juvenile Bad Checks 0 0 2 Curfew/Vagrancy 0 Disorderly Conduct 15 3 DUI 127 2 Drunkenness 2 0 Family Offense-nonviolent 1 0 Liquor Law Violation 31 8 Peeping Tom 0 0 Runaways 0 3 Trespass 4 3 All Other Offenses 242 27 Total Group "B" 424 46

page 163