# **Cottonwood Police Department**

Population: 1,062 County: Idaho

### Offense Overview

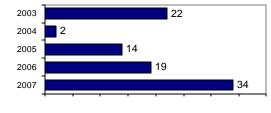
- Offense total 34 • % change from 2006 78.9 • # of cleared offenses 11 Percent cleared 32.4
- Group "A" Crime Rate per 100,000 population 3201.5
- · Summary based reporting crime rate per 100,000 population is calculated for other state crime comparisons only. 1789.1

#### **Arrest Overview**

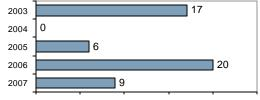
- Arrest total 9 • % change from 2006 -55.0 Adult arrest total Juvenile arrest total 1
- Arrest Rate per 100,000 population 847.5

	Offe	enses	Arre	ests
Group "A" Offenses	# Reported	# Cleared	Adult	Juvenile
Murder	0	0	0	0
Negligent Manslaughter	0	0	0	0
Forcible Rape	0	0	0	0
Robbery	0	0	0	0
Aggravated Assault	4	3	3	0
Burglary	5	1	0	0
Larceny	10	0	0	0
Motor Vehicle Theft	0	0	0	0
Arson	0	0	0	0
Simple Assault	1	1	0	0
Intimidation	0	0	0	0
Bribery	0	0	0	0
Counterfeiting/Forgery	0	0	0	0
Vandalism	5	3	1	1
Drug/Narcotics	1	0	0	0
Drug Equipment	1	0	0	0
Embezzlement	0	0	0	0
Extortion/Blackmail	0	0	0	0
Fraud	6	2	1	0
Gambling	0	0	0	0
Kidnapping	1	1	1	0
Pornography	0	0	0	0
Prostitution	0	0	0	0
Forcible Sodomy	0	0	0	0
Sexual Assault w/Object	0	0	0	0
Forcible Fondling	0	0	0	0
Incest	0	0	0	0
Statutory Rape	0	0	0	0
Stolen Property	0	0	0	0
Weapon Law Violation	0	0	0	0
Total Group "A"	34	11	6	1

### Total Offenses - 5 year trend



# Total Arrests - 5 year trend



	Arrests		
Group "B" Arrests	Adult	Juvenile	
Bad Checks	0	0	
Curfew/Vagrancy	0	0	
Disorderly Conduct	2	0	
DUI	0	0	
Drunkenness	0	0	
Family Offense-nonviolent	0	0	
Liquor Law Violation	0	0	
Peeping Tom	0	0	
Runaways	0	0	
Trespass	0	0	
All Other Offenses	0	0	
Total Group "B"	2	0	

Agency/County Information

page 164

2007 Crime In Idaho

# **Grangeville Police Department**

Population: 3,171 County: Idaho

### Offense Overview

- Offense total
  % change from 2006
  # of cleared offenses
  Percent cleared
  60.5
- Group "A" Crime Rate per 100,000 population 8546.2
- Summary based reporting crime rate per 100,000 population is calculated for other state crime comparisons only. 2680.5

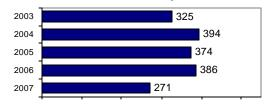
#### **Arrest Overview**

<ul> <li>Arrest total</li> </ul>	362
<ul><li>% change from 2006</li></ul>	-19.6
<ul> <li>Adult arrest total</li> </ul>	275
<ul> <li>Juvenile arrest total</li> </ul>	87


Arrest Rate per 100,000 population 11416.0

	Offenses			ests
Group "A" Offenses	# Reported	# Cleared	Adult	Juvenile
Murder	0	0	0	0
Negligent Manslaughter	0	0	0	0
Forcible Rape	2	0	0	1
Robbery	0	0	0	0
Aggravated Assault	7	7	2	2
Burglary	15	1	0	0
Larceny	58	16	16	10
Motor Vehicle Theft	3	1	1	0
Arson	0	0	0	0
Simple Assault	101	97	64	15
Intimidation	1	0	0	0
Bribery	0	0	0	0
Counterfeiting/Forgery	2	0	1	0
Vandalism	54	17	4	10
Drug/Narcotics	4	4	3	1
Drug Equipment	10	10	4	2
Embezzlement	0	0	0	0
Extortion/Blackmail	0	0	0	0
Fraud	8	5	3	0
Gambling	0	0	0	0
Kidnapping	0	0	0	0
Pornography	0	0	0	0
Prostitution	0	0	0	0
Forcible Sodomy	0	0	0	0
Sexual Assault w/Object	0	0	0	0
Forcible Fondling	4	4	0	2
Incest	0	0	0	0
Statutory Rape	0	0	0	0
Stolen Property	1	1	1	0
Weapon Law Violation	1	1	1	0
Total Group "A"	271	164	100	43

### Total Offenses - 5 year trend



#### Total Arrests - 5 year trend



Arrests	
Adult	Juvenile
16	0
0	9
34	4
18	3
0	0
3	0
22	7
0	0
0	1
4	1
78	19
175	44
	Adult  16 0 34 18 0 3 22 0 4 78

Agency/County Information

page 165

2007 Crime In Idaho

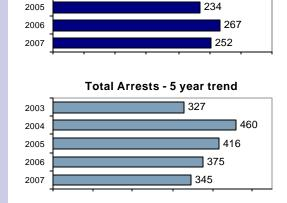
# **Idaho County Sheriff**

Population: 11,639 County: Idaho

Offense Overview Offense total Change from 2006 For cleared offenses Percent cleared Group "A" Crime Rate per 100,000 population Summary based reportin crime rate per 100,000 population is calculated for other state crime comparisons only.	252 - <b>5.6</b> 150 59.5 2165.1 g
Arrest Overview  Arrest total  Change from 2006  Adult arrest total  Juvenile arrest total  Arrest Rate per 100,000 population	345 - <b>8.0</b> 325 20 2964.2

	Offe	enses	Arre	ests
Group "A" Offenses	# Reported	# Cleared	Adult	Juvenile
Murder	0	0	0	0
Negligent Manslaughter	0	0	0	0
Forcible Rape	1	1	1	0
Robbery	1	1	1	0
Aggravated Assault	24	24	13	0
Burglary	27	6	5	0
Larceny	59	14	7	2
Motor Vehicle Theft	4	1	0	1
Arson	0	0	0	0
Simple Assault	48	45	34	3
Intimidation	0	0	0	0
Bribery	0	0	0	0
Counterfeiting/Forgery	0	0	0	0
Vandalism	37	9	4	2
Drug/Narcotics	21	21	24	1
Drug Equipment	20	19	7	1
Embezzlement	0	0	0	0
Extortion/Blackmail	0	0	0	0
Fraud	2	1	1	0
Gambling	0	0	0	0
Kidnapping	4	4	1	0
Pornography	0	0	0	0
Prostitution	0	0	0	0
Forcible Sodomy	0	0	0	0
Sexual Assault w/Object	0	0	0	0
Forcible Fondling	0	0	1	0
Incest	0	0	0	0
Statutory Rape	1	1	0	0
Stolen Property	1	1	1	0
Weapon Law Violation	2	2	0	0
Total Group "A"	252	150	100	10

### Total Offenses - 5 year trend



	Arrests		
Group "B" Arrests	Adult	Juvenile	
Bad Checks	0	0	
Curfew/Vagrancy	0	0	
Disorderly Conduct	25	0	
DUI	61	0	
Drunkenness	0	0	
Family Offense-nonviolent	0	0	
Liquor Law Violation	20	8	
Peeping Tom	0	0	
Runaways	0	0	
Trespass	6	0	
All Other Offenses	113	2	
Total Group "B"	225	10	

Agency/County Information

2003 2004

page 166

2007 Crime In Idaho

# **Idaho County Total**

Population: 15,872 County: Idaho

Offense Overview	
<ul> <li>Offense total</li> </ul>	

- Offense total
  % change from 2006
  # of cleared offenses
  Percent cleared
  58.3
- Group "A" Crime Rate per 100,000 population 3509.3
- Summary based reporting crime rate per 100,000 population is calculated for other state crime comparisons only.
   1386.1

#### **Arrest Overview**

<ul> <li>Arrest total</li> </ul>	716
<ul><li>% change from 2006</li></ul>	-15.3
<ul> <li>Adult arrest total</li> </ul>	608
<ul> <li>Juvenile arrest total</li> </ul>	108

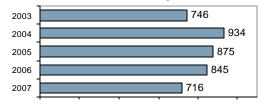
Arrest Rate per 100,000 population 4511.1

	Offenses		Arre	ests
Group "A" Offenses	# Reported	# Cleared	Adult	Juvenile
Murder	0	0	0	0
Negligent Manslaughter	0	0	0	0
Forcible Rape	3	1	1	1
Robbery	1	1	1	0
Aggravated Assault	35	34	18	2
Burglary	47	8	5	0
Larceny	127	30	23	12
Motor Vehicle Theft	7	2	1	1
Arson	0	0	0	0
Simple Assault	150	143	98	18
Intimidation	1	0	0	0
Bribery	0	0	0	0
Counterfeiting/Forgery	2	0	1	0
Vandalism	96	29	9	13
Drug/Narcotics	26	25	27	2
Drug Equipment	31	29	11	3
Embezzlement	0	0	0	0
Extortion/Blackmail	0	0	0	0
Fraud	16	8	5	0
Gambling	0	0	0	0
Kidnapping	5	5	2	0
Pornography	0	0	0	0
Prostitution	0	0	0	0
Forcible Sodomy	0	0	0	0
Sexual Assault w/Object	0	0	0	0
Forcible Fondling	4	4	1	2
Incest	0	0	0	0
Statutory Rape	1	1	0	0
Stolen Property	2	2	2	0
Weapon Law Violation	3	3	1	0
Total Group "A"	557	325	206	54

### Total Offenses - 5 year trend



### Total Arrests - 5 year trend



	Arrests	
Group "B" Arrests	Adult	Juvenile
Bad Checks	16	0
Curfew/Vagrancy	0	9
Disorderly Conduct	61	4
DUI	79	3
Drunkenness	0	0
Family Offense-nonviolent	3	0
Liquor Law Violation	42	15
Peeping Tom	0	0
Runaways	0	1
Trespass	10	1
All Other Offenses	191	21
Total Group "B"	402	54

Agency/County Information

page 167

2007 Crime In Idaho