### Agency 2007 Crime Report

## **Jerome Police Department**

Population: 8,778 County: Jerome

#### Offense Overview

<ul> <li>Offense total</li> </ul>	768
<ul><li>% change from 2006</li></ul>	9.1
<ul><li># of cleared offenses</li></ul>	314
<ul> <li>Percent cleared</li> </ul>	40.9

- Group "A" Crime Rate per 100,000 population 8749.1
- Summary based reporting crime rate per 100,000 population is calculated for other state crime comparisons only.

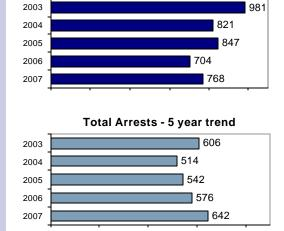
#### **Arrest Overview**

<ul> <li>Arrest total</li> </ul>	642
<ul><li>% change from 2006</li></ul>	11.5
<ul> <li>Adult arrest total</li> </ul>	464
<ul> <li>Juvenile arrest total</li> </ul>	178

Arrest Rate per 100,000 population 7313.7

	Offe	enses	Arre	ests
Group "A" Offenses	# Reported	# Cleared	Adult	Juvenile
Murder	0	0	0	0
Negligent Manslaughter	0	0	0	0
Forcible Rape	2	1	1	0
Robbery	1	1	0	0
Aggravated Assault	22	16	8	2
Burglary	64	13	4	9
Larceny	239	79	42	31
Motor Vehicle Theft	21	6	2	2
Arson	3	2	1	1
Simple Assault	106	84	43	14
Intimidation	10	6	1	0
Bribery	0	0	0	0
Counterfeiting/Forgery	6	2	0	0
Vandalism	184	23	3	4
Drug/Narcotics	29	24	18	10
Drug Equipment	35	33	12	1
Embezzlement	0	0	0	0
Extortion/Blackmail	0	0	0	0
Fraud	11	3	1	1
Gambling	0	0	0	0
Kidnapping	7	5	0	1
Pornography	0	0	0	0
Prostitution	0	0	0	0
Forcible Sodomy	0	0	0	0
Sexual Assault w/Object	0	0	0	0
Forcible Fondling	6	1	1	0
Incest	0	0	0	0
Statutory Rape	6	1	1	0
Stolen Property	7	5	4	1
Weapon Law Violation	9	9	6	0
Total Group "A"	768	314	148	77

### Total Offenses - 5 year trend



	Arrests	
Group "B" Arrests	Adult	Juvenile
Bad Checks	0	0
Curfew/Vagrancy	0	0
Disorderly Conduct	15	19
DUI	141	7
Drunkenness	3	0
Family Offense-nonviolent	2	0
Liquor Law Violation	22	26
Peeping Tom	0	0
Runaways	0	11
Trespass	8	0
All Other Offenses	125	38
Total Group "B"	316	101

Agency/County Information

page 171

2007 Crime In Idaho

## Agency 2007 Crime Report

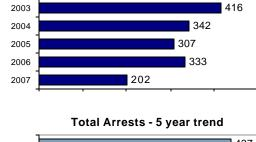
# **Jerome County Sheriff**

Population: 11,693 County: Jerome

Offense Overview     Offense total     % change from 2006     # of cleared offenses     Percent cleared     Group "A" Crime Rate	202 <b>-39.3</b> 91 45.0
per 100,000 population	1727.5
Summary based reportin crime rate per 100,000 population is calculated for other state crime comparisons only.	g 838.1
Arrest Overview	
Arrest total	377
% change from 2006	-3.8
Adult arrest total	345
Juvenile arrest total	32
Arrest Rate per 100,000 population	3224.2

		enses		ests
Group "A" Offenses	# Reported	# Cleared	Adult	Juvenile
Murder	0	0	0	0
Negligent Manslaughter	0	0	0	0
Forcible Rape	1	1	1	0
Robbery	1	1	1	0
Aggravated Assault	5	4	2	1
Burglary	20	1	1	0
Larceny	63	4	5	0
Motor Vehicle Theft	8	1	1	0
Arson	0	0	0	0
Simple Assault	20	17	12	2
Intimidation	1	0	0	0
Bribery	0	0	0	0
Counterfeiting/Forgery	1	0	0	0
Vandalism	22	3	2	2
Drug/Narcotics	33	33	40	8
Drug Equipment	25	25	6	1
Embezzlement	0	0	0	0
Extortion/Blackmail	0	0	0	0
Fraud	1	1	1	0
Gambling	0	0	0	0
Kidnapping	0	0	0	0
Pornography	0	0	0	0
Prostitution	0	0	0	0
Forcible Sodomy	0	0	0	0
Sexual Assault w/Object	0	0	0	0
Forcible Fondling	1	0	0	0
Incest	0	0	0	0
Statutory Rape	0	0	0	0
Stolen Property	0	0	0	0
Weapon Law Violation	0	0	0	0
Total Group "A"	202	91	72	14

### Total Offenses - 5 year trend



2003	437
2004	346
2005	290
2006	392
2007	377
-	<del>                                     </del>

	Arrests	
Group "B" Arrests	Adult Juvenile	
Bad Checks	0	0
Curfew/Vagrancy	0	0
Disorderly Conduct	2	1
DUI	55	2
Drunkenness	0	0
Family Offense-nonviolent	0	0
Liquor Law Violation	15	3
Peeping Tom	0	0
Runaways	0	0
Trespass	1	0
All Other Offenses	200	12
Total Group "B"	273	18

Agency/County Information

page 172

2007 Crime In Idaho

## Agency 2007 Crime Report

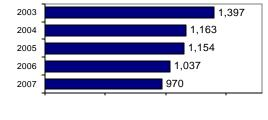
# **Jerome County Total**

Population: 20,471 County: Jerome

Offense Overview Offense total Make to the control of the control	970 <b>-6.5</b> 405 41.8
per 100,000 population	4738.4
Summary based reportin crime rate per 100,000 population is calculated for other state crime comparisons only.	g 2198.2
Arrest Overview	
<ul> <li>Arrest total</li> </ul>	1,019
<ul><li>% change from 2006</li></ul>	5.3
<ul> <li>Adult arrest total</li> </ul>	809
<ul> <li>Juvenile arrest total</li> </ul>	210
Arrest Rate per 100,000 population	4977.8

		enses		ests
Group "A" Offenses	# Reported	# Cleared	Adult	Juvenile
Murder	0	0	0	0
Negligent Manslaughter	0	0	0	0
Forcible Rape	3	2	2	0
Robbery	2	2	1	0
Aggravated Assault	27	20	10	3
Burglary	84	14	5	9
Larceny	302	83	47	31
Motor Vehicle Theft	29	7	3	2
Arson	3	2	1	1
Simple Assault	126	101	55	16
Intimidation	11	6	1	0
Bribery	0	0	0	0
Counterfeiting/Forgery	7	2	0	0
Vandalism	206	26	5	6
Drug/Narcotics	62	57	58	18
Drug Equipment	60	58	18	2
Embezzlement	0	0	0	0
Extortion/Blackmail	0	0	0	0
Fraud	12	4	2	1
Gambling	0	0	0	0
Kidnapping	7	5	0	1
Pornography	0	0	0	0
Prostitution	0	0	0	0
Forcible Sodomy	0	0	0	0
Sexual Assault w/Object	0	0	0	0
Forcible Fondling	7	1	1	0
Incest	0	0	0	0
Statutory Rape	6	1	1	0
Stolen Property	7	5	4	1
Weapon Law Violation	9	9	6	0
Total Group "A"	970	405	220	91

### Total Offenses - 5 year trend



Total Arrests - 5 year trend		
2003	1,043	
2004	860	
2005	832	
2006	968	
2007	1,019	
-	<del>, , , , , , , , , , , , , , , , , , , </del>	

enile 0
0
_
0
20
9
0
0
29
0
11
0
50
119

Agency/County Information

page 173

2007 Crime In Idaho