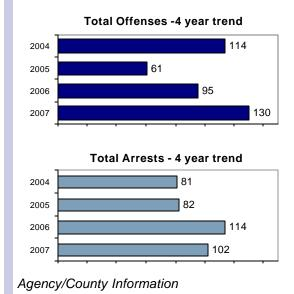
Agency 2007 Crime Report

Salmon Police Department

Population: 3,054 County: Lemhi

			Offenses		Arrests	
		Group "A" Offenses	# Reported	# Cleared	Adult	Juvenile
		Murder	0	0	0	0
Offense Overview		Negligent Manslaughter	0	0	0	0
 Offense total 	130	Forcible Rape	0	0	0	0
 % change from 2006 	36.8	Robbery	0	0	0	0
 # of cleared offenses 	55	Aggravated Assault	3	3	2	1
 Percent cleared 	42.3	Burglary	17	5	4	4
		Larceny	24	6	5	2
 Group "A" Crime Rate 		Motor Vehicle Theft	2	2	2	0
per 100,000 population	4256.7	Arson	0	0	0	0
		Simple Assault	33	30	27	2
 Summary based reportir 	ng	Intimidation	0	0	0	0
crime rate per 100,000		Bribery	0	0	0	0
population is calculated		Counterfeiting/Forgery	2	1	1	0
for other state crime		Vandalism	40	3	3	0
comparisons only.	1506.2	Drug/Narcotics	7	5	5	0
		Drug Equipment	1	0	0	0
		Embezzlement	0	0	0	0
		Extortion/Blackmail	0	0	0	0
Arrest Overview		Fraud	0	0	0	0
 Arrest total 	102	Gambling	0	0	0	0
 % change from 2006 	-10.5	Kidnapping	0	0	0	0
 Adult arrest total 	89	Pornography	0	0	0	0
 Juvenile arrest total 	13	Prostitution	0	0	0	0
		Forcible Sodomy	0	0	0	0
 Arrest Rate per 		Sexual Assault w/Object	0	0	0	0
100,000 population	3339.9	Forcible Fondling	0	0	0	0
		Incest	0	0	0	0
		Statutory Rape	1	0	0	0
		Stolen Property	0	0	0	0
		Weapon Law Violation	0	0	0	0
		Total Group "A"	130	55	49	9



	Arrests		
Group "B" Arrests	Adult	Juvenile	
Bad Checks	1	0	
Curfew/Vagrancy	0	0	
Disorderly Conduct	0	0	
DUI	36	2	
Drunkenness	0	0	
Family Offense-nonviolent	0	0	
Liquor Law Violation	1	2	
Peeping Tom	0	0	
Runaways	0	0	
Trespass	1	0	
All Other Offenses	1	0	
Total Group "B"	40	4	

page 183

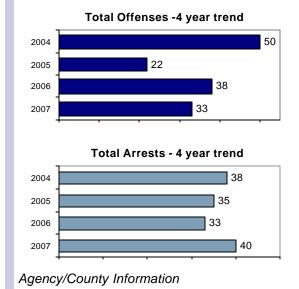
2007 Crime In Idaho

Agency 2007 Crime Report

Lemhi County Sheriff

Population: 4,937 County: Lemhi

			Offenses		Arrests	
		Group "A" Offenses	# Reported	# Cleared	Adult	Juvenile
		Murder	0	0	0	0
Offense Overview		Negligent Manslaughter	0	0	0	0
 Offense total 	33	Forcible Rape	0	0	0	0
 % change from 2006 	-13.2	Robbery	0	0	0	0
 # of cleared offenses 	18	Aggravated Assault	2	2	1	0
 Percent cleared 	54.5	Burglary	1	0	0	0
		Larceny	7	0	0	0
 Group "A" Crime Rate 		Motor Vehicle Theft	1	1	0	0
per 100,000 population	668.4	Arson	0	0	0	0
		Simple Assault	11	10	10	0
Summary based reporting		Intimidation	0	0	0	0
crime rate per 100,000		Bribery	0	0	0	0
population is calculated		Counterfeiting/Forgery	0	0	0	0
for other state crime		Vandalism	4	0	0	0
comparisons only.	222.8	Drug/Narcotics	4	3	4	0
		Drug Equipment	1	1	2	0
		Embezzlement	0	0	0	0
		Extortion/Blackmail	0	0	0	0
Arrest Overview		Fraud	0	0	0	0
 Arrest total 	40	Gambling	0	0	0	0
 % change from 2006 	21.2	Kidnapping	0	0	0	0
 Adult arrest total 	37	Pornography	0	0	0	0
 Juvenile arrest total 	3	Prostitution	0	0	0	0
		Forcible Sodomy	0	0	0	0
 Arrest Rate per 		Sexual Assault w/Object	0	0	0	0
100,000 population	810.2	Forcible Fondling	1	1	0	1
		Incest	0	0	0	0
		Statutory Rape	1	0	0	0
		Stolen Property	0	0	0	0
		Weapon Law Violation	0	0	0	0
		Total Group "A"	33	18	17	1



	Arrests		
Group "B" Arrests	Adult	Juvenile	
Bad Checks	0	0	
Curfew/Vagrancy	0	0	
Disorderly Conduct	0	0	
DUI	18	0	
Drunkenness	0	0	
Family Offense-nonviolent	0	0	
Liquor Law Violation	1	2	
Peeping Tom	0	0	
Runaways	0	0	
Trespass	0	0	
All Other Offenses	1	0	
Total Group "B"	20	2	

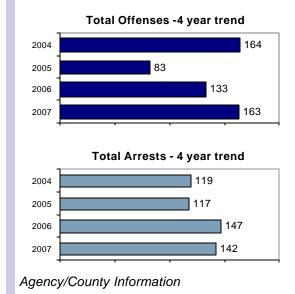
Agency 2007 Crime Report

Lemhi County Total

Population: County:

7,991 Lemhi

		Offenses		Arrests	
	Group "A" Offenses	# Reported	# Cleared	Adult	Juvenile
	Murder	0	0	0	0
Offense Overview	Negligent Manslaughter	0	0	0	0
Offense total 163	Forcible Rape	0	0	0	0
• % change from 2006 22.6	Robbery	0	0	0	0
• # of cleared offenses 73	Aggravated Assault	5	5	3	1
Percent cleared 44.8	Burglary	18	5	4	4
	Larceny	31	6	5	2
 Group "A" Crime Rate 	Motor Vehicle Theft	3	3	2	0
per 100,000 population 2039.8	Arson	0	0	0	0
	Simple Assault	44	40	37	2
 Summary based reporting 	Intimidation	0	0	0	0
crime rate per 100,000	Bribery	0	0	0	0
population is calculated	Counterfeiting/Forgery	2	1	1	0
for other state crime	Vandalism	44	3	3	0
comparisons only. 713.3	Drug/Narcotics	11	8	9	0
	Drug Equipment	2	1	2	0
	Embezzlement	0	0	0	0
	Extortion/Blackmail	0	0	0	0
Arrest Overview	Fraud	0	0	0	0
Arrest total 142	Gambling	0	0	0	0
• % change from 2006 -3.4	Kidnapping	0	0	0	0
Adult arrest total 126	Pornography	0	0	0	0
Juvenile arrest total 16	Prostitution	0	0	0	0
	Forcible Sodomy	0	0	0	0
Arrest Rate per	Sexual Assault w/Object	0	0	0	0
100,000 population 1777.0	Forcible Fondling	1	1	0	1
	Incest	0	0	0	0
	Statutory Rape	2	0	0	0
	Stolen Property	0	0	0	0
	Weapon Law Violation	0	0	0	0
	Total Group "A"	163	73	66	10



	Arrests		
Group "B" Arrests	Adult	Juvenile	
Bad Checks	1	0	
Curfew/Vagrancy	0	0	
Disorderly Conduct	0	0	
DUI	54	2	
Drunkenness	0	0	
Family Offense-nonviolent	0	0	
Liquor Law Violation	2	4	
Peeping Tom	0	0	
Runaways	0	0	
Trespass	1	0	
All Other Offenses	2	0	
Total Group "B"	60	6	

page 185