Fruitland Police Department

49.1

4,603 Population: County: Payette

Offense Overview

- Offense total 444 • % change from 2006 6.5 • # of cleared offenses 218 Percent cleared
- Group "A" Crime Rate per 100,000 population 9645.9
- Summary based reporting crime rate per 100,000 population is calculated for other state crime comparisons only. 2607.0

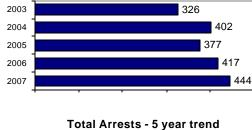
Arrest Overview

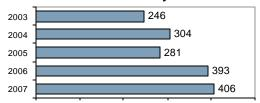
 Arrest total 	406
% change from 2006	3.3
 Adult arrest total 	357
 Juvenile arrest total 	49

 Arrest Rate per 100,000 population 8820.3

	Offe	enses	Arre	ests
Group "A" Offenses	# Reported	# Cleared	Adult	Juvenile
Murder	0	0	0	0
Negligent Manslaughter	0	0	0	0
Forcible Rape	1	0	0	0
Robbery	0	0	0	0
Aggravated Assault	2	1	1	0
Burglary	24	4	3	0
Larceny	87	16	10	3
Motor Vehicle Theft	4	0	0	0
Arson	2	1	0	0
Simple Assault	107	76	47	3
Intimidation	0	0	0	0
Bribery	0	0	0	0
Counterfeiting/Forgery	12	8	5	0
Vandalism	48	9	4	9
Drug/Narcotics	72	51	48	2
Drug Equipment	47	37	15	0
Embezzlement	0	0	0	0
Extortion/Blackmail	0	0	0	0
Fraud	17	4	3	0
Gambling	0	0	0	0
Kidnapping	0	0	0	0
Pornography	0	0	0	0
Prostitution	0	0	0	0
Forcible Sodomy	0	0	0	0
Sexual Assault w/Object	0	0	0	0
Forcible Fondling	9	2	0	0
Incest	0	0	0	0
Statutory Rape	0	0	0	0
Stolen Property	5	4	2	0
Weapon Law Violation	7	5	3	1
Total Group "A"	444	218	141	18

Total Offenses - 5 year trend





	Arrests	
Group "B" Arrests	Adult	Juvenile
Bad Checks	6	0
Curfew/Vagrancy	1	7
Disorderly Conduct	2	0
DUI	92	2
Drunkenness	9	0
Family Offense-nonviolent	1	0
Liquor Law Violation	29	13
Peeping Tom	1	0
Runaways	0	2
Trespass	0	0
All Other Offenses	75	7
Total Group "B"	216	31

Agency/County Information

page 204

2007 Crime In Idaho

Payette Department of Public Safety

Population: 7,686 County: Payette

Offense Overview

 Offense total 	360
% change from 2006	-30.6
# of cleared offenses	209
 Percent cleared 	58.1

- Group "A" Crime Rate per 100,000 population 4683.8
- Summary based reporting crime rate per 100,000 population is calculated for other state crime comparisons only.

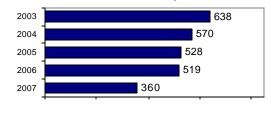
Arrest Overview

 Arrest total 	355
% change from 2006	-43.4
 Adult arrest total 	266
 Juvenile arrest total 	89

Arrest Rate per 100,000 population 4618.8

	044	enses	Λ	
O A Off				ests
Group "A" Offenses	# Reported	# Cleared	Adult	Juvenile
Murder	0	0	0	0
Negligent Manslaughter	0	0	0	0
Forcible Rape	1	1	0	0
Robbery	0	0	0	0
Aggravated Assault	8	8	6	0
Burglary	27	7	8	3
Larceny	93	18	11	10
Motor Vehicle Theft	2	1	1	0
Arson	0	0	0	0
Simple Assault	64	61	40	6
Intimidation	5	4	2	2
Bribery	0	0	0	0
Counterfeiting/Forgery	2	2	1	0
Vandalism	62	17	8	9
Drug/Narcotics	46	45	44	6
Drug Equipment	37	36	12	4
Embezzlement	0	0	0	0
Extortion/Blackmail	0	0	0	0
Fraud	2	1	3	0
Gambling	0	0	0	0
Kidnapping	1	1	0	0
Pornography	0	0	0	0
Prostitution	0	0	0	0
Forcible Sodomy	0	0	0	0
Sexual Assault w/Object	0	0	0	0
Forcible Fondling	3	1	1	1
Incest	0	0	0	0
Statutory Rape	0	0	0	0
Stolen Property	1	1	1	0
Weapon Law Violation	6	5	1	1
Total Group "A"	360	209	139	42

Total Offenses - 5 year trend



Total Arrests - 5 year trend

	,
2003	671
2004	489
2005	465
2006	627
2007	355
-	, , ,

	Arrests	
Group "B" Arrests	Adult	Juvenile
Bad Checks	0	0
Curfew/Vagrancy	0	16
Disorderly Conduct	7	3
DUI	25	1
Drunkenness	5	0
Family Offense-nonviolent	1	0
Liquor Law Violation	22	10
Peeping Tom	0	0
Runaways	0	2
Trespass	3	5
All Other Offenses	64	10
Total Group "B"	127	47

Agency/County Information

page 205

2007 Crime In Idaho

Payette County Sheriff

Population: 10,701 County: Payette

Offense Overview	
 Offense total 	328
% change from 2006	45.8
# of cleared offenses	243
 Percent cleared 	74.1
Group "A" Crime Rate per 100,000 population	3065.1
 Summary based reporting crime rate per 100,000 population is calculated for other state crime comparisons only. 	g 719.6

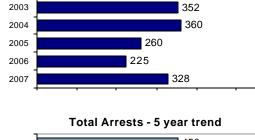
	Offe	enses	Arre	ests
Group "A" Offenses	# Reported	# Cleared	Adult	Juvenile
Murder	0	0	0	0
Negligent Manslaughter	0	0	0	0
Forcible Rape	0	0	0	0
Robbery	0	0	0	0
Aggravated Assault	8	7	4	1
Burglary	23	4	3	1
Larceny	37	6	4	1
Motor Vehicle Theft	8	2	1	0
Arson	1	0	0	0
Simple Assault	55	43	30	2
Intimidation	1	1	0	1
Bribery	0	0	0	0
Counterfeiting/Forgery	0	0	0	0
Vandalism	1	1	1	0
Drug/Narcotics	87	81	87	4
Drug Equipment	93	89	22	2
Embezzlement	1	1	1	0
Extortion/Blackmail	0	0	0	0
Fraud	1	0	0	0
Gambling	0	0	0	0
Kidnapping	0	0	0	0
Pornography	0	0	0	0
Prostitution	1	1	1	0
Forcible Sodomy	3	1	3	0
Sexual Assault w/Object	0	0	0	0
Forcible Fondling	0	0	0	0
Incest	0	0	0	0
Statutory Rape	1	1	1	0
Stolen Property	4	4	2	0
Weapon Law Violation	3	1	0	0
Total Group "A"	328	243	160	12

Arrest Overview

Arrest total	58
% change from 2006	-2.4
 Adult arrest total 	547
 Juvenile arrest total 	34

Arrest Rate per 100,000 population 5429.4

Total Offenses - 5 year trend



	rotarrarooto o your tronu
2003	450
2004	595
2005	538
2006	595
2007	581
_	

	Arrests		
Group "B" Arrests	Adult	Juvenile	
Bad Checks	0	0	
Curfew/Vagrancy	0	0	
Disorderly Conduct	0	0	
DUI	59	0	
Drunkenness	0	0	
Family Offense-nonviolent	4	0	
Liquor Law Violation	21	9	
Peeping Tom	0	0	
Runaways	0	0	
Trespass	4	0	
All Other Offenses	299	13	
Total Group "B"	387	22	

Agency/County Information

page 206

2007 Crime In Idaho

Payette County Total

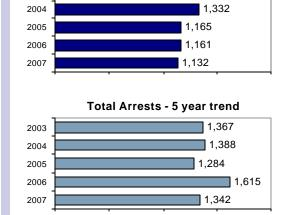
Population: 22,990 County: Payette

Offense Overview Offense total % change from 2006 # of cleared offenses Percent cleared	1,132 -2.5 670 59.2
• Group "A" Crime Rate per 100,000 population	4923.9
Summary based reporting crime rate per 100,000 population is calculated for other state crime comparisons only.	1426.7
Arrest Overview	
Arrest total	1,342
 % change from 2006 	-16.9
Adult arrest total	1,170
Juvenile arrest total	172
Arrest Rate per	
100,000 population	5837.3

	Offenses		Arrests	
Group "A" Offenses	# Reported	# Cleared	Adult	Juvenile
Murder	0	0	0	0
Negligent Manslaughter	0	0	0	0
Forcible Rape	2	1	0	0
Robbery	0	0	0	0
Aggravated Assault	18	16	11	1
Burglary	74	15	14	4
Larceny	217	40	25	14
Motor Vehicle Theft	14	3	2	0
Arson	3	1	0	0
Simple Assault	226	180	117	11
Intimidation	6	5	2	3
Bribery	0	0	0	0
Counterfeiting/Forgery	14	10	6	0
Vandalism	111	27	13	18
Drug/Narcotics	205	177	179	12
Drug Equipment	177	162	49	6
Embezzlement	1	1	1	0
Extortion/Blackmail	0	0	0	0
Fraud	20	5	6	0
Gambling	0	0	0	0
Kidnapping	1	1	0	0
Pornography	0	0	0	0
Prostitution	1	1	1	0
Forcible Sodomy	3	1	3	0
Sexual Assault w/Object	0	0	0	0
Forcible Fondling	12	3	1	1
Incest	0	0	0	0
Statutory Rape	1	1	1	0
Stolen Property	10	9	5	0
Weapon Law Violation	16	11	4	2
Total Group "A"	1,132	670	440	72

Total Offenses - 5 year trend

1,316



	Arrests		
Group "B" Arrests	Adult	Juvenile	
Bad Checks	6	0	
Curfew/Vagrancy	1	23	
Disorderly Conduct	9	3	
DUI	176	3	
Drunkenness	14	0	
Family Offense-nonviolent	6	0	
Liquor Law Violation	72	32	
Peeping Tom	1	0	
Runaways	0	4	
Trespass	7	5	
All Other Offenses	438	30	
Total Group "B"	730	100	

Agency/County Information

2003

page 207

2007 Crime In Idaho