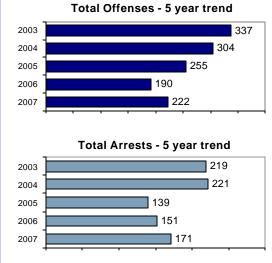
Agency 2007 Crime Report

American Falls Police Department

Population: 4,244 County: Power

			-				
				Offe	enses	Arre	
			Group "A" Offenses	# Reported	# Cleared	Adult	Juvenile
			Murder	0	0	0	0
Offens	e Overview		Negligent Manslaughter	0	0	0	0
 Offe 	nse total	222	Forcible Rape	0	0	0	0
• % cł	nange from 2006	16.8	Robbery	0	0	0	0
• # of	cleared offenses	66	Aggravated Assault	3	3	1	0
Perc	ent cleared	29.7	Burglary	8	1	0	2
			Larceny	72	9	5	11
• Grou	ıp "A" Crime Rate		Motor Vehicle Theft	3	2	0	2
per '	100,000 population	5230.9	Arson	1	1	0	1
			Simple Assault	32	23	13	8
 Sum 	mary based reportin	ng	Intimidation	2	1	1	0
crim	e rate per 100,000		Bribery	0	0	0	0
ρορι	ulation is calculated		Counterfeiting/Forgery	0	0	0	0
for o	ther state crime		Vandalism	88	19	10	19
com	parisons only.	2050.0	Drug/Narcotics	3	2	3	1
			Drug Equipment	3	3	3	0
			Embezzlement	0	0	0	0
			Extortion/Blackmail	0	0	0	0
Arrest	Overview		Fraud	5	0	0	0
 Arres 		171	Gambling	0	0	0	0
	nange from 2006	13.2	Kidnapping	0	0	0	0
 Adul 	t arrest total	101	Pornography	0	0	0	0
 Juve 	enile arrest total	70	Prostitution	0	0	0	0
			Forcible Sodomy	0	0	0	0
	st Rate per		Sexual Assault w/Object	0	0	0	0
100,	000 population	4029.2	Forcible Fondling	2	2	1	1
			Incest	0	0	0	0
			Statutory Rape	0	0	0	0
			Stolen Property	0	0	0	0
			Weapon Law Violation	0	0	0	0
			Total Group "A"	222	66	37	45



Agency/County Information

	Arrests		
Group "B" Arrests	Adult	Juvenile	
Bad Checks	15	0	
Curfew/Vagrancy	0	0	
Disorderly Conduct	5	1	
DUI	11	0	
Drunkenness	1	0	
Family Offense-nonviolent	0	0	
Liquor Law Violation	8	7	
Peeping Tom	0	0	
Runaways	0	3	
Trespass	0	0	
All Other Offenses	24	14	
Total Group "B"	64	25	

page 208

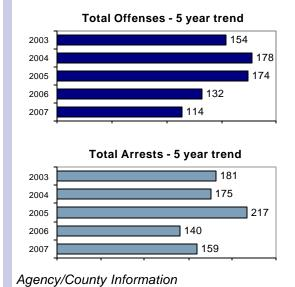
Agency 2007 Crime Report

Power County Sheriff

Population: County:

3,764 Power

				enses	Arre	ests
		Group "A" Offenses	# Reported	# Cleared	Adult	Juvenile
		Murder	0	0	0	0
Offense Overview		Negligent Manslaughter	1	1	1	0
 Offense total 	114	Forcible Rape	0	0	0	0
 % change from 2006 	-13.6	Robbery	0	0	0	0
 # of cleared offenses 	39	Aggravated Assault	0	0	0	0
 Percent cleared 	34.2	Burglary	7	1	1	0
		Larceny	28	2	2	0
 Group "A" Crime Rate 		Motor Vehicle Theft	3	0	0	0
per 100,000 population 3	3028.7	Arson	0	0	0	0
		Simple Assault	14	8	7	1
Summary based reporting		Intimidation	0	0	0	0
crime rate per 100,000		Bribery	0	0	0	0
population is calculated		Counterfeiting/Forgery	0	0	0	0
for other state crime		Vandalism	22	0	0	0
comparisons only. 1	1009.6	Drug/Narcotics	17	12	6	1
		Drug Equipment	16	10	2	2
		Embezzlement	0	0	0	0
		Extortion/Blackmail	0	0	0	0
Arrest Overview		Fraud	0	0	0	0
 Arrest total 	159	Gambling	0	0	0	0
 % change from 2006 	13.6	Kidnapping	0	0	0	0
 Adult arrest total 	134	Pornography	0	0	0	0
 Juvenile arrest total 	25	Prostitution	0	0	0	0
		Forcible Sodomy	0	0	0	0
 Arrest Rate per 		Sexual Assault w/Object	0	0	0	0
100,000 population 4	1224.2	Forcible Fondling	4	4	3	0
		Incest	0	0	0	0
		Statutory Rape	0	0	0	0
		Stolen Property	1	0	0	0
		Weapon Law Violation	1	1	0	0
		Total Group "A"	114	39	22	4



	Arrests		
Group "B" Arrests	Adult	Juvenile	
Bad Checks	0	0	
Curfew/Vagrancy	0	0	
Disorderly Conduct	0	0	
DUI	45	2	
Drunkenness	0	0	
Family Offense-nonviolent	0	0	
Liquor Law Violation	26	18	
Peeping Tom	0	0	
Runaways	0	0	
Trespass	3	0	
All Other Offenses	38	1	
Total Group "B"	112	21	

page 209

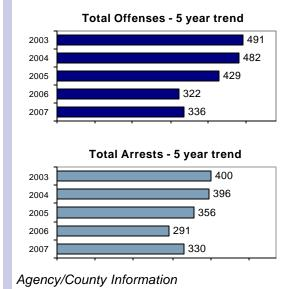
Agency 2007 Crime Report

Power County Total

Population: County:

8,008 Power

			Offenses		Arrests	
		Group "A" Offenses	# Reported	# Cleared	Adult	Juvenile
		Murder	0	0	0	0
Offense Overview		Negligent Manslaughter	1	1	1	0
 Offense total 	336	Forcible Rape	0	0	0	0
 % change from 2006 	4.3	Robbery	0	0	0	0
 # of cleared offenses 	105	Aggravated Assault	3	3	1	0
 Percent cleared 	31.3	Burglary	15	2	1	2
		Larceny	100	11	7	11
 Group "A" Crime Rate 		Motor Vehicle Theft	6	2	0	2
per 100,000 population	4195.8	Arson	1	1	0	1
		Simple Assault	46	31	20	9
 Summary based reporting 	ig	Intimidation	2	1	1	0
crime rate per 100,000		Bribery	0	0	0	0
population is calculated		Counterfeiting/Forgery	0	0	0	0
for other state crime		Vandalism	110	19	10	19
comparisons only.	1560.9	Drug/Narcotics	20	14	9	2
		Drug Equipment	19	13	5	2
		Embezzlement	0	0	0	0
		Extortion/Blackmail	0	0	0	0
Arrest Overview		Fraud	5	0	0	0
 Arrest total 	330	Gambling	0	0	0	0
 % change from 2006 	13.4	Kidnapping	0	0	0	0
 Adult arrest total 	235	Pornography	0	0	0	0
 Juvenile arrest total 	95	Prostitution	0	0	0	0
		Forcible Sodomy	0	0	0	0
 Arrest Rate per 		Sexual Assault w/Object	0	0	0	0
100,000 population	4120.9	Forcible Fondling	6	6	4	1
		Incest	0	0	0	0
		Statutory Rape	0	0	0	0
		Stolen Property	1	0	0	0
		Weapon Law Violation	1	1	0	0
		Total Group "A"	336	105	59	49



	Arrests		
Group "B" Arrests	Adult	Juvenile	
Bad Checks	15	0	
Curfew/Vagrancy	0	0	
Disorderly Conduct	5	1	
DUI	56	2	
Drunkenness	1	0	
Family Offense-nonviolent	0	0	
Liquor Law Violation	34	25	
Peeping Tom	0	0	
Runaways	0	3	
Trespass	3	0	
All Other Offenses	62	15	
Total Group "B"	176	46	

page 210