# **Kellogg Police Department**

Population: 2,279 County: Shoshone

#### Offense Overview

Offense total	236
<ul><li>% change from 2006</li></ul>	62.8
<ul> <li># of cleared offenses</li> </ul>	94

- # of cleared offenses 94 • Percent cleared 39.8
- Group "A" Crime Rate per 100,000 population 10355.4
- Summary based reporting crime rate per 100,000 population is calculated for other state crime comparisons only.
   4168.5

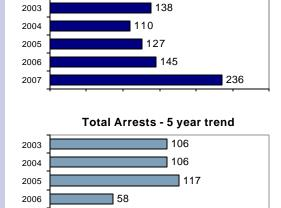
#### **Arrest Overview**

<ul> <li>Arrest total</li> </ul>	167
<ul><li>% change from 2006</li></ul>	187.9
<ul> <li>Adult arrest total</li> </ul>	140
<ul> <li>Juvenile arrest total</li> </ul>	27

Arrest Rate per 100,000 population 7327.8

	Offenses		Arrests	
Group "A" Offenses	# Reported	# Cleared	Adult	Juvenile
Murder	1	1	1	0
Negligent Manslaughter	0	0	0	0
Forcible Rape	0	0	0	0
Robbery	3	0	0	0
Aggravated Assault	13	13	8	0
Burglary	14	3	3	0
Larceny	57	7	2	2
Motor Vehicle Theft	5	1	0	0
Arson	2	1	1	0
Simple Assault	53	31	26	0
Intimidation	5	4	3	0
Bribery	0	0	0	0
Counterfeiting/Forgery	0	0	0	0
Vandalism	43	7	6	1
Drug/Narcotics	15	12	7	0
Drug Equipment	17	10	3	2
Embezzlement	0	0	0	0
Extortion/Blackmail	0	0	0	0
Fraud	4	2	3	0
Gambling	0	0	0	0
Kidnapping	0	0	0	0
Pornography	0	0	0	0
Prostitution	0	0	0	0
Forcible Sodomy	0	0	0	0
Sexual Assault w/Object	0	0	0	0
Forcible Fondling	1	0	0	0
Incest	0	0	0	0
Statutory Rape	0	0	0	0
Stolen Property	2	2	2	0
Weapon Law Violation	1	0	0	0
Total Group "A"	236	94	65	5

#### Total Offenses - 5 year trend



	Arrests	
Group "B" Arrests	Adult	Juvenile
Bad Checks	0	0
Curfew/Vagrancy	0	2
Disorderly Conduct	5	0
DUI	26	1
Drunkenness	5	0
Family Offense-nonviolent	0	0
Liquor Law Violation	16	14
Peeping Tom	0	0
Runaways	0	1
Trespass	2	0
All Other Offenses	21	4
Total Group "B"	75	22

Agency/County Information

2007

page 211

167

2007 Crime In Idaho

# **Osburn Police Department**

Population: 1,448 County: Shoshone

Offense Overview	
<ul> <li>Offense total</li> </ul>	

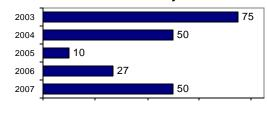
- Offense total% change from 2006# of cleared offenses7
- Percent cleared 14.0
- Group "A" Crime Rate per 100,000 population 3453.0
- Summary based reporting crime rate per 100,000 population is calculated for other state crime comparisons only.
   1243.1

#### **Arrest Overview**

- Arrest total
  % change from 2006
  Adult arrest total
  Juvenile arrest total
  8
- Arrest Rate per 100,000 population 1519.3

	Offe	enses	Arre	ests
Group "A" Offenses	# Reported	# Cleared	Adult	Juvenile
Murder	0	0	0	0
Negligent Manslaughter	0	0	0	0
Forcible Rape	1	0	0	0
Robbery	0	0	0	0
Aggravated Assault	0	0	0	0
Burglary	5	0	0	0
Larceny	11	1	0	1
Motor Vehicle Theft	0	0	0	0
Arson	1	0	0	0
Simple Assault	5	1	1	0
Intimidation	1	0	0	0
Bribery	0	0	0	0
Counterfeiting/Forgery	0	0	0	0
Vandalism	10	0	0	0
Drug/Narcotics	4	2	2	0
Drug Equipment	6	3	1	0
Embezzlement	0	0	0	0
Extortion/Blackmail	0	0	0	0
Fraud	6	0	0	0
Gambling	0	0	0	0
Kidnapping	0	0	0	0
Pornography	0	0	0	0
Prostitution	0	0	0	0
Forcible Sodomy	0	0	0	0
Sexual Assault w/Object	0	0	0	0
Forcible Fondling	0	0	0	0
Incest	0	0	0	0
Statutory Rape	0	0	0	0
Stolen Property	0	0	0	0
Weapon Law Violation	0	0	0	0
Total Group "A"	50	7	4	1

#### Total Offenses - 5 year trend



#### Total Arrests - 5 year trend

2003	58
2004	43
2005	6
2006	16
2007	22

	Arrests	
Group "B" Arrests	Adult	Juvenile
Bad Checks	0	0
Curfew/Vagrancy	0	0
Disorderly Conduct	0	0
DUI	3	0
Drunkenness	1	0
Family Offense-nonviolent	0	0
Liquor Law Violation	2	7
Peeping Tom	0	0
Runaways	0	0
Trespass	1	0
All Other Offenses	3	0
Total Group "B"	10	7

Agency/County Information

page 212

2007 Crime In Idaho

# **Pinehurst Police Department**

Population: 1,608 County: Shoshone

#### Offense Overview

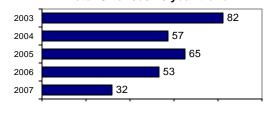
- Offense total 32
  % change from 2006 -39.6
  # of cleared offenses 5
- Percent cleared 15.6
- Group "A" Crime Rate per 100,000 population 1990.0
- Summary based reporting crime rate per 100,000 population is calculated for other state crime comparisons only.

#### **Arrest Overview**

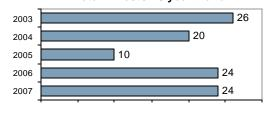
- Arrest total
  % change from 2006
  Adult arrest total
  Juvenile arrest total
- Arrest Rate per 100,000 population 1492.5

	Offe	enses	Arre	ests
Group "A" Offenses	# Reported	# Cleared	Adult	Juvenile
Murder	0	0	0	0
Negligent Manslaughter	0	0	0	0
Forcible Rape	0	0	0	0
Robbery	0	0	0	0
Aggravated Assault	2	2	2	0
Burglary	1	0	0	0
Larceny	12	1	1	0
Motor Vehicle Theft	1	0	0	0
Arson	0	0	0	0
Simple Assault	7	2	2	0
Intimidation	0	0	0	0
Bribery	0	0	0	0
Counterfeiting/Forgery	0	0	0	0
Vandalism	4	0	0	0
Drug/Narcotics	0	0	0	0
Drug Equipment	0	0	0	0
Embezzlement	0	0	0	0
Extortion/Blackmail	0	0	0	0
Fraud	5	0	0	0
Gambling	0	0	0	0
Kidnapping	0	0	0	0
Pornography	0	0	0	0
Prostitution	0	0	0	0
Forcible Sodomy	0	0	0	0
Sexual Assault w/Object	0	0	0	0
Forcible Fondling	0	0	0	0
Incest	0	0	0	0
Statutory Rape	0	0	0	0
Stolen Property	0	0	0	0
Weapon Law Violation	0	0	0	0
Total Group "A"	32	5	5	0

#### Total Offenses - 5 year trend



#### Total Arrests - 5 year trend



	Arrests	
Group "B" Arrests	Adult	Juvenile
Bad Checks	0	0
Curfew/Vagrancy	0	0
Disorderly Conduct	4	0
DUI	2	0
Drunkenness	0	0
Family Offense-nonviolent	0	0
Liquor Law Violation	0	3
Peeping Tom	0	0
Runaways	0	0
Trespass	1	0
All Other Offenses	8	1
Total Group "B"	15	4

Agency/County Information

page 213

2007 Crime In Idaho

# **Shoshone County Sheriff**

422

Population: 7,824 County: Shoshone

O1	tense	Overview	
۰	Offens	se total	

- % change from 2006
  # of cleared offenses
  Percent cleared
  40.0
- Group "A" Crime Rate per 100,000 population 5393.7
- Summary based reporting crime rate per 100,000 population is calculated for other state crime comparisons only.
   1763.8

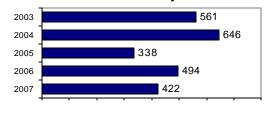
#### **Arrest Overview**

<ul> <li>Arrest total</li> </ul>	379
<ul><li>% change from 2006</li></ul>	8.6
<ul> <li>Adult arrest total</li> </ul>	314
<ul> <li>Juvenile arrest total</li> </ul>	65

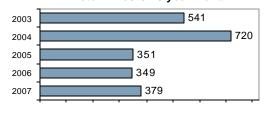
Arrest Rate per 100,000 population 4844.1

	Offenses		Arrests	
Group "A" Offenses	# Reported	# Cleared	Adult	Juvenile
Murder	3	2	0	0
Negligent Manslaughter	0	0	0	0
Forcible Rape	4	1	1	0
Robbery	2	0	0	0
Aggravated Assault	15	11	7	1
Burglary	28	3	3	2
Larceny	77	8	5	0
Motor Vehicle Theft	9	1	2	0
Arson	0	0	0	0
Simple Assault	90	55	28	3
Intimidation	6	1	1	0
Bribery	0	0	0	0
Counterfeiting/Forgery	3	1	0	0
Vandalism	48	8	3	3
Drug/Narcotics	45	30	24	1
Drug Equipment	48	32	10	0
Embezzlement	3	1	1	0
Extortion/Blackmail	0	0	0	0
Fraud	12	0	0	0
Gambling	1	1	1	0
Kidnapping	0	0	0	0
Pornography	0	0	0	0
Prostitution	0	0	0	0
Forcible Sodomy	0	0	0	0
Sexual Assault w/Object	0	0	0	0
Forcible Fondling	8	2	1	0
Incest	0	0	0	0
Statutory Rape	9	9	2	0
Stolen Property	4	0	0	0
Weapon Law Violation	7	3	1	0
Total Group "A"	422	169	90	10

#### Total Offenses - 5 year trend



#### Total Arrests - 5 year trend



	Arrests		
Group "B" Arrests	Adult	Juvenile	
Bad Checks	1	0	
Curfew/Vagrancy	0	0	
Disorderly Conduct	10	0	
DUI	91	0	
Drunkenness	1	0	
Family Offense-nonviolent	0	0	
Liquor Law Violation	46	30	
Peeping Tom	0	0	
Runaways	0	1	
Trespass	3	0	
All Other Offenses	72	24	
Total Group "B"	224	55	

Agency/County Information

page 214

2007 Crime In Idaho

# **Shoshone County Total**

Population: 8,159 County: Shoshone

Offense Overview	
Offense total	740
% change from 2006	2.9
# of cleared offenses	275
Percent cleared	37.2
Group "A" Crime Rate	
per 100,000 population	9069.7
<ul> <li>Summary based reporting crime rate per 100,000 population is calculated for other state crime</li> </ul>	g
comparisons only.	3272.5
Arrest Overview	
Arrest total	592

• % change from 2006

Adult arrest totalJuvenile arrest total

 Arrest Rate per 100,000 population

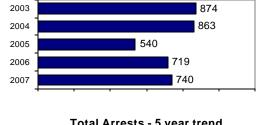
	Offenses		Arrests	
Group "A" Offenses	# Reported	# Cleared	Adult	Juvenile
Murder	4	3	1	0
Negligent Manslaughter	0	0	0	0
Forcible Rape	5	1	1	0
Robbery	5	0	0	0
Aggravated Assault	30	26	17	1
Burglary	48	6	6	2
Larceny	157	17	8	3
Motor Vehicle Theft	15	2	2	0
Arson	3	1	1	0
Simple Assault	155	89	57	3
Intimidation	12	5	4	0
Bribery	0	0	0	0
Counterfeiting/Forgery	3	1	0	0
Vandalism	105	15	9	4
Drug/Narcotics	64	44	33	1
Drug Equipment	71	45	14	2
Embezzlement	3	1	1	0
Extortion/Blackmail	0	0	0	0
Fraud	27	2	3	0
Gambling	1	1	1	0
Kidnapping	0	0	0	0
Pornography	0	0	0	0
Prostitution	0	0	0	0
Forcible Sodomy	0	0	0	0
Sexual Assault w/Object	0	0	0	0
Forcible Fondling	9	2	1	0
Incest	0	0	0	0
Statutory Rape	9	9	2	0
Stolen Property	6	2	2	0
Weapon Law Violation	8	3	1	0
Total Group "A"	740	275	164	16

### Total Offenses - 5 year trend

32.4 488

104

7255.8



Total Arrests - 5 year trend			
2003	736		
2004	889		
2005	484		
2006	447		
2007	592		
-	<del>                                     </del>		

	Arrests	
Group "B" Arrests	Adult	Juvenile
Bad Checks	1	0
Curfew/Vagrancy	0	2
Disorderly Conduct	19	0
DUI	122	1
Drunkenness	7	0
Family Offense-nonviolent	0	0
Liquor Law Violation	64	54
Peeping Tom	0	0
Runaways	0	2
Trespass	7	0
All Other Offenses	104	29
Total Group "B"	324	88
-		

Agency/County Information

page 215

2007 Crime In Idaho