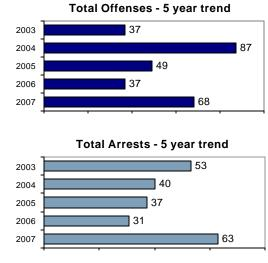
Cascade Police Department

Population: 1,018 County: Valley

			Offenses		Arre	ests
		Group "A" Offenses	# Reported	# Cleared	Adult	Juvenile
		Murder	0	0	0	0
Offense Overview		Negligent Manslaughter	0	0	0	0
 Offense total 	68	Forcible Rape	0	0	0	0
 % change from 2006 	83.8	Robbery	0	0	0	0
 # of cleared offenses 	31	Aggravated Assault	4	3	0	1
 Percent cleared 	45.6	Burglary	2	0	0	0
		Larceny	10	2	2	0
 Group "A" Crime Rate 		Motor Vehicle Theft	4	3	3	0
per 100,000 population	6679.8	Arson	0	0	0	0
		Simple Assault	14	8	6	1
 Summary based reporting 	ng	Intimidation	2	0	0	0
crime rate per 100,000		Bribery	0	0	0	0
population is calculated		Counterfeiting/Forgery	0	0	0	0
for other state crime		Vandalism	5	0	0	0
comparisons only.	1964.6	Drug/Narcotics	8	6	5	3
		Drug Equipment	13	7	5	0
		Embezzlement	0	0	0	0
		Extortion/Blackmail	0	0	0	0
Arrest Overview		Fraud	2	0	0	0
 Arrest total 	63	Gambling	0	0	0	0
 % change from 2006 	103.2	Kidnapping	2	2	1	0
 Adult arrest total 	57	Pornography	2	0	0	0
 Juvenile arrest total 	6	Prostitution	0	0	0	0
		Forcible Sodomy	0	0	0	0
 Arrest Rate per 		Sexual Assault w/Object	0	0	0	0
100,000 population	6188.6	Forcible Fondling	0	0	0	0
		Incest	0	0	0	0
		Statutory Rape	0	0	0	0
		Stolen Property	0	0	0	0
		Weapon Law Violation	0	0	0	0
		Total Group "A"	68	31	22	5



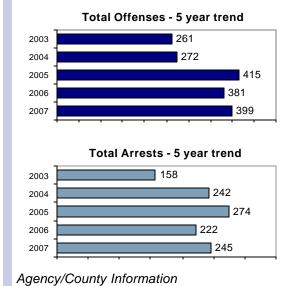
2007	
-	
Agency	//County Information

	Arrests		
Group "B" Arrests	Adult	Juvenile	
Bad Checks	3	0	
Curfew/Vagrancy	0	0	
Disorderly Conduct	6	0	
DUI	13	0	
Drunkenness	0	1	
Family Offense-nonviolent	0	0	
Liquor Law Violation	10	0	
Peeping Tom	0	0	
Runaways	0	0	
Trespass	3	0	
All Other Offenses	0	0	
Total Group "B"	35	1	

McCall Police Department

Population: 2,644 County: Valley

			Offe	enses	Arre	ests
		Group "A" Offenses	# Reported	# Cleared	Adult	Juvenile
		Murder	0	0	0	0
Offense Overview		Negligent Manslaughter	0	0	0	0
 Offense total 	399	Forcible Rape	2	1	1	0
 % change from 2006 	4.7	Robbery	0	0	0	0
 # of cleared offenses 	127	Aggravated Assault	14	12	3	1
 Percent cleared 	31.8	Burglary	28	2	4	0
		Larceny	110	13	8	0
 Group "A" Crime Rate 		Motor Vehicle Theft	4	0	0	0
per 100,000 population	15090.8	Arson	0	0	0	0
		Simple Assault	64	35	16	1
 Summary based reporti 	ng	Intimidation	20	1	0	0
crime rate per 100,000		Bribery	0	0	0	0
population is calculated		Counterfeiting/Forgery	0	0	0	0
for other state crime		Vandalism	70	4	4	0
comparisons only.	5975.8	Drug/Narcotics	31	22	21	0
		Drug Equipment	38	29	10	3
		Embezzlement	0	0	0	0
		Extortion/Blackmail	0	0	0	0
Arrest Overview		Fraud	9	2	0	0
 Arrest total 	245	Gambling	0	0	0	0
 % change from 2006 	10.4	Kidnapping	1	0	0	0
 Adult arrest total 	216	Pornography	0	0	0	0
 Juvenile arrest total 	29	Prostitution	0	0	0	0
		Forcible Sodomy	0	0	0	0
 Arrest Rate per 		Sexual Assault w/Object	0	0	0	0
100,000 population	9266.3	Forcible Fondling	4	3	2	0
		Incest	0	0	0	0
		Statutory Rape	0	0	0	0
		Stolen Property	2	1	1	0
		Weapon Law Violation	2	2	1	0
		Total Group "A"	399	127	71	5



	Arrests		
Group "B" Arrests	Adult	Juvenile	
Bad Checks	5	0	
Curfew/Vagrancy	0	0	
Disorderly Conduct	0	0	
DUI	54	1	
Drunkenness	0	0	
Family Offense-nonviolent	0	0	
Liquor Law Violation	20	9	
Peeping Tom	0	0	
Runaways	0	8	
Trespass	2	0	
All Other Offenses	64	6	
Total Group "B"	145	24	

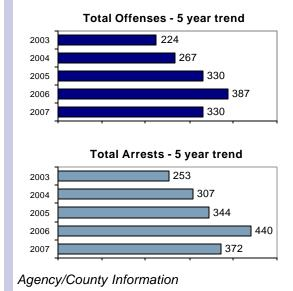
page 224

Valley County Sheriff

Population: County:

5,401 Valley

			Offenses		Arrests	
		Group "A" Offenses	# Reported	# Cleared	Adult	Juvenile
		Murder	0	0	0	0
Offense Overview		Negligent Manslaughter	0	0	0	0
 Offense total 	330	Forcible Rape	8	1	1	0
 % change from 2006 	-14.7	Robbery	0	0	0	0
 # of cleared offenses 	99	Aggravated Assault	8	8	4	0
 Percent cleared 	30.0	Burglary	17	1	1	0
		Larceny	100	6	6	0
 Group "A" Crime Rate 		Motor Vehicle Theft	13	1	1	0
per 100,000 population	6110.0	Arson	2	1	1	0
		Simple Assault	44	26	20	1
 Summary based reportin 	g	Intimidation	14	0	0	0
crime rate per 100,000		Bribery	0	0	0	0
population is calculated		Counterfeiting/Forgery	1	0	0	0
for other state crime		Vandalism	37	6	4	0
comparisons only.	2740.2	Drug/Narcotics	37	22	14	2
		Drug Equipment	33	22	7	2
		Embezzlement	0	0	0	0
		Extortion/Blackmail	0	0	0	0
Arrest Overview		Fraud	8	1	0	1
 Arrest total 	372	Gambling	0	0	0	0
 % change from 2006 	-15.5	Kidnapping	0	0	0	0
 Adult arrest total 	360	Pornography	1	1	1	0
 Juvenile arrest total 	12	Prostitution	0	0	0	0
		Forcible Sodomy	0	0	0	0
 Arrest Rate per 		Sexual Assault w/Object	0	0	0	0
100,000 population	6887.6	Forcible Fondling	2	0	0	0
		Incest	0	0	0	0
		Statutory Rape	0	0	0	0
		Stolen Property	3	1	0	0
		Weapon Law Violation	2	2	1	0
		Total Group "A"	330	99	61	6



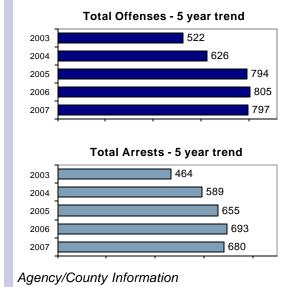
	Arrests		
Group "B" Arrests	Adult	Juvenile	
Bad Checks	4	0	
Curfew/Vagrancy	0	0	
Disorderly Conduct	0	0	
DUI	48	1	
Drunkenness	1	0	
Family Offense-nonviolent	0	0	
Liquor Law Violation	16	1	
Peeping Tom	0	0	
Runaways	0	0	
Trespass	3	0	
All Other Offenses	227	4	
Total Group "B"	299	6	

Valley County Total

Population: County:

9,063 Valley

			Offe	enses	Arre	ests
		Group "A" Offenses	# Reported	# Cleared	Adult	Juvenile
		Murder	0	0	0	0
Offense Overview		Negligent Manslaughter	0	0	0	0
Offense total	797	Forcible Rape	10	2	2	0
% change from 2006	-1.0	Robbery	0	0	0	0
# of cleared offenses	257	Aggravated Assault	26	23	7	2
Percent cleared 3	32.2	Burglary	47	3	5	0
		Larceny	220	21	16	0
 Group "A" Crime Rate 		Motor Vehicle Theft	21	4	4	0
per 100,000 population 879	4.0	Arson	2	1	1	0
		Simple Assault	122	69	42	3
 Summary based reporting 		Intimidation	36	1	0	0
crime rate per 100,000		Bribery	0	0	0	0
population is calculated		Counterfeiting/Forgery	1	0	0	0
for other state crime		Vandalism	112	10	8	0
comparisons only. 359	7.0	Drug/Narcotics	76	50	40	5
		Drug Equipment	84	58	22	5
		Embezzlement	0	0	0	0
		Extortion/Blackmail	0	0	0	0
Arrest Overview		Fraud	19	3	0	1
	680	Gambling	0	0	0	0
J	-1.9	Kidnapping	3	2	1	0
	633	Pornography	3	1	1	0
 Juvenile arrest total 	47	Prostitution	0	0	0	0
		Forcible Sodomy	0	0	0	0
 Arrest Rate per 		Sexual Assault w/Object	0	0	0	0
100,000 population 750	3.0	Forcible Fondling	6	3	2	0
		Incest	0	0	0	0
		Statutory Rape	0	0	0	0
		Stolen Property	5	2	1	0
		Weapon Law Violation	4	4	2	0
		Total Group "A"	797	257	154	16



	Arrests		
Group "B" Arrests	Adult	Juvenile	
Bad Checks	12	0	
Curfew/Vagrancy	0	0	
Disorderly Conduct	6	0	
DUI	115	2	
Drunkenness	1	1	
Family Offense-nonviolent	0	0	
Liquor Law Violation	46	10	
Peeping Tom	0	0	
Runaways	0	8	
Trespass	8	0	
All Other Offenses	291	10	
Total Group "B"	479	31	

page 226