### Agency 2007 Crime Report

## **Weiser Police Department**

Population: 5,425 County: Washington

#### Offense Overview

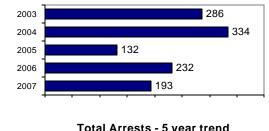
- Offense total
  % change from 2006
  # of cleared offenses
  122
- # of cleared offenses 122Percent cleared 63.2
- Group "A" Crime Rate per 100,000 population 3557.6
- Summary based reporting crime rate per 100,000 population is calculated for other state crime comparisons only.
   1437.8

#### **Arrest Overview**

- Arrest total
  % change from 2006
  Adult arrest total
  Juvenile arrest total
  63
- Arrest Rate per 100,000 population 4626.7

	Offenses		Arrests	
Group "A" Offenses	# Reported	# Cleared	Adult	Juvenile
Murder	0	0	0	0
Negligent Manslaughter	0	0	0	0
Forcible Rape	0	0	0	0
Robbery	0	0	0	0
Aggravated Assault	5	5	2	2
Burglary	11	2	2	0
Larceny	59	30	17	25
Motor Vehicle Theft	3	3	3	0
Arson	0	0	0	0
Simple Assault	38	36	29	6
Intimidation	1	0	0	0
Bribery	0	0	0	0
Counterfeiting/Forgery	2	1	1	0
Vandalism	35	11	6	5
Drug/Narcotics	17	15	15	0
Drug Equipment	18	16	9	1
Embezzlement	0	0	0	0
Extortion/Blackmail	0	0	0	0
Fraud	0	0	0	0
Gambling	0	0	0	0
Kidnapping	0	0	0	0
Pornography	0	0	0	0
Prostitution	0	0	0	0
Forcible Sodomy	0	0	0	0
Sexual Assault w/Object	0	0	0	0
Forcible Fondling	2	1	1	0
Incest	0	0	0	0
Statutory Rape	0	0	0	0
Stolen Property	0	0	0	0
Weapon Law Violation	2	2	1	2
Total Group "A"	193	122	86	41

#### Total Offenses - 5 year trend



	Total / HTOOLO O your trolla
2003	296
2004	263
2005	198
2006	291
2007	251
-	<del></del>

	Arrests		
Group "B" Arrests	Adult	Juvenile	
Bad Checks	1	1	
Curfew/Vagrancy	0	3	
Disorderly Conduct	17	6	
DUI	33	1	
Drunkenness	1	0	
Family Offense-nonviolent	0	0	
Liquor Law Violation	21	4	
Peeping Tom	0	0	
Runaways	0	0	
Trespass	1	0	
All Other Offenses	28	7	
Total Group "B"	102	22	

Agency/County Information

page 227

2007 Crime In Idaho

### Agency 2007 Crime Report

## **Washington County Sheriff**

Population: 4,854 County: Washington

Offense Overview	
011	

- 76 Offense total • % change from 2006 -8.4 # of cleared offenses 55 Percent cleared 72.4
- Group "A" Crime Rate per 100,000 population 1565.7
- Summary based reporting crime rate per 100,000 population is calculated for other state crime 679.9 comparisons only.

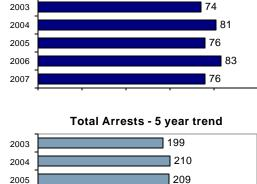
#### **Arrest Overview**

<ul> <li>Arrest total</li> </ul>	289
<ul><li>% change from 2006</li></ul>	24.6
<ul> <li>Adult arrest total</li> </ul>	241
<ul> <li>Juvenile arrest total</li> </ul>	48

 Arrest Rate per 100,000 population 5953.9

	Offe	enses	Arre	ests
Group "A" Offenses	# Reported	# Cleared	Adult	Juvenile
Murder	0	0	0	0
Negligent Manslaughter	0	0	0	0
Forcible Rape	1	1	1	0
Robbery	0	0	0	0
Aggravated Assault	8	8	8	0
Burglary	12	5	1	12
Larceny	11	4	4	2
Motor Vehicle Theft	1	1	1	0
Arson	0	0	0	0
Simple Assault	5	5	4	1
Intimidation	0	0	0	0
Bribery	0	0	0	0
Counterfeiting/Forgery	0	0	0	0
Vandalism	9	4	4	0
Drug/Narcotics	14	13	9	0
Drug Equipment	12	12	5	0
Embezzlement	0	0	0	0
Extortion/Blackmail	0	0	0	0
Fraud	0	0	0	0
Gambling	0	0	0	0
Kidnapping	0	0	0	0
Pornography	1	1	0	1
Prostitution	0	0	0	0
Forcible Sodomy	0	0	0	0
Sexual Assault w/Object	0	0	0	0
Forcible Fondling	0	0	0	0
Incest	0	0	0	0
Statutory Rape	0	0	0	0
Stolen Property	0	0	0	0
Weapon Law Violation	2	1	0	1
Total Group "A"	76	55	37	17

#### Total Offenses - 5 year trend



Total Arrests - 5 year trend			
2003	199		
2004	210		
2005	209		
2006	232		
2007	289		
-	<del>                                     </del>		

venile 0 0
0
0
_
2
3
0
0
11
0
0
0
15
31

Agency/County Information

page 228

2007 Crime In Idaho

# Agency 2007 Crime Report

## **Washington County Total**

Population: 10,279 County: Washington

#### Offense Overview

Offense total	269
<ul><li>% change from 2006</li></ul>	-14.6
<ul> <li># of cleared offenses</li> </ul>	177

- Percent cleared 65.8
- Group "A" Crime Rate per 100,000 population 2617.0
- Summary based reporting crime rate per 100,000 population is calculated for other state crime comparisons only. 1079.9

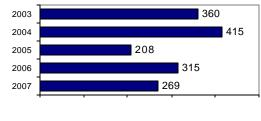
#### **Arrest Overview**

<ul> <li>Arrest total</li> </ul>	540
<ul><li>% change from 2006</li></ul>	3.3
<ul> <li>Adult arrest total</li> </ul>	429
<ul> <li>Juvenile arrest total</li> </ul>	111

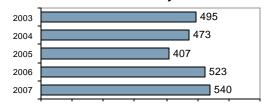
Arrest Rate per 100,000 population 5253.4

	Offe	enses	Arre	ests
Group "A" Offenses	# Reported	# Cleared	Adult	Juvenile
Murder	0	0	0	0
Negligent Manslaughter	0	0	0	0
Forcible Rape	1	1	1	0
Robbery	0	0	0	0
Aggravated Assault	13	13	10	2
Burglary	23	7	3	12
Larceny	70	34	21	27
Motor Vehicle Theft	4	4	4	0
Arson	0	0	0	0
Simple Assault	43	41	33	7
Intimidation	1	0	0	0
Bribery	0	0	0	0
Counterfeiting/Forgery	2	1	1	0
Vandalism	44	15	10	5
Drug/Narcotics	31	28	24	0
Drug Equipment	30	28	14	1
Embezzlement	0	0	0	0
Extortion/Blackmail	0	0	0	0
Fraud	0	0	0	0
Gambling	0	0	0	0
Kidnapping	0	0	0	0
Pornography	1	1	0	1
Prostitution	0	0	0	0
Forcible Sodomy	0	0	0	0
Sexual Assault w/Object	0	0	0	0
Forcible Fondling	2	1	1	0
Incest	0	0	0	0
Statutory Rape	0	0	0	0
Stolen Property	0	0	0	0
Weapon Law Violation	4	3	1	3
Total Group "A"	269	177	123	58

#### Total Offenses - 5 year trend



#### Total Arrests - 5 year trend



	Arrests	
Group "B" Arrests	Adult	Juvenile
Bad Checks	1	1
Curfew/Vagrancy	0	3
Disorderly Conduct	20	8
DUI	62	4
Drunkenness	1	0
Family Offense-nonviolent	0	0
Liquor Law Violation	42	15
Peeping Tom	0	0
Runaways	0	0
Trespass	4	0
All Other Offenses	176	22
Total Group "B"	306	53

Agency/County Information

page 229

2007 Crime In Idaho