Agency 2008 Crime Report

Montpelier Police Department

Population: 2,323 County: Bear Lake

Offense Overview

Offense total	151
% change from 2007	57.3
# of cleared offenses	22

of cleared offensesPercent cleared14.6

■ Group "A" Crime Rate per 100,000 population 6500.2

 Summary based reporting crime rate per 100,000 population is calculated for other state crime comparisons only. 2970.3

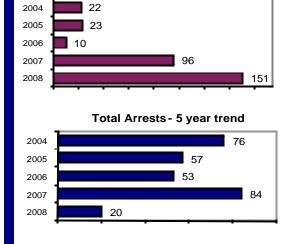
Arrest Overview

Arrest total	20
■ % change from 2007	-76.2
 Adult arrest total 	19
 Juvenile arrest total 	1

Arrest Rate per 100,000 population 861.0

	Offe	enses	Arr	ests
Group "A" Offenses	# Reported	# Cleared	Adult	Juvenile
Murder	0	0	0	0
Negligent Manslaughter	0	0	0	0
Forcible Rape	1	0	0	0
Robbery	0	0	0	0
Aggravated Assault	2	2	2	0
Burglary	8	0	0	0
Larceny	58	7	4	0
Motor Vehicle Theft	0	0	0	0
Arson	0	0	0	0
Simple Assault	32	10	3	0
Intimidation	7	1	0	0
Bribery	0	0	0	0
Counterfeiting/Forgery	0	0	0	0
Vandalism	35	0	0	0
Drug/Narcotics	1	0	0	0
Drug Equipment	2	1	1	0
Embezzlement	0	0	0	0
Extortion/Blackmail	0	0	0	0
Fraud	3	0	0	0
Gambling	0	0	0	0
Kidnapping	0	0	0	0
Pornography	0	0	0	0
Prostitution	0	0	0	0
Forcible Sodomy	0	0	0	0
Sexual Assault w/Object	0	0	0	0
Forcible Fondling	0	0	0	0
Incest	0	0	0	0
Statutory Rape	0	0	0	0
Stolen Property	0	0	0	0
Weapon Law Violation	2	1	0	0
Total Group "A"	151	22	10	0

Total Offenses - 5 year trend



	Arrests		
Group "B" Arrests	Adult	Juvenile	
Bad Checks	0	0	
Curfew/Vagrancy	0	0	
Disorderly Conduct	0	0	
DUI	5	0	
Drunkenness	0	0	
Family Offense-nonviolent	0	0	
Liquor Law Violation	1	1	
Peeping Tom	0	0	
Runaways	0	0	
Trespass	0	0	
All Other Offenses	3	0	
Total Group "B"	9	1	

Agency/County Information

page 97

Agency 2008 Crime Report

Bear Lake County Sheriff

Population: 3,459 County: Bear Lake

Offense Overview

Offense total	78
■ % change from 2007	-7.1
# of cleared offenses	11

Percent cleared 14.1

■ Group "A" Crime Rate per 100,000 population 2255.0

 Summary based reporting crime rate per 100,000 population is calculated for other state crime comparisons only.

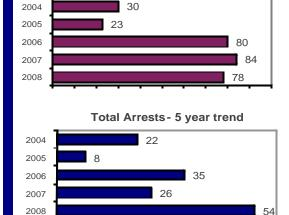
Arrest Overview

Arrest total	54
% change from 2007	107.7
 Adult arrest total 	48
 Juvenile arrest total 	6

Arrest Rate per 100,000 population 1561.1

	Offe	enses	Arre	ests
Group "A" Offenses	# Reported	# Cleared	Adult	Juvenile
Murder	0	0	0	0
Negligent Manslaughter	0	0	0	0
Forcible Rape	1	0	0	0
Robbery	0	0	0	0
Aggravated Assault	1	1	1	0
Burglary	10	0	0	0
Larceny	26	0	0	0
Motor Vehicle Theft	2	0	0	0
Arson	0	0	0	0
Simple Assault	12	3	2	0
Intimidation	4	0	0	0
Bribery	0	0	0	0
Counterfeiting/Forgery	0	0	0	0
Vandalism	11	1	0	0
Drug/Narcotics	2	2	1	0
Drug Equipment	4	4	3	0
Embezzlement	0	0	0	0
Extortion/Blackmail	0	0	0	0
Fraud	2	0	0	0
Gambling	0	0	0	0
Kidnapping	0	0	0	0
Pornography	0	0	0	0
Prostitution	0	0	0	0
Forcible Sodomy	0	0	0	0
Sexual Assault w/Object	0	0	0	0
Forcible Fondling	3	0	0	0
Incest	0	0	0	0
Statutory Rape	0	0	0	0
Stolen Property	0	0	0	0
Weapon Law Violation	0	0	0	0
Total Group "A"	78	11	7	0

Total Offenses - 5 year trend



	Arrests		
Group "B" Arrests	Adult	Juvenile	
Bad Checks	0	0	
Curfew/Vagrancy	0	0	
Disorderly Conduct	7	3	
DUI	15	0	
Drunkenness	0	0	
Family Offense-nonviolent	0	0	
Liquor Law Violation	13	3	
Peeping Tom	0	0	
Runaways	0	0	
Trespass	0	0	
All Other Offenses	6	0	
Total Group "B"	41	6	

Agency/County Information

page 98

2008 Crime In Idaho

Agency 2008 Crime Report

Bear Lake County Total

Population: 5,782 County: Bear Lake

Offense Overview

Offense total	229
■ % change from 2007	27.2
# of cleared offenses	33
Percent cleared	14.4

- Group "A" Crime Rate per 100,000 population 3960.6
- Summary based reporting crime rate per 100,000 population is calculated for other state crime comparisons only.

Arrest Overview

2004

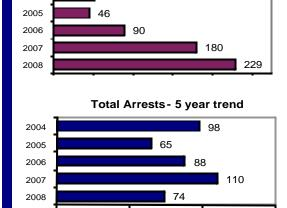
 Arrest total 	74
% change from 2007	-32.7
Adult arrest total	67
 Juvenile arrest total 	7

Arrest Rate per 100,000 population 1279.8

52

	Offe	enses	Arre	ests
Group "A" Offenses	# Reported	# Cleared	Adult	Juvenile
Murder	0	0	0	0
Negligent Manslaughter	0	0	0	0
Forcible Rape	2	0	0	0
Robbery	0	0	0	0
Aggravated Assault	3	3	3	0
Burglary	18	0	0	0
Larceny	84	7	4	0
Motor Vehicle Theft	2	0	0	0
Arson	0	0	0	0
Simple Assault	44	13	5	0
Intimidation	11	1	0	0
Bribery	0	0	0	0
Counterfeiting/Forgery	0	0	0	0
Vandalism	46	1	0	0
Drug/Narcotics	3	2	1	0
Drug Equipment	6	5	4	0
Embezzlement	0	0	0	0
Extortion/Blackmail	0	0	0	0
Fraud	5	0	0	0
Gambling	0	0	0	0
Kidnapping	0	0	0	0
Pornography	0	0	0	0
Prostitution	0	0	0	0
Forcible Sodomy	0	0	0	0
Sexual Assault w/Object	0	0	0	0
Forcible Fondling	3	0	0	0
Incest	0	0	0	0
Statutory Rape	0	0	0	0
Stolen Property	0	0	0	0
Weapon Law Violation	2	1	0	0
Total Group "A"	229	33	17	0

Total Offenses - 5 year trend



	Arrests		
Group "B" Arrests	Adult	Juvenile	
Bad Checks	0	0	
Curfew/Vagrancy	0	0	
Disorderly Conduct	7	3	
DUI	20	0	
Drunkenness	0	0	
Family Offense-nonviolent	0	0	
Liquor Law Violation	14	4	
Peeping Tom	0	0	
Runaways	0	0	
Trespass	0	0	
All Other Offenses	9	0	
Total Group "B"	50	7	