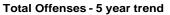
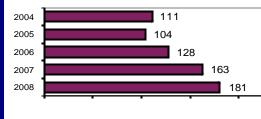
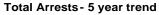

Agency 2008 Crime Report						
St. Maries P	olice	Department			lation: inty:	2,619 Benewah
			Offe	enses	Arr	ests
		Group "A" Offenses	# Reported	# Cleared	Adult	Juvenile
		Murder	0	0	0	0
Offense Overview		Negligent Manslaughter	0	0	0	0
 Offense total 	181	Forcible Rape	3	1	0	1
% change from 2007	11.0	Robbery	0	0	0	0
# of cleared offenses	108	Aggravated Assault	14	10	9	1
Percent cleared	59.7	Burglary	7	1	1	0
		Larceny	24	11	5	6
Group "A" Crime Rate		Motor Vehicle Theft	2	1	1	0
per 100,000 population	6911.0	Arson	0	0	0	0
		Simple Assault	32	24	18	3
Summary based reporting	ng	Intimidation	6	4	4	0
crime rate per 100,000		Bribery	0	0	0	0
population is calculated		Counterfeiting/Forgery	1	0	0	0
for other state crime		Vandalism	11	3	3	0
comparisons only.	1909.1	Drug/Narcotics	31	21	20	3
		Drug Equipment	24	19	5	1
		Embezzlement	3	2	1	1
		Extortion/Blackmail	0	0	0	0
Arrest Overview		Fraud	9	2	2	0
Arrest total	197	Gambling	0	0	0	0
% change from 2007	16.6	Kidnapping	0	0	0	0
 Adult arrest total 	165	Pornography	1	1	0	0
 Juvenile arrest total 	32	Prostitution	0	0	0	0
		Forcible Sodomy	1	0	0	0
 Arrest Rate per 		Sexual Assault w/Object	1	1	0	0
100,000 population	7522.0	Forcible Fondling	2	0	0	0
		Incest	0	0	0	0
		Statutory Rape	6	6	2	0
		Stolen Property	0	0	0	0
		Weapon Law Violation	3	1	1	0
		Total Group "A"	181	108	72	16









Agency/County Information

	Arrests		
Group "B" Arrests	Adult	Juvenile	
Bad Checks	0	0	
Curfew/Vagrancy	0	0	
Disorderly Conduct	15	0	
DUI	49	1	
Drunkenness	1	0	
Family Offense-nonviolent	0	0	
Liquor Law Violation	7	12	
Peeping Tom	0	0	
Runaways	0	0	
Trespass	2	0	
All Other Offenses	19	3	
Total Group "B"	93	16	

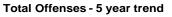
page 100

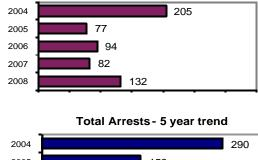
Agency 2008 Crime Report

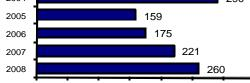
Benewah County Sheriff

Population: 6,608 County: Benewah

		Offenses		Arrests	
	Group "A" Offenses	# Reported	# Cleared	Adult	Juvenile
	Murder	1	1	0	1
Offense Overview	Negligent Manslaughter	0	0	0	0
Offense total 132	Forcible Rape	1	1	0	1
• % change from 2007 61.0	Robbery	1	1	1	0
• # of cleared offenses 91	Aggravated Assault	14	13	12	1
Percent cleared 0.0	Burglary	7	1	1	0
	Larceny	12	3	2	1
Group "A" Crime Rate	Motor Vehicle Theft	3	2	2	0
per 100,000 population 1997.6	Arson	0	0	0	0
	Simple Assault	19	19	15	1
Summary based reporting	Intimidation	1	1	1	0
crime rate per 100,000	Bribery	0	0	0	0
population is calculated	Counterfeiting/Forgery	1	1	0	1
for other state crime	Vandalism	12	4	4	0
comparisons only. 590.2	Drug/Narcotics	24	18	22	0
	Drug Equipment	24	17	4	1
	Embezzlement	0	0	0	0
	Extortion/Blackmail	0	0	0	0
Arrest Overview	Fraud	2	0	0	0
 Arrest total 260 	Gambling	0	0	0	0
• % change from 2007 17.6	Kidnapping	3	3	1	0
 Adult arrest total 229 	Pornography	0	0	0	0
Juvenile arrest total 31	Prostitution	0	0	0	0
	Forcible Sodomy	0	0	0	0
 Arrest Rate per 	Sexual Assault w/Object	0	0	0	0
100,000 population 3934.6	Forcible Fondling	5	4	2	0
	Incest	0	0	0	0
	Statutory Rape	0	0	0	0
	Stolen Property	0	0	0	0
	Weapon Law Violation	2	2	1	1
	Total Group "A"	132	91	68	8







Agency/County Information

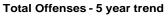
	Arrests		
Group "B" Arrests	Adult	Juvenile	
Bad Checks	0	0	
Curfew/Vagrancy	0	0	
Disorderly Conduct	0	0	
DUI	42	1	
Drunkenness	0	0	
Family Offense-nonviolent	4	0	
Liquor Law Violation	10	2	
Peeping Tom	0	0	
Runaways	0	1	
Trespass	3	2	
All Other Offenses	102	17	
Total Group "B"	161	23	

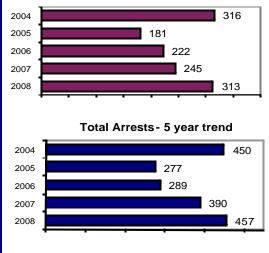
Agency 2008 Crime Report

Benewah County Total

Population: 9,227 County: Benewah

	J					
			Offenses		Arrests	
		Group "A" Offenses	# Reported	# Cleared	Adult	Juvenile
		Murder	1	1	0	1
Offense Overview		Negligent Manslaughter	0	0	0	0
 Offense total 	313	Forcible Rape	4	2	0	2
% change from 2007	27.8	Robbery	1	1	1	0
# of cleared offenses	199	Aggravated Assault	28	23	21	2
Percent cleared	63.6	Burglary	14	2	2	0
		Larceny	36	14	7	7
Group "A" Crime Rate		Motor Vehicle Theft	5	3	3	0
per 100,000 population	3392.2	Arson	0	0	0	0
		Simple Assault	51	43	33	4
Summary based reportin	g	Intimidation	7	5	5	0
crime rate per 100,000		Bribery	0	0	0	0
population is calculated		Counterfeiting/Forgery	2	1	0	1
for other state crime		Vandalism	23	7	7	0
comparisons only.	964.6	Drug/Narcotics	55	39	42	3
		Drug Equipment	48	36	9	2
		Embezzlement	3	2	1	1
		Extortion/Blackmail	0	0	0	0
Arrest Overview		Fraud	11	2	2	0
Arrest total	457	Gambling	0	0	0	0
% change from 2007	17.2	Kidnapping	3	3	1	0
 Adult arrest total 	394	Pornography	1	1	0	0
 Juvenile arrest total 	63	Prostitution	0	0	0	0
		Forcible Sodomy	1	0	0	0
 Arrest Rate per 		Sexual Assault w/Object	1	1	0	0
100,000 population	4952.9	Forcible Fondling	7	4	2	0
		Incest	0	0	0	0
		Statutory Rape	6	6	2	0
		Stolen Property	0	0	0	0
		Weapon Law Violation	5	3	2	1
		Total Group "A"	313	199	140	24





Agency/County Information

	Arrests		
Group "B" Arrests	Adult	Juvenile	
Bad Checks	0	0	
Curfew/Vagrancy	0	0	
Disorderly Conduct	15	0	
DUI	91	2	
Drunkenness	1	0	
Family Offense-nonviolent	4	0	
Liquor Law Violation	17	14	
Peeping Tom	0	0	
Runaways	0	1	
Trespass	5	2	
All Other Offenses	121	20	
Total Group "B"	254	39	