Aberdeen Police Department

Population: 1,750 County: Bingham

Offense Overview

| Offense total | 29 |
|-----------------------------------------|-------|
| ◆ % change from 2007 | -37.0 |
| # of cleared offenses | 5 |

Percent cleared 17.2

● Group "A" Crime Rate per 100,000 population 1657.1

 Summary based reporting crime rate per 100,000 population is calculated for other state crime comparisons only.

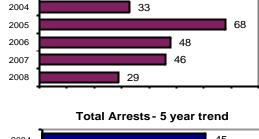
Arrest Overview

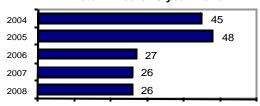
| Arrest total | 26 |
|-------------------------------------------|-----|
| % change from 2007 | 0.0 |
| Adult arrest total | 25 |
| Juvenile arrest total | 1 |

Arrest Rate per 100,000 population 1485.7

| | Offe | enses | Arre | ests |
|-------------------------|------------|-----------|-------|----------|
| Group "A" Offenses | # Reported | # Cleared | Adult | Juvenile |
| Murder | 0 | 0 | 0 | 0 |
| Negligent Manslaughter | 0 | 0 | 0 | 0 |
| Forcible Rape | 0 | 0 | 0 | 0 |
| Robbery | 0 | 0 | 0 | 0 |
| Aggravated Assault | 0 | 0 | 0 | 0 |
| Burglary | 2 | 0 | 0 | 0 |
| Larceny | 6 | 0 | 0 | 0 |
| Motor Vehicle Theft | 0 | 0 | 0 | 0 |
| Arson | 0 | 0 | 0 | 0 |
| Simple Assault | 9 | 4 | 2 | 0 |
| Intimidation | 1 | 0 | 0 | 0 |
| Bribery | 0 | 0 | 0 | 0 |
| Counterfeiting/Forgery | 0 | 0 | 0 | 0 |
| Vandalism | 8 | 0 | 0 | 0 |
| Drug/Narcotics | 0 | 0 | 0 | 0 |
| Drug Equipment | 0 | 0 | 0 | 0 |
| Embezzlement | 0 | 0 | 0 | 0 |
| Extortion/Blackmail | 0 | 0 | 0 | 0 |
| Fraud | 1 | 0 | 0 | 0 |
| Gambling | 0 | 0 | 0 | 0 |
| Kidnapping | 0 | 0 | 0 | 0 |
| Pornography | 1 | 0 | 0 | 0 |
| Prostitution | 0 | 0 | 0 | 0 |
| Forcible Sodomy | 0 | 0 | 0 | 0 |
| Sexual Assault w/Object | 0 | 0 | 0 | 0 |
| Forcible Fondling | 0 | 0 | 0 | 0 |
| Incest | 0 | 0 | 0 | 0 |
| Statutory Rape | 1 | 1 | 1 | 0 |
| Stolen Property | 0 | 0 | 0 | 0 |
| Weapon Law Violation | 0 | 0 | 0 | 0 |
| Total Group "A" | 29 | 5 | 3 | 0 |

Total Offenses - 5 year trend





| | Arrests | |
|---------------------------|---------|----------|
| Group "B" Arrests | Adult | Juvenile |
| Bad Checks | 0 | 0 |
| Curfew/Vagrancy | 0 | 0 |
| Disorderly Conduct | 0 | 0 |
| DUI | 16 | 1 |
| Drunkenness | 0 | 0 |
| Family Offense-nonviolent | 0 | 0 |
| Liquor Law Violation | 4 | 0 |
| Peeping Tom | 0 | 0 |
| Runaways | 0 | 0 |
| Trespass | 1 | 0 |
| All Other Offenses | 1 | 0 |
| Total Group "B" | 22 | 1 |

Agency/County Information

page 103

2008 Crime In Idaho

Blackfoot Police Department

Population: 10,917 County: Bingham

Offense Overview

| Offense total | 1,099 |
|-----------------------------------------|-------|
| % change from 2007 | -16.2 |
| # of cleared offenses | 438 |
| Percent cleared | 39.9 |
| | |

- Group "A" Crime Rate per 100,000 population 10066.9
- Summary based reporting crime rate per 100,000 population is calculated for other state crime comparisons only.
 3920.5

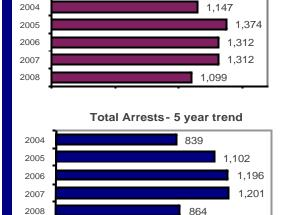
Arrest Overview

| Arrest total | 864 |
|-----------------------------------------|-------|
| % change from 2007 | -28.1 |
| Adult arrest total | 550 |
| Juvenile arrest total | 314 |
| | |

Arrest Rate per 100,000 population 7914.3

| | Offe | enses | Arre | ests |
|-------------------------|------------|-----------|-------|----------|
| Group "A" Offenses | # Reported | # Cleared | Adult | Juvenile |
| Murder | 0 | 0 | 0 | 0 |
| Negligent Manslaughter | 0 | 0 | 0 | 0 |
| Forcible Rape | 12 | 5 | 2 | 1 |
| Robbery | 1 | 0 | 0 | 0 |
| Aggravated Assault | 17 | 16 | 9 | 1 |
| Burglary | 39 | 4 | 8 | 1 |
| Larceny | 339 | 96 | 52 | 53 |
| Motor Vehicle Theft | 17 | 4 | 1 | 0 |
| Arson | 3 | 2 | 0 | 1 |
| Simple Assault | 214 | 163 | 67 | 30 |
| Intimidation | 15 | 6 | 5 | 0 |
| Bribery | 0 | 0 | 0 | 0 |
| Counterfeiting/Forgery | 10 | 6 | 7 | 0 |
| Vandalism | 270 | 48 | 22 | 20 |
| Drug/Narcotics | 58 | 44 | 30 | 11 |
| Drug Equipment | 30 | 22 | 5 | 1 |
| Embezzlement | 4 | 4 | 4 | 0 |
| Extortion/Blackmail | 0 | 0 | 0 | 0 |
| Fraud | 36 | 6 | 7 | 0 |
| Gambling | 0 | 0 | 0 | 0 |
| Kidnapping | 0 | 0 | 0 | 0 |
| Pornography | 1 | 1 | 1 | 0 |
| Prostitution | 0 | 0 | 0 | 0 |
| Forcible Sodomy | 0 | 0 | 0 | 0 |
| Sexual Assault w/Object | 0 | 0 | 0 | 0 |
| Forcible Fondling | 18 | 4 | 1 | 0 |
| Incest | 0 | 0 | 0 | 0 |
| Statutory Rape | 4 | 1 | 1 | 0 |
| Stolen Property | 0 | 0 | 0 | 0 |
| Weapon Law Violation | 11 | 6 | 0 | 2 |
| Total Group "A" | 1,099 | 438 | 222 | 121 |

Total Offenses - 5 year trend



| | Arrests | |
|---------------------------|---------|----------|
| Group "B" Arrests | Adult | Juvenile |
| Bad Checks | 23 | 0 |
| Curfew/Vagrancy | 0 | 10 |
| Disorderly Conduct | 46 | 52 |
| DUI | 76 | 2 |
| Drunkenness | 25 | 0 |
| Family Offense-nonviolent | 2 | 0 |
| Liquor Law Violation | 40 | 32 |
| Peeping Tom | 0 | 0 |
| Runaways | 0 | 22 |
| Trespass | 11 | 11 |
| All Other Offenses | 105 | 64 |
| Total Group "B" | 328 | 193 |

Agency/County Information

page 104

2008 Crime In Idaho

Shelley Police Department

Population: 4,187 County: Bingham

Offense Overview

| Offense total | 203 |
|-----------------------------------------|-----|
| % change from 2007 | 5.7 |
| # of cleared offenses | 103 |

- Percent cleared 50.7
- Group "A" Crime Rate per 100,000 population 4848.3
- Summary based reporting crime rate per 100,000 population is calculated for other state crime comparisons only.

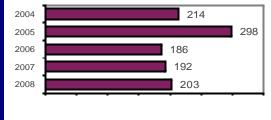
Arrest Overview

| Arrest total | 151 |
|-----------------------------------------|------|
| % change from 2007 | 37.3 |
| Adult arrest total | 98 |
| Juvenile arrest total | 53 |

Arrest Rate per 100,000 population 3606.4

| | Offe | enses | Arr | ests |
|-------------------------|------------|-----------|-------|----------|
| Group "A" Offenses | # Reported | # Cleared | Adult | Juvenile |
| Murder | 0 | 0 | 0 | 0 |
| Negligent Manslaughter | 0 | 0 | 0 | 0 |
| Forcible Rape | 1 | 1 | 1 | 0 |
| Robbery | 0 | 0 | 0 | 0 |
| Aggravated Assault | 4 | 4 | 3 | 0 |
| Burglary | 2 | 2 | 3 | 0 |
| Larceny | 47 | 19 | 5 | 15 |
| Motor Vehicle Theft | 5 | 1 | 1 | 0 |
| Arson | 0 | 0 | 0 | 0 |
| Simple Assault | 49 | 34 | 11 | 11 |
| Intimidation | 4 | 2 | 1 | 0 |
| Bribery | 0 | 0 | 0 | 0 |
| Counterfeiting/Forgery | 0 | 0 | 0 | 0 |
| Vandalism | 41 | 3 | 1 | 7 |
| Drug/Narcotics | 16 | 15 | 8 | 0 |
| Drug Equipment | 20 | 17 | 9 | 0 |
| Embezzlement | 0 | 0 | 0 | 0 |
| Extortion/Blackmail | 0 | 0 | 0 | 0 |
| Fraud | 3 | 1 | 0 | 0 |
| Gambling | 0 | 0 | 0 | 0 |
| Kidnapping | 0 | 0 | 0 | 0 |
| Pornography | 0 | 0 | 0 | 0 |
| Prostitution | 0 | 0 | 0 | 0 |
| Forcible Sodomy | 0 | 0 | 0 | 0 |
| Sexual Assault w/Object | 0 | 0 | 0 | 0 |
| Forcible Fondling | 5 | 2 | 0 | 2 |
| Incest | 0 | 0 | 0 | 0 |
| Statutory Rape | 0 | 0 | 0 | 0 |
| Stolen Property | 0 | 0 | 0 | 0 |
| Weapon Law Violation | 6 | 2 | 1 | 0 |
| Total Group "A" | 203 | 103 | 44 | 35 |

Total Offenses - 5 year trend



| | Total Arrests - 5 year trend |
|------|------------------------------|
| 2004 | 213 |
| 2005 | 280 |
| 2006 | 136 |
| 2007 | 110 |
| 2008 | 151 |

| | Arrests | | |
|---------------------------|---------|----------|--|
| Group "B" Arrests | Adult | Juvenile | |
| Bad Checks | 2 | 0 | |
| Curfew/Vagrancy | 0 | 0 | |
| Disorderly Conduct | 5 | 0 | |
| DUI | 18 | 1 | |
| Drunkenness | 3 | 0 | |
| Family Offense-nonviolent | 1 | 0 | |
| Liquor Law Violation | 15 | 5 | |
| Peeping Tom | 0 | 0 | |
| Runaways | 0 | 1 | |
| Trespass | 0 | 0 | |
| All Other Offenses | 10 | 11 | |
| Total Group "B" | 54 | 18 | |

Agency/County Information

page 105

Bingham County Sheriff

Population: 26,722 County: Bingham

Offense Overview

| Offense total | 811 |
|-----------------------------------------|-------|
| ◆ % change from 2007 | -13.4 |
| # of cleared offenses | 305 |
| Percent cleared | 37.6 |

- Group "A" Crime Rate per 100,000 population 3035.0
- Summary based reporting crime rate per 100,000 population is calculated for other state crime comparisons only.
 973.0

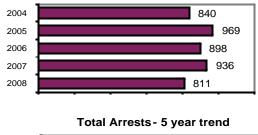
Arrest Overview


| Arrest total | 633 |
|-----------------------------------------|-------|
| % change from 2007 | -14.8 |
| Adult arrest total | 495 |
| Juvenile arrest total | 138 |
| | |

Arrest Rate per 100,000 population 2368.8

| | Offenses | | Arrests | |
|-------------------------|------------|-----------|---------|----------|
| Group "A" Offenses | # Reported | # Cleared | Adult | Juvenile |
| Murder | 2 | 2 | 2 | 0 |
| Negligent Manslaughter | 0 | 0 | 0 | 0 |
| Forcible Rape | 1 | 1 | 1 | 0 |
| Robbery | 1 | 0 | 0 | 0 |
| Aggravated Assault | 13 | 8 | 5 | 0 |
| Burglary | 58 | 11 | 8 | 3 |
| Larceny | 171 | 22 | 10 | 14 |
| Motor Vehicle Theft | 14 | 3 | 2 | 1 |
| Arson | 0 | 0 | 0 | 0 |
| Simple Assault | 174 | 121 | 56 | 8 |
| Intimidation | 13 | 10 | 4 | 1 |
| Bribery | 0 | 0 | 0 | 0 |
| Counterfeiting/Forgery | 10 | 4 | 2 | 2 |
| Vandalism | 192 | 41 | 30 | 12 |
| Drug/Narcotics | 40 | 33 | 32 | 4 |
| Drug Equipment | 35 | 30 | 12 | 0 |
| Embezzlement | 0 | 0 | 0 | 0 |
| Extortion/Blackmail | 0 | 0 | 0 | 0 |
| Fraud | 43 | 3 | 2 | 0 |
| Gambling | 0 | 0 | 0 | 0 |
| Kidnapping | 2 | 1 | 0 | 0 |
| Pornography | 3 | 1 | 1 | 0 |
| Prostitution | 0 | 0 | 0 | 0 |
| Forcible Sodomy | 0 | 0 | 0 | 0 |
| Sexual Assault w/Object | 0 | 0 | 0 | 0 |
| Forcible Fondling | 26 | 11 | 4 | 1 |
| Incest | 0 | 0 | 0 | 0 |
| Statutory Rape | 4 | 1 | 2 | 0 |
| Stolen Property | 1 | 0 | 0 | 0 |
| Weapon Law Violation | 8 | 2 | 0 | 1 |
| Total Group "A" | 811 | 305 | 173 | 47 |

Total Offenses - 5 year trend





| | Arrests | | |
|---------------------------|---------|----------|--|
| Group "B" Arrests | Adult | Juvenile | |
| Bad Checks | 2 | 0 | |
| Curfew/Vagrancy | 0 | 3 | |
| Disorderly Conduct | 32 | 10 | |
| DUI | 186 | 1 | |
| Drunkenness | 3 | 1 | |
| Family Offense-nonviolent | 4 | 0 | |
| Liquor Law Violation | 51 | 39 | |
| Peeping Tom | 0 | 0 | |
| Runaways | 0 | 6 | |
| Trespass | 12 | 3 | |
| All Other Offenses | 32 | 28 | |
| Total Group "B" | 322 | 91 | |

Bingham County Total

Population: 43,576 County: Bingham

Offense Overview

| Offense total | 2,142 |
|-----------------------------------------|-------|
| ◆ % change from 2007 | -13.8 |
| # of cleared offenses | 851 |
| Percent cleared | 39.7 |
| | |

- Group "A" Crime Rate per 100,000 population 4915.5
- Summary based reporting crime rate per 100,000 population is calculated for other state crime comparisons only.
 1732.6

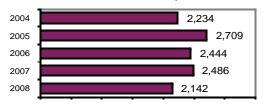
Arrest Overview

| Arrest total | 1,674 |
|-----------------------------------------|-------|
| % change from 2007 | -19.5 |
| Adult arrest total | 1,168 |
| Juvenile arrest total | 506 |
| | |

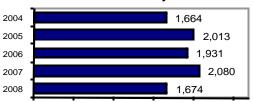
Arrest Rate per 100,000 population 3841.6

| | Offenses | | Arrests | |
|-------------------------|------------|-----------|---------|----------|
| Group "A" Offenses | # Reported | # Cleared | Adult | Juvenile |
| Murder | 2 | 2 | 2 | 0 |
| Negligent Manslaughter | 0 | 0 | 0 | 0 |
| Forcible Rape | 14 | 7 | 4 | 1 |
| Robbery | 2 | 0 | 0 | 0 |
| Aggravated Assault | 34 | 28 | 17 | 1 |
| Burglary | 101 | 17 | 19 | 4 |
| Larceny | 563 | 137 | 67 | 82 |
| Motor Vehicle Theft | 36 | 8 | 4 | 1 |
| Arson | 3 | 2 | 0 | 1 |
| Simple Assault | 446 | 322 | 136 | 49 |
| Intimidation | 33 | 18 | 10 | 1 |
| Bribery | 0 | 0 | 0 | 0 |
| Counterfeiting/Forgery | 20 | 10 | 9 | 2 |
| Vandalism | 511 | 92 | 53 | 39 |
| Drug/Narcotics | 114 | 92 | 70 | 15 |
| Drug Equipment | 85 | 69 | 26 | 1 |
| Embezzlement | 4 | 4 | 4 | 0 |
| Extortion/Blackmail | 0 | 0 | 0 | 0 |
| Fraud | 83 | 10 | 9 | 0 |
| Gambling | 0 | 0 | 0 | 0 |
| Kidnapping | 2 | 1 | 0 | 0 |
| Pornography | 5 | 2 | 2 | 0 |
| Prostitution | 0 | 0 | 0 | 0 |
| Forcible Sodomy | 0 | 0 | 0 | 0 |
| Sexual Assault w/Object | 0 | 0 | 0 | 0 |
| Forcible Fondling | 49 | 17 | 5 | 3 |
| Incest | 0 | 0 | 0 | 0 |
| Statutory Rape | 9 | 3 | 4 | 0 |
| Stolen Property | 1 | 0 | 0 | 0 |
| Weapon Law Violation | 25 | 10 | 1 | 3 |
| Total Group "A" | 2,142 | 851 | 442 | 203 |

Total Offenses - 5 year trend



Total Arrests - 5 year trend



| | Arrests | | |
|---------------------------|---------|----------|--|
| Group "B" Arrests | Adult | Juvenile | |
| Bad Checks | 27 | 0 | |
| Curfew/Vagrancy | 0 | 13 | |
| Disorderly Conduct | 83 | 62 | |
| DUI | 296 | 5 | |
| Drunkenness | 31 | 1 | |
| Family Offense-nonviolent | 7 | 0 | |
| Liquor Law Violation | 110 | 76 | |
| Peeping Tom | 0 | 0 | |
| Runaways | 0 | 29 | |
| Trespass | 24 | 14 | |
| All Other Offenses | 148 | 103 | |
| Total Group "B" | 726 | 303 | |

Agency/County Information

page 107

2008 Crime In Idaho