Agency 2008 Crime Report

Idaho City Police Department

N/A

Population: 480 County: Boise

Incomplete Reporting

Offense Overview

- Offense total
 % change from 2007
 # of cleared offenses
 0
- Percent cleared N/A
- Group "A" Crime Rate per 100,000 population N/A
- Summary based reporting crime rate per 100,000 population is calculated for other state crime comparisons only.

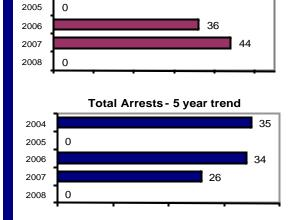
Arrest Overview

2004

- Arrest total 0
 % change from 2007 N/A
 Adult arrest total 0
 Juvenile arrest total 0
- Arrest Rate per 100,000 population N/A

	Offenses		Arrests	
Group "A" Offenses	# Reported	# Cleared	Adult	Juvenile
Murder	0	0	0	0
Negligent Manslaughter	0	0	0	0
Forcible Rape	0	0	0	0
Robbery	0	0	0	0
Aggravated Assault	0	0	0	0
Burglary	0	0	0	0
Larceny	0	0	0	0
Motor Vehicle Theft	0	0	0	0
Arson	0	0	0	0
Simple Assault	0	0	0	0
Intimidation	0	0	0	0
Bribery	0	0	0	0
Counterfeiting/Forgery	0	0	0	0
Vandalism	0	0	0	0
Drug/Narcotics	0	0	0	0
Drug Equipment	0	0	0	0
Embezzlement	0	0	0	0
Extortion/Blackmail	0	0	0	0
Fraud	0	0	0	0
Gambling	0	0	0	0
Kidnapping	0	0	0	0
Pornography	0	0	0	0
Prostitution	0	0	0	0
Forcible Sodomy	0	0	0	0
Sexual Assault w/Object	0	0	0	0
Forcible Fondling	0	0	0	0
Incest	0	0	0	0
Statutory Rape	0	0	0	0
Stolen Property	0	0	0	0
Weapon Law Violation	0	0	0	0
Total Group "A"	0	0	0	0

Total Offenses - 5 year trend



	Arrests		
Group "B" Arrests	Adult	Juvenile	
Bad Checks	0	0	
Curfew/Vagrancy	0	0	
Disorderly Conduct	0	0	
DUI	0	0	
Drunkenness	0	0	
Family Offense-nonviolent	0	0	
Liquor Law Violation	0	0	
Peeping Tom	0	0	
Runaways	0	0	
Trespass	0	0	
All Other Offenses	0	0	
Total Group "B"	0	0	

Agency/County Information

page 114

2008 Crime In Idaho

Agency 2008 Crime Report

Boise County Sheriff

Population: 7,182 County: Boise

Offense Overview

Offense total 354
 ♦ % change from 2007 -3.5

of cleared offensesPercent cleared27.7

■ Group "A" Crime Rate per 100,000 population 4929.0

 Summary based reporting crime rate per 100,000 population is calculated for other state crime comparisons only.

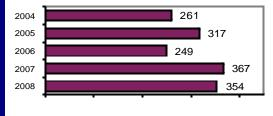
Arrest Overview

Arrest total
% change from 2007
Adult arrest total
Juvenile arrest total
44


Arrest Rate per 100,000 population 2743.0

	Offenses		Arrests	
Group "A" Offenses	# Reported	# Cleared	Adult	Juvenile
Murder	0	0	0	0
Negligent Manslaughter	0	0	0	0
Forcible Rape	0	0	0	0
Robbery	0	0	0	0
Aggravated Assault	11	10	8	0
Burglary	52	1	1	0
Larceny	91	6	6	0
Motor Vehicle Theft	4	0	0	0
Arson	1	0	0	0
Simple Assault	58	19	11	0
Intimidation	5	0	0	0
Bribery	0	0	0	0
Counterfeiting/Forgery	0	0	0	0
Vandalism	41	2	1	2
Drug/Narcotics	26	22	14	0
Drug Equipment	27	23	10	0
Embezzlement	0	0	0	0
Extortion/Blackmail	0	0	0	0
Fraud	16	0	0	0
Gambling	0	0	0	0
Kidnapping	0	0	0	0
Pornography	0	0	0	0
Prostitution	0	0	0	0
Forcible Sodomy	0	0	0	0
Sexual Assault w/Object	0	0	0	0
Forcible Fondling	18	14	0	3
Incest	0	0	0	0
Statutory Rape	0	0	0	0
Stolen Property	0	0	0	0
Weapon Law Violation	4	1	1	0
Total Group "A"	354	98	52	5

Total Offenses - 5 year trend



Total Arrests - 5 year trend



	Arrests		
Group "B" Arrests	Adult	Juvenile	
Bad Checks	0	0	
Curfew/Vagrancy	0	0	
Disorderly Conduct	0	0	
DUI	34	1	
Drunkenness	0	0	
Family Offense-nonviolent	0	0	
Liquor Law Violation	35	32	
Peeping Tom	0	0	
Runaways	0	0	
Trespass	1	0	
All Other Offenses	31	6	
Total Group "B"	101	39	

Agency/County Information

page 115

2008 Crime In Idaho

Agency 2008 Crime Report

Boise County Total

Population: 7,662 County: Boise

* Idaho City - No Report

Offense Overview

Offense total
% change from 2007
of cleared offenses
Percent cleared
27.7

■ Group "A" Crime Rate per 100,000 population 4620.2

 Summary based reporting crime rate per 100,000 population is calculated for other state crime comparisons only. 2075.2

Arrest Overview

Arrest total
% change from 2007
Adult arrest total
Juvenile arrest total
44

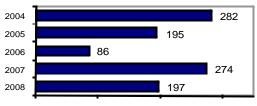
Arrest Rate per 100,000 population 2571.1

	Offenses		Arr	ests
Group "A" Offenses	# Reported	# Cleared	Adult	Juvenile
Murder	0	0	0	0
Negligent Manslaughter	0	0	0	0
Forcible Rape	0	0	0	0
Robbery	0	0	0	0
Aggravated Assault	11	10	8	0
Burglary	52	1	1	0
Larceny	91	6	6	0
Motor Vehicle Theft	4	0	0	0
Arson	1	0	0	0
Simple Assault	58	19	11	0
Intimidation	5	0	0	0
Bribery	0	0	0	0
Counterfeiting/Forgery	0	0	0	0
Vandalism	41	2	1	2
Drug/Narcotics	26	22	14	0
Drug Equipment	27	23	10	0
Embezzlement	0	0	0	0
Extortion/Blackmail	0	0	0	0
Fraud	16	0	0	0
Gambling	0	0	0	0
Kidnapping	0	0	0	0
Pornography	0	0	0	0
Prostitution	0	0	0	0
Forcible Sodomy	0	0	0	0
Sexual Assault w/Object	0	0	0	0
Forcible Fondling	18	14	0	3
Incest	0	0	0	0
Statutory Rape	0	0	0	0
Stolen Property	0	0	0	0
Weapon Law Violation	4	1	1	0
Total Group "A"	354	98	52	5

Total Offenses - 5 year trend



Total Arrests - 5 year trend



	Arrests		
Group "B" Arrests	Adult	Juvenile	
Bad Checks	0	0	
Curfew/Vagrancy	0	0	
Disorderly Conduct	0	0	
DUI	34	1	
Drunkenness	0	0	
Family Offense-nonviolent	0	0	
Liquor Law Violation	35	32	
Peeping Tom	0	0	
Runaways	0	0	
Trespass	1	0	
All Other Offenses	31	6	
Total Group "B"	101	39	

Agency/County Information

page 116

2008 Crime In Idaho