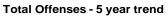
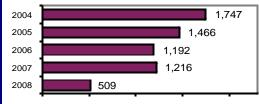
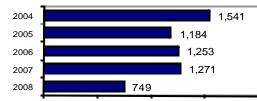
Cassia Court	L. Cha	eff Country T	atal		lation:	20,854
Cassia Coun	ty sne	riff - County T	otal	Col	unty:	Cassia
Incomplete Reporting			Offenses		Arrests	
		Group "A" Offenses	# Reported	# Cleared	Adult	Juvenile
		Murder	0	0	0	C
Offense Overview		Negligent Manslaughter	0	0	0	C
 Offense total 	509	Forcible Rape	2	2	1	C
% change from 2007	-58.1	Robbery	4	2	1	1
# of cleared offenses	221	Aggravated Assault	13	12	6	5
Percent cleared	43.4	Burglary	40	9	6	6
		Larceny	154	43	13	26
Group "A" Crime Rate		Motor Vehicle Theft	14	4	2	2
per 100,000 population	2440.8	Arson	3	1	0	3
		Simple Assault	85	76	25	14
Summary based reporting		Intimidation	6	5	1	5
crime rate per 100,000 population is calculated		Bribery	0	0	0	0
		Counterfeiting/Forgery	5	1	0	0
for other state crime		Vandalism	125	17	6	2
comparisons only.	1102.9	Drug/Narcotics	21	19	13	4
		Drug Equipment	17	16	2	2
		Embezzlement	1	1	1	0
		Extortion/Blackmail	0	0	0	0
Arrest Overview		Fraud	9	3	3	0
Arrest total	749	Gambling	0	0	0	0
% change from 2007	-41.1	Kidnapping	1	1	0	0
 Adult arrest total 	448	Pornography	0	0	0	0
 Juvenile arrest total 	301	Prostitution	0	0	0	0
		Forcible Sodomy	1	1	0	0
 Arrest Rate per 		Sexual Assault w/Object	0	0	0	0
100,000 population	3591.6	Forcible Fondling	1	1	1	2
,		Incest	0	0	0	0
		Statutory Rape	2	2	2	C
		Stolen Property	0	0	0	
		Weapon Law Violation	5	5	2	
		Total Group "A"	509	221	85	74

Agency 2008 Crime Report





Total Arrests - 5 year trend



Agency/County Information

	Arrests	
Group "B" Arrests	Adult	Juvenile
Bad Checks	16	0
Curfew/Vagrancy	1	25
Disorderly Conduct	9	11
DUI	34	0
Drunkenness	1	0
Family Offense-nonviolent	5	1
Liquor Law Violation	64	65
Peeping Tom	0	0
Runaways	0	34
Trespass	2	12
All Other Offenses	231	79
Total Group "B"	363	227