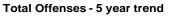
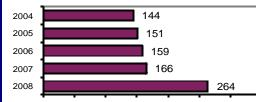
Agency 2008 Crime Report

Orofino Police Department


Population: 3,052 County: Clearwater

			Offe	enses	Arre	ests
		Group "A" Offenses	# Reported	# Cleared	Adult	Juvenile
		Murder	0	0	0	0
Offense Overview		Negligent Manslaughter	0	0	0	0
 Offense total 	264	Forcible Rape	1	1	0	0
% change from 2007	59.0	Robbery	1	1	1	0
# of cleared offenses	81	Aggravated Assault	18	10	8	1
Percent cleared	30.7	Burglary	38	10	9	1
		Larceny	59	8	3	2
Group "A" Crime Rate		Motor Vehicle Theft	6	0	0	0
per 100,000 population	8650.1	Arson	4	1	0	1
		Simple Assault	11	8	6	0
Summary based reportir	ng	Intimidation	13	5	3	0
crime rate per 100,000		Bribery	0	0	0	0
population is calculated		Counterfeiting/Forgery	2	2	0	0
for other state crime		Vandalism	54	3	5	0
comparisons only.	4161.2	Drug/Narcotics	24	17	17	0
		Drug Equipment	12	8	4	0
		Embezzlement	0	0	0	0
		Extortion/Blackmail	7	2	2	0
Arrest Overview		Fraud	8	1	0	0
Arrest total	222	Gambling	0	0	0	0
% change from 2007	55.2	Kidnapping	1	1	0	0
 Adult arrest total 	176	Pornography	0	0	0	0
 Juvenile arrest total 	46	Prostitution	0	0	0	0
		Forcible Sodomy	0	0	0	0
 Arrest Rate per 		Sexual Assault w/Object	0	0	0	0
100,000 population	7273.9	Forcible Fondling	1	0	1	0
		Incest	0	0	0	0
		Statutory Rape	0	0	0	0
		Stolen Property	1	1	2	0
		Weapon Law Violation	3	2	2	0
		Total Group "A"	264	81	63	5





Total Arrests - 5 year trend



Agency/	County	Information
---------	--------	-------------

	Arrests		
Group "B" Arrests	Adult Juvenil		
Bad Checks	0	0	
Curfew/Vagrancy	0	1	
Disorderly Conduct	2	0	
DUI	25	1	
Drunkenness	0	0	
Family Offense-nonviolent	1	0	
Liquor Law Violation	36	14	
Peeping Tom	0	0	
Runaways	0	13	
Trespass	2	0	
All Other Offenses	47	12	
Total Group "B"	113	41	

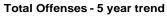
page 141


Agency 2008 Crime Report

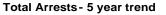
Clearwater County Sheriff

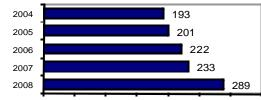
Population: 5,080 County: Clearwater

			-	enses	Arre	ests
		Group "A" Offenses	# Reported	# Cleared	Adult	Juvenile
		Murder	0	0	0	0
Offense Overview		Negligent Manslaughter	0	0	0	0
 Offense total 	367	Forcible Rape	0	0	0	0
% change from 2007	0.3	Robbery	0	0	0	0
# of cleared offenses	116	Aggravated Assault	13	9	5	0
Percent cleared	31.6	Burglary	17	3	0	4
		Larceny	98	11	7	3
Group "A" Crime Rate		Motor Vehicle Theft	3	1	1	0
per 100,000 population	7224.4	Arson	0	0	0	0
		Simple Assault	59	31	21	3
Summary based reporting	ng	Intimidation	41	6	2	0
crime rate per 100,000		Bribery	0	0	0	0
population is calculated		Counterfeiting/Forgery	4	1	1	0
for other state crime		Vandalism	47	2	0	0
comparisons only.	2578.7	Drug/Narcotics	35	26	26	1
		Drug Equipment	24	18	3	0
		Embezzlement	0	0	0	0
		Extortion/Blackmail	0	0	0	0
Arrest Overview		Fraud	9	0	0	0
Arrest total	289	Gambling	0	0	0	0
% change from 2007	24.0	Kidnapping	0	0	0	0
 Adult arrest total 	237	Pornography	0	0	0	0
 Juvenile arrest total 	52	Prostitution	0	0	0	0
		Forcible Sodomy	0	0	0	0
 Arrest Rate per 		Sexual Assault w/Object	0	0	0	0
100,000 population	5689.0	Forcible Fondling	13	4	0	0
		Incest	0	0	0	0
		Statutory Rape	0	0	0	0
		Stolen Property	0	0	0	0
		Weapon Law Violation	4	4	1	0
		Total Group "A"	367	116	67	11









Agency/County Information

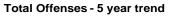
	Arrests		
Group "B" Arrests	Adult	Juvenile	
Bad Checks	0	0	
Curfew/Vagrancy	0	0	
Disorderly Conduct	2	0	
DUI	58	4	
Drunkenness	0	1	
Family Offense-nonviolent	2	0	
Liquor Law Violation	44	18	
Peeping Tom	0	0	
Runaways	0	6	
Trespass	4	1	
All Other Offenses	60	11	
Total Group "B"	170	41	

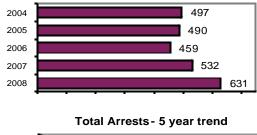
Agency 2008 Crime Report


Clearwater County Total

Population: 8,132 County: Clearwater

		0	Offe	enses	Arr	ests
		Group "A" Offenses	# Reported	# Cleared	Adult	Juvenile
		Murder	0	0	0	0
Offense Overview		Negligent Manslaughter	0	0	0	0
 Offense total 	631	Forcible Rape	1	1	0	0
% change from 2007	18.6	Robbery	1	1	1	0
# of cleared offenses	197	Aggravated Assault	31	19	13	1
Percent cleared	31.2	Burglary	55	13	9	5
		Larceny	157	19	10	5
Group "A" Crime Rate		Motor Vehicle Theft	9	1	1	0
per 100,000 population	7759.5	Arson	4	1	0	1
		Simple Assault	70	39	27	3
Summary based reporting	g	Intimidation	54	11	5	0
crime rate per 100,000		Bribery	0	0	0	0
population is calculated		Counterfeiting/Forgery	6	3	1	0
for other state crime		Vandalism	101	5	5	0
comparisons only.	3172.7	Drug/Narcotics	59	43	43	1
		Drug Equipment	36	26	7	0
		Embezzlement	0	0	0	0
		Extortion/Blackmail	7	2	2	0
Arrest Overview		Fraud	17	1	0	0
 Arrest total 	511	Gambling	0	0	0	0
% change from 2007	35.9	Kidnapping	1	1	0	0
 Adult arrest total 	413	Pornography	0	0	0	0
 Juvenile arrest total 	98	Prostitution	0	0	0	0
		Forcible Sodomy	0	0	0	0
 Arrest Rate per 		Sexual Assault w/Object		0	0	0
100,000 population	6283.8	Forcible Fondling	14	4	1	0
		Incest	0	0	0	0
		Statutory Rape	0	0	0	0
		Stolen Property	1	1	2	0
		Weapon Law Violation	7	6	3	0
		Total Group "A"	631	197	130	16







Agency/0	County	Information
----------	--------	-------------

	Arrests		
Group "B" Arrests	Adult	Juvenile	
Bad Checks	0	0	
Curfew/Vagrancy	0	1	
Disorderly Conduct	4	0	
DUI	83	5	
Drunkenness	0	1	
Family Offense-nonviolent	3	0	
Liquor Law Violation	80	32	
Peeping Tom	0	0	
Runaways	0	19	
Trespass	6	1	
All Other Offenses	107	23	
Total Group "B"	283	82	