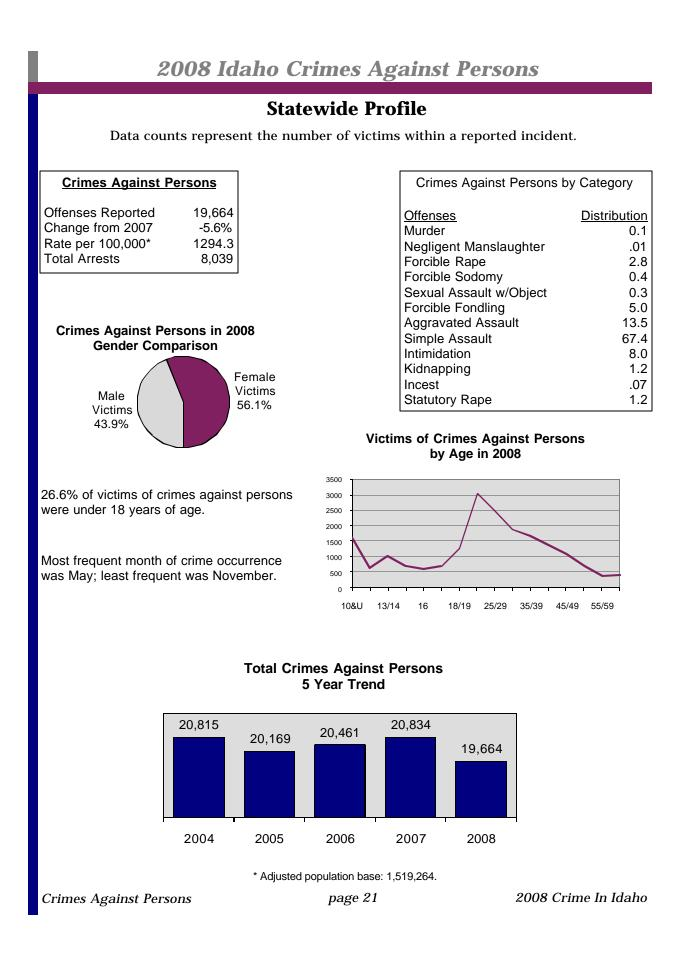
Crimes Against Persons



| | Victims by Age and Gender | | | | | | | | | | | | |
|-----------------|---------------------------|------------------------|---------------|--------------------|-------------------------|-----------------|--------|-----------------|-------------------|-------------------|--------|---------------|------------|
| Age | Murder | Neg. Man- Slaughter | Forc. Rape | Forcible Sodomy | Sex. Asslt. w/Object | Forc. Fondle | Kidnap | Agg. Assault | Simple Assault | Intimi- dation | Incest | Stat. Rape | Total |
| 10 & Under | | | | | | | | | | | | | |
| Male | 0 | 0 | 3 | 14 | 4 | 139 | 27 | 96 | 494 | 34 | 1 | 0 | 812 |
| Female | 1 | 1 | 25 | 12 | 10 | 328 | 19 | 63 | 306 | 28 | 3 | 8 | 804 |
| 11/12 | | | 0 | 0 | 0 | | | | 057 | 47 | | | |
| Male Female | 0 | 0 | 0 20 | 0 4 | 03 | 22 72 | 4 | 39 25 | 257 135 | 17 9 | 0 | 0 10 | 339 287 |
| 13/14 | 0 | 0 | 20 | 4 | 3 | 12 | 1 | 25 | 135 | 9 | 2 | 10 | 207 |
| Male | 0 | 0 | 3 | 2 | 0 | 23 | 3 | 49 | 364 | 21 | 0 | 3 | 468 |
| Female | 0 | 0 | 50 | 1 | 4 | 97 | 17 | 26 | 261 | 28 | 4 | 55 | 543 |
| 15 | | | | | | | | | | | | | |
| Male | 0 | 0 | 0 | 2 | 0 | 15 | 2 | 44 | 234 | 12 | 1 | 4 | 314 |
| Female | 0 | 0 | 46 | 3 | 4 | 83 | 9 | 22 | 147 | 17 | 0 | 43 | 374 |
| 16 | 0 | 0 | 0 | 0 | 0 | 40 | 1 | 07 | 450 | 10 | 4 | | 005 |
| Male Female | 0 | 0 | 0 49 | 3 | 03 | 13 61 | 1 | 37 24 | 159 177 | 18 31 | 1 | 3 56 | 235 405 |
| remale 17 | 0 | 0 | 49 | 2 | 3 | 01 | 2 | 24 | 177 | 31 | 0 | 50 | 403 |
| Male | 0 | 0 | 1 | 1 | 0 | 5 | 2 | 40 | 173 | 24 | 0 | 3 | 249 |
| Female | 0 | 0 | 47 | 4 | 0 | 41 | 3 | 24 | 221 | 45 | 1 | 51 | 437 |
| 18/19 | | | | | | | | | | | | | |
| Male | 1 | 0 | 0 | 2 | 0 | 4 | 13 | 121 | 352 | 28 | 0 | 0 | 521 |
| Female | 0 | 0 | 65 | 3 | 5 | 16 | 13 | 89 | 513 | 56 | 0 | 0 | 760 |
| 20/24 | _ | | | _ | | | | 074 | | | | | 1 005 |
| Male | 5 | 1 | 1 85 | 5 | 03 | 3 | 6 | 271 | 909 | 64 | 0 | 0 | 1,265 |
| Female 25/29 | 0 | 0 | 60 | 6 | 3 | 11 | 25 | 210 | 1,278 | 144 | 0 | 0 | 1,762 |
| Male | 1 | 0 | 1 | 1 | 0 | 2 | 5 | 212 | 763 | 74 | 0 | 0 | 1,059 |
| Female | 0 | 0 | 60 | 3 | 2 | 10 | 14 | 184 | 1,022 | 144 | 0 | o | 1,439 |
| 30/34 | - | - | | | | | | | ., | | - | - | ., |
| Male | 3 | 0 | 1 | 1 | 0 | 1 | 3 | 141 | 596 | 59 | 0 | 0 | 805 |
| Female | 0 | 0 | 35 | 1 | 2 | 7 | 14 | 122 | 798 | 107 | 0 | 0 | 1,086 |
| 35/39 | | | | | | | | | | | | | |
| Male | 0 | 0 | 0 | 0 | 0 | 0 | 3 | 130 | 526 | 47 | 0 | 0 | 706 |
| Female 40/44 | 0 | 0 | 25 | 1 | 4 | 2 | 10 | 115 | 684 | 100 | 0 | 0 | 941 |
| Male | 1 | 0 | 1 | 2 | 0 | 0 | 1 | 97 | 430 | 45 | 0 | 0 | 577 |
| Female | 1 | 0 | 13 | 2 | 2 | 2 | 11 | 87 | 566 | 108 | l õ | | 792 |
| 45/49 | | | | | | | | | | | | | |
| Male | 2 | 0 | 0 | 0 | 1 | 0 | 1 | 81 | 368 | 37 | 0 | 0 | 490 |
| Female | 0 | 0 | 10 | 0 | 0 | 0 | 7 | 83 | 403 | 82 | 0 | 0 | 585 |
| 50/54 | | | | | | | | | | | | | |
| Male | | 0 | 0 | 0 | 0 | 2 | 0 | 63 | 252 | 33 | 0 | | 351 |
| Female 55/59 | 1 | 0 | 4 | 0 | 1 | 3 | 4 | 43 | 257 | 32 | 0 | 0 | 345 |
| 55/59 Male | 1 | 0 | 0 | 0 | 0 | 0 | 0 | 32 | 138 | 24 | 0 | 0 | 195 |
| Female | 0 | 0 | | 1 | 0 | 1 | 1 | 25 | 129 | 27 | 0 | | 186 |
| 60/Over | Ū | | | | | | · | 20 | 120 | | 0 | - | 0 |
| Male | 0 | 0 | 0 | 0 | 0 | 0 | 2 | 27 | 126 | 31 | 0 | 0 | 186 |
| Female | 2 | 0 | 4 | 0 | 2 | 4 | 2 | 16 | 152 | 29 | 0 | 0 | 211 |
| Unk Age | | | | | | | | | | | | | |
| Male | 2 | 0 | 0 | 0 | 0 | 1 | 0 | 12 | 17 | 0 | 0 | 0 | 32 |
| Female | 0 | 0 | 1 | 0 | 0 | 1 | 1 | 10 | 20 | 1 | 0 | 4 | 38 |
| Total Male | 17 | 1 | 11 | 33 | 5 | 230 | 73 | 1,492 | 6,158 | 568 | 3 | 13 | 8,604 |
| Female | 5 | 1 | 541 | 33 43 | 5 45 | 739 | | 1,492 | | | 10 | | 8,604 |
| 1 ciridio | J | | | | | | | | | | 10 | 1 | 10,000 |
| | | INOTE | . chan d | JUES NOT LE | flect 67 victi | II COUNTS | uue to | yender u | IIKIIOWN | | | | |

2008 Crimes Against Persons

Note: chart does not reflect 67 victim counts due to "gender unknown".

Crimes Against Persons

Victim Injury by Type

Up to five different types of injuries can be entered for each victim.

| | | | Severe | Other | | | |
|-------------------------|--------------|----------|-------------|-------|---------------|-------------|-------|
| Offense | Broken Bones | Internal | Lacerations | Major | Loss of Teeth | Unconscious | Minor |
| Forcible Rape | 1 | 18 | 3 | 8 | 0 | 2 | 113 |
| Forcible Sodomy | 0 | 1 | 1 | 0 | 0 | 1 | 10 |
| Sexual Assault w/Object | 0 | 2 | 0 | 2 | 0 | 0 | 6 |
| Forcible Fondling | 1 | 13 | 1 | 4 | 0 | 3 | 69 |
| Aggravated Assault | 186 | 246 | 279 | 350 | 37 | 116 | 635 |
| Kidnapping/Abduction | 1 | 5 | 5 | 14 | 0 | 2 | 43 |
| Total | 189 | 285 | 289 | 378 | 37 | 124 | 876 |

Type of Weapon Used in Commission of Crime

Up to three different types of injuries can be entered for each offense.

| | Hand | Rifle/ | Other | Firearm | | Blunt | | | Fire/ | | | |
|----------------------|------|---------|---------|------------|-------|--------|---------|----------|-----------|------|---------|-------|
| Offense | Gun | Shotgun | Firearm | (unk type) | Knife | Object | Vehicle | Personal | Explosive | Drug | Asphyx. | Other |
| Murder | 9 | 4 | 0 | 0 | 1 | 2 | 1 | 7 | 0 | 0 | 0 | 0 |
| Neg. Manslaughter | 0 | 0 | 0 | 0 | 0 | 0 | 1 | 0 | 1 | 0 | 0 | 0 |
| Forcible Rape | 1 | 2 | 1 | 0 | 4 | 1 | 0 | 499 | 1 | 2 | 1 | 6 |
| Forcible Sodomy | 0 | 0 | 0 | 0 | 0 | 0 | 0 | 73 | 0 | 0 | 0 | 1 |
| Sexual Assault w/Obj | 0 | 0 | 0 | 0 | 0 | 2 | 0 | 42 | 0 | 0 | 0 | 6 |
| Forcible Fondling | 0 | 0 | 0 | 0 | 1 | 0 | 0 | 673 | 0 | 0 | 0 | 9 |
| Aggravated Assault | 150 | 51 | 18 | 43 | 402 | 314 | 150 | 840 | 8 | 9 | 36 | 254 |
| Kidnapping/Abduction | 9 | 1 | 0 | 1 | 5 | 5 | 2 | 116 | 0 | 0 | 0 | 10 |
| Total | 169 | 58 | 19 | 44 | 413 | 324 | 154 | 2,250 | 10 | 11 | 37 | 286 |

Idaho Victims by Race/Ethnicity

| | | | | | | - | | |
|-------------------------|--------|-------|----------------|-------|-------|----------|----------|-------|
| | | | American | | | | | |
| | | | Indian/ | | | | Non | |
| Offense | White | Black | Alaskan Native | Asian | Unk | Hispanic | Hispanic | Unk |
| Murder | 20 | 1 | 0 | 0 | 2 | 4 | 17 | 2 |
| Negligent Manslaughter | 2 | 0 | 0 | 0 | 0 | 0 | 2 | 0 |
| Forcible Rape | 519 | 4 | 2 | 4 | 23 | 29 | 493 | 30 |
| Forcible Sodomy | 70 | 0 | 1 | 1 | 4 | 1 | 72 | 3 |
| Sexual Assault w/Object | 47 | 0 | 0 | 1 | 2 | 3 | 44 | 3 |
| Forcible Fondling | 884 | 5 | 6 | 3 | 77 | 79 | 796 | 100 |
| Aggravated Assault | 2,422 | 47 | 31 | 21 | 145 | 319 | 2,155 | 192 |
| Simple Assault | 12,205 | 174 | 162 | 71 | 648 | 1,212 | 11,070 | 978 |
| Intimidation | 1,396 | 16 | 5 | 6 | 153 | 75 | 1,304 | 197 |
| Kidnapping/Abduction | 215 | 3 | 0 | 3 | 12 | 20 | 193 | 20 |
| Incest | 9 | 0 | 0 | 0 | 4 | 3 | 8 | 2 |
| Statutory Rape | 228 | 0 | 0 | 0 | 12 | 23 | 187 | 30 |
| Total | 18,017 | 250 | 207 | 110 | 1,082 | 1,768 | 16,341 | 1,557 |

Crimes Against Persons

Relationship of Victim to Offender (s) by Offense

Count represents the victim's relationship to single or multiple offenders within each incident.

| Relationship | Murder | Neg. Man- Slaughter | Forc. Rape | Forcible Sodomy | Sex. Asslt. w/Object | Forc. Fondle | Kidnap | Agg. Asslt. | Simple Asslt. | Intimi- dation | Incest | Stat. Rape |
|--|--------|------------------------|---------------|--------------------|-------------------------|-----------------|--------|----------------|------------------|-------------------|--------|---------------|
| Spouse | 6 | 0 | 18 | 0 | 0 | 1 | 21 | 280 | 2,042 | 73 | 0 | 0 |
| Common-law Spouse | 0 | 0 | 5 | 0 | 0 | 1 | 5 | 51 | 378 | 7 | 0 | 0 |
| Parent | 1 | 0 | 0 | 0 | 0 | 0 | 3 | 73 | 565 | 32 | 0 | 0 |
| Sibling | 0 | 0 | 5 | 3 | 3 | 78 | 3 | 78 | 434 | 18 | 6 | 0 |
| Child | 3 | 4 | 11 | 3 | 3 | 124 | 24 | 181 | 760 | 17 | 3 | 4 |
| Grandparent | 0 | 0 | 0 | 0 | 0 | 1 | 0 | 4 | 31 | 0 | 0 | 0 |
| Grandchild | 0 | 0 | 5 | 0 | 0 | 34 | 1 | 13 | 36 | 1 | 0 | 0 |
| In-Law | 0 | 0 | 2 | 0 | 0 | 2 | 0 | 13 | 99 | 23 | 0 | 0 |
| Stepparent | 0 | 0 | 1 | 0 | 0 | 0 | 0 | 15 | 106 | 6 | 0 | 0 |
| Stepchild | 0 | 0 | 14 | 2 | 1 | 65 | 1 | 28 | 152 | 8 | 0 | 0 |
| Stepsibling | 0 | 0 | 1 | 3 | 0 | 26 | 0 | 2 | 17 | 0 | 0 | 0 |
| Other Family | 1 | 1 | 12 | 9 | 11 | 98 | 1 | 32 | 238 | 21 | 1 | 1 |
| Acquaintance | 8 | 0 | 227 | 29 | 12 | 237 | 76 | 739 | 3,274 | 505 | 0 | 0 |
| Friend | 0 | 0 | 53 | 8 | 7 | 87 | 14 | 137 | 535 | 50 | 0 | 0 |
| Neighbor | 0 | 0 | 2 | 1 | 2 | 28 | 1 | 51 | 288 | 60 | 0 | 0 |
| Babysittee | 0 | 0 | 0 | 0 | 0 | 8 | 0 | 6 | 35 | 1 | 0 | 0 |
| Boy/Girlfriend | 1 | 0 | 70 | 2 | 3 | 45 | 34 | 362 | 2,073 | 193 | 3 | 0 |
| Child of Boy/Girlfriend | 0 | 0 | 2 | 1 | 1 | 13 | 2 | 15 | 52 | 3 | 0 | 0 |
| Homosexual Relation | 2 | 0 | 0 | 2 | 1 | 5 | 0 | 10 | 39 | 3 | 0 | 0 |
| Ex-Spouse | 0 | 0 | 6 | 0 | 0 | 0 | 14 | 40 | 237 | 110 | 0 | 0 |
| Employee | 0 | 0 | 5 | 0 | 0 | 2 | 1 | 4 | 33 | 3 | 0 | 0 |
| Employer | 0 | 0 | 1 | 0 | 0 | 0 | 0 | 5 | 19 | 6 | 0 | 0 |
| Otherwise Known | 1 | 0 | 27 | 6 | 7 | 99 | 15 | 318 | 1,371 | 183 | 0 | 0 |
| Unknown | 20 | 0 | 65 | 19 | 2 | 76 | 38 | 455 | 1,009 | 254 | 0 | 0 |
| Stranger | 1 | 0 | 47 | 5 | 4 | 29 | 75 | 619 | 1,625 | 202 | 0 | 0 |
| Victim is Offender | 0 | 0 | 6 | 2 | 0 | 15 | 0 | | 1,888 | | | - |
| Crimes Against Persons page 24 2008 Crime In Idaho | | | | | | | | | | | | |

| 2008 Ida | ho Cri | mes Against Pe | rsons | | |
|--|---------------------------------------|---|---|--|--|
| | Relatio | nal Category | | | |
| Intimate Partner Violence | dowo | | | | |
| <u>2007</u> <u>2008</u> | down 1.6% | Intimate Pa | artner Violence | | |
| 6,244 6,143 Data counts indicate those relationships in which two individuals now have or have had an intimate relationship with one another. | | <u>Victim Type</u> Spouse Boy/Girlfriend Common-law Spouse Ex-Spouse Homosexual Relation | Reported 2,441 2,786 447 407 62 | Distribution 39.7 45.4 7.3 6.6 1.0 | |
| Violence Against Children | | | | | |
| <u>2007</u> <u>2008</u> | down 8.0% | Violence Ag | ainst Children | | |
| 1,780 1,637 Data counts indicate those relation which the offender is identified as parental, guardian, or caretaker rol- victim. | having a | <u>Victim Type</u> Child Stepchild Child of Boy/Girlfriend Grandchild Babysittee | <u>Reported</u> 1,137 271 89 90 50 | Distribution 69.5 16.6 5.4 5.5 3.1 | |
| Family Violence | | | | | |
| <u>2007</u> <u>2008</u> | down 0.3% | Famil | y Violence | | |
| 2,087 2,080 Data counts indicate those relation which the victim and the offender and by blood or marriage. Excluded relationships listed in another categ | onships in re related are those | Victim Type Parent Sibling Other Family In-Law Stepparent Stepsibling Grandparent | Reported 674 628 426 139 128 49 36 | Distribution 32.4 30.2 20.5 6.7 6.2 2.4 1.7 | |
| Other Relational Violence | down | Other Rela | ational Violence | 9 | |
| 7,360 6,510 | 11.5% | Victim Type | Reported | Distribution | |
| Data counts indicate those relation are not classified under the other of listed above. | • | Acquaintance Friend Neighbor Employee/Employer | 5,107 891 433 79 | 78.4 13.7 6.7 1.2 | |
| Crimes Against Persons | | page 25 | 2008 Cri | me In Idaho | |

Murder

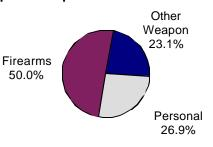
Definition - The willful killing of one human being by another -

| <u>Murder</u> | |
|-------------------|--------|
| Offenses Reported | 25 |
| Change from 2007 | -54.5% |
| Rate per 100,000* | 1.6 |
| Total Arrests | 17 |
| | |

The classification of this offense is based solely on police investigation as opposed to the determination of a court, medical examiner, coroner, jury, or other judicial body. Deaths caused by negligence, suicide, accident, or justifiable homicide are not included in the offense of murder. Attempts and assaults to murder are classified as aggravated assaults and not as murder.

| Relationship of Victim to Offender(s) | | | | | | |
|--|-------|--|--|--|--|--|
| Acquaintance | 32.0% | | | | | |
| Family Relationship | 8.0% | | | | | |
| (excluding relationships identified in another category) | | | | | | |
| Intimate Partner | 36.0% | | | | | |
| Stranger | 4.0% | | | | | |

Murder Incidents by Type of Weapons Used in 2008

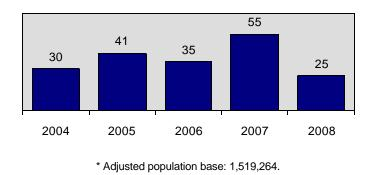


| Arrestee Information | | | | | | | | |
|----------------------|------|--------|----------|--------|--|--|--|--|
| | Ad | lult | Juvenile | | | | | |
| <u>Race</u> | Male | Female | Male | Female | | | | |
| White | 8 | 2 | 3 | 0 | | | | |
| Black | 3 | 0 | 0 | 0 | | | | |
| Indian | 0 | 0 | 0 | 0 | | | | |
| Asian | 0 | 0 | 0 | 0 | | | | |
| Unknown | 1 | 0 | 0 | 0 | | | | |
| Ethnicity | | | | | | | | |
| Non Hispanic | 10 | 2 | 3 | 0 | | | | |
| Hispanic | 1 | 0 | 0 | 0 | | | | |
| Unknown | 1 | 0 | 0 | 0 | | | | |

52.7% of murder incidents occurred at a residence.

17.6% of murder arrestees were juveniles.

Murder 5 Year Trend

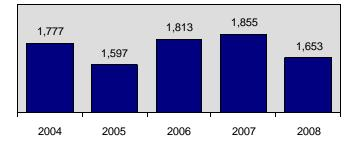


Crimes Against Persons

page 26

| Forc | ible Sex | Offenses | | | | |
|--|--------------------------------|--|---|---|--|--------------------------------------|
| Any sexual act directed against an not forcible or against the persc | | forcible and/or agains | | | r | |
| | | Forcib | le Sex | Offenses | Catego | ory |
| Forcible Sex Offenses | | Offenses | | | Dis | tribution |
| Offenses Reported 1,653 | | Forcible Ra | pe | | | 33.4 |
| Change from 2007 -10.9% | | Forcible So | • | | | 4.6 |
| Rate per 100,000* 108.8 | | Sexual Ass | | Dbject | | 3.0 |
| Total Arrests 364 | | Forcible Fo | ndling | | | 59.0 |
| 29.2% of forcible sex offense arrestees were juveniles. | | offe you | enses w inger. | victims of yere 10 ye | ears of | |
| | | offe you | restee | rere 10 y | ears of | age or |
| | | offe you | restee | ere 10 y | ears of | |
| | s) | offe you Ar <u>Race</u> | restee A | nformatic dult Female | ears of on Juv Male | age or venile Female |
| arrestees were juveniles. Relationship of Victim to Offender(| , | offe you Ar <u>Race</u> White | enses w inger. restee A Male 242 | ere 10 ye Informatic duit Female 6 | ears of on Juv Male 101 | age or venile Female 7 |
| arrestees were juveniles. Relationship of Victim to Offender(Family Relationship | s) 25.1% | offe you Ar <u>Race</u> White Black | restee A Male 242 3 | ere 10 ye Informatic duit Female 6 0 | ears of on Juv Male 101 1 | age or venile Female 7 0 |
| arrestees were juveniles. Relationship of Victim to Offender(| 25.1% | offe you Ar <u>Race</u> White Black Indian | restee A Male 242 3 2 | Informatic duit Female 6 0 0 | ears of on Male 101 1 0 | venile Female 7 0 0 |
| arrestees were juveniles. Relationship of Victim to Offender(Family Relationship (excluding relationships identified in another category) | 25.1% 33.6% | offe you Ar <u>Race</u> White Black Indian Asian | enses winger. restee Male 242 3 2 0 | Informatic dult Female 6 0 0 | ears of on Juv Male 101 1 0 0 | renile Female 7 0 0 |
| arrestees were juveniles. Relationship of Victim to Offender(Family Relationship (excluding relationships identified in another category) Acquaintance Otherwise Known Friend | 25.1% | offe you Ar <u>Race</u> White Black Indian | restee A Male 242 3 2 | Informatic duit Female 6 0 0 | ears of on Male 101 1 0 | renile Female 7 0 0 |
| arrestees were juveniles. Relationship of Victim to Offender(Family Relationship (excluding relationships identified in another category) Acquaintance Otherwise Known | 25.1% 33.6% 6.4% | offe you Ar <u>Race</u> White Black Indian Asian Unknown <u>Ethnicity</u> | enses winger. restee Male 242 3 2 0 | Informatic dult Female 6 0 0 | ears of on Juv Male 101 1 0 0 | age or venile Female 7 0 |
| arrestees were juveniles. Relationship of Victim to Offender(Family Relationship (excluding relationships identified in another category) Acquaintance Otherwise Known Friend | 25.1% 33.6% 6.4% 9.1% | offe you Ar <u>Race</u> White Black Indian Asian Unknown <u>Ethnicity</u> Non Hispanic | enses winger. restee Male 242 3 2 0 | Informatic dult Female 6 0 0 | ears of on Juv Male 101 1 0 0 | venile Female 7 0 0 |
| arrestees were juveniles. Relationship of Victim to Offender(Family Relationship (excluding relationships identified in another category) Acquaintance Otherwise Known Friend | 25.1% 33.6% 6.4% 9.1% | offe you Ar <u>Race</u> White Black Indian Asian Unknown <u>Ethnicity</u> | Male 242 3 2 0 5 | Informatic dult Female 6 0 0 0 0 | Male 101 1 0 3 | venile Female 7 0 0 |

Total Forcible Sex Offenses 5 Year Trend



* Adjusted population base: 1,519,264.

Crimes Against Persons

page 27

2008 Forcible Sex Offenses

Forcible Rape

Definition

- The carnal knowledge of a person, forcible and/or against that person's will; or not forcible or against the person's will where the victim is incapable of giving consent -

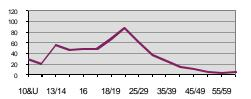
Forcible Rape

| Offenses Reported | 552 |
|-------------------|-------|
| Change from 2007 | -5.8% |
| Rate per 100,000* | 36.3 |
| Total Arrests | 106 |

Attempts to rape are included in this category. Statutory rape (without force) is not included, having a classification of its own.

| Arrestee Information | | | | | | | | | |
|----------------------|------|--------|----------|--------|--|--|--|--|--|
| | А | dult | Juvenile | | | | | | |
| <u>Race</u> | Male | Female | Male | Female | | | | | |
| White | 84 | 0 | 17 | 0 | | | | | |
| Black | 2 | 0 | 1 | 0 | | | | | |
| Indian | 2 | 0 | 0 | 0 | | | | | |
| Asian | 0 | 0 | 0 | 0 | | | | | |
| Unknown | 0 | 0 | 0 | 0 | | | | | |
| <u>Ethnicity</u> | | | | | | | | | |
| Non Hispanic | 74 | 0 | 14 | 0 | | | | | |
| Hispanic | 13 | 0 | 3 | 0 | | | | | |
| Unknown | 1 | 0 | 1 | 0 | | | | | |

Victims of Forcible Rape by Age in 2008

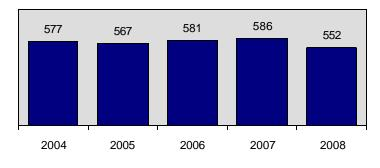


44.2% of rape victims were under 18 years of age.

| Relationship of Victim to Offender(s) | |
|--|-------|
| Acquaintance | 41.1% |
| Otherwise Known | 4.9% |
| Intimate Partner | 17.9% |
| Friend | 9.6% |
| Family Relationship | 9.2% |
| (excluding relationships identified in another category) | |

| 17.0% of forcible | 72.1% of rapes |
|-------------------|----------------|
| rape arrestees | occurred at a |
| were juveniles. | residence. |

Forcible Rape 5 Year Trend



* Adjusted population base: 1,519,264.

Crimes Against Persons

```
page 28
```

2008 Idaho Group "A" Crime

Forcible Sodomy

Definition - The oral or anal sexual intercourse with another person, forcible and/or against that person's will; or not forcible or against the person's will where the victim is incapable of giving consent -

Forcible Sodomy

| Offenses Reported | 76 |
|-------------------|------|
| Change from 2007 | 8.6% |
| Rate per 100,000* | 5.0 |
| Total Arrests | 18 |

44.4% of forcible sodomy offense arrestees were juveniles.

| Relationship of Victim to Offender(s) | | |
|---------------------------------------|-------|--|
| Family Relationship | 19.8% | |
| Acquaintance | 38.2% | |
| Otherwise Known | 7.9% | |
| Friend | 10.6% | |
| Stranger | 6.6% | |
| | | |

| Arrestee Information | | | | |
|----------------------|-------|--------|------|--------|
| | Adult | | Juv | enile |
| <u>Race</u> | Male | Female | Male | Female |
| White | 7 | 2 | 7 | 0 |
| Black | 0 | 0 | 0 | 0 |
| Indian | 0 | 0 | 0 | 0 |
| Asian | 0 | 0 | 0 | 0 |
| Unknown | 1 | 0 | 1 | 0 |
| <u>Ethnicity</u> | | | | |
| Non Hispanic | 8 | 2 | 7 | 0 |
| Hispanic | 0 | 0 | 0 | 0 |
| Unknown | 0 | 0 | 1 | 0 |
| | | | | I |

34.2% of forcible sodomy victims were under 10 years old.

Sexual Assault with an Object

Definition - To use an object or instrument (anything other than the offender's genitalia) to unlawfully penetrate the genital or anal opening of the body of another person, forcible and/or against that person's will; or not forcible or against the person's will where the victim is incapable of giving consent -

Sexual Assault w/Object

| Offenses Reported Change from 2007 | 50 18.0% | |
|---------------------------------------|-------------|--|
| Rate per 100,000* Total Arrests | 3.3 10 | |

30.0% of sexual assault with an object arrestees were juveniles.

| Relationship of Victim to | Offender(s) |
|---------------------------|-------------|
| Family Relationship | 28.0% |
| Acquaintance | 24.0% |
| Otherwise Known | 14.0% |
| Friend | 14.0% |

| Arrestee Information | | | | |
|---|-------------|-------------|-------------|-------------|
| | Adult | | Ju | venile |
| Race | Male | Female | Male | Female |
| White | 7 | 0 | 3 | 0 |
| Black | 0 | 0 | 0 | 0 |
| Indian | 0 | 0 | 0 | 0 |
| Asian | 0 | 0 | 0 | 0 |
| Unknown | 0 | 0 | 0 | 0 |
| <u>Ethnicity</u> Non Hispanic Hispanic Unknown | 6 0 1 | 0 0 0 | 2 1 0 | 0 0 0 |

56.0% of sexual assault with an object victims were under 18 years old.

* Adjusted population base: 1,519,264.

2008 Forcible Sex Offenses

Forcible Fondling

Definition - The touching of the private body parts of another person for the purpose of sexual gratification, forcible and/or against that person's will; or not forcible or against the person's will where the victim is incapable of giving consent -

Forcible Fondling

| Offenses Reported | 975 |
|-------------------|--------|
| Change from 2007 | -14.3% |
| Rate per 100,000* | 64.2 |
| Total Arrests | 230 |
| | |

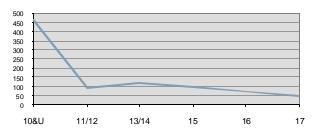
This offense is an element of forcible rape, forcible sodomy, and sexual assault with an object; therefore, only reported when it is the sole forcible sex offense committed against a victim.

| Relationship of Victim to Offender(s) | | |
|---------------------------------------|-------|--|
| Family Relationship | 21.1% | |
| Acquaintance | 24.3% | |
| Otherwise Known | 10.2% | |
| Friend | 9.0% | |
| Boy/girlfriend | 4.7% | |
| | | |

48.1% of forcible fondling victims were 10 years of age or younger.

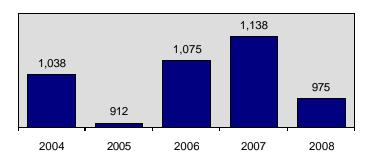
33.5% of forcible fondling arrestees were juveniles.

Juvenile Victims of Forcible Fondling by Age in 2008



| Arrestee Information | | | | |
|---|---------------------------------|---------------------------------|--------------------------------|---------------------------------|
| | А | dult | Ju | venile |
| <u>Race</u> White Black Indian Asian Unknown | Male 144 1 0 0 4 | Female 4 0 0 0 0 | Male 74 0 0 0 2 | Female 1 0 0 0 0 |
| <u>Ethnicity</u> Non Hispanic Hispanic Unknown | 118 25 6 | 3 1 0 | 65 7 4 | 1 0 0 |

Forcible Fondling 5 Year Trend



* Adjusted population base: 1,519,264.

Crimes Against Persons

page 30

Aggravated Assault

Definition

 An unlawful attack by one person upon another wherein the offender uses a weapon or displays it in a threatening manner, or the victim suffers obvious severe or aggravated bodily injury involving apparent broken bones, loss of teeth, possible internal injury, severe laceration, or loss of consciousness -

Aggravated Assault

| 2,664 -3.1% |
|----------------|
| 175.3 1,274 |
| |

50.2% of aggravated assault incidents occurred at a residence.

vated Blunt Object s occurred Other **

| Arrestee Information | | | | | | |
|----------------------|------|--------|----------|--------|--|--|
| | A | dult | Juvenile | | | |
| <u>Race</u> | Male | Female | | Female | | |
| White | 847 | 131 | 157 | 32 | | |
| Black | 28 | 4 | 1 | 1 | | |
| Indian | 26 | 5 | 2 | 0 | | |
| Asian | 5 | 1 | 0 | 0 | | |
| Unknown | 23 | 2 | 9 | 0 | | |
| Ethnicity | | | | | | |
| Non Hispanic | 756 | 120 | 136 | 25 | | |
| Hispanic | 140 | 18 | 21 | 6 | | |
| Unknown | 33 | 5 | 12 | 2 | | |

Aggravated Assault Incidents by Type of Weapons Used in 2008 Firearms 262 Knife 402 Vehicle 150 Junt Object 314

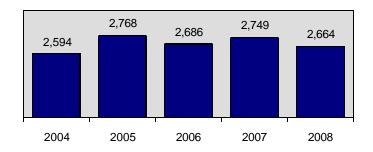
It is not necessary that a victim sustain an injury from an aggravated assault when the weapon used has the potential to cause serious personal injury. Attempted murders are included in this category.

313

| Relationship of Victim to Offender(s) | |
|--|-------|
| Acquaintance | 27.8% |
| Intimate Partner | 14.3% |
| Stranger | 23.3% |
| Otherwise Known | 12.0% |
| Family Relationship | 8.2% |
| (excluding relationships identified in another category) | |

15.9% of aggravated assault arrestees were juveniles.

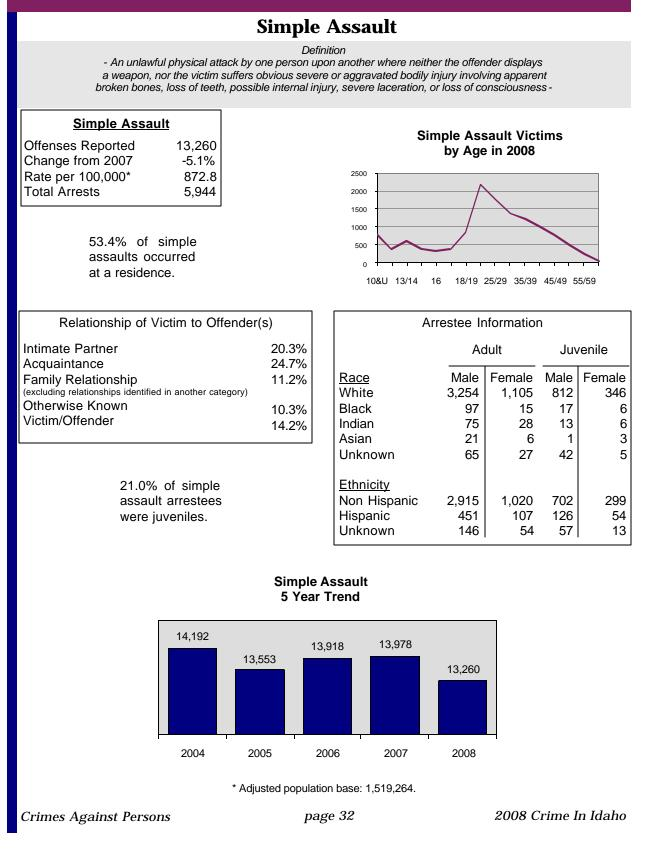
Aggravated Assault 5 Year Trend



* Adjusted population base: 1,519,264. **Other excludes personal (hand, fist, feet, etc.) weapon.

Crimes Against Persons

page 31



| | | | | Intin | nidation | | |
|--|--|--------------------------|--------------|----------------------------------|---|--|--|
| Definition - To unlawfully place another person in reasonable fear of bodily harm through the use of threatening words and/or other conduct, but without displaying a weapon or subjecting the victim to actual physical attack- | | | | | | | |
| Intim Offenses Repo Change from 2 Rate per 100,0 Total Arrests Intimidation ca telephone, or i and bomb thre category. | 2007 000* n be mad n writing. | Stalking | incide | nts | $\begin{array}{c} \text{Uctims of Intimidation} \\ \text{by Age in 2008} \\ \end{array}$ | | |
| ŀ | Arrestee I A | nformatio dult | | venile | Relationship of Victim to Offender(s)Acquaintance32.0%Otherwise Known11.6% | | |
| <u>Race</u> White Black Indian Asian Unknown | Male 196 5 4 4 5 | Female 27 0 1 0 | | Female 14 1 0 0 1 | Intimate Partner12.2%Family Relationship6.3%(excluding relationships identified in another category)12.8%Stranger12.8%22.6% of intimidation | | |
| <u>Ethnicity</u> Non Hispanic Hispanic Unknown | 180 19 15 | 21 2 6 | 47 6 2 | 11 3 2 | | | |
| a residence. 5 Year Trend | | | | | | | |
| | | 1,766 | | ,714 | 1,667 1,525 2006 2007 2008 | | |
| | | 2004 | | | 2006 2007 2008 lation base: 1,519,264. | | |

Crimes Against Persons

page 33

Kidnapping/Abduction

Definition

- The unlawful seizure, transportation, and/or detention of a person against his/her will, or a minor without the consent of his/her custodial parent(s) or legal guardian -

against their will.

Kidnapping/Abduction

| Reported Offenses | 233 |
|---------------------------------------|--------|
| Reported Offenses Change from 2007 | -13.4% |
| Rate per 100,000* | 15.3 |
| Total Arrests | 50 |
| | |

41.6% of kidnapping/ abduction victims were under 18 years old.

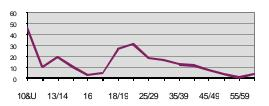
| Arrestee Information | | | | | | |
|---|--------------|--------------|-------------|-------------|--|--|
| | A | dult | Juvenile | | | |
| <u>Race</u> White | Male | Female 11 | | Female | | |
| Black | 33 0 | 0 | 4 0 | 0 | | |
| Indian Asian | 1 0 | 0 | 1 0 | 0 0 | | |
| Unknown | 0 | 0 | 0 | 0 | | |
| <u>Ethnicity</u> Non Hispanic Hispanic Unknown | 25 8 1 | 9 2 0 | 5 0 0 | 0 0 0 | | |

Kidnapping/Abduction Victims by Age in 2008

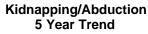
victims are only the persons taken or detained

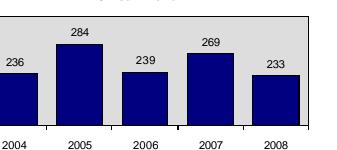
Although the object of a kidnap may be to obtain

money or property, kidnapping is a crime against persons. This offense includes not only kidnapping and abduction, but hostage taking as well. This category is intended to capture information on only the persons actually kidnapped or abducted, not those persons or organizations paying ransoms. Therefore, for each offense of kidnapping, the



| Relationship of Victim to Offender(s) | | | | | |
|---------------------------------------|-------|--|--|--|--|
| Intimate Partner | 31.8% | | | | |
| Acquaintance | 32.6% | | | | |
| Child/Stepchild/Grandchild | 11.2% | | | | |
| Otherwise Known | 6.4% | | | | |
| Stranger | 32.2% | | | | |
| | | | | | |





* Adjusted population base: 1,519,264.

Crimes Against Persons

page 34

2008 Crime In Idaho

56.2% of incidents of kidnapping/abduction

were from a residence.

Nonforcible Sex Offenses

<u>Incest</u>

| 13 |
|--------|
| -18.8% |
| 0.9 |
| 7 |
| |

| Relationship of Victim to Offender(s) | | | | | |
|---------------------------------------|-------|--|--|--|--|
| Sibling | 46.2% | | | | |
| Child | 23.1% | | | | |
| Other Family Member | 7.7% | | | | |

Incest

Definition - Nonforcible sexual intercourse with persons who are related to each other within the degrees wherein marriage is prohibited by law -

| Arrestee Information | | | | | |
|----------------------|------|--------|----------|--------|--|
| | А | dult | Juvenile | | |
| Race | Male | Female | Male | Female | |
| White | 2 | 0 | 4 | 0 | |
| Black | 0 | 0 | 0 | 0 | |
| Indian | 0 | 0 | 0 | 0 | |
| Asian | 0 | 0 | 0 | 0 | |
| Unknown | 0 | 0 | 1 | 0 | |
| Ethnicity | | | | | |
| Non Hispanic | 1 | 0 | 5 | 0 | |
| Hispanic | 0 | 0 | 0 | 0 | |
| Unknown | 1 | 0 | 0 | 0 | |

Statutory Rape

| Offenses Reported | 240 |
|-------------------|-------|
| Change from 2007 | -2.0% |
| Rate per 100,000* | 15.8 |
| Total Arrests | 69 |

Statutory age of consent in Idaho is 18 years of age.

Statutory Rape

Definition - Nonforcible sexual intercourse with a person who is under the statutory age of consent -

| Arrestee Information | | | | | | |
|----------------------|------|--------|----------|--------|--|--|
| | A | dult | Juvenile | | | |
| <u>Race</u> | Male | Female | Male | Female | | |
| White | 62 | 3 | 0 | 0 | | |
| Black | 2 | 0 | 0 | 0 | | |
| Indian | 0 | 0 | 0 | 0 | | |
| Asian | 0 | 0 | 0 | 0 | | |
| Unknown | 2 | 0 | 0 | 0 | | |
| Ethnicity | | | | | | |
| Non Hispanic | 43 | 3 | 0 | 0 | | |
| Hispanic | 12 | 0 | 0 | 0 | | |
| Unknown | 11 | 0 | 0 | 0 | | |

* Adjusted population base: 1,519,264.

Crimes Against Persons

page 35