# Crimes Against Property

#### **Statewide Profile**

Data counts represent each offense within a reported crime incident.

#### Crimes Against Property

Offenses Reported	50,056
Change from 2007	-7.0%
Rate per 100,000*	3294.8
Total Arrests	10,295
Rate per 100,000* Total Arrests	3294.8

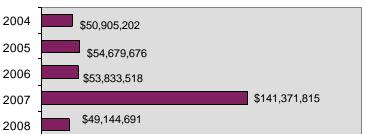
20.6% of property loss recovered

20.6% of property loss recovered on stolen items.

65.2% decrease in stolen property loss from 2007.

Crimes Against Property by Category				
<u>Offenses</u>	<u>Distribution</u>			
Robbery	0.5			
Burglary/B&E	13.1			
Larceny/Theft	47.1			
Motor Vehicle Theft	3.2			
Arson	0.5			
Destruction of Property	25.5			
Counterfeiting/Forgery	1.8			
Fraud Offenses	6.8			
Embezzlement	0.6			
Extortion/Blackmail	.06			
Bribery	.01			
Stolen Property	0.8			

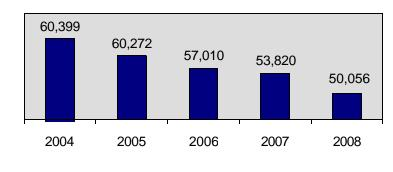
Stolen Property Loss 5 Year Trend



Most frequent month of crime occurrence was July; least frequent was February.

Top Ten Property Items Stolen
Money
Consumable Goods
Radios/TV/VCR
Merchandise
Bicycle
Purses/Wallets
Vehicle Parts/Accessories
Tools
Credit/Debit Cards
Computer Hardware/Software

#### Total Crimes Against Property 5 Year Trend

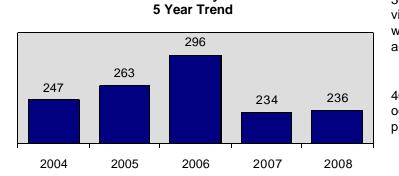


\* Adjusted population base: 1,519,264.

Crimes Against Property

## 2008 Crimes Against Property

#### **Robbery** Definition - The taking, or attempting to take, anything of value under confrontational circumstances from the control, custody, or care of another person by force or threat of force or by putting the victim in fear of immediate harm -Robbery is a violent confrontation between an offender and a victim; Robbery however, it is classified as a crime against property because the primary reason for committing the offense is to take something of Offenses Reported 236 Change from 2007 0.9% value. Rate per 100.000\* 15.5 **Robbery Incidents by** Total Arrests 102 Type of Weapons Used in 2008 Robbery Victims by Age in 2008 Firearms 50 Knife 45 40 35 Blunt Object 10 30 25 Other\*\* 15 20 15 10 5 0 Arrestee Information 10&U 13/14 16 18/19 25/29 35/39 45/49 55/59 Adult Race Male Female Male Female Most Frequent Locations of Robbery White 65 Location Percent Black 2 Residence 32.2 Indian 1 19.9 Highway/Street Asian 0 **Convenience Store** 9.7 2 Unknown Bank/Savings 5.5 Parking Lot 4.7 Ethnicity Specialty Store 5.1 Non Hispanic 58 Restaurant 4.7 Hispanic 11 Unknown 1 18.6% of robbery arrestees were juveniles. Robberv



36.4% of individual victims of robbery were between the ages of 20 and 29.

69

Juvenile

2

0

0

0

0

0

2

0

11

1

0

0

5

15

2

0

40

11

0

1

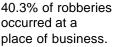
1

0

13

0

0



\* Adjusted population base: 1,519,264. \*\*Other excludes personal (hand, fist, feet, etc.) weapon.

Crimes Against Property

page 38

## **Burglary/Breaking & Entering**

Definition

- The unlawful entry of a structure to commit a theft or felony -

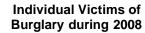
#### Burglary/B&E

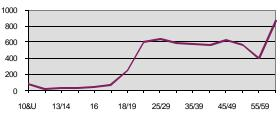
Offenses Reported	6,538
Offenses Reported Change from 2007	-3.8%
Rate per 100,000*	430.3
Total Arrests	1,104

The offense of burglary/breaking & entering in the UCR program is counted when there is forcible entry, unlawful entry (no force), or attempted forcible entry of a structure. A vehicle is not considered a structure; therefore, theft from a vehicle is not included in this category.


Most Frequent Locations of Burglary			
Location	Percent		
Residence	67.2		
Commercial/Office Building	5.8		
Specialty Store	5.4		
Restaurant	1.8		
Construction Site	1.9		

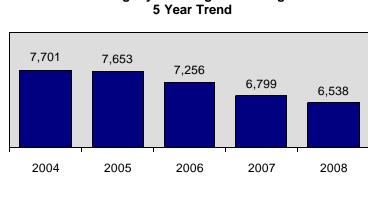
26.7% of burglary incidents occurred at a place of business.





Arrestee Information				
	Adult		Ju	venile
<u>Race</u> White	Male 517	Female 119	Male 359	Female 63
Black	4	1	4	1
Indian	7	6	2	0
Asian	1	0	1	0
Unknown	6	3	8	2
Ethnicity				
Non Hispanic	462	109	305	59
Hispanic	59	13	42	5
Unknown	14	7	27	2





**Burglary/Breaking & Entering** 

#### \* Adjusted population base: 1,519,264.

Crimes Against Property



#### 2008 Idaho Crimes Against Property Larceny/Theft Offenses Definition - The unlawful taking, carrying, leading, or riding away of property from the possession of another person -Larceny/Theft Offenses Larceny/Theft Offenses Category Offenses Reported 23,572 **Classification** # Reported Distribution Change from 2007 -5.0% 44.2 All Other Larceny/Theft 10,409 Rate per 100.000\* 1551.5 From Motor Vehicle 21.1 4,968 Total Arrests 6,283 17.8 Shoplifting 4,188 From Buildings 2,750 11.7 Motor Vehicle Parts/Accessories 1.129 4.8 From Coin Operated Machines 41 0.2 42.5% of larceny/theft Purse Snatching 43 0.2 offense arrestees were Pocket Picking 44 0.2 juveniles. Most Frequent Locations of Larceny/Theft Offenses Arrestee Information Location Percent Adult Juvenile Residence 39.3 Department Store 9.9 Female Race Male Female Male Grocery Store 6.3 White 1,933 1.418 1.486 992 School/College 5.5 Black 37 26 16 18 Highway/Road 4.7 Indian 55 42 19 27 Asian 10 14 4 3 Unknown 30 56 56 41 Ethnicity Non Hispanic 861 45.1% of larceny/theft 1,733 1,234 1,310 incidents occurred at Hispanic 262 228 198 151 Unknown 70 86 83 67 a place of business. Larceny/Theft Offenses 5 Year Trend 29.442 27,417 25,445 24,812 23,572 2004 2005 2006 2007 2008 \* Adjusted population base: 1,519,264. 2008 Crime In Idaho Crimes Against Property page 40

#### **Motor Vehicle Theft**

Definition - The theft of a motor vehicle -

#### Motor Vehicle Theft

Offenses Reported	1,611
Offenses Reported Change from 2007	-26.8%
Rate per 100,000*	106.0
Total Arrests	225

18.0% of motor vehicle thefts occurred at a place of business.

A motor vehicle is defined for UCR purposes as a self-propelled vehicle that runs on land surface and not on rails, and whose primary purpose is to transport persons. Motorcycles, scooters, snowmobiles, golf carts, etc. are categorized under "other motor vehicles." Recreational vehicles are specifically designed to transport people and also provide them temporary lodging for recreational purposes. Tractors, farm and industrial equipment, and lawn mowers are not considered "motor vehicles," as their main purpose is not to transport persons. Motor vehicle theft includes the offense of "joy riding."

Most Frequent Locations of Motor Vehicle Thefts		
<u>Location</u>	Percent	
Residence	53.1	
Highway/Street	13.3	
Parking Lot	9.4	
Commercial/Office Building	4.2	
Specialty Store	4.7	

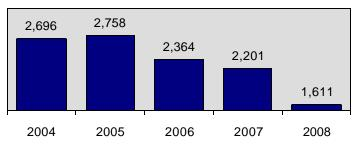
Motor Vehicle Theft CategoryType of Vehicle<br/>AutomobilesDistribution<br/>77.6Other Motor Vehicles16.0Recreational Vehicles4.9Commercial Trucks1.4Buses.06

Estimated amount stolen \$12,466,707; amount recovered \$7,880,243.

Arrestee Information				
	A	Adult		/enile
<u>Race</u> White Black Indian Asian	Male 83 0 5 0	Female 25 0 0 2	Male 71 0 2 0	Female 28 0 1 0
Unknown	4	0	4	0
<u>Ethnicity</u> Non Hispanic Hispanic Unknown	71 18 3	23 3 1	53 20 4	23 6 0

47.1% of motor vehicle theft offense arrestees were juveniles.

Average estimated loss per vehicle amounted to \$7,465.



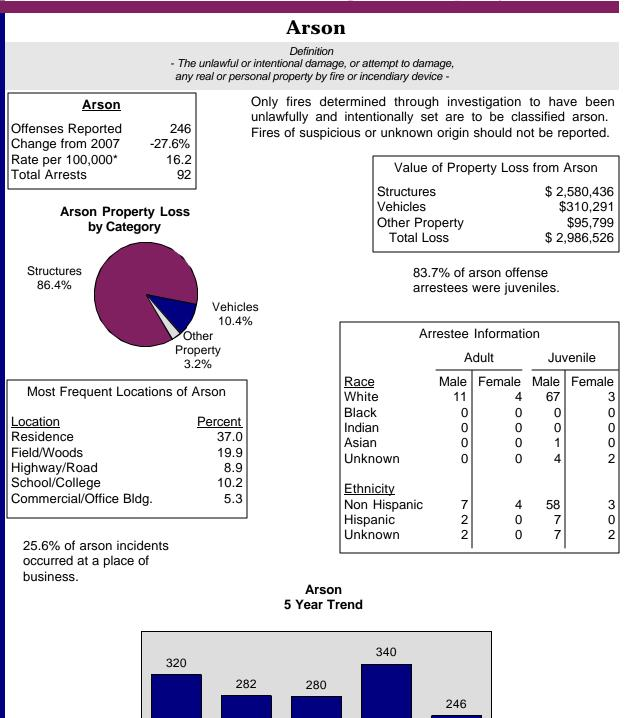
Motor Vehicle Theft

5 Year Trend

\* Adjusted population base: 1,519,264.

Crimes Against Property

page 41



\* Adjusted population base: 1,519,264.

2006

2007

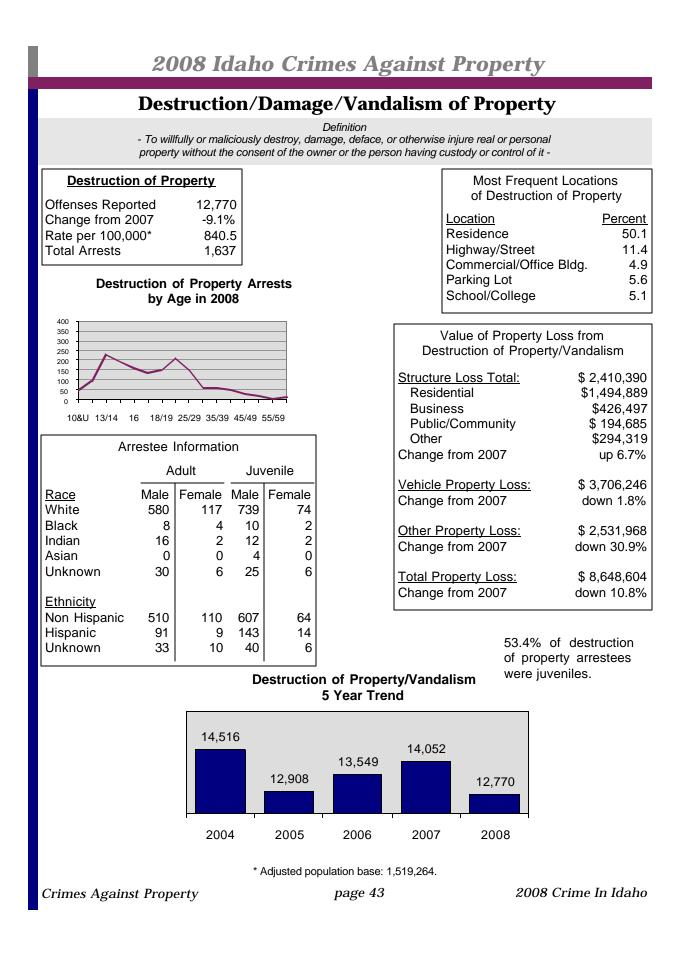
2008

Crimes Against Property

2004

2005

page 42



## **Counterfeiting/Forgery**

Definition

- The altering, copying, or imitation of something, without authority or right, with the intent to deceive or defraud by passing the copy or thing altered or imitated as that which is original or genuine; or the selling, buying, or possession of an altered, copied, or imitated thing with the intent to deceive or defraud -

#### Counterfeiting/Forgery

Offenses Reported905Change from 2007-29.0%Rate per 100,000\*59.6Total Arrests179

The data collection objective for this offense is to identify what type of item was counterfeited or forged. Nonnegotiable items, such as checks, money orders, and traveler's checks which are not endorsed, are reported with a zero value as these documents require further action to become negotiable.

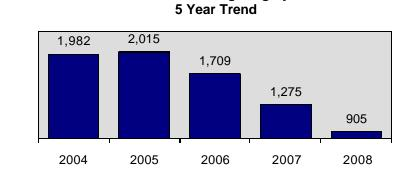
Most Frequent Locations Counterfeiting/Forgery	of
Location	Percent
Residence	22.8
Bank	12.7
Specialty Store	8.7
Convenience Store	7.4
Commercial/Office Bldg.	7.3

Type of Criminal Activity				
<u>Activity</u>	<b>Distribution</b>			
Using/Consuming	42.8			
Buying/Receiving	28.6			
Possessing/Concealing 15				
Distributing/Selling	3.8			
Cultivating/Manufacturing	4.8			
Transporting/Importing	0.9			
Operating/Promoting	3.2			
Exploiting Children	0.0			

#### 67.0% of counterfeiting/ forgery incidents occurred at a place of business.

Arrestee Information				
	Adult		Ju	venile
<u>Race</u> White	Male 74	Female 84	Male 5	Female 6
Black Indian Asian Unknown	5 0 1 0	0 1 0 0	000000000000000000000000000000000000000	0 0 1
<u>Ethnicity</u> Non Hispanic Hispanic Unknown	72 8 0	77 8 0	6 0 0	7 0 1

7.8% of counterfeiting/ forgery arrestees were juveniles.



**Counterfeiting/Forgery** 

\* Adjusted population base: 1,519,264.

Crimes Against Property

\$384,218 loss on reported counterfeit

money.

page 44

#### **Fraud Offenses**

Definition

- The intentional perversion of the truth for the purpose of inducing another person or other entity in reliance upon it to part with something of value or surrender a legal right -

#### Fraud Offenses

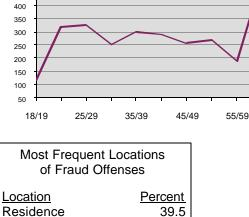
Offenses Reported	3,422
Offenses Reported Change from 2007	6.9%
Rate per 100,000*	225.2
Total Arrests	308

Fraud offenses are such as pyramid schemes, impersonating a police officer, and the use of electronic devices to intentionally deceive another to obtain personal gain.

Fraud Offenses By Category						
Classification # Reported Distribution						
Swindle/Con Games	1,325	38.7				
Credit Card 1,319 38.5						
Impersonation 635 18.6						
Wire 138 4.0						
Welfare	5	.15				

Arrestee Information				
	Adult Juvenile			
<u>Race</u>	Male	Female	Male	Female
White	138	108	18	8
Black	10	3	0	0
Indian	5	3	1	2
Asian	1	0	0	C
Unknown	6	5	0	C
<u>Ethnicity</u>				
Non Hispanic	143	95	19	10
Hispanic	11	13	0	C
Unknown	6	11	0	C





7.1

5.6

5.4

3.9

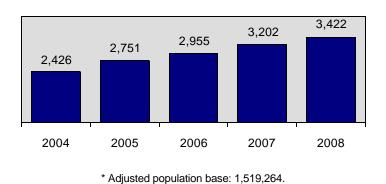
40.4% of fraud incidents
occurred at a place of
business.

Bank/Savings

Specialty Store

Department Store

Commercial/Office



Fraud Offenses 5 Year Trend 9.4% of fraud arrestees were juveniles.

Crimes Against Property

page 45

E l t					
Embezzlement	Arrestee Information				
Definition - The unlawful misappropriation by an offender to his/her own use		A	dult	Juv	venile
or purpose of money, property, or some other thing of value entrusted in his/her care, custody, or control-	<u>Race</u>	Male	Female		Female
entrusted in mismer care, custody, or control-	White	47	55	4	2
	Black	3	1	0	0
<u>Embezzlement</u>	Indian	0	0	0	0
Offenses Reported 307	Asian	0	0	0	0
Change from 2007 -6.4%	Unknown	1	2	0	0
Rate per 100,000* 20.2	Ethnicity				
Total Arrests 115	<u>Ethnicity</u> Non Hispanic	48	53	4	2
	Hispanic	40	2	4	2 0
	Unknown	1	2	0	0
	Onknown	1	0	U	Ŭ
Extortion/Blackmail	Δι	restee	Informatio	<u></u>	
	Arı		Informatio		
<b>Extortion/Blackmail</b> Definition - Unlawfully obtain money, property, or any other thing of value,	Arı		Informatio dult		venile
Definition - Unlawfully obtain money, property, or any other thing of value, either tangible or intangible, through the use or threat of force,		A	dult	Juv	venile Female
Definition - Unlawfully obtain money, property, or any other thing of value, either tangible or intangible, through the use or threat of force, misuse of authority, threat of criminal prosecution, threat of	Arı <u>Race</u> White			Juv	
Definition - Unlawfully obtain money, property, or any other thing of value, either tangible or intangible, through the use or threat of force,	Race	A Male	dult Female	Juv Male	Female
Definition - Unlawfully obtain money, property, or any other thing of value, either tangible or intangible, through the use or threat of force, misuse of authority, threat of criminal prosecution, threat of destruction of reputation or social standing, or through other	<u>Race</u> White	A Male 7	dult Female 3	Juv Male 1	Female 0
Definition - Unlawfully obtain money, property, or any other thing of value, either tangible or intangible, through the use or threat of force, misuse of authority, threat of criminal prosecution, threat of destruction of reputation or social standing, or through other coercive means -	<u>Race</u> White Black	A Male 7 0	dult Female 3 0	Juv Male 1 0	Female 0 0
Definition - Unlawfully obtain money, property, or any other thing of value, either tangible or intangible, through the use or threat of force, misuse of authority, threat of criminal prosecution, threat of destruction of reputation or social standing, or through other	<u>Race</u> White Black Indian	A Male 7 0 0	dult Female 3 0 0	Juv Male 1 0 0	Female 0 0 0
Definition - Unlawfully obtain money, property, or any other thing of value, either tangible or intangible, through the use or threat of force, misuse of authority, threat of criminal prosecution, threat of destruction of reputation or social standing, or through other coercive means - <u>Extortion/Blackmail</u> Offenses Reported 30	<u>Race</u> White Black Indian Asian Unknown	A Male 7 0 0 0	dult Female 3 0 0 0	Juv Male 1 0 0	Female 0 0 0 0
Definition - Unlawfully obtain money, property, or any other thing of value, either tangible or intangible, through the use or threat of force, misuse of authority, threat of criminal prosecution, threat of destruction of reputation or social standing, or through other coercive means- <u>Extortion/Blackmail</u> Offenses Reported 30 Change from 2007 87.5%	Race White Black Indian Asian Unknown <u>Ethnicity</u>	A Male 7 0 0 0	dult Female 3 0 0 0	Juv Male 1 0 0	Female 0 0 0 0
Definition - Unlawfully obtain money, property, or any other thing of value, either tangible or intangible, through the use or threat of force, misuse of authority, threat of criminal prosecution, threat of destruction of reputation or social standing, or through other coercive means - Extortion/Blackmail         Offenses Reported       30         Change from 2007       87.5%         Rate per 100,000*       2.0	Race White Black Indian Asian Unknown <u>Ethnicity</u> Non Hispanic	A Male 7 0 0 0 0 4	dult Female 3 0 0 0 0	Juv Male 1 0 0 0	Female 0 0 0 0
Definition - Unlawfully obtain money, property, or any other thing of value, either tangible or intangible, through the use or threat of force, misuse of authority, threat of criminal prosecution, threat of destruction of reputation or social standing, or through other coercive means- <u>Extortion/Blackmail</u> Offenses Reported 30 Change from 2007 87.5%	Race White Black Indian Asian Unknown <u>Ethnicity</u>	A Male 7 0 0 0 0	dult Female 3 0 0 0	Juv Male 1 0 0 0 0	Female 0 0 0 0

Bribery		Ar	restee	Informatio	on	
Definition - The offering, giving, receiving, or soliciting of anything of value to			A	dult	Ju	venile
sway the judgment or action of a person in influence -	n a position of trust or	Race	Male	Female	Male	Female
Innuence -		White	2	0	0	0
[]		Black	0	0	0	0
<u>Bribery</u>		Indian	0	0	0	0
Offenere Departed		Asian	0	0	0	0
Offenses Reported 4 Change from 2007 100.0%		Unknown	0	0	0	0
Rate per 100,000* 0.3 Total Arrests 2		Ethnicity				
		Non Hispanic	1	0	0	0
		Hispanic	0	0	0	0
		Unknown	1	0	0	0

\* Adjusted population base: 1,519,264.

Crimes Against Property

## **Stolen Property Offenses**

Definition

- Receiving, buying, selling, possessing, concealing, or transporting any property with the knowledge that it has been unlawfully taken, as by burglary, embezzlement, fraud, larceny, robbery, etc. -

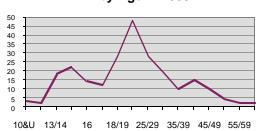
#### Stolen Property

Offenses Reported	415
Offenses Reported Change from 2007	-25.8%
Rate per 100,000*	27.3
Total Arrests	237

Type of Criminal Activity				
Activity	<b>Distribution</b>			
Possessing/Concealing	90.4			
Using/Consuming	5.6			
Buying/Receiving	3.4			
Transporting/Importing	2.0			
Distributing/Selling	1.2			
Operating/Promoting	1.2			

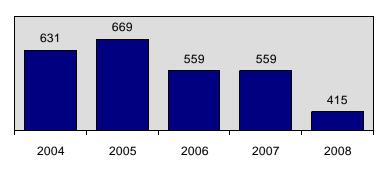
30.0% of stolen property arrestees were juveniles.

Stolen Property Arrests by Age in 2008



Arrestee Information						
	A	dult	Ju	Juvenile		
<u>Race</u> White	Male 127	Female 23	Male 46	Female 10		
Black	8	1	1	0		
Indian Asian	1 0	1	1 0	2 0		
Unknown	4	1	9	2		
Ethnicity						
Non Hispanic	123	23	39	10		
Hispanic Unknown	13 4	1	8 10	2 2		

#### Stolen Property 5 Year Trend



\* Adjusted population base: 1,519,264.

Crimes Against Property

page 47