Crimes Against Society

2008 Idaho Crimes Against Society

Statewide Profile

Data counts represent each offense within a reported crime incident.

Crimes Against Society

Offenses Reported13,785Change from 2007-6.6%Rate per 100,000*907.3Total Arrests8,586

"Crimes Against Society" represent society's prohibition against engaging in certain types of activity. For reporting purposes under the UCR/NIBRS rules and guidelines, all victims of crimes against society are classified as "society" victims. Individual data on persons directly and/or indirectly affected by a crime against society, such as pornography, is not collected.

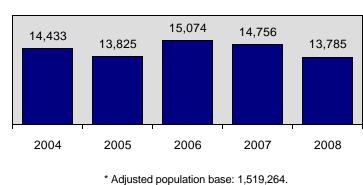
Society Crime Locations "Top Five" Highway/Road Residence School Parking Lot/Garage Field/Woods

Most frequent month of crime occurrence was March; least frequent was December.

85.4% of society crime incidents indicated suspect(s) used alcohol and/or drugs during commission of crime.

Crimes Against Society Category			
<u>Offenses</u>	Distribution		
Drug/Narcotic Violation	48.5		
Drug Equipment Violation	41.8		
Gambling Offenses	.01		
Pornography/Obscene Material	0.8		
Prostitution Offenses	0.2		
Weapon Law Violations	8.8		

Type of Criminal Activity			
Activity	Distribution		
Possessing/Concealing	86.8		
Using/Consuming	12.8		
Distributing/Selling	5.5		
Cultivation/Manufacturing	1.0		
Buying/Receiving	0.7		
Transporting/Importing	0.8		
Operating/Promoting	0.5		
Exploiting Children	0.2		



Total Crimes Against Society 5 Year Trend

Crimes Against Society

2008 Crimes Against Society

Drug/Narcotic Violations

Definition

- The unlawful cultivation, manufacture, distribution, sale, purchase, use, possession, transportation, or importation of any controlled drug or narcotic substance -

Drug/Narcotic Violations

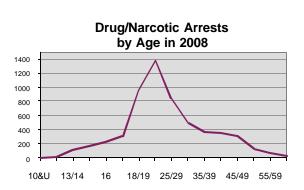
Offenses Reported	6,686
Change from 2007	-6.2%
Rate per 100,000*	440.1
Total Arrests	5,749

40.6% of adult drug/narcotic arrests were between the ages of 18-24 years of age.

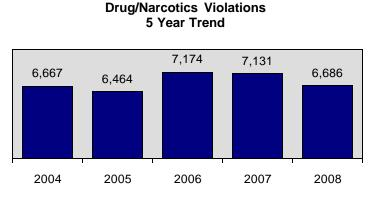
91.5% of drug/narcotic violation incidents indicated suspect(s) used alcohol and/or drugs during commission of crime.

Type of Criminal Activity			
<u>Activity</u> Possessing/Concealing	Distribution 83.2		
Using/Consuming	13.1		
Distributing/Selling 10.0 Cultivating/Manufacturing 1.5			
Buying/Receiving	1.1		
Transporting/Importing Operating/Promoting	1.0 0.2		
Exploiting Children	.04		

14.3% of drug/narcotic arrestees were juveniles.



Arrestee Information				
	Adult Juvenile			
<u>Race</u> White Black Indian Asian Unknown	Male 3,510 62 45 21 137	Female 1,061 18 22 9 43	Male 581 10 5 1 36	Female 169 3 8 0 8
<u>Ethnicity</u> Non Hispanic Hispanic Unknown	3,069 493 213	1,013 74 66	514 72 47	167 10 11



* Adjusted population base: 1,519,264.

Crimes Against Society



2008 Crime In Idaho

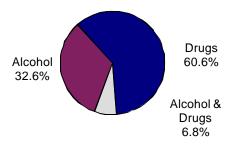
2008 Drug/Narcotic Violations

Usage of Drugs and/or Alcohol

19.8% of the total Group "A" incidents reported in 2008 indicated drug and/or alcohol usage during the commission of a crime.

4.5% decrease from last year's suspected drug and/or alcohol usage during the commission of Group "A" incidents.

Drug/Alcohol Usage in 2008

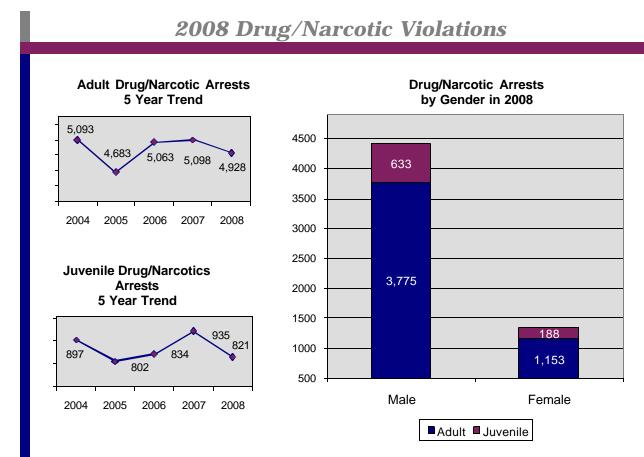


Reported Group "A" Incidents in which the Offender (s) was Suspected of Using Drugs and/or Alcohol in the Commission of the Crime

	Suspected of	Suspected of	Suspected of Using		Suspected
Group "A" Offenses	Using Alcohol	Using Drugs	Drugs and Alcohol	Suspected Usage	
Murder	6	2	0	8	32.0%
Forcible Rape	109	22	12	143	25.9%
Robbery	15	8	1	24	10.2%
Aggravated Assault	564	61	23	648	24.3%
Burglary/B & E	114	37	5	156	2.4%
Larceny/Theft Offenses	282	115	9	406	1.7%
Motor Vehicle Theft	43	13	2	58	3.6%
Arson	2	1	0	3	1.2%
Simple Assault	2,275	180	54	2,509	18.9%
Intimidation	94	18	6	118	7.5%
Bribery	2	1	1	4	100.0%
Counterfeiting/Forgery	5	19	0	24	2.7%
Destruction of Property	381	34	11	426	3.3%
Drug/Narcotic	610	4,995	505	6,110	91.4%
Drug Equipment	586	4,267	464	5,317	92.3%
Embezzlement	0	3	0	3	1.0%
Extortion/Blackmail	0	1	0	1	3.3%
Fraud Offenses	37	44	0	81	2.4%
Gambling Offenses	0	0	0	0	0.0%
Kidnapping/Abduction	16	8	0	24	10.3%
Pornography	1	0	0	1	0.9%
Prostitution	0	0	0	0	0.0%
Forcible Sodomy	6	1	1	8	10.5%
Sexual Assault w/Obj.	2	0	0	2	4.0%
Forcible Fondling	40	7	4	51	5.2%
Incest	0	0	0	0	0.0%
Statutory Rape	14	4	1	19	7.9%
Stolen Property	19	30	2	51	1.2%
Weapon Law	169	153	21	343	28.4%

Crimes Against Society

2008 Crime In Idaho



Drugs Seized in Idaho

Type of Drug	2008 Measurements *	2007 Measurements *	
"Crack"	31.1 grams	7.4 grams	
Cocaine	3,833.2 grams	3285.2 grams	
Hashish	154.0 grams	452.8 grams	
Heroin	401.6 grams	559.8 grams	
Marijuana	515.4 lbs; 4,329 plants	173.9 lbs.; 4,691 plants	
LSD	3 grams	13.6 grams	
Amphetamines &			
Methamphetamines	49.9 lbs; 2.3 gallons; 385 du	30.1 lbs.; 4.9 gallons; 265.9 du	
Morphine	373.9 grams	0.5 grams	
Opium	11 plants; 61 du	4 plants; 7.0 du	
Barbituates	76 du	55 du	
Other Hallucinogens	1.8 lbs; 1,686.0 du	0.9 lbs.; 744 du	
Other Narcotics	158 grams, 4,382 du	588.6 grams; 7,246 du	
Other Stimulants	140 du	13.2 grams; 93 du	
Other Depressants	423 du	414 du	
Other Drugs	189.5 grams; 505 milliliters; 3,681 du	442.1 grams; 3.0 milliliters; 4,383.5 du	
Unknown Drug Type	3.2 lbs; 649 du	5.6 lbs.; 772.5 du	

Crimes Against Society

2008 Crime In Idaho

2008 Idaho Crimes Against Society

Drug Equipment Violations

Definition

-The unlawful manufacture, sale, purchase, possession, or transportation of equipment or devices utilized in preparing and/or using drugs or narcotics -

Drug Equipment Violations

Offenses Reported	5,760
Change from 2007	-8.2%
Rate per 100,000*	379.1
Total Arrests	2,140

This offense includes the operation of "meth labs." Seized materials used to produce any illegal controlled substance would be classified under drug equipment violation.

Estimated \ Drug Equipme	
2004 2005 2006 2007 2008	\$92,975 \$65,833 \$67,029 \$74,314 \$47,450

Type of Criminal Activity			
Activity Possessing/Concealing Using/Consuming Cultivating/Manufacturing Distributing/Selling Transporting/Importing Operating/Promoting Buying/Receiving Exploiting Children	Distribution 93.0 11.3 0.4 1.2 0.5 0.4 0.3 0		
	Ŭ		

92.3% of drug equipment incidents indicated suspect(s) used alcohol and/or drugs during commission of crime.

Arrestee Information					
	Adult Ju			Juvenile	
<u>Race</u> White Black Indian Asian Unknown	Male 1,233 24 23 1 44	Female 444 8 5 1 11	Male 270 4 3 0 12	Female 55 0 0 0 2	
<u>Ethnicity</u> Non Hispanic Hispanic Unknown	1,144 116 65	410 33 26	232 41 16	53 2 2	

16.2% of drug equipment arrestees were juveniles.

Gambling Offenses

Definition

 Unlawfully bet or wager money or something else of value; assist, promote, or operate a game of chance for money or some other stakes; possess or transmit wagering information; manufacture, sell, purchase, possess, or transport gambling equipment, devices, or goods; or tamper with the outcome of a sporting event or contest to gain a gambling advantage -

Gambling Offenses

Offenses Reported1Change from 2007-66.7%Rate per 100,000*0.1Total Arrests1

Gambling Offenses by Category

Reported
1
0
0

* Adjusted population base: 1,519,264.

Crimes Against Society

page 53

2008 Idaho Crimes Against Society

Pornography/Obscene Material

Definition

- The violation of laws or ordinances prohibiting the manufacturing, publishing, sale, purchase, or possession of sexually explicit material, i.e., literature, photographs, etc. -

Pornography/Obscene Material

Offenses Reported	108
Change from 2007	36.7%
Rate per 100,000*	7.1
Total Arrests	25

Tvpe	of	Criminal	Activitv
	•••	•	

<u>Activity</u>	Distribution
Possessing/Concealing	59.3
Distributing/Selling	12.0
Exploiting Children	26.9
Operating/Promoting	1.9
Buying/Receiving	3.7
Transporting	5.6
Cultivating	2.8
Using/Consuming	3.7

Arrestee Information				
	Adult		Juvenile	
Race	Male	Female	Male	Female
White	13	3	5	1
Black	1	0	0	0
Indian	0	0	0	0
Asian	0	0	0	0
Unknown	0	1	1	0
<u>Ethnicity</u>				
Non Hispanic	11	3	5	1
Hispanic	0	1	0	0
Unknown	3	0	1	0

23.1% of pornography/obscene material incidents were classified as computer crime.

Prostitution Offense

Definition

- To unlawfully engage in or promote sexual activities for profit -

Prostitution Offenses

Offenses Reported23Change from 200764.3%Rate per 100,000*1.5Total Arrests21

These offenses are categorized under two types of criminal activity: 1) Prostitution, which is to unlawfully engage in sexual relations for profit. 2) Assisting/promoting prostitution, which is defined as to solicit customers or transport persons for prostitution purposes; to own, manage, or operate a dwelling or other establishment for the purpose of providing a place where prostitution is performed; or to otherwise assist or promote prostitution.

Prostitution Offenses by Category		
<u>Classification</u>	Reported	
Prostitution	16	
Assisting/Promote	7	

Arrestee Information				
	Adult		Juvenile	
<u>Race</u> White Black Indian Asian Unknown	Male 3 2 0 0 0	Female 9 2 0 2 1	Male 0 0 0 0	Female 0 1 1 0 0
<u>Ethnicity</u> Non Hispanic Hispanic Unknown	4 1 0	11 1 2	0 0 0	2 0 0

* Adjusted population base: 1,519,264.

Crimes Against Society

