Agency 2008 Crime Report

Challis Police Department

5408.5

869 Population: County: Custer

Offense Overview

Offense total	47
■ % change from 2007	55.3
# of cleared offenses	26

- Percent cleared 55.3 Group "A" Crime Rate
- Summary based reporting crime rate per 100,000 population is calculated

per 100,000 population

for other state crime comparisons only. 3107.0

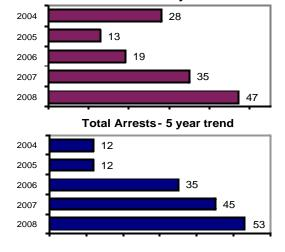
Arrest Overview

Arrest total	53
■ % change from 2007	17.8
 Adult arrest total 	38
 Juvenile arrest total 	15

 Arrest Rate per 100,000 population 6099.0

	Offe	enses	Arre	ests
Group "A" Offenses	# Reported	# Cleared	Adult	Juvenile
Murder	0	0	0	0
Negligent Manslaughter	0	0	0	0
Forcible Rape	2	2	2	0
Robbery	0	0	0	0
Aggravated Assault	4	4	0	1
Burglary	1	0	0	0
Larceny	20	9	5	1
Motor Vehicle Theft	0	0	0	0
Arson	0	0	0	0
Simple Assault	5	4	0	0
Intimidation	0	0	0	0
Bribery	0	0	0	0
Counterfeiting/Forgery	0	0	0	0
Vandalism	14	6	0	0
Drug/Narcotics	0	0	0	0
Drug Equipment	1	1	1	0
Embezzlement	0	0	0	0
Extortion/Blackmail	0	0	0	0
Fraud	0	0	0	0
Gambling	0	0	0	0
Kidnapping	0	0	0	0
Pornography	0	0	0	0
Prostitution	0	0	0	0
Forcible Sodomy	0	0	0	0
Sexual Assault w/Object	0	0	0	0
Forcible Fondling	0	0	0	0
Incest	0	0	0	0
Statutory Rape	0	0	0	0
Stolen Property	0	0	0	0
Weapon Law Violation	0	0	0	0
Total Group "A"	47	26	8	2

Total Offenses - 5 year trend



	Arrests	
Group "B" Arrests	Adult	Juvenile
Bad Checks	0	0
Curfew/Vagrancy	0	0
Disorderly Conduct	4	0
DUI	10	1
Drunkenness	0	0
Family Offense-nonviolent	0	0
Liquor Law Violation	12	5
Peeping Tom	0	0
Runaways	0	0
Trespass	0	0
All Other Offenses	4	7
Total Group "B"	30	13

Agency 2008 Crime Report

Custer County Sheriff

Population: 3,267 County: Custer

Offense Overview

Offense total	95
■ % change from 2007	331.8
# of cleared offenses	25
Percent cleared	26.3

- Group "A" Crime Rate per 100,000 population 2907.9
- Summary based reporting crime rate per 100,000 population is calculated for other state crime comparisons only.

Arrest Overview

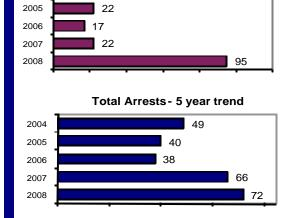
2004

Arrest total	72
% change from 2007	9.1
Adult arrest total	65
 luvenile arrest total 	7

Arrest Rate per 100,000 population 2203.9

	Offe	enses	Arre	ests
Group "A" Offenses	# Reported	# Cleared	Adult	Juvenile
Murder	0	0	0	0
Negligent Manslaughter	0	0	0	0
Forcible Rape	1	0	0	0
Robbery	0	0	0	0
Aggravated Assault	4	4	3	0
Burglary	6	0	0	0
Larceny	43	3	2	0
Motor Vehicle Theft	0	0	0	0
Arson	0	0	0	0
Simple Assault	10	8	6	1
Intimidation	1	0	0	0
Bribery	0	0	0	0
Counterfeiting/Forgery	1	1	1	0
Vandalism	22	2	2	0
Drug/Narcotics	1	1	1	0
Drug Equipment	4	4	7	0
Embezzlement	0	0	0	0
Extortion/Blackmail	0	0	0	0
Fraud	0	0	0	0
Gambling	0	0	0	0
Kidnapping	0	0	0	0
Pornography	1	1	1	0
Prostitution	0	0	0	0
Forcible Sodomy	0	0	0	0
Sexual Assault w/Object	0	0	0	0
Forcible Fondling	0	0	0	0
Incest	0	0	0	0
Statutory Rape	1	1	1	0
Stolen Property	0	0	0	0
Weapon Law Violation	0	0	0	0
Total Group "A"	95	25	24	1

Total Offenses - 5 year trend



	Arrests	
Group "B" Arrests	Adult	Juvenile
Bad Checks	0	0
Curfew/Vagrancy	0	0
Disorderly Conduct	0	0
DUI	20	0
Drunkenness	0	0
Family Offense-nonviolent	1	0
Liquor Law Violation	5	0
Peeping Tom	0	0
Runaways	0	0
Trespass	0	0
All Other Offenses	15	6
Total Group "B"	41	6

Agency/County Information

page 145

2008 Crime In Idaho

Agency 2008 Crime Report

Custer County Total

Population: 4,136 County: Custer

Offense Overview

Offense total	142
■ % change from 2007	149.1
# of cleared offenses	51
Percent cleared	35.9

- Group "A" Crime Rate per 100,000 population 3433.3
- Summary based reporting crime rate per 100,000 population is calculated for other state crime comparisons only.
 1958.4

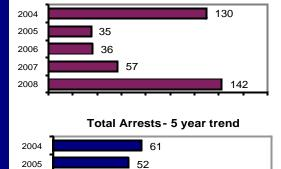
Arrest Overview

Arrest total	125
■ % change from 2007	12.6
 Adult arrest total 	103
 Juvenile arrest total 	22

Arrest Rate per 100,000 population 3022.2

	Offe	enses	Arre	ests
Group "A" Offenses	# Reported	# Cleared	Adult	Juvenile
Murder	0	0	0	0
Negligent Manslaughter	0	0	0	0
Forcible Rape	3	2	2	0
Robbery	0	0	0	0
Aggravated Assault	8	8	3	1
Burglary	7	0	0	0
Larceny	63	12	7	1
Motor Vehicle Theft	0	0	0	0
Arson	0	0	0	0
Simple Assault	15	12	6	1
Intimidation	1	0	0	0
Bribery	0	0	0	0
Counterfeiting/Forgery	1	1	1	0
Vandalism	36	8	2	0
Drug/Narcotics	1	1	1	0
Drug Equipment	5	5	8	0
Embezzlement	0	0	0	0
Extortion/Blackmail	0	0	0	0
Fraud	0	0	0	0
Gambling	0	0	0	0
Kidnapping	0	0	0	0
Pornography	1	1	1	0
Prostitution	0	0	0	0
Forcible Sodomy	0	0	0	0
Sexual Assault w/Object	0	0	0	0
Forcible Fondling	0	0	0	0
Incest	0	0	0	0
Statutory Rape	1	1	1	0
Stolen Property	0	0	0	0
Weapon Law Violation	0	0	0	0
Total Group "A"	142	51	32	3

Total Offenses - 5 year trend



	Arrests		
Group "B" Arrests	Adult	Juvenile	
Bad Checks	0	0	
Curfew/Vagrancy	0	0	
Disorderly Conduct	4	0	
DUI	30	1	
Drunkenness	0	0	
Family Offense-nonviolent	1	0	
Liquor Law Violation	17	5	
Peeping Tom	0	0	
Runaways	0	0	
Trespass	0	0	
All Other Offenses	19	13	
Total Group "B"	71	19	

Agency/County Information

200620072008

page 146

2008 Crime In Idaho