Agency 2008 Crime Report

Mountain Home Police Department

Population: 12,328 County: Elmore

Offense Overview

Offense total	1,217
% change from 2007	13.1
# of cleared offenses	306

Percent cleared 25.1

Group "A" Crime Rate per 100,000 population 9871.8

 Summary based reporting crime rate per 100,000 population is calculated for other state crime comparisons only.
 3520.4

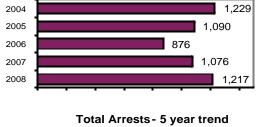
Arrest Overview

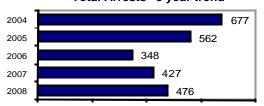
Arrest total	476
■ % change from 2007	11.5
 Adult arrest total 	329
 Juvenile arrest total 	147

Arrest Rate per 100,000 population 3861.1

	Offenses		Arre	ests
Group "A" Offenses	# Reported	# Cleared	Adult	Juvenile
Murder	0	0	0	0
Negligent Manslaughter	0	0	0	0
Forcible Rape	2	1	1	0
Robbery	5	0	0	0
Aggravated Assault	37	21	7	1
Burglary	43	2	1	1
Larceny	331	26	7	15
Motor Vehicle Theft	11	2	0	0
Arson	5	2	0	2
Simple Assault	260	151	62	11
Intimidation	31	3	1	0
Bribery	0	0	0	0
Counterfeiting/Forgery	9	1	0	0
Vandalism	275	20	1	2
Drug/Narcotics	38	28	17	3
Drug Equipment	30	25	2	1
Embezzlement	3	0	0	0
Extortion/Blackmail	0	0	0	0
Fraud	92	3	2	0
Gambling	0	0	0	0
Kidnapping	6	3	1	0
Pornography	3	0	0	0
Prostitution	0	0	0	0
Forcible Sodomy	0	0	0	0
Sexual Assault w/Object	0	0	0	0
Forcible Fondling	14	5	2	0
Incest	1	0	0	0
Statutory Rape	6	2	2	0
Stolen Property	2	1	0	1
Weapon Law Violation	13	10	1	4
Total Group "A"	1,217	306	107	41

Total Offenses - 5 year trend





	Arrests		
Group "B" Arrests	Adult	Juvenile	
Bad Checks	0	0	
Curfew/Vagrancy	1	35	
Disorderly Conduct	4	1	
DUI	64	2	
Drunkenness	0	0	
Family Offense-nonviolent	1	0	
Liquor Law Violation	26	18	
Peeping Tom	0	0	
Runaways	0	36	
Trespass	3	0	
All Other Offenses	123	14	
Total Group "B"	222	106	

Agency/County Information

page 147

2008 Crime In Idaho

Agency 2008 Crime Report

Elmore County Sheriff

Population: 16,427 County: Elmore

Offense Overview

Offense total	236
■ % change from 2007	-36.0
# of cleared offenses	68
Percent cleared	28.8

- Group "A" Crime Rate per 100,000 population 1436.7
- Summary based reporting crime rate per 100,000 population is calculated for other state crime comparisons only.

Arrest Overview

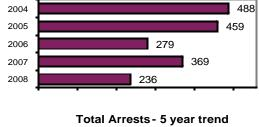
Arrest total	135
■ % change from 2007	-21.1
Adult arrest total	116
Juvenile arrest total	19
Arrest Rate per	

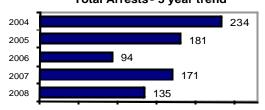
100,000 population

	Offenses		Arre	ests
Group "A" Offenses	# Reported	# Cleared	Adult	Juvenile
Murder	0	0	0	0
Negligent Manslaughter	0	0	0	0
Forcible Rape	2	0	0	0
Robbery	0	0	0	0
Aggravated Assault	9	8	2	1
Burglary	14	0	0	1
Larceny	59	4	2	0
Motor Vehicle Theft	6	1	1	0
Arson	0	0	0	0
Simple Assault	31	23	10	0
Intimidation	13	5	1	0
Bribery	0	0	0	0
Counterfeiting/Forgery	0	0	0	0
Vandalism	42	2	0	0
Drug/Narcotics	20	11	11	1
Drug Equipment	12	9	2	0
Embezzlement	0	0	0	0
Extortion/Blackmail	0	0	0	0
Fraud	16	0	0	0
Gambling	0	0	0	0
Kidnapping	1	0	0	0
Pornography	0	0	0	0
Prostitution	1	1	1	0
Forcible Sodomy	0	0	0	0
Sexual Assault w/Object	0	0	0	0
Forcible Fondling	5	1	0	0
Incest	0	0	1	0
Statutory Rape	1	1	3	0
Stolen Property	0	0	0	0
Weapon Law Violation	4	2	0	0
Total Group "A"	236	68	34	3

Total Offenses - 5 year trend

821.8





	Arrests		
Group "B" Arrests	Adult	Juvenile	
Bad Checks	0	0	
Curfew/Vagrancy	0	0	
Disorderly Conduct	1	0	
DUI	28	0	
Drunkenness	1	0	
Family Offense-nonviolent	4	0	
Liquor Law Violation	7	3	
Peeping Tom	0	0	
Runaways	0	10	
Trespass	0	0	
All Other Offenses	41	3	
Total Group "B"	82	16	

Agency/County Information

page 148

2008 Crime In Idaho

Agency 2008 Crime Report

Elmore County Total

5053.0

Population: 28,755 County: Elmore

Offense Overview

1,453
0.6
374

- Percent cleared 25.7Group "A" Crime Rate
- Summary based reporting crime rate per 100,000 population is calculated for other state crime

per 100,000 population

population is calculated for other state crime comparisons only. 1822.3

Arrest Overview

Arrest total	611
■ % change from 2007	2.2
 Adult arrest total 	445
 Juvenile arrest total 	166

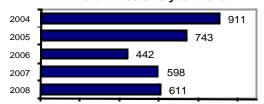
Arrest Rate per 100,000 population 2124.8

	Offenses		Arre	ests
Group "A" Offenses	# Reported	# Cleared	Adult	Juvenile
Murder	0	0	0	0
Negligent Manslaughter	0	0	0	0
Forcible Rape	4	1	1	0
Robbery	5	0	0	0
Aggravated Assault	46	29	9	2
Burglary	57	2	1	2
Larceny	390	30	9	15
Motor Vehicle Theft	17	3	1	0
Arson	5	2	0	2
Simple Assault	291	174	72	11
Intimidation	44	8	2	0
Bribery	0	0	0	0
Counterfeiting/Forgery	9	1	0	0
Vandalism	317	22	1	2
Drug/Narcotics	58	39	28	4
Drug Equipment	42	34	4	1
Embezzlement	3	0	0	0
Extortion/Blackmail	0	0	0	0
Fraud	108	3	2	0
Gambling	0	0	0	0
Kidnapping	7	3	1	0
Pornography	3	0	0	0
Prostitution	1	1	1	0
Forcible Sodomy	0	0	0	0
Sexual Assault w/Object	0	0	0	0
Forcible Fondling	19	6	2	0
Incest	1	0	1	0
Statutory Rape	7	3	5	0
Stolen Property	2	1	0	1
Weapon Law Violation	17	12	1	4
Total Group "A"	1,453	374	141	44

Total Offenses - 5 year trend



Total Arrests - 5 year trend



	Arrests		
Group "B" Arrests	Adult	Juvenile	
Bad Checks	0	0	
Curfew/Vagrancy	1	35	
Disorderly Conduct	5	1	
DUI	92	2	
Drunkenness	1	0	
Family Offense-nonviolent	5	0	
Liquor Law Violation	33	21	
Peeping Tom	0	0	
Runaways	0	46	
Trespass	3	0	
All Other Offenses	164	17	
Total Group "B"	304	122	

Agency/County Information

page 149

2008 Crime In Idaho