Agency 2008 Crime Report

Preston Police Department

Population: 4,980 Franklin County:

Offense Overview

Offense total	221
■ % change from 2007	27.0
# of cleared offenses	111
Percent cleared	50.2

- Group "A" Crime Rate per 100,000 population 4437.8
- Summary based reporting crime rate per 100,000 population is calculated for other state crime comparisons only. 1807.2

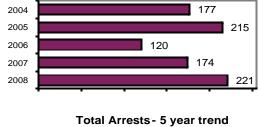
Arrest Overview

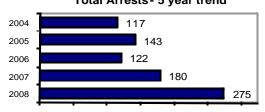
Arrest total	275
% change from 2007	52.8
Adult arrest total	203
 Juvenile arrest total 	72

 Arrest Rate per 100,000 population 5522.1

	Offe	enses	Arre	ests
Group "A" Offenses	# Reported	# Cleared	Adult	Juvenile
Murder	0	0	0	0
Negligent Manslaughter	0	0	0	0
Forcible Rape	0	0	0	0
Robbery	0	0	0	0
Aggravated Assault	3	3	3	0
Burglary	12	2	2	2
Larceny	72	24	21	22
Motor Vehicle Theft	0	0	0	0
Arson	3	3	2	2
Simple Assault	32	31	27	3
Intimidation	5	4	4	1
Bribery	1	1	1	0
Counterfeiting/Forgery	1	1	1	0
Vandalism	56	18	10	13
Drug/Narcotics	9	8	7	1
Drug Equipment	4	3	2	0
Embezzlement	0	0	0	0
Extortion/Blackmail	0	0	0	0
Fraud	13	4	4	0
Gambling	0	0	0	0
Kidnapping	0	0	0	0
Pornography	2	1	1	0
Prostitution	0	0	0	0
Forcible Sodomy	0	0	0	0
Sexual Assault w/Object	0	0	0	0
Forcible Fondling	3	3	2	1
Incest	0	0	0	0
Statutory Rape	5	5	4	0
Stolen Property	0	0	0	0
Weapon Law Violation	0	0	0	0
Total Group "A"	221	111	91	45

Total Offenses - 5 year trend





	Arrests	
Group "B" Arrests	Adult	Juvenile
Bad Checks	6	0
Curfew/Vagrancy	0	2 2
Disorderly Conduct	19	2
DUI	15	0
Drunkenness	4	0
Family Offense-nonviolent	6	1
Liquor Law Violation	19	12
Peeping Tom	0	0
Runaways	0	3
Trespass	10	1
All Other Offenses	33	6
Total Group "B"	112	27

Agency/County Information

page 150

2008 Crime In Idaho

Agency 2008 Crime Report

Franklin County Sheriff

Population: 7,303 County: Franklin

Offense Overview

Offense total	111
■ % change from 2007	-11.9
# of cleared offenses	57
Percent cleared	51.4

- Group "A" Crime Rate per 100,000 population 1519.9
- Summary based reporting crime rate per 100,000 population is calculated for other state crime comparisons only.
 671.0

Arrest Overview

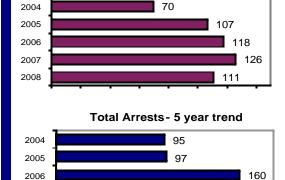
Arrest total	114
% change from 2007	0.9
 Adult arrest total 	98
 luvenile arrest total 	16

Arrest Rate per 100,000 population 1561.0

	Offenses		Arre	ests
Group "A" Offenses	# Reported	# Cleared	Adult	Juvenile
Murder	0	0	0	0
Negligent Manslaughter	0	0	0	0
Forcible Rape	2	2	2	0
Robbery	0	0	0	0
Aggravated Assault	2	2	2	0
Burglary	5	3	3	0
Larceny	35	5	1	4
Motor Vehicle Theft	3	1	0	0
Arson	2	2	0	2
Simple Assault	14	14	8	1
Intimidation	0	0	0	0
Bribery	0	0	0	0
Counterfeiting/Forgery	1	1	1	0
Vandalism	23	8	2	2
Drug/Narcotics	8	7	5	2
Drug Equipment	7	6	3	0
Embezzlement	0	0	0	0
Extortion/Blackmail	1	0	0	0
Fraud	3	2	1	0
Gambling	0	0	0	0
Kidnapping	1	1	0	0
Pornography	0	0	0	0
Prostitution	0	0	0	0
Forcible Sodomy	0	0	0	0
Sexual Assault w/Object	0	0	0	0
Forcible Fondling	0	0	0	0
Incest	0	0	0	0
Statutory Rape	3	2	1	0
Stolen Property	0	0	0	0
Weapon Law Violation	1	1	1	0
Total Group "A"	111	57	30	11

Total Offenses - 5 year trend

113



	Arrests	
Group "B" Arrests	Adult	Juvenile
Bad Checks	0	0
Curfew/Vagrancy	0	0
Disorderly Conduct	1	0
DUI	34	2
Drunkenness	0	0
Family Offense-nonviolent	2	0
Liquor Law Violation	22	2
Peeping Tom	0	0
Runaways	0	0
Trespass	5	1
All Other Offenses	4	0
Total Group "B"	68	5

Agency/County Information

2007

2008

page 151

2008 Crime In Idaho

Agency 2008 Crime Report

Franklin County Total

Population: 12,283 County: Franklin

Offense Overview

Offense total	332
■ % change from 2007	10.7
# of cleared offenses	168

Percent cleared 50.6

Group "A" Crime Rate per 100,000 population 2702.9

 Summary based reporting crime rate per 100,000 population is calculated for other state crime comparisons only.
 1131.6

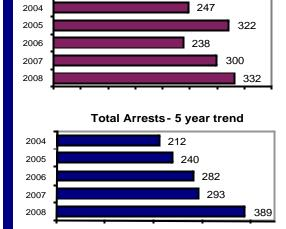
Arrest Overview

Arrest total	389
% change from 2007	32.8
Adult arrest total	301
Juvenile arrest total	88

Arrest Rate per 100,000 population 3167.0

	Offenses		Arre	ests
Group "A" Offenses	# Reported	# Cleared	Adult	Juvenile
Murder	0	0	0	0
Negligent Manslaughter	0	0	0	0
Forcible Rape	2	2	2	0
Robbery	0	0	0	0
Aggravated Assault	5	5	5	0
Burglary	17	5	5	2
Larceny	107	29	22	26
Motor Vehicle Theft	3	1	0	0
Arson	5	5	2	4
Simple Assault	46	45	35	4
Intimidation	5	4	4	1
Bribery	1	1	1	0
Counterfeiting/Forgery	2	2	2	0
Vandalism	79	26	12	15
Drug/Narcotics	17	15	12	3
Drug Equipment	11	9	5	0
Embezzlement	0	0	0	0
Extortion/Blackmail	1	0	0	0
Fraud	16	6	5	0
Gambling	0	0	0	0
Kidnapping	1	1	0	0
Pornography	2	1	1	0
Prostitution	0	0	0	0
Forcible Sodomy	0	0	0	0
Sexual Assault w/Object	0	0	0	0
Forcible Fondling	3	3	2	1
Incest	0	0	0	0
Statutory Rape	8	7	5	0
Stolen Property	0	0	0	0
Weapon Law Violation	1	1	1	0
Total Group "A"	332	168	121	56

Total Offenses - 5 year trend



	Arrests	
Group "B" Arrests	Adult	Juvenile
Bad Checks	6	0
Curfew/Vagrancy	0	2
Disorderly Conduct	20	2 2 2
DUI	49	2
Drunkenness	4	0
Family Offense-nonviolent	8	1
Liquor Law Violation	41	14
Peeping Tom	0	0
Runaways	0	3
Trespass	15	2
All Other Offenses	37	6
Total Group "B"	180	32

Agency/County Information

page 152

2008 Crime In Idaho