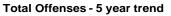
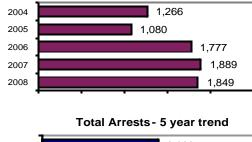
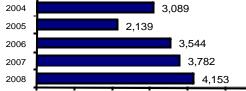
## **Idaho State Police Total**

|   |           |                         | Offenses   |           | Arrests |          |
|---|-----------|-------------------------|------------|-----------|---------|----------|
|   |           | Group "A" Offenses      | # Reported | # Cleared | Adult   | Juvenile |
| Offense Overview  |           | Murder                  | 2          | 0         | 0       | 0        |
| Offense total   | 1,849     | Negligent Manslaughter  | 0          | 0         | 0       | 0        |
| % change from 2007  | -2.1      | Forcible Rape           | 1          | 0         | 0       | 0        |
| # of cleared offenses   | 1,680     | Robbery                 | 0          | 0         | 0       | 0        |
| Percent cleared   | 90.9      | Aggravated Assault      | 11         | 9         | 5       | 0        |
|   |           | Burglary                | 4          | 4         | 4       | 0        |
|   |           | Larceny                 | 5          | 5         | 6       | 0        |
| Arrest Overview   |           | Motor Vehicle Theft     | 6          | 4         | 1       | 1        |
| Arrest total  | 4,153     | Arson                   | 0          | 0         | 0       | 0        |
| % change from 2007  | 9.8       | Simple Assault          | 19         | 17        | 10      | 1        |
|   | 3,968     | Intimidation            | 16         | 9         | 5       | 0        |
| <ul> <li>Juvenile arrest total</li> </ul>   | 185       | Bribery                 | 1          | 0         | 0       | 0        |
|   |           | Counterfeiting/Forgery  | 1          | 1         | 0       | 0        |
|   |           | Vandalism               | 14         | 11        | 9       | 1        |
| Patrol, Investigations, and Alcohol Beverage<br>Control units of the Idaho State Police only<br>report those incidents where they are |           | Drug/Narcotics          | 863        | 769       | 692     | 39       |
|   |           | Drug Equipment          | 826        | 788       | 138     | 26       |
|   |           | Embezzlement            | 1          | 0         | 0       | 0        |
| designated as the primary inv   | ,         | Extortion/Blackmail     | 1          | 0         | 0       | 0        |
| agency.   | 5         | Fraud                   | 5          | 2         | 9       | 1        |
|   |           | Gambling                | 0          | 0         | 0       | 0        |
| A major volume of reportable  |           | Kidnapping              | 4          | 2         | 1       | 0        |
| involving the Idaho State Police is   |           | Pornography             | 2          | 1         | 1       | 0        |
| by assisting other law en<br>agencies. When an agency assist  | forcement | Prostitution            | 0          | 0         | 0       | 0        |
| agency, those incidents are report  |           | Forcible Sodomy         | 0          | 0         | 0       | 0        |
| originating jurisdiction where t  |           | Sexual Assault w/Object | 0          | 0         | 0       | 0        |
| occurred, unless the entire case is   |           | Forcible Fondling       | 18         | 13        | 1       | 0        |
|   |           | Incest                  | 0          | 0         | 0       | 0        |
|   |           | Statutory Rape          | 1          | 0         | 0       | 0        |
|   |           | Stolen Property         | 19         | 18        | 12      | 1        |
|   |           | Weapon Law Violation    | 29         | 27        | 19      | 1        |
|   |           | Total Group "A"         | 1,849      | 1,680     | 913     | 71       |







Agency/County Information

|                           | Arrests |          |
|---------------------------|---------|----------|
| Group "B" Arrests         | Adult   | Juvenile |
| Bad Checks                | 0       | 0        |
| Curfew/Vagrancy           | 0       | 0        |
| Disorderly Conduct        | 2       | 0        |
| DUI                       | 1,955   | 22       |
| Drunkenness               | 0       | 0        |
| Family Offense-nonviolent | 0       | 0        |
| Liquor Law Violation      | 276     | 60       |
| Peeping Tom               | 0       | 0        |
| Runaways                  | 0       | 0        |
| Trespass                  | 2       | 0        |
| All Other Offenses        | 820     | 32       |
| Total Group "B"           | 3,055   | 114      |

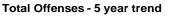
page 230


## Agency 2008 Crime Report

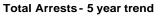
## **Statewide Total**


Population: 1,519,264

|  |        |                         | Offenses                                |        | Arrests |          |
|--|--------|-------------------------|---|--------|---------|----------|
|  |        | Group "A" Offenses      | Group "A" Offenses # Reported # Cleared |        | Adult   | Juvenile |
|  |        | Murder                  | 23                                      | 16     | 12      | 3        |
| Offense Overview                           |        | Negligent Manslaughter  | 2                                       | 2      | 2       | 0        |
| <ul> <li>Offense total</li> </ul>          | 83,505 | Forcible Rape           | 552                                     | 217    | 88      | 18       |
| <ul> <li>% change from 2007</li> </ul>     | -6.6   | Robbery                 | 236                                     | 89     | 83      | 19       |
| # of cleared offenses                      | 35,823 | Aggravated Assault      | 2,664                                   | 1,965  | 1,077   | 203      |
| Percent cleared                            | 42.9   | Burglary                | 6,538                                   | 978    | 664     | 440      |
|  |        | Larceny                 | 23,572                                  | 5,671  | 3,613   | 2,670    |
| <ul> <li>Group "A" Crime Rate</li> </ul>   |        | Motor Vehicle Theft     | 1,611                                   | 328    | 119     | 106      |
| per 100,000 population                     | 5496.4 | Arson                   | 246                                     | 70     | 15      | 77       |
|  |        | Simple Assault          | 13,260                                  | 9,598  | 4,688   | 1,250    |
| <ul> <li>Summary based reportin</li> </ul> | g      | Intimidation            | 1,576                                   | 679    | 243     | 71       |
| crime rate per 100,000                     |        | Bribery                 | 4                                       | 3      | 2       | 0        |
| population is calculated                   |        | Counterfeiting/Forgery  | 905                                     | 260    | 165     | 20       |
| for other state crime                      |        | Vandalism               | 12,770                                  | 2,155  | 763     | 880      |
| comparisons only.                          | 2332.8 | Drug/Narcotics          | 6,686                                   | 5,837  | 4,928   | 809      |
|  |        | Drug Equipment          | 5,760                                   | 5,285  | 1,794   | 346      |
|  |        | Embezzlement            | 307                                     | 117    | 109     | 6        |
|  |        | Extortion/Blackmail     | 30                                      | 7      | 10      | 1        |
| Arrest Overview                            |        | Fraud                   | 3,422                                   | 513    | 279     | 27       |
| <ul> <li>Arrest total</li> </ul>           | 75,916 | Gambling                | 1                                       | 1      | 1       | 2        |
| % change from 2007                         | -4.1   | Kidnapping              | 233                                     | 139    | 45      | 5        |
| <ul> <li>Adult arrest total</li> </ul>     | 59,783 | Pornography             | 108                                     | 37     | 18      | 7        |
| <ul> <li>Juvenile arrest total</li> </ul>  | 16,133 | Prostitution            | 23                                      | 16     | 19      | 2        |
|  |        | Forcible Sodomy         | 76                                      | 32     | 10      | 8        |
| <ul> <li>Arrest Rate per</li> </ul>        |        | Sexual Assault w/Object | 50                                      | 21     | 7       | 3        |
| 100,000 population                         | 4996.9 | Forcible Fondling       | 975                                     | 504    | 153     | 77       |
|  |        | Incest                  | 13                                      | 5      | 2       | 5        |
|  |        | Statutory Rape          | 240                                     | 132    | 69      | 0        |
|  |        | Stolen Property         | 415                                     | 259    | 166     | 71       |
|  |        | Weapon Law Violation    | 1,207                                   | 887    | 474     | 176      |
|  |        | Total Group "A"         | 83,505                                  | 35,823 | 19,618  | 7,302    |









| Agency/ | 'County | Information |
|---------|---------|-------------|
|---------|---------|-------------|

|                           | Arrests |          |  |
|---------------------------|---------|----------|--|
| Group "B" Arrests         | Adult   | Juvenile |  |
| Bad Checks                | 229     | 1        |  |
| Curfew/Vagrancy           | 10      | 796      |  |
| Disorderly Conduct        | 1,908   | 645      |  |
| DUI                       | 11,930  | 216      |  |
| Drunkenness               | 426     | 22       |  |
| Family Offense-nonviolent | 621     | 24       |  |
| Liquor Law Violation      | 4,710   | 2,093    |  |
| Peeping Tom               | 7       | 1        |  |
| Runaways                  | 0       | 1,633    |  |
| Trespass                  | 542     | 145      |  |
| All Other Offenses        | 19,782  | 3,255    |  |
| Total Group "B"           | 40,165  | 8,831    |  |