Agency 2008 Crime Report

Kamiah Marshal

Population: 1,085 County: Lewis

Offense Overview

Offense total	45
■ % change from 2007	-23.7
# of cleared offenses	17
Percent cleared	37.8

Group "A" Crime Rate per 100,000 population 4147.5

 Summary based reporting crime rate per 100,000 population is calculated for other state crime comparisons only. 2672.8

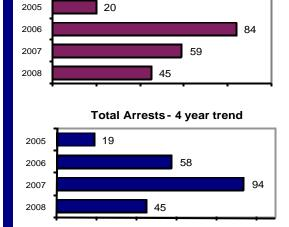
Arrest Overview

Arrest total	45
■ % change from 2007	-52.1
Adult arrest total	33
Juvenile arrest total	12

Arrest Rate per 100,000 population 4147.5

	Offenses		Arre	ests
Group "A" Offenses	# Reported	# Cleared	Adult	Juvenile
Murder	0	0	0	0
Negligent Manslaughter	0	0	0	0
Forcible Rape	0	0	0	0
Robbery	0	0	0	0
Aggravated Assault	1	1	1	0
Burglary	7	0	0	0
Larceny	18	6	2	1
Motor Vehicle Theft	2	0	0	0
Arson	1	0	0	0
Simple Assault	4	4	4	0
Intimidation	0	0	0	0
Bribery	0	0	0	0
Counterfeiting/Forgery	3	2	1	0
Vandalism	2	0	0	0
Drug/Narcotics	3	3	2	2
Drug Equipment	0	0	0	0
Embezzlement	0	0	0	0
Extortion/Blackmail	0	0	0	0
Fraud	2	0	0	0
Gambling	0	0	0	0
Kidnapping	0	0	0	0
Pornography	0	0	0	0
Prostitution	0	0	0	0
Forcible Sodomy	0	0	0	0
Sexual Assault w/Object	0	0	0	0
Forcible Fondling	2	1	0	0
Incest	0	0	0	0
Statutory Rape	0	0	0	0
Stolen Property	0	0	0	0
Weapon Law Violation	0	0	0	0
Total Group "A"	45	17	10	3

Total Offenses - 4 year trend



	Arrests		
Group "B" Arrests	Adult	Juvenile	
Bad Checks	0	0	
Curfew/Vagrancy	0	5	
Disorderly Conduct	0	0	
DUI	13	0	
Drunkenness	0	0	
Family Offense-nonviolent	0	0	
Liquor Law Violation	7	4	
Peeping Tom	0	0	
Runaways	0	0	
Trespass	2	0	
All Other Offenses	1	0	
Total Group "B"	23	9	

Agency/County Information

page 186

2008 Crime In Idaho

Agency 2008 Crime Report

Lewis County Sheriff

Population: 2,468 County: Lewis

Offense Overview

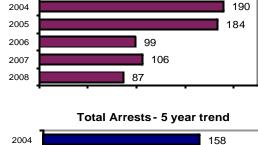
- Offense total
 % change from 2007
 # of cleared offenses
 39
- Percent cleared 44.8
- Group "A" Crime Rate per 100,000 population 3525.1
- Summary based reporting crime rate per 100,000 population is calculated for other state crime comparisons only.
 1337.1

Arrest Overview

- Arrest total
 % change from 2007
 Adult arrest total
 Juvenile arrest total
 10
- Arrest Rate per 100,000 population 2836.3

	Offenses		Arre	ests
Group "A" Offenses	# Reported	# Cleared	Adult	Juvenile
Murder	0	0	0	0
Negligent Manslaughter	0	0	0	0
Forcible Rape	1	1	1	0
Robbery	0	0	0	0
Aggravated Assault	3	3	3	0
Burglary	14	3	2	1
Larceny	11	2	0	1
Motor Vehicle Theft	3	1	0	1
Arson	1	0	0	0
Simple Assault	17	14	7	2
Intimidation	3	2	1	0
Bribery	0	0	0	0
Counterfeiting/Forgery	2	0	0	0
Vandalism	22	6	1	2
Drug/Narcotics	2	1	1	1
Drug Equipment	5	5	3	1
Embezzlement	0	0	0	0
Extortion/Blackmail	0	0	0	0
Fraud	0	0	0	0
Gambling	0	0	0	0
Kidnapping	0	0	0	0
Pornography	1	1	0	0
Prostitution	0	0	0	0
Forcible Sodomy	0	0	0	0
Sexual Assault w/Object	0	0	0	0
Forcible Fondling	2	0	0	0
Incest	0	0	0	0
Statutory Rape	0	0	0	0
Stolen Property	0	0	0	0
Weapon Law Violation	0	0	0	0
Total Group "A"	87	39	19	9

Total Offenses - 5 year trend



	rotal Arrests - 5 year trend			
2004	158			
2005	118			
2006	73			
2007	74			
2008	70			

	Arrests		
Group "B" Arrests	Adult Juveni		
Bad Checks	0	0	
Curfew/Vagrancy	0	0	
Disorderly Conduct	1	0	
DUI	22	0	
Drunkenness	0	0	
Family Offense-nonviolent	0	0	
Liquor Law Violation	0	0	
Peeping Tom	0	0	
Runaways	0	0	
Trespass	0	0	
All Other Offenses	18	1	
Total Group "B"	41	1	

Agency/County Information

page 187

2008 Crime In Idaho

Agency 2008 Crime Report

Lewis County Total

Population: 3,553 County: Lewis

Offense Overview

Offense total 132
 ♦ % change from 2007 -20.0

of cleared offensesPercent cleared42.4

Group "A" Crime Rate per 100,000 population 3715.2

 Summary based reporting crime rate per 100,000 population is calculated for other state crime comparisons only.

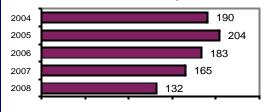
Arrest Overview

Arrest total
% change from 2007
Adult arrest total
Juvenile arrest total
22

Arrest Rate per 100,000 population 3236.7

	Offenses		Arre	ests
Group "A" Offenses	# Reported	# Cleared	Adult	Juvenile
Murder	0	0	0	0
Negligent Manslaughter	0	0	0	0
Forcible Rape	1	1	1	0
Robbery	0	0	0	0
Aggravated Assault	4	4	4	0
Burglary	21	3	2	1
Larceny	29	8	2	2
Motor Vehicle Theft	5	1	0	1
Arson	2	0	0	0
Simple Assault	21	18	11	2
Intimidation	3	2	1	0
Bribery	0	0	0	0
Counterfeiting/Forgery	5	2	1	0
Vandalism	24	6	1	2
Drug/Narcotics	5	4	3	3
Drug Equipment	5	5	3	1
Embezzlement	0	0	0	0
Extortion/Blackmail	0	0	0	0
Fraud	2	0	0	0
Gambling	0	0	0	0
Kidnapping	0	0	0	0
Pornography	1	1	0	0
Prostitution	0	0	0	0
Forcible Sodomy	0	0	0	0
Sexual Assault w/Object	0	0	0	0
Forcible Fondling	4	1	0	0
Incest	0	0	0	0
Statutory Rape	0	0	0	0
Stolen Property	0	0	0	0
Weapon Law Violation	0	0	0	0
Total Group "A"	132	56	29	12

Total Offenses - 5 year trend



Total Arrests - 5 year trend



	Arrests		
Group "B" Arrests	Adult	Juvenile	
Bad Checks	0	0	
Curfew/Vagrancy	0	5	
Disorderly Conduct	1	0	
DUI	35	0	
Drunkenness	0	0	
Family Offense-nonviolent	0	0	
Liquor Law Violation	7	4	
Peeping Tom	0	0	
Runaways	0	0	
Trespass	2	0	
All Other Offenses	19	1	
Total Group "B"	64	10	

Agency/County Information

page 188

2008 Crime In Idaho